

Collaborative filtering with diffusion-based similarity on tripartite graphs

Ming-Sheng Shang^a, Zi-Ke Zhang^b, Tao Zhou^{b,c}, Yi-Cheng Zhang^{a,b}

^aWeb Sciences Center, University of Electronic Science and Technology of China, 610054 Chengdu, P. R. China

^bDepartment of Physics, University of Fribourg, Chemin du Musée 3, 1700 Fribourg, Switzerland

^cDepartment of Modern Physics, University of Science and Technology of China, Hefei Anhui 230026, P. R. China

Abstract

Collaborative tags are playing more and more important role for the organization of information systems. In this paper, we study a personalized recommendation model making use of the ternary relations among users, objects and tags. We propose a measure of user similarity based on his preference and tagging information. Two kinds of similarities between users are calculated by using a diffusion-based process, which are then integrated for recommendation. We test the proposed method in a standard collaborative filtering framework with three metrics: ranking score, Recall and Precision, and demonstrate that it performs better than the commonly used cosine similarity.

Key words: Recommender Systems, Collaborative Filtering, Diffusion-Based Similarity, Collaborative Tagging Systems, Infophysics

1. Introduction

With the rapid growth of the Internet [1] and the World-Wide-Web [2], a huge amount of data and resource is created and available for the public. This, however, may result in the problem of *information overload*: we face an excess amount of information, and are unable to find the relevant objects. In consequence, it is vital to study how to automatically extract the hidden information and make personalized recommendations. There have been a number of significant works trying to solve this problem. A landmark is the use of search engine [3, 4]. However, a search engine could only find the relevant web pages according to the input keywords and return the same results regardless of users' habits and tastes. An alternative is the use of the recommender system [5, 6], which is, essentially, an information filtering technique that attempts to present information likely of interest to the user. Due to its significance for economy and society, the design of efficient recommendation algorithms has become a common focus of branches of science (see the review articles [7, 8] and the references therein).

Typically, a recommender system compares the user's profile to some reference characteristics, and seeks to predict the 'rating' that a user would give to an object he had not yet considered. The mainstream of recommendation algorithms can be divided into two categories [7]: (i) the content-based methods in which the recommended objects are similar to those preferred by the target user in the past; (ii) the collaborative filtering (CF) in which the recommended objects are popular among the users who have similar preferences with the target user. Thus far, CF is the most successful method underlying recommender systems. Over the last decade many algorithms

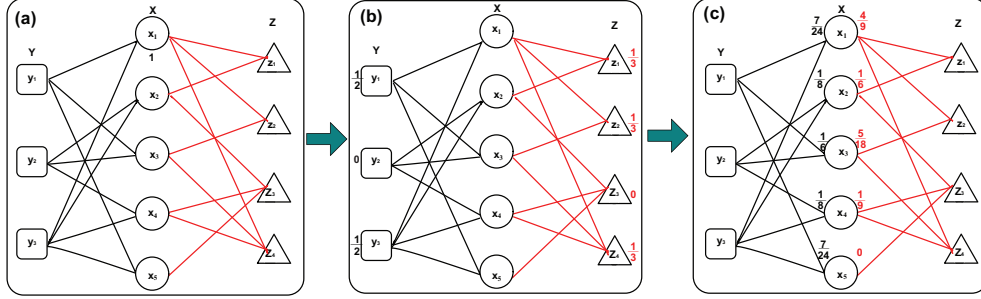


Figure 1: (Color online) Illustration of the diffusion-based similarity on a tripartite graph. Plot (a) shows the initial condition where the target user x_1 is assigned a unit of resource; plot (b) describes the result after the first-step diffusion, during which the resource is transferred equally from user x_1 to objects $y \in Y$ and tags $z \in Z$; eventually, the resources flow back to users, and we show the result in plot (c). The values marked beside nodes in black and red are respectively denote the amounts of resource in the user-object and user-tag diffusions.

under the CF framework have been proposed, including similarity based approaches [7, 8], relevance models [9], matrix factorization techniques [10], iterative self-consistent refinement [11], and so on.

A fundamental assumption of CF method is that, in a social network, those who agreed in the past tend to agree again in the future. The most commonly used algorithms in CF is a neighborhood-based approach, which works by first computing similarities between all pairs of users, and then to predict by integrating ratings of neighbors (i.e., those who having high similarities to the target user) of the target user. Algorithms within this family differ in the definition of similarity, formulation of neighborhoods and the computation of predictions. There are two main algorithmic techniques [7]: user-based and object-based, which are mathematically equivalent by interchanging the roles of user and object; in this paper, we will only consider the user-based technique. The most crucial step for collaborative filtering is to find a particular user's neighborhood with similar taste or interest and quantify the strength of similarity [7, 8, 9, 12]. Various kinds of methods have been proposed on this issue (see Refs. [13, 14, 15] for some recent works, to name just a few), among which the *cosine similarity* [18] and the *Jaccard index* [19] are the most commonly used measurements.

Most of previous studies only consider the ratings given to the object, while neglect the content information. A possible reason is that the content information is hard to automatically extracted out, and how to properly make use of such information is not known well. Very recently, collaborative tagging systems have been introduced into the studies of recommender systems [16, 17]. In collaborative tagging systems (CTSeS), users are allowed to freely assign tags to their collections, which can both express users' personalized preferences and describe the objects' contents. In Ref. [16], tags are incorporated to the standard CF algorithm by reducing the three-dimensional correlations to three two-dimensional correlations and then applying a fusion method to re-associate these correlation. In Ref. [17], a recommendation algorithm via integrated diffusion on user-object-tag tripartite graphs is studied. In this paper, we propose a collaborative filtering algorithm based on a new measure of user similarity which integrates user preferences of both collected objects and used tags. We evaluate our method on a benchmark data set, *Movie-Lens*. Experimental results demonstrate that our method can outperform the standard CF based on cosine and Jaccard indices.

Table 1: The best algorithmic performance for ranking score, Recall and Precision. DS and CS are abbreviations of diffusion similarity and cosine similarity. The numbers in the brackets are the corresponding optimal values of λ . The results reported here are consistent with what shown in Figs. 2-4. Note that for all three metrics, the diffusion similarity performs much better than the cosine similarity.

	$\langle RankS \rangle$	$R(L = 10)$	$R(L = 20)$	$P(L = 10)$	$P(L = 20)$
DS	0.19943(0.74)	0.08469(0.62)	0.12333(0.62)	0.00931(0.74)	0.00698 (0.80)
CS	0.21973(0.62)	0.00626(1.00)	0.01071(1.00)	0.00095(1.00)	0.00082 (0.00)

2. Method

In the system, there are three kinds of elements, users, objects and tags. Each user has collected some objects and described them with tags. Let U be a set of m users, O be a set of n objects, and T be a set of r tags. The relationships among the three sets can be described by a tripartite graph. In this paper, we are interested in the similarities among users, and thus can reduce this tripartite graph into two pair correlations: *user-object* and *user-tag*, which can be described by two adjacent matrices, A and A' , respectively. If user u has collected object α , we set $a_{u\alpha} = 1$, otherwise $a_{u\alpha} = 0$. Analogously, we set $a'_{us} = 1$ if u has used the tag s , and $a'_{us} = 0$ otherwise.

2.1. Diffusion-Based Similarity

We use a diffusion process to obtain similarities between users [20, 21]. The basic idea is shown in Fig. 1. Considering the user-object bipartite graph, and assume that a unit of resource (e.g. recommender power) is associated with the target user v , which will be distributed to other users, such that each user gets a specific percentage. At the first step, the user v distributes the resource equally to all the objects he has collected. After this step, the resource that object α gets from v reads

$$r_{\alpha v} = \frac{a_{v\alpha}}{k(v)}, \quad (1)$$

where $k(v)$ is the *degree* of v in the user-object bipartite graph. Then, at the second step, each object distributes its resource equally to all the users having collected it. Thus, resource that u gets from v , which we define as *similarity* between u and v with v the target user (note that, this similarity measure is asymmetry), is:

$$s_{uv} = \sum_{\alpha \in O} \frac{a_{u\alpha} \cdot r_{\alpha v}}{k(\alpha)} = \frac{1}{k(v)} \sum_{\alpha \in O} \frac{a_{u\alpha} a_{v\alpha}}{k(\alpha)}, \quad (2)$$

where $k(\alpha)$ is the degree of object α in the user-object bipartite graph, and O is the set of objects.

Analogously, considering the diffusion on the user-tag bipartite graph. Suppose that a unit of resource is initially located on the target user v , which will be equally distributed to all tags he has used, and then each tag redistributes the received resource to all its neighboring users. Thus, we obtain tag-based similarity between user u and v (with v the target), as

$$s'_{uv} = \frac{1}{k'(v)} \sum_{t \in T} \frac{a'_{ut} a'_{vt}}{k'(t)}, \quad (3)$$

where $k'(t)$ and $k'(v)$ are respectively the degrees of tag t and user v in the user-tag bipartite graph, and T is the set of tags.

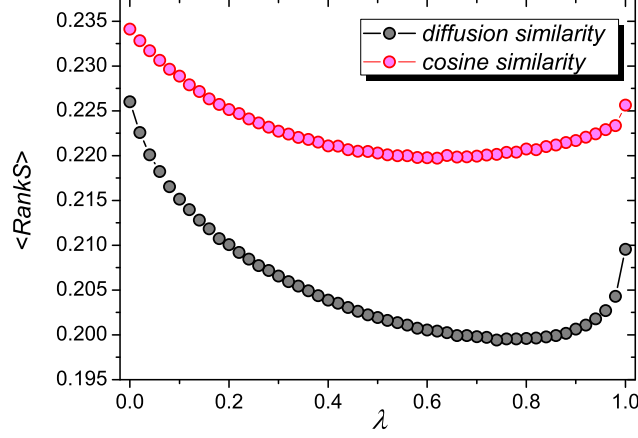


Figure 2: (Color online) $\langle RankS \rangle$ versus λ . The results reported here are averaged over 5 independent runs, each of which corresponds to a random division of training set and testing set. $\lambda=0$ and $\lambda=1$ correspond to the cases for pure user-tag and user-object diffusions, respectively. The two curves are corresponding to diffusion-based similarity (lower black) and cosine similarity (upper red), respectively. The smaller value indicates the higher accuracy of recommendation algorithm.

2.2. Recommendation with Integrated Similarity

Tso *et al.* [16] and Zhang *et al.* [17] have recently demonstrated the significance of making use of the CTSeS to improve the accuracy of recommendations. Motivated by those results, we plan to integrate the above two diffusion-based similarities to get better recommendations. As a start point, in this paper, we adopt the simplest way, that is, to combine s_{uv} and s'_{uv} linearly:

$$s_{uv}^* = \lambda s_{uv} + (1 - \lambda) s'_{uv}, \quad (4)$$

where $\lambda \in [0, 1]$ is a tunable parameter. For cosine and Jaccard indices, we also firstly get the similarities respectively based on user-object and user-tag bipartite graphs, and then integrate them in a linear way as shown in Eq. (4). Since the Jaccard index performs almost the same as the cosine similarity, this paper only reports the numerical results on cosine similarity.

Next, we apply the standard collaborative filtering for recommendation [8]. Given a target user v and an uncollected object α , the preference of v on α is:

$$p_{v\alpha} = \sum_{u \neq v} s_{uv}^* a_{u\alpha}. \quad (5)$$

We then sort all objects that user v has not collected in the descending order of their scores, and the top L objects will be recommended to v .

3. Numerical Results

3.1. Data Set

In this paper, we use a benchmark data, *MovieLens* (<http://www.grouplens.org>), to evaluate our proposed algorithm. *MovieLens* is a movie rating system, where each user votes movies in

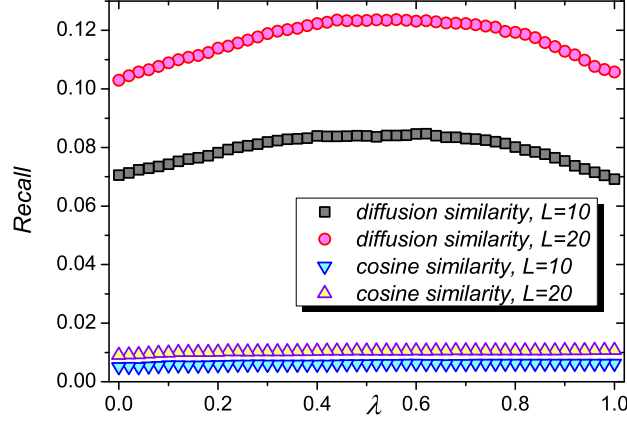


Figure 3: (Color online) *Recall* versus λ . The results reported here are averaged over 5 independent runs, each of which corresponds to a random division of training set and testing set. $\lambda=0$ and $\lambda=1$ correspond to the cases for pure user-tag and user-object diffusions, respectively. The higher value indicates the higher accuracy of recommendation algorithm.

five discrete ratings 1-5 and a tagging function was added since January 2006. With the help of collaborative tags, users can look into the pool of movies that are assigned with the same tag. We here only consider the objects and tags having been collected and used by at least two users, and the users who have collected and used at least one object and one tag. The sampling data consists of 3710 users, 5724 objects and 5228 tags, with 53091 user-object and 33065 user-tag relations. To test the algorithmic performance, in each run, the data set is randomly divided into two parts: the training set contains 90% of entries, and the remaining 10% constitutes the testing set.

3.2. Metrics for Algorithmic Performance

We employ three metrics, *ranking score* (RankS) [21], *Recall* [8] and *Precision* [8], to investigate the performance of the proposed algorithm, the former one takes into account the whole rank of objects and the latter two concern only the objects with the highest scores, i.e., the recommended objects.

1. *RankS*.— *RankS* describes the position of the uncollected objects. That is, if the edge $u - \alpha$ (u is a user and α is an object) is in the testing set, we calculate the position of α of all the uncollected objects of u , and denote it as $r_{u\alpha}$. For example, if there are 100 uncollected objects for u_i and α is put in the third, then $r_{u\alpha} = 0.03$. Since the objects in the testing set are actually collected by users, smaller $r_{u\alpha}$ is favored. The average of $r_{u\alpha}$ over all user-object pairs in the testing set defines the average ranking score, as:

$$\langle RankS \rangle = \frac{1}{N_p} \sum_{(u,\alpha) \in E^T} r_{u\alpha}, \quad (6)$$

where E^T is the set of user-object pairs in the testing set, N_p is the number of elements in E^T . Clearly, the smaller the $\langle RankS \rangle$, the higher the accuracy.

2. *Recall*.— *Recall* is the ratio of relevant objects in the recommendation list to the total number of the relevant objects (i.e., the total number of user-object pairs in the testing set). It reads

$$R = \frac{1}{N_p} \sum_{u \in U} N_r^u, \quad (7)$$

where N_r^u is the number of recommended objects for user u that are indeed in the testing set. R depends on the length of recommendation list, and the larger the R the higher the accuracy.

3. *Precision*.— *Precision* is the ratio of relevant objects in the recommendation list to the total number of the recommended objects. It reads

$$P = \frac{1}{mL} \sum_{u \in U} N_r^u, \quad (8)$$

P depends on the length of recommendation list, and the larger the P the higher the accuracy.

3.3. Experimental Results

Figure 2 shows the $\langle RankS \rangle$ of the two kinds of similarities, diffusion-based similarity and cosine similarity, as a function of the parameter λ . It can be seen that both two kinds of similarities can get benefit by making use of tag information, namely can reach lower $\langle RankS \rangle$ with proper λ . Comparing with the algorithm without tag information, at the optimal values, the improvements for diffusion-based similarity and cosine similarity are 4.83% and 2.62%, respectively. In addition, the diffusion-based similarity performs better than the cosine similarity under the standard CF framework.

Figure 3 reports *Recall* as a function of λ . Since the typical length for recommendation list is tens, our experimental study focuses on the interval $L \in [10, 100]$. To keep the figure neat, we only show the results for $L = 10$ and $L = 20$, with $\lambda \in [0, 1]$. Different from the case of $\langle RankS \rangle$, the tag information does not contribute much to the *Recall* for cosine similarity, and it contributes some but not much to the diffusion-based similarity. This may be caused by the data sparsity for user-tag relations, which is known as a typical reason leading to the ineffectiveness of CF. There are almost the same number of objects and tags (5724 vs. 5228), but the number of user-tag relations is 60% less than that of user-object relations. That is to say, the density of data may also be a crucial ingredient for recommendation of collaborative tagging systems, and only if the tag information is rich, one can get benefit from it. Similar results for Precision are presented in Fig. 4. In Table 1, we summarize the optimal values for the three accuracy metrics, which again demonstrate that the diffusion-based similarity could provide remarkably better recommendations than the cosine similarity.

4. Conclusions

In this paper, we proposed an integrated diffusion-based similarity with the help of tag information. Experimental results demonstrate that the tag information can be used to improve the accuracy of recommendations. In addition, the diffusion-based similarity works much better than the cosine and Jaccard similarity. There are many topology-based similarity indices, some of them are based on local information, while others require global knowledge of network structure (see References [22, 23]). Some of them can not be easily extended to the bipartite graphs

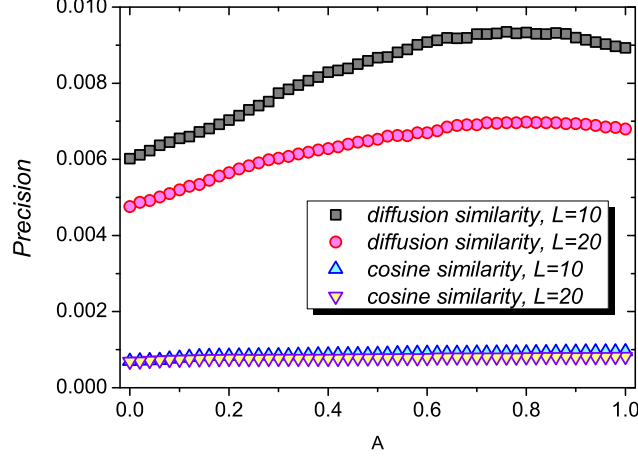


Figure 4: (Color online) *Precision* versus λ . The results reported here are averaged over 5 independent runs, each of which corresponds to a random division of training set and testing set. $\lambda=0$ and $\lambda=1$ correspond to the cases for pure user-tag and user-object diffusions, respectively. The higher value indicates the higher accuracy of recommendation algorithm.

(e.g., Katz index, average commute time, etc.) and the calculation of global indices is very time consuming. Since the diffusion-based similarity requires no more calculation than the cosine and Jaccard indices, we believe it could find the application in real recommender systems.

The present algorithm depends on a free parameter λ . In the case of $\lambda = 1$, it degenerates to the algorithm not making use of tag information at all. Therefore, to compare the $\lambda = 1$ case with the optimal case, one could see how tag information can help improving the algorithmic accuracy. An interesting result is that the diffusion-based similarity can make better use of tag information than the cosine and Jaccard indices. In addition, in comparison to the results reported by Zhang *et al.* [17], the present algorithm has much higher values of Recall.

The collaborative tagging systems are playing more and more important role in the Internet world, and we must be aware of their significance. Experimental results in this paper strongly suggest using the tag information to improve the quality of recommendations. Indeed, we should encourage users to try to experience online systems with tags, particularly for organizing personal interests. Although in the beginning, users may assign each object with arbitrary number of tags, previous researches have revealed that the tag vocabulary will grow in a sub-linear way both in open [24] and canonical [25] systems. In addition, in the statistically level, the number of tags associated with each tagging action will converge to a certain value [24].

This paper only provides a simple beginning for the design of recommendation algorithms making use of tag information. There are still many open issues remain for the further study. First, the more in-depth understanding of the structure of collaborative tagging systems would be helpful for generating better recommendations. Second, since the tag information is considered to be a meaningful accessory towards semantic relations for users and objects [26], despite its sparsity problems, it should draw potential yet promising relations for personalized recommendation via community detection algorithms. Finally, this work only considers the unweighted

case for user-tag relations, however, a user may assign different objects the same tag, making a weighted relations between users and tags. Study of the weighted version may give more insights and further improvements of recommender systems.

5. Acknowledgments

We acknowledge *GroupLens Research Group* for *MovieLens* data (<http://www.grouplens.org>). This work is supported by China Postdoctoral Science Foundation 20080431273, the 863 Project 2007AA01Z440, the Swiss National Science Foundation 200020-121848, the Sino-Swiss Science and Technology Cooperation (SSSTC) Project EG 20-032009, and the National Natural Science Foundation of China 60973069. T.Z. acknowledges the National Natural Science Foundation of China (Grant Nos. 10635040 and 60744003).

References

- [1] G.-Q. Zhang, G.-Q. Zhang, Q.-F. Yang, S.-Q. Cheng, T. Zhou, *New J. Phys.* 10 (2008) 123027.
- [2] A. Broder, R. Kumar, F. Moghoul, P. Raghavan, S. Rajagopalan, R. Stata, A. Tomkins, J. Wiener, *Comput. Netw.* 33 (2000) 309.
- [3] S. Brin, L. Page, *Comput. Netw. ISDN Syst.* 30 (1998) 107.
- [4] J. M. Kleinberg, *J. ACM* 46 (1999) 604.
- [5] P. Resnick, H. R. Varian, *Commun. ACM* 40 (1997) 56.
- [6] N. J. Belkin, *Commun. ACM* 43 (2000) 58.
- [7] G. Adomavicius, A. Tuzhilin, *IEEE Trans. Knowl. Data Eng.* 17 (2005) 734.
- [8] J. L. Herlocker, J. A. Konstan, L. G. Terveen, J. T. Riedl, *ACM Trans. Inf. Syst.* 22 (2004) 5.
- [9] J. Wang, A. P. de Vries, M. J. T. Reinders, *ACM Trans. Inf. Syst.* 26 (2008) 3.
- [10] M. Weimer, A. Karatzoglou, A. Smola, *Machine Learning* 72 (2008) 263.
- [11] J. Ren, T. Zhou, Y.-C. Zhang, *Europhys. Lett.* 82 (2008) 58007.
- [12] J. S. Breese, D. Heckerman, C. Kadie, *Proc. 14th Ann. Conf. Unc. Artif. Intell.* 1998.
- [13] T. Q. Lee, Y. Park, Y. T. Park, *Expert Syst. Appl.* 34 (2008) 3055.
- [14] R.-R. Liu, C.-X. Jia, T. Zhou, D. Sun, B.-H. Wang, *Physica A* 388 (2009) 462.
- [15] D. Sun, T. Zhou, J.-G. Liu, R.-R. Liu, C.-X. Jia, B.-H. Wang, *Phys. Rev. E* 80 (2009) 017101.
- [16] K. Tso, L. B. Marinho, L. Schmidt-Thieme, *Proc. ACM Appl. Comput.* 2008.
- [17] Z.-K. Zhang, T. Zhou, Y.-C. Zhang, *Physica A* 389 (2010) 179.
- [18] G. Salton, M. J. McGill, *Introduction to Modern Information Retrieval* (McGraw-Hill, Auckland, 1983).
- [19] P. Jaccard, *Bulletin de la Societe Vaudoise des Science Naturelle* 37 (1901) 547.
- [20] Q. Ou, Y.-D. Jin, T. Zhou, B.-H. Wang, B.-Q. Yin, *Phys. Rev. E* 75 (2007) 021102.
- [21] T. Zhou, J. Ren, M. Medo, Y.-C. Zhang, *Phys. Rev. E* 76 (2007) 046115.
- [22] D. Liben-Nowell, J. Kleinberg, *J. Am. Soc. Inf. Sci. & Technol.* 58 (2007) 1019.
- [23] T. Zhou, L. Lü, Y.-C. Zhang, *Eur. Phys. J. B*, doi:10.1140/epjb/e2009-00335-8.
- [24] C. Cattuto, A. Baldassarri, V. D. P. Servedio, V. Loreto, arXiv: 0704.3316.
- [25] Z.-K. Zhang, L. Lü, J.-G. Liu, T. Zhou, *Eur. Phys. J. B* 66 (2008) 557.
- [26] Z.-C. Xu, Y. Fu, J.-C. Mao, D.-F. Su, *Proc. 15th Intl. Conf. WWW* 2006.