Muon-spin rotation measurements of the penetration depth of the Mo₃Sb₇ superconductor

R. Khasanov,^{1,*} P.W. Klamut,² A. Shengelaya,³ Z. Bukowski,^{2,4} I.M. Savić,⁵ C. Baines,¹ and H. Keller⁶

¹Laboratory for Muon Spin Spectroscopy, Paul Scherrer Institut, CH-5232 Villigen PSI, Switzerland

²Institute of Low Temperature and Structure Research of the Polish Academy of Sciences, Okólna 2, 50-422 Wrocław, Poland

³Physics Institute of Tbilisi State University, Chavchavadze 3, GE-0128 Tbilisi, Georgia

⁴Laboratory for Solid State Physics, ETH Zürich, CH-8093 Zürich, Switzerland

⁵Faculty of Physics, University of Belgrade, 11001 Belgrade, Serbia and Montenegro

⁶Physik-Institut der Universität Zürich, Winterthurerstrasse 190, CH-8057 Zürich, Switzerland

Measurements of the magnetic field penetration depth λ in superconductor Mo₃Sb₇ ($T_c \simeq 2.1$ K) were carried out by means of muon-spin-rotation. The absolute values of λ , the Ginzburg-Landau parameter κ , the first H_{c1} and the second H_{c2} critical fields at T = 0 are $\lambda(0) = 720(100)$ nm, $\kappa(0) = 55(9)$, $\mu_0 H_{c1}(0) = 1.8(3)$ mT, and $\mu_0 H_{c2}(0) = 1.9(2)$ T. The zero temperature value of the superconducting energy gap $\Delta(0)$ was found to be 0.35(1) meV corresponding to the ratio $2\Delta(0)/k_BT_c = 3.83(10)$. At low temperatures $\lambda^{-2}(T)$ saturates and becomes constant below $T \simeq 0.3T_c$, in agreement with what is expected for *s*-wave BCS superconductors. Our results suggest that Mo₃Sb₇ is a BCS superconductor with the isotropic energy gap.

PACS numbers: 74.70.Ad, 74.25.Op, 74.25.Ha, 76.75.+i

Recently, the attention was devoted to Mo_3Sb_7 . This compound was originally discovered more than forty years ago^{1,2} and only recently was found to become a type-II superconductor with the transition temperature $T_c \simeq 2.1 \text{ K.}^3$ The properties of Mo₃Sb₇ in a superconducting state are rather unusual. Specific heat, resistivity and magnetic susceptibility experiments of Candolfi et $al.^4$ suggest that Mo₃Sb₇ can be classified as a coexistent superconductor – spin-fluctuating system. As discussed in Ref. 4, factoring in the effect of spin fluctuations leads to renormalized values of the electron-phonon coupling constant and the Coulomb pseudopotential, which, being substituted to the McMillan expression, lead to T_c between 1.4 K and 2.0 K. This is substantially closer to the experimentally observed $T_c \simeq 2.1$ K than $T_c \approx 10$ K, which would be obtained without taking into account the effect of spin fluctuations.⁴

There is currently no agreement on the symmetry of the order parameter of Mo₃Sb₇. The recent specific heat experiments of Candolfi *et al.*⁵ suggest that the order parameter in Mo₃Sb₇ is of conventional *s*-wave symmetry. Tran *et al.*⁶, based again on the results of specific heat measurements, have reported the presence of two isotropic *s*-wave like gaps with $2\Delta_1(0)/k_BT_c = 4.0$ and $2\Delta_2(0)/k_BT_c = 2.5$ [$\Delta(0)$ is the zero-temperature value of the superconducting energy gap]. In contrast, Andreev reflection measurements of Dmitriev *et al.*^{7,8,9} reveal that the superconducting gap is highly anisotropic. The maximum to the minimum gap ratio was estimated to be $\Delta_{max}/\Delta_{min} \simeq 40$ and s + g-wave symmetry of the order parameter was proposed in a qualitative analysis.^{8,9}

The symmetry of the superconducting order parameter can be probed by measurements of the magnetic penetration depth λ . A fully gaped, isotropic pairing state produces a thermally activated behavior leading to an almost constant value of the superfluid density $\rho_s \propto \lambda^{-2}$ for $T \leq 0.3T_c$.^{10,11} Presence of line nodes in the gap leads to a continuum of low laying excitations, which result in a linear $\lambda^{-2}(T)$ at low temperatures.^{12,13} In two-gap superconductors with highly different gap to T_c ratios the inflection point in $\lambda^{-2}(T)$ is generally present.^{14,15,16}

In this paper, we report the study of the magnetic field penetration depth in superconductor Mo₃Sb₇ by means of muon-spin rotation. Measurements were performed down to 20 mK in a series of fields ranging from 0.02 T to 0.2 T. Our results are well explained assuming conventional superconductivity with the *isotropic* energy gap in agreement with the recent specific heat experiments of Candolfi *et al.*⁵ The zero-temperature value of the gap was found to be $\Delta(0) = 0.35(1)$ meV corresponding to the ratio $2\Delta(0)/k_BT_c = 3.83(10)$.

The Mo₃Sb₇ single-crystal samples were grown through peritectic reaction between Mo metal and liquid Sb.³ The transverse field muon-spin rotation (TF- μ SR) experiments were performed at the $\pi M3$ beam line at Paul Scherrer Institute (Villigen, Switzerland). For our experiments the ensemble of some sub- and millimeter size single crystals were mounted onto the silver plate to cover the area of approximately 50 mm^2 . The silver sample holder was used because it gives a nonrelaxing muon signal and, hence, only contributes as temperature independent constant background. The crystals were oriented so that the magnetic field was preferably applied along the 001 crystallographic direction. The Mo_3Sb_7 samples were field cooled from above T_c down to $\simeq 20$ mK in magnetic fields ranging from 20 mT to 0.2 T. A full temperature scan (from 20 mK up to 2.5 K) was performed in a field of $\mu_0 H = 0.02$ T.

Figure 1 shows the muon-spin precession signals in $\mu_0 H = 0.02 \text{ T}$ above (T = 2.2 K) and below (T = 0.05 K) the superconducting transition temperature of Mo₃Sb₇. The difference in the relaxation rate above and below T_c is due to the well-known fact that type-II superconductors exhibit a flux-line lattice leading to spatial inhomogeneity of the magnetic induction. As is shown by Brandt,^{17,18} the second moment of this inhomogeneous field distribution is related to the magnetic field penetration depth λ in terms of $\langle \Delta B^2 \rangle \propto \sigma_{sc}^2 \propto \lambda^{-4}$.

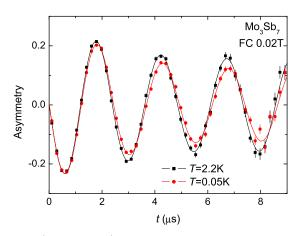


FIG. 1: (Color online) Transverse-field muon-spin precession signals from Mo₃Sb₇ obtained in $\mu_0 H = 0.02$ T above the transition temperature (T = 2.2 K – black squares) and after field-cooling the sample below T_c (T = 0.05 K – red circles). The solid lines correspond to the fit by means of Eq. 1. For visualization purpose the apparent precession frequencies are modified from the actual precession frequencies by the use of a rotating reference frame.

The analysis of TF- μ SR data was carried out in the time-domain by using the following functional form:¹⁹

$$A(t) = A_0 \exp\left[-\frac{\sigma_{nm}^2 + \sigma_{sc}^2}{2} t^2\right] \cos(\gamma_\mu B_{int} t + \phi) + A_{bg} \cos(\gamma_\mu B_{ext} t + \phi), \qquad (1)$$

where the first term denotes the contribution from the Mo₃Sb₇ sample and the second term is the background contribution from the Ag sample holder. A_0 and A_{bg} are the initial asymmetries arising from the sample and the background, B_{int} and B_{ext} are the internal filed inside the sample and the applied external field seen in the Ag backing plate, $\gamma_{\mu} = 2\pi \times 135.5342$ MHz/T is the muon gyromagnetic ratio, and ϕ is the initial phase. σ_{sc} and σ_{nm} are the muon-spin relaxation rates caused by the nuclear moments and the additional component appearing below T_c due to nonuniform field distribution in the superconductor in the mixed state.

The analysis was carried out as follows. First, the muon-time spectra were fitted by means of Eq. (1) with all the parameters free. Then, the ratio $A_0/A_{bg} = 0.975$ was obtained as the mean value in the temperature interval of 0.02 K $\leq T \leq 1.5$ K. After that, by keeping the ratio A_{bg}/A_0 fixed, the nuclear moment contribution σ_{nm} was estimated by analyzing the experimental data above 2.1 K, (*i.e.* at $T > T_c$, where $\sigma_{sc} = 0$). The final analysis was made with A_0/A_{bg} , σ_{nm} and B_{ext} as fixed, and B_{int} and σ_{sc} as free parameters. This allows to reduce the number of the fitting parameters and, as a consequence, to increase the accuracy in determination of σ_{sc} .

Within BCS theory the zero-temperature magnetic penetration depth $[\lambda(0)]$ of isotropic superconductor does not depend on the magnetic field. Contrary, the nonlocal and the nonlinear response of the superconductor with nodes in the gap to the magnetic field, as well as, the faster suppression of the contribution of the smaller gap to the total superfluid density in a case of two-gap superconductor leads to the fact that $\lambda(0)$, evaluated from μ SR experiments, is magnetic field dependent and it increases with increasing field.^{20,21} Such behavior was observed in various hole-doped cuprates,^{13,22,23} and the double-gap NbSe₂^{22,24} and MgB₂ superconductors.^{25,26}

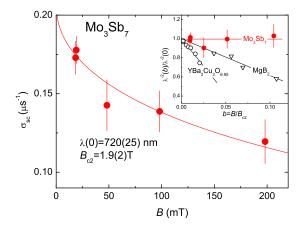


FIG. 2: (Color online) Field dependence of the μ SR depolarization rate σ_{sc} measured at T = 20 mK in Mo₃Sb₇ sample. The solid line corresponds to a fit of Eq. (2) to the experimental data with the parameters shown in the figure. The inset shows the dependence of λ^{-2} normalized to its value at B = 0on the reduced magnetic field $b = B/B_{c2}$ for Mo₃Sb₇, the twogap superconductor MgB₂ from Ref. 26, and the hole-doped cuprate superconductor YBa₂Cu₃O_{6.95} from Ref. 22.

Consideration of the ideal vortex lattice (VL) of an isotropic s-wave superconductor within Ginsburg-Landau approach leads to the following expression for the magnetic field dependence of the second moment of the magnetic field distribution:¹⁸

$$\sigma_{sc}[\mu s^{-1}] = a \times (1 - B/B_{c2}) \\ \left[1 + 1.21 \left(1 - \sqrt{B/B_{c2}} \right)^3 \right] \lambda^{-2}[nm].$$
(2)

Here B is the magnetic induction, which for applied fields in the region $H_{c1} \ll H_{app} \ll H_{c2}$ is $B \simeq \mu_0 H_{app}$, a is the coefficient depending on the symmetry of the VL $(a = 4.83 \times 10^4$ for triangular VL^{10,18} and, as is shown below, $a = 5.07 \times 10^4$ for rectangular VL), H_{c1} is the first critical field, and $B_{c2} = \mu_0 H_{c2}$ is the upper critical field. Equation (2) accounts for reduction of σ_{sc} due to stronger overlapping of vortices by their cores with increasing field. According to calculations of Brandt,¹⁸ Eq. (2) describes with less than 5% error the field variation of σ_{sc} for an ideal triangular vortex lattice and it holds for type-II superconductors with the value of the Ginzburg-Landau parameter $\kappa = \lambda/\xi \geq 5$ (ξ is the coherence length) in the range of fields $0.25/\kappa^{1.3} \leq B/B_{c2} < 1$.

Satisfactory fit of Eq. (2) to the experimental data would suggest that there is no significant change of the penetration depth in the range of magnetic fields of the experiment. We performed an analysis of the magnetic field dependence of the muon depolarization rate σ_{sc} measured at T = 20 mK (see Fig. 2), which is a good approximation of $\sigma_{sc}(T=0,B)$. The solid line in Fig. 2 corresponds to the fit of experimental $\sigma_{sc}(B)$ by means of Eq. (2). The fit yields $\lambda(0) = 720(25)$ nm and $B_{c2}(0) = 1.9(2)$ T. A good agreement between the experiment and the theory (see Fig. 2) allows to conclude that $\sigma_{sc}(T=0,B)$ can be consistently fitted within the behavior expected for conventional isotropic superconductor. For comparison in the inset of Fig. 2 we plot the dependence of the inverse squared penetration depth normalized to its value at B = 0 on the reduced field $b = B/B_{c2}$ for Mo₃Sb₇ studied here, the two-gap superconductor MgB_2 from Ref. 26, and the hole-doped cuprate superconductor YBa₂Cu₃O_{6.95} from Ref. 22. It is seen that in a case of MgB₂ and YBa₂Cu₃O_{6.95} λ^{-2} , evaluated from muon experiments, is field dependent and decreases rather strongly with increasing field.

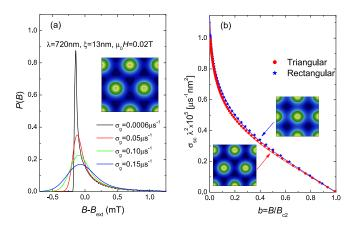


FIG. 3: (Color online) (a) Theoretical P(B) profiles ($\lambda = 720 \text{ nm}, \xi = 13 \text{ nm}, \text{ and } \mu_0 H = 0.02 \text{ T}$) calculated for $\sigma_g = 0.0006, 0.05, 0.1, \text{ and } 0.15 \ \mu \text{s}^{-1}$. (b) Dependence of the product $\sigma_{sc} \times \lambda^{-2}$ on the reduced field $b = B/B_{c2}$ for the triangular (circles) and the rectangular (stars) VL's. Calculations were made by using the numerical approach of Brandt¹⁸ for $\kappa = 100$. The solid lines are obtained by means of Eq. (2) with $a = 4.83 \cdot 10^4$ for triangular and $a = 5.07 \cdot 10^4$ for rectangular VL's, respectively. The insets are the contour plots of field variation within triangular and rectangular VL's.

The absolute error in $\lambda(0)$, estimated from the fit of $\sigma_{sc}(B)$ by means of Eq (2), is $\simeq 3.5\%$. There are, however, other sources of uncertainties which could also affect $\lambda(0)$ and, consequently, increase the error: (i) The use of Eq. (2) to extract λ^{-2} from $\sigma_{sc}(B)$ requires that the VL is well ordered and it is triangular, as opposed to disordered or rectangular VL. (ii) The fitting function Eq. (1) assumes that the contribution from the sample is described by a single line of Gaussian shape as opposed to asymmetric magnetic field distribution P(B)generally observed in good quality single crystals.²² (iii) The background signal due to the Ag backing plate was assumed to have a temperature-independent frequency and is non-relaxing at all T. However, when the sample goes superconducting it excludes some field, even in the mixed state. These small fields are very inhomogeneous and could cause as a shift of the background signal to higher fields and an increase of a slow relaxation. In the following we are going to discuss in detail the sources (i) and (ii). We believe that the source (iii) does not play a substantial role here since even at a T = 20 mK B_{int} is only 0.16 mT smaller than the applied field and B_{ext} is constant in the whole temperature range (from 20 mK up to T_c). It should be mentioned, however, that experience with more robust superconductors has shown that even though the background field does not usually change perceptibly, the excluded flux can affect the background relaxation rate.

To account for possible random deviations of the flux core positions from their ideal ones (VL disorder) and for broadening of μ SR spectra due to nuclear depolarization, the field distribution of an ideal VL $[P_{id}(B)]$ is, generally, convoluted with a Gaussian distribution in terms of:^{27,28,29}

$$P(B) = \frac{1}{\sqrt{2\pi\sigma_g}} \int \exp\left[-\frac{1}{2}\left(\frac{B-B'}{\sigma_g}\right)^2\right] P_{id}(B')dB'.$$
(3)

Here $\sigma_g = \sqrt{\sigma_{nm}^2 + \sigma_B^2}$ and σ_B is the contribution to the Gaussian broadening of $P_{id}(B)$ due to VL disorder. The theoretical P(B) profiles for various σ_q 's are shown in Fig. 3 (a). It is obvious that both, the nuclear moment contribution and the VL disorder broaden the P(B)profiles, thus requiring that the total second moment of μ SR line needs to be the sum of three components:²⁹ $\sigma_{sc}^2 + \sigma_{nm}^2 + \sigma_B^2$. This implies that neglecting the VL disorder leads to overestimation of σ_{sc} and, as a consequence, to underestimation of λ . On the other hand, σ_{sc} , obtained from the fit of asymmetric P(B) line by using symmetric Gaussian function [see Eq. (1)], becomes underestimated.²² In a case of Mo_3Sb_7 the main contribution to σ_q comes, most probably, from the nuclear moment term $\sigma_{nm} \simeq 0.178 \ \mu s^{-1}$, which is comparable with σ_{sc} in the whole field range, rather than from σ_B , which for good quality single crystals corresponds, typically, to 10-20%, of σ_{sc} (see, e.g., Ref. 22 and references therein). Such big σ_{nm} also leads to the fact that the shape of P(B) profile is close to the Gaussian one as is demonstrated by the solid blue line in Fig. 3.

Dependences of σ_{sc} on the reduced field $b = B/B_{c2}$ for triangular and rectangular VL's, obtained by using numerical calculations of Brandt,¹⁸ are shown in Fig.3 (b). Solid lines correspond to Eq. (2) with $a = 4.83 \times 10^4$ (red line) and 5.07×10^4 (blue line). As is seen, in a case of rectangular VL $\sigma_{sc}(b)$ can still be satisfactory described by means of Eq. (2) with the only 5% bigger value of the coefficient a. This implies that the uncertainty related to different VL symmetries would result in $\simeq 2.5\%$ additional error in λ . To summarize, by taking into account the above presented arguments we believe that the true overall uncertainty in the absolute value of $\lambda(0)$ is about 10-15 %, and $\lambda(0) = 720(100)$ nm.

The zero-temperature value of the superconducting coherence length $\xi(0)$ may be estimated from $B_{c2}(0)$ as $\xi(0) = [\Phi_0/2\pi B_{c2}(0)]^{0.5}$, which results in $\xi(0) =$ 13(1) nm (Φ_0 is the magnetic flux quantum). Using the values of $\lambda(0)$ and $\xi(0)$, the zero-temperature value of the Ginzburg-Landau parameter is $\kappa(0) = \lambda(0)/\xi(0) =$ 55(10). The value of the first critical field can also be calculated by means of Eq. (4) from Ref. 18 as $\mu_0 H_{c1}(0) =$ 1.8(3) mT. Note that the zero-temperature values of $\lambda(0)$, $\xi(0)$, $\kappa(0)$, and the first and the second critical fields are in agreement with those reported in the literature.^{3,5,6,7,9}

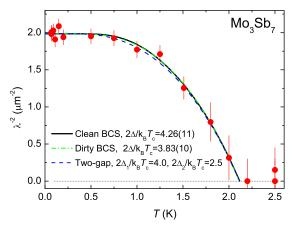


FIG. 4: (Color online) Temperature dependence of λ^{-2} of Mo₃Sb₇ reconstructed from $\sigma_{sc}(T)$ measured in $\mu_0 H = 0.02$ T. The black solid and the dash-dotted blue lines are the fits by means of clean and dirty weak-coupling BCS models. The blue dashed line represents $\lambda^{-2}(T)$ calculated by using two-gap alpha model^{14,15} with the parameters from Ref. 6. See text for details.

As a next step we are going to analyze the temperature dependence of the magnetic penetration depth. $\lambda^{-2}(T)$, presented in Fig. 4, was reconstructed from $\sigma_{sc}(T)$ measured in a field of 0.02 T by using Eq. (2). $B_{c2}(T)$, needed for such reconstruction, was assumed to follow the Werthamer-Helfand-Hohenberg prediction³⁰ in agreement with the results of Ref. 5. It is worth to mention here that the temperature dependence of λ^{-2} is much less affected by the above described uncertainties than the absolute $\lambda(0)$ value. Indeed, both, $\sigma_B^{28,29}$ and the relaxation related to the excluded flux increase with decreasing T in much the same way as σ_{sc} , which causes mainly a correction to the coefficient a in Eq. (2), while σ_{nm} is temperature independent.

Figure 4 implies that below 0.7 K λ^{-2} is temperature independent as expected for the superconductor with fully gaped states. The experimental $\lambda^{-2}(T)$ dependence was analyzed within the dirty- and the clean-limit approaches. In the dirty-limit theory $\lambda^{-2}(T)$ has the form:³¹

$$\frac{\lambda^{-2}(T)}{\lambda^{-2}(0)}\Big|_{dirty} = \frac{\Delta(T)}{\Delta(0)} \tanh\left[\frac{\Delta(T)}{2k_BT}\right],\tag{4}$$

while in the clean-limit:³¹

$$\frac{\lambda^{-2}(T)}{\lambda^{-2}(0)}\Big|_{clean} = 1 + 2\int_{\Delta(T)}^{\infty} \left(\frac{\partial f}{\partial E}\right) \frac{E}{\sqrt{E^2 - \Delta(T)^2}} \, dE.$$
(5)

Here $f = [1 + \exp(E/k_B T)]^{-1}$ is the Fermi function. The temperature dependence of the gap was approximated by $\hat{\Delta}(T) = \Delta(0) \tanh\{1.82[1.018(T_c/T - 1)]^{0.51}\}^{.14}$ As is seen, both, the dirty- and the clean-limit approaches, describe the experimental data reasonably well. The fitted curves are almost undistinguishable from the each The results of the fits are $T_c = 2.11(2)$ K, other. $\Delta(0) = 0.35(1)$ meV and 2.12(2) K, 0.39(1) meV for the dirty- and the clean-limit BCS model, respectively. The corresponding gap to T_c ratios were found to be $[2\Delta(0)/k_BT_c]_{dirty} = 3.83(10)$ and $[2\Delta(0)/k_BT_c]_{clean} =$ 4.27(11). There are few reasons why, we believe, Mo_3Sb_7 studied here is in the dirty limit: (i) The maximum gap value obtained in Andreev reflection experiments was found to be $\Delta(0) \simeq 0.32$ meV which is close to $\Delta(0) = 0.35(1)$ meV observed within our dirty limit calculations. (ii) The residual resistivity ratio measured on similar single crystals was found to be rather low $\rho_{300\mathrm{K}}/\rho_{0\mathrm{K}} = 1.4.3$ Note that the isostructural compound Ru₃Sn₇ has $\rho_{300\text{K}}/\rho_{0\text{K}} = 144$,³² which is bigger by more than 2 orders of magnitude. (iii) A reasonable assumption about Fermi velocity $v_F \simeq 10^6$ m/s can be made within the free electron approximation by taking $E_F \simeq 6.5 \text{ eV.}^{33}$ This allows us to readily estimate the BCS-Pippard coherence length $\xi_0 = \hbar v_F / \pi \Delta(0) \simeq$ 600 nm which is approximately 50 times bigger than $\xi = 13(1)$ nm obtained experimentally. Considering that $\xi^{-1} = \xi_0^{-1} + l^{-1}$ (*l* is the mean free path) we obtain that the coherence length ξ in Mo₃Sb₇ is limited by l and, correspondingly, $l \simeq \xi \simeq 13$ nm.

Now we are going to comment shortly the results of the specific heat experiments of Tran $et \ al.^6$ It was shown that the analysis of the electronic specific heat data within the framework of the phenomenological alpha model suggests the presence of two gaps with $2\Delta_1(0)/k_BT_c = 4.0$ and $2\Delta_2(0)/k_BT_c = 2.5$ and the relative weight of the bigger gap of 0.7.⁶ The $\lambda^{-2}(T)$ curve simulated by using these parameters and $\lambda(0) = 716$ nm, is shown in Fig. 4 by blue dashed line. Both contributions were assumed to be in the dirty limit [see Eq. (4)] and the similar alpha model, but adapted for calculation of the superfluid density, was used.^{14,15} The agreement between the simulated curve and the experimental data is rather good. We should emphasize, however, that in two-gap superconductor the contribution of the smaller gap to the total superfluid density decreases very fast with increasing field, thus leading to strong suppression of λ^{-2} .^{15,25,26} This is inconsistent with the data presented in the inset of Fig. 2 revealing that in Mo₃Sb₇ $\lambda^{-2}(B) = const.$

To conclude, the superconductor Mo₃Sb₇ ($T_c \simeq 2.1$ K) was studied by means of muon-spin rotation. The main results are: (i) The absolute values of the magnetic field penetration depth λ , the Ginzburg-Landau parameter κ , and the first H_{c1} and the second H_{c2} critical fields at T = 0 were found to be $\lambda(0) = 720(100)$ nm, $\kappa(0) =$ 55(8), $\mu_0 H_{c1}(0) = 1.8(3)$ mT, and $\mu_0 H_{c2}(0) = 1.9(2)$ T. (ii) Over the whole temperature range (from T_c down to 20 mK) the temperature dependence of λ^{-2} is consistent with what is expected for a single-gap *s*-wave BCS superconductor. (iii) The ratio $2\Delta(0)/k_BT_c = 3.83(10)$ was found, suggesting that Mo_3Sb_7 superconductor is in the intermediate-coupling regime. (iv) The magnetic penetration depth λ is field independent, in agreement with what is expected for a superconductor with an isotropic energy gap. (v) The value of the electronic mean-free path was estimated to be $l \simeq 13$ nm. This relatively short value suggests that strong scattering processes play an important role in the electronic properties of Mo₃Sb₇.

- Electronic address: rustem.khasanov@psi.ch
- 1 P. Jensen, and A. Kjekshus, Acta Chem. Scand. 20, 417 (1966).
- ² F. Hulliger, Nature (London) **209**, 500 (1966).
- 3 Z. Bukowski, D. Badurski, J. Stepien-Damm, and R. Troć, Solid State Commun. 123, 283 (2002).
- ⁴ C. Candolfi, B. Lenoir, A. Dauscher, C. Bellouard, J. Hejtmánek, E. Šantavá, and J. Tobola, Phys. Rev. Lett. **99**, 037006 (2007).
- ⁵ C. Candolfi, B. Lenoir, A. Dauscher, J. Hejtmánek, E. Šantavá, and J. Tobola, Phys. Rev. B 77, 092509 (2008).
- ⁶ V.H. Tran, W. Miiller, and Z. Bukowski, arXiv:0803.2948, unpublished.
- ⁷ V.M. Dmitriev, L.F. Rybaltchenko, L.A. Ishchenko, E.V. Khristenko, Z. Bukowski, and R. Troć, Supercond. Sci. Technol. 19, 573 (2006).
- V.M. Dmitriev, L.F. Rybaltchenko, E.V. Khris-tenko, L.A. Ishchenko, Z. Bukowski, and R. Troć, Low Temp. Phys. 33, 295 (2007).
- V.M. Dmitriev, L.F. Rybaltchenko, L.A. Ishchenko, Khristenko, Z. Bukowski, E.V. and R. Troć, Low Temp. Phys. 33, 1009 (2007).
- ¹⁰ R. Khasanov, D.G. Eshchenko, D. Di Castro, A. Shengelaya, F. La Mattina, A. Maisuradze, C. Baines, H. Luetkens, J. Karpinski, S.M. Kazakov, and H. Keller, Phys. Rev. B 72, 104504 (2005).
- ¹¹ R. Prozorov and R.W. Giannetta, Supercond. Sci. Technol. **19**, R41 (2006).
- ¹² W.N. Hardy, D.A. Bonn, D.C. Morgan, R. Liang, and K. Zhang, Phys. Rev. Lett. 70, 3999 (1993).
- ¹³ R. Kadono, J. Phys.: Cond. Mat. **16**, S4421 (2004).
- ¹⁴ A. Carrington and F. Manzano, Physica C **385**, 205 (2003).
- ¹⁵ R. Khasanov, A. Shengelaya, A. Maisuradze, F. La Mattina, A. Bussmann-Holder, H. Keller, and K.A. Müller, Phys. Rev. Lett. 98, 057007 (2007).
- ¹⁶ R. Khasanov, S. Strässle, D. Di Castro, T. Masui, S. Miyasaka, S. Tajima, A. Bussmann-Holder, and H. Keller, Phys. Rev. Lett. 99, 237601 (2007).
- ¹⁷ E.H. Brandt, Phys. Rev. B **37**, 2349 (1988).
- ¹⁸ E.H. Brandt, Phys. Rev. B **68**, 054506 (2003).

5

This work was performed at the Swiss Muon Source $(S\mu S)$, Paul Scherrer Institute (PSI, Switzerland). The authors are grateful to A. Amato and D. Herlach for providing the instrumental support during the μ SR experiments, and A. Maisuradze for calculating $\sigma_{sc}(b)$ dependences. The work was supported by the K. Alex Müller Foundation and in part by the SCOPES grant No. IB7420-110784.

- ¹⁹ D.T. Adroja, A.D. Hillier, J.-G. Park, E.A. Goremychkin, K.A. McEwen, N. Takeda, R. Osborn, B.D. Rainford, and R.M. Ibberson, Phys. Rev. B 72, 184503 (2005).
- 20M.H.S. Amin, M. Franz, and I. Affleck, Phys. Rev. Lett. **84**, 5864 (2000).
- 21I.L. Landau and H. Keller, Physica C 466, 131 (2007).
- 22J. Sonier, J. Brewer, and R. Kiefl, Rew. Mod. Phys. 72, 769 (2000).
- ²³ R. Khasanov, A. Shengelaya, D. Di Castro, D.G. Eshchenko, I.M. Savić, K. Conder, E. Pomjakushina, J. Karpinski, S. Kazakov, and H. Keller, Phys. Rev. B 75, 060505 (2007).
- ²⁴ J.D. Fletcher, A. Carrington, P. Diener, P. Rodiere, J.P. Brison, R. Prozorov, T. Olheiser, and R.W. Giannetta, Phys. Rev. Lett. 98, 057003 (2007).
- ²⁵ S. Serventi, G. Allodi, R. De Renzi, G. Guidi, L. Romano, P. Manfrinetti, A. Palenzona, Ch. Niedermayer, A. Amato, and Ch. Baines, Phys. Rev. Lett. 93, 217003 (2004).
- M. Angst, D. Di Castro, D.G. Eshchenko, R. Khasanov, S. Kohout, I.M. Savić, A. Shengelaya, S.L. Budko, P.C. Canfield, J. Jun, J. Karpinski, S.M. Kazakov, R.A. Ribeiro, and H. Keller, Phys. Rev. B 70, 224513 (2004).
- 27E.H. Brandt, J. Low Temp. Phys. 73, 355 (1988).
- ²⁸ J.E. Sonier, R.F. Kiefl, J.H. Brewer, D.A. Bonn, J.F. Carolan, K.H. Chow, P. Dosanjh, W.N. Hardy, R. Liang, W.A. MacFarlane, P. Mendels, G.D. Morris, T.M. Riseman, and J.W. Schneider, Phys. Rev. Lett. 72, 744 (1994)
- 29A. Maisuradze, R. Khasanov, A. Shenegelaya, and H.Keller, arXiv:0805.3646.
- ³⁰ N.R. Werthamer, E. Helfand, and P.C. Hohenberg, Phys. Rev. 147, 295 (1966).
- ³¹ M. Tinkham, "Introduction to Superconductivity", Krieger Publishing company, Malabar, Florida, 1975.
- ³² B.C. Chakoumakos and D. Mandrus, J. Alloys Compd. **281**, 157 (1998).
- ³³ E. Dashjav, A. Szczepenowska, and H. Kleinke, J. Mater. Chem. 12, 345 (2002).