STATUS REPORT ON DOUBLE CHOOZ

A. PORTA for the Double Chooz collaboration CEA-Saclay, DSM/IRFU/SPhN Bat. 703 91191 Gif-Sur-Yvette, France



Double Chooz main target is to measure θ_{13} oscillation parameter by comparing reactor neutrino fluxes in two identical detectors located respectively at 400 m and 1 km away from the 2 Chooz reactor cores. The far detector is now under construction, while we have just completed the design phase of the near one. In this report I will discuss the detector principle, sensitivity and its present construction status.

1 Introduction

The θ_{13} mixing angle is one of the still completely unknown parameters in the frame of neutrino oscillation theory 1 . The measurement of its value via the detection of reactor $\bar{\nu}_e$ flux is the target of the Double Chooz project 2 . Present limit on this parameter has been set by the Chooz experiment 3 at $sin^22\theta_{13} < 0.15$ with 90% C.L. for $\Delta m_{31}^2 = 2.5 \times 10^{-3} eV^2$. The Chooz measured fraction of surviving $\bar{\nu}_e$ at 1.05 km from the reactor cores is $R = 1.01 \pm 2.8\% (stat.) \pm 2.7\% (syst.)$. The main source of systematic error in the Chooz experiment was due to the uncertanties on the original neutrino flux emitted by the reactors. To reduce this error the Double Chooz experiment will use 2 identical detectors: the far one (d $\simeq 1.05$ km), placed in the same laboratory of the first Chooz experiment, to measure the oscillation effect on neutrino flux and a near one (d $\simeq 400$ m) to measure the absolute neutrino flux emitted by the reactors. The detectors will also have an improved geometry to maximize the target volume and the background suppression.

2 The detectors

Reactor $\bar{\nu}_e$'s are detected by using a Gd-doped liquid scintillator target. The detection reaction is the inverse beta decay interaction: $\bar{\nu}_e + p \rightarrow e^+ + n$. The e^+ detection produces a prompt signal of energy $E_{prompt} = E_{\bar{\nu}_e} - (M_n - M_p) + m_e$. This first pulse is followed by a delayed signal induced by the radiative capture of the neutron on Gd with the emission of a gamma cascade of total energy ~ 8 MeV. The characteristic neutron capture time is $\sim 30~\mu s$.

The Double Chooz detector design has been made to maximize $\bar{\nu}_e$ detection efficiency and to

reduce the background which can imitate this characteristic double signal reaction. The detector consists of 4 concentric liquid volumes (figure 1). Starting from the center we have

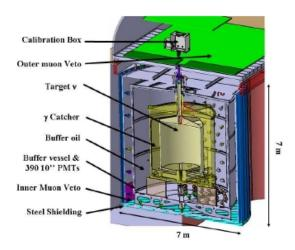


Figure 1: Double Chooz detector design.

the target made by $10~m^3$ of Gd-doped liquid scintillator contained in an acrylic vessel. The target is surrounded by a 55 cm-thick γ -catcher of non-loaded liquid scintillator also contained in an acrylic vessel. This geometry maximizes the detection efficiency of the γ 's emitted by e^+ annihilation and neutron capture on Gd. This inner part is observed by 390 photomultipliers immersed in a 105 cm thick non-scintillating mineral oil buffer designed to shield the detector core from the natural radioactivity of the phototubes. This buffer is contained in a steel tank surrounded by a 50 cm-thick liquid scintillator muon veto (inner muon veto) and by 15 cm of steel to shield rock radioactivity. An extra plastic scintillator muon veto (outer muon veto) is placed on the top of the detector to tag the muons crossing the rock around the detector.

3 Sensitivity to θ_{13}

The Double Chooz project foresees 2 phases: a first one starting at the beginning of 2010 and lasting ~ 1.5 years with only the far detector running and a second one, lasting ~ 3 years, with the 2 detectors taking data together.

The absolute (phase 1) and relative (phase 2) systematic uncertainties ⁴ on the antineutrino flux measured by Double Chooz are summarized in table 1. The expected Double Chooz sensitivity limit (90% C.L.) to $sin^2 2\theta_{13}$ during the 2 experimental phases (figure 2) has been calculated by taking into account the errors of table 1.

Double Chooz will reach the Chooz limit after about one month of data taking with only the far detector running. At the end of the first phase we expect a sensitivity of $sin^2 2\theta_{13} > 0.06$ with 90% C.L. for $\Delta m_{31}^2 = 2.5 \times 10^{-3} eV^2$. At the end of the second phase, we will reach a sensitivity of $sin^2 2\theta_{13} > 0.03$ with 90% C.L. for $\Delta m_{31}^2 = 2.5 \times 10^{-3} eV^2$.

4 Construction status and prospects

The far detector construction started in May 2008 with the integration of the external steel shielding. The integration of the inner veto tank has been accomplished in autumn 2008. After a preliminary phase for painting and cleaning the laboratory and veto tank, last February we successfully completed the veto photomultiplier installation. By the beginning of May 2009 we plan to finish the buffer tank integration and cleaning (figure 3) and to start the installation of

Table 1: Absolute and relative errors on the antineutrino flux measurement performed by the Double Chooz experiment.

| Error description | Absolute | Relative |
|--------------------------|----------|----------|
| Production cross section | 1.9% | / |
| Reactor power | 2.0% | / |
| Energy per fission | 0.6% | / |
| Solid angle | / | 0.06% |
| Detection cross section | 0.1% | / |
| Target mass | 0.2% | 0.2% |
| Number of protons | 0.5% | 0.1% |
| Particle identification | 0.4% | 0.4% |

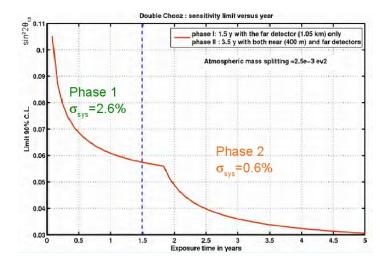


Figure 2: Double Chooz expected sensitivity limit (90% C.L.) to $sin^2 2\theta_{13}$ as a function of time. Phase 1 (far detector only) will last 1.5 years, phase 2 (both detectors) will last 3 years.

the 390 buffer phototubes.

During the summer we will proceed with the γ -catcher and target acrylic vessel integration by means of 2 special structures expressly designed to build, transport and install them in the laboratory pit (figure 4).

Meanwhile a liquid storage area is under construction near the Chooz laboratory. The 4 liquids will be delivered to this area in September. In autumn we will install the DAQ electronics and we will perform the detector filling. During this phase we will measure with high precision the target liquid weight. This will allow us to maximally reduce the uncertainty in the calculation of the number of target free protons.

The detection of the first neutrino event is foreseen for the end of 2009. The far detector installation will be completed at the beginning of 2010 with the integration of the outer veto and of the glove box for calibration source manipulation.

The design of the near laboratory has been already completed and the end of its construction is foreseen for middle 2011 to have the detector ready by the end of 2011.

5 Conclusions

Double Chooz is the first new generation reactor neutrino detector to use the 2 identical detector technique to measure the lack in neutrino flux induced by the θ_{13} mixing angle. The far detector,




Figure 3: Buffer tank installation.



Figure 4: Mechanical structure for the transportation and installation of the γ -catcher vessel in the detector.

now under construction, will start to take data at the beginning of 2010. After 1.5 years of data taking with only the far detector we will reach a sensitivity of $sin^2 2\theta_{13} > 0.06$ (90% C.L). At the end of 2011 the near detector will be finished and, with the 2 detectors running together, we expect to reach a sensitivity of $sin^2 2\theta_{13} > 0.03$ (90% C.L) within 3 years.

The Double Chooz results will integrate and complete future accelerator measurements allowing to better constrain the 2 still unknown oscillation parameters: the θ_{13} mixing angle and the CP violation phase.

References

- 1. T. Schwetz et al. New J. Phys. 10, 113011 (2008).
- 2. M. Ardellier et. al., Double Chooz: A search for the neutrino mixing angle θ_{13} , Prepint arXiv:hep-ex/0606025 (2006).
- 3. M. Apollonio et al. Eur. Phys. J. C 27, 331 (2003).
- 4. G. Mention et al., A unified analysis of the reactor neutrino program towards the measurement of the θ_{13} mixing angle, *Preprint arXiv:0704.0498[hep-ex]* (2008).