Parameter scaling in a novel measure of quantum-classical difference for decohering chaotic systems

Nathan Wiebe $^{(a)}$, Parin Sripakdeevong $^{(b)}$, Arnaldo Gammal $^{(c)}$, and Arjendu K. Pattanayak $^{(b)}$

 (a) Institute for Quantum Information Science, University of Calgary, Alberta T2N 1N4, Canada (b) Department of Physics and Astronomy, Carleton College, Northfield, Minnesota 55057 (c)Instituto de Física, Universidade de São Paulo, 05508-090, São Paulo-Brasil

(Dated: June 26, 2018)

In this paper we introduce a diagnostic for measuring the quantum-classical difference for open quantum systems, which is the normalized size of the quantum terms in the Master equation for Wigner function evolution. For a driven Duffing oscillator, this measure shows remarkably precise scaling over long time-scales with the parameter $\zeta_0 = \hbar^2/D$. We also see that, independent of ζ_0 the dynamics follows a similar pattern. For small ζ_0 all of our curves collapses to essentially a single curve when scaled by the maximum value of the quantum-classical difference. In both limits of large and small ζ_0 we see a saturation effect in the size of the quantum-classical difference; that is, the instantaneous difference between quantum and classical evolutions cannot be either too small or too large.

PACS numbers: 05.45.Mt,03.65.Sq

The quantum-classical transition for open quantum systems is important to understand for fundamental and practical reasons, including the design of quantum computers. For quantum systems with classical analogues permit chaos this transition is particularly interesting because these systems often display unusual quantum effects, such as rapid entanglement generation [1] and hyper-sensitivity to perturbation [2], and it would be useful to understand when such effects appear. It is an inherently multi-parameter transition depending on the relative size of \hbar compared to the characteristic action and on the strength of the interaction between the system and its environment as measured by some parameter D. The chaotic behavior of the classical limit is also crucial, as seen in their decoherence dynamics argued to be related to the Lyapunov exponents of the system. An efficient approach that allows for broader conclusions is to use [5] scaling in composite parameters, which indicates [6] that the quantum-classical difference as measured by some quantity $QC_d(\hbar, D, \lambda)$ is a function $QC'_d(\zeta)$ of a single composite parameter $\zeta = \hbar^{\alpha} D^{\beta} \lambda^{\gamma}$.

A good measure QC_d is intuitive, global, and easy to compute. A Kullback-Liebler-like distance between classically propagated and quantally propagated distributions picks out scaling properties cleanly [5] when computed for a 2phase-space dimension map. Overlaps functions are however, difficult to compute in greater dimensions, or for flows. Studying the quantal dynamics entropy $S_2 = \ln(P)$, where $P = \text{Tr}(\rho^2)$ also yielded useful insights. However, the scaling did not last very long in that instance, and the direct relationship to quantum-classical difference is not clear; the use of the entropy has also been otherwise critiqued [8]. We report here on a measure that is (a) time-dependent, (b) explicitly measures the difference between quantum and classical evolution, and (c) is calculated from the evolution of a single distribution. This measure shows remarkable scaling, in parameter space and over long time-scales, and we consequently uncover interesting insights into unexpected behavior in the dynamics. Specifically, in the classical limit, the relative size of the quantum and classical terms saturates, so that quantum-classical differences continue to be propagated, rather than decreasing with time as might be naively expected. Conversely, at the near-quantal limit of small D and large \hbar the quantum terms remain comparable to the classical instead of dominating. Taken together, this quantifies the smoothness of the quantum-classical transition for open systems compared to closed systems.

We start by considering the Master equation for a Wigner function ρ_W , or quantum quasi-probability, evolved under Hamiltonian flow with potential V(q) while coupled to an external environment [4]:

$$\frac{\partial \rho_W}{\partial t} = L_c + L_q + T$$

$$= \{H, \rho_W\} + \sum_{n>1} \frac{\hbar^{2n} (-1)^n}{2^{2n} (2n+1)!} \frac{\partial^{2n+1} V(q)}{\partial q^{2n+1}} \frac{\partial^{2n+1} \rho_W}{\partial p^{2n+1}} + D\nabla_p^2 \rho_W$$
(1)

The Poisson bracket L_c generates the classical evolution for ρ_W , the quantal \hbar terms are denoted by L_q and the environmental coupling T is modeled by a diffusive term with coefficient D. The computational results presented

below use coupling only to the momentum variables. For analytical simplicity, we assume coupling to all phase-space variables, justified since the dynamical chaos mixes the various phase-space directions.

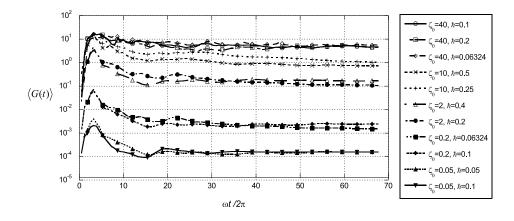


FIG. 1: Quantum-classical difference as measured by $\langle G(t) \rangle$, which is G(t) averaged over one driving period, for various initial parameters. The y-axis is logarithmic. Notice the remarkable scaling with the composite parameter $\zeta_0 = \hbar^2/D$. For the initial Gaussian to be well-localized in the chaotic region, $\sigma_q^2 \leq 0.05$. Hence for our calculations, we set $\sigma_q^2 = 0.05$ and determine σ_p^2 from the constraint, $\sigma_q \sigma_p = \hbar/2$, imposed by minimum-uncertainty condition

The measure we propose in this paper is a normalized average of the square of L_q (see Eq.(1) for the precise definition). The square before the averaging is necessary to compensate for the arbitrary sign of L_q in different regions of phase-space. For example, in the driven Duffing problem that we study below and which is given by $H = p^2/2m - Bx^2 + (C/2)x^4 + Ax\cos(\omega t)$ the quantity $\text{Tr}[L_q]$ is identically 0. The normalization makes the measure dimensionless, yielding

$$G(t) = \frac{\operatorname{Tr}[L_q^2]}{\operatorname{Tr}[(\partial_t \rho_w(t))^2]}.$$
(2)

Physically G is the relative size of the quantum part of the evolution for the Wigner function, and it can exceed unity through partial cancelation between L_q and the Poisson bracket in the evolution equation for ρ_w . Note that G does not measure the classicality of a state, but rather the classicality of its evolution and is analogous to the time-derivative of previous-used measures.

In Fig. 1, we plot G(t) for various combinations of \hbar and D for a Duffing oscillator with the parameters $(m = 1, B = 10, C = 1, A = 1, \text{ and } \omega = 5.35)$. These results are calculated starting with a minimum uncertainty Gaussian Wigner function that is well localized in the chaotic region and propagating it using Eq. (1) as has been previously done[3, 7]. The figure shows *remarkable* scaling behavior in the measure G(t). That is, the dynamics of the quantum-classical difference are seen to depend *only* on the composite parameter $\zeta_0 = \hbar^2/D$ over a factor of 800 in its value. Although such behavior has been seen earlier for short times with the entropy [5, 7], in this case the scaling dynamics lasts for the full time-scale monitored by us.

The absolute size of G grows with ζ_0 , and is much greater for $\zeta_0 \simeq 40$ compared to $\zeta_0 \simeq 0.05$, which is reassuringly physically intuitive. Specifically, the classical limit is the regime when $\zeta_0 \leq 0.2$, where G is always so small that the differences between the evolution of the Wigner function ρ_W and its classical counterpart ρ_C are negligible.

Independent of the value of ζ_0 , we see similar dynamical behavior with identical stages: We start with (i) a rapid increase in G, which can be understood as essentially the behavior of a closed quantum system since the gradients of the distribution have not increased enough for the diffusive term to become relevant. This is followed by (ii) a turnover and an exponential decrease in G as the distribution starts filling the phase-space and the diffusive terms kick in – the overall distribution continues to evolve, but the relative size of the quantal terms is now decreasing as a result. Finally, (iii) at long times G saturates; this happens because the distribution has almost relaxed to its final state. At this point final stage, both $\text{Tr}[L_q(t)^2]$ and $\text{Tr}[\rho_w(t)^2]$ decrease exponentially with time. That is, at longer times, the quantal and classical contributions to the evolution of the Wigner function reach a steady-state ratio.

To examine the functional dependence of G(t) on ζ_0 , we start at $\zeta_0 \to 0$, the classical limit for open quantum systems. Fig. 2 shows that in the classical limit the greatest value of G(t) for small ζ_0 is approximately

$$\max G(t) \approx 25 \left(1 - \exp(-0.08\zeta_0^2) \right). \tag{3}$$

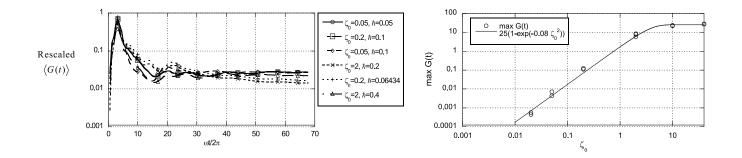


FIG. 2: This plot shows in when we re-scale G(t) by dividing the data for $\zeta \leq 2$ in Figure 1 by the maximum value of G(t), the data collapses to approximately a single curve. Also this data shows that the maximum value of G(t) as a function is described very well by a Gaussian in ζ_0 .

That is, the maximum value of G(t) scales approximately quadratically with ζ_0 in the limit of small ζ_0 and is only a function of ζ_0 . This is a remarkably time-independent relationship, and in Fig. (2) we show that for $\zeta_0 \leq 2$, G(t)collapses to essentially a single function of ζ_0 when we divide through by the maximum value given in Eq. (3).

The transition out of the near-classical regime starts at $\zeta_0 \approx 2$. As ζ increases further, we expect quantum effects to increase and might naively predict that Tr $L_q^2 \approx \text{Tr}(\partial_t \rho_w(t))^2$ before exceeding it and then becoming the dominant term. However, the saturation effects in Fig. (1) indicate otherwise. Further, plots (Fig. (3)) of the absolute value of the Wigner function for the Duffing Oscillator evaluated at the times t = 5 and 20 for $\zeta_0 = 0.2$ and $\zeta_0 = 10$, clearly show that as quantum interference becomes more substantial, the amplitude of interference fringes approaches that of the classical phase space structure underlying it. However, these classical structures (in this case the noise-broadened homoclinic tangle of the stable and unstable manifolds) always retain a substantial contribution, again pointing to the wisdom of considering the classical dynamics when thinking about quantum chaotic systems.

This saturation effect is examined in greater detail in Fig. 4, in which it is shown that the observed saturation effect occurs because the magnitude of $\text{Tr}L_c^2$ becomes comparable to $\text{Tr}L_q^2$, while the diffusion term remains negligible. This saturation can be understood in the asymptotic regime by considering the influence of quantum interference effects on ρ_w .

Quantum mechanical effects often appear in physical systems as interference patterns with characteristic wavenumbers that scale with \hbar^{-1} . Therefore we expect that if \hbar^2/D is large we expect that $\partial_p \rho_w \sim \hbar^{-1}$ and $\partial_x \rho_w \sim \partial_p \rho_w \sim \hbar^{-1}$, $\hbar^2 \partial_p^3 \rho_w \sim \hbar^{-1}$ and $D \partial_p^2 \rho_w \sim \frac{D}{\hbar^2}$ for a chaotic system. Hence the quantal terms should be comparable to the classical in the limit of large ζ_0 if ρ_w is dominated by interference effects, which is reasonable for our $\zeta_0 = 10$ data according to Fig. (3).

To summarize, we considered the normalized size of the quantum terms in the Master equation for Wigner function evolution in an open quantum system. For a driven Duffing oscillator, this measure shows remarkably precise scaling over long time-scales with the parameter $\zeta_0 = \hbar^2/D$. We also see that, independent of ζ_0 the dynamics follows a similar pattern. For small ζ_0 all of our curves collapses to essentially a single curve when scaled by the maximum value of the quantum-classical difference. In both limits of large and small ζ_0 we see a saturation effect in the size of the quantum-classical difference; that is, the instantaneous difference between quantum and classical evolutions cannot be either too small or too large. This further confirms the growing intuition that decoherence softens the quantum-classical transition for nonlinear systems. Open questions include whether this remarkable scaling of G(t)with ζ_0 is exhibited for other Hamiltonians, such as the driven rotor, whose Moyal series does not terminate.

Acknowledgments: N.W. is supported by the MITACS research network. A.G. is partially supported by FAPESP (Brazil) and CNPq (Brazil). A.K.P. acknowledges a CCSA Award from Research Corporation, and support from the SIT, Wallin, and Class of 1949 Funds from Carleton College as well as hospitality from CiC (Cuernavaca) during this work.

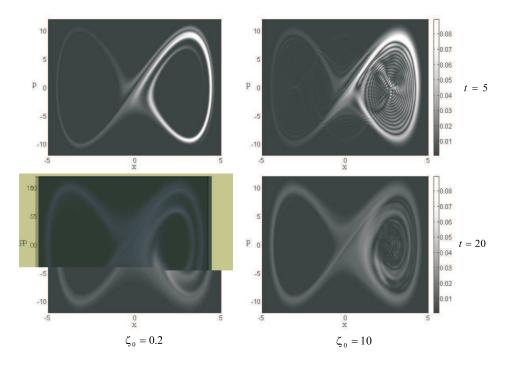


FIG. 3: This plot shows the absolute value of ρ_w for $\zeta_0 = 0.2$ ($\hbar = 0.01$, $D = 5 \times 10^{-4}$) and $\zeta_0 = 10$ ($\hbar = 0.125$, $D = 1.5625 \times 10^{-3}$) evaluated at times ranging from t = 5 to t = 20. The Wigner function for $\zeta_0 = 10$ shows clear signs of quantum interference, but the data for $\zeta_0 = 0.2$ shows no visible signs of quantum behavior at the times considered. This reflects the observation that G(t) is a slowly decreasing function for $\zeta_0 = 10$ because the quantum effects plotted are also persistent with time.

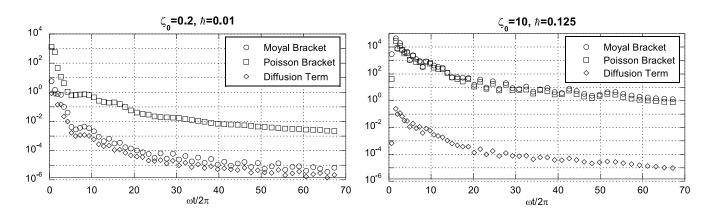


FIG. 4: This plot shows that for $\zeta_0 = 10$ with $(\hbar = 0.125, D = 1.5625 \times 10^{-3})$ the classical terms are roughly comparable to the quantal terms. For $\zeta_0 = 0.2$ with $(\hbar = 0.01, D = 5 \times 10^{-4})$ the classical terms are substantially larger than the quantum terms. The diffusion term is negligible compared to the classical in both cases.

- S. Ghose, R. Stock, P. Jessen, L. Roshan, and A. Silberfarb, Phys. Rev. A 78, 042318 (2008); C.M. Trail, V. Madhok, and I.H. Deutsch Phys. Rev. E 78, 046211 (2008).
- [2] F. Haake, "Quantum Signatures of Chaos" (Springer-Verlag, Berlin, 1991).
- [3] D. Monteoliva and J.P. Paz, Phys. Rev. Lett. 85, 3373 (2000).
- [4] W.H. Zurek and J.P. Paz, Phys. Rev. Lett. 72, 2508 (1994); Physica 83 D, 300 (1995).
- [5] A.K. Pattanayak, B. Sundaram, and B. D. Greenbaum, Phys. Rev. Lett. 90, 014103 (2003).
- [6] N. Wiebe and L. Ballentine, Phys. Rev. A 72, 022109 (2005); F. Toscano et al., Phys. Rev. A 71, 010101 (R) (2005);
 A.R.R. Carvalho et al., Phys. Rev. E 70, 026211 (2004).

- [7] A. Gammal and A. K. Pattanayak, Phys. Rev. E 75, 036221 (2007).
 [8] D. A. Wisniacki and F. Toscano, Phys. Rev. E 79, 025203(R) (2009).