Galactic orbital motions in the Dark Matter, MOdified Newtonian Dynamics and MOdified Gravity scenarios

L. $Iorio^{1\star}$

¹ INFN-Sezione di Pisa, Viale Unità di Italia 68, 70125, Bari (BA), Italy

Accepted 2009 September 28. Received 2009 September 23; in original form 2009 March 12

ABSTRACT

We simultaneously integrate in a numerical way the equations of motion of both the Magellanic Clouds (MCs) in the MOdified Newtonian Dynamics (MOND), MOdified Gravity (MOG) and Cold Dark Matter (CDM) frameworks for $-1 \le t \le 1$ Gyr in order to see if, at least in principle, it is possible to discriminate between them. Since the Large Magellanic Cloud (LMC) and the Small Magellanic Cloud (SMC) are at distances of approximately 50-60 kpc from the center of the Milky Way (MW), they are ideal candidates to investigate the deep MOND regime occurring when the characteristic MOND acceleration $A_0 = 1.2 \times 10^{-10}$ m s⁻² is larger than the internal acceleration A of the system considered: indeed, the Newtonian baryonic accelerations $A_{\rm N}$ involved are about $0.02-0.03A_0$ for them. It turns out that CDM, MOND and MOG yield, in fact, different trajectories. In MOND also the External Field Effect (EFE) $A_{\rm ext}$ must, in principle, be considered. Since for MW $A_{\rm ext} \approx 0.01 A_0$, with a lingering uncertainty, we consider both the cases $A_{\rm ext} \ll A_{\rm N}, A_{\rm ext} \ll A_{\rm 0}$ and $A_{\rm ext} =$ $A_{\rm N}, A_{\rm ext} \ll A_0$. We also investigate the impact of the current uncertainties in the velocity components of MCs on their motions in the theories considered. In modeling the mutual interaction between the clouds and the dynamical friction (in CDM and MOND) we use for the masses of MCs the total (baryonic + dark matter) values, dynamically inferred, in CDM, and the smaller ones (baryonic), coming from direct detection of visible stars and neutral gas, in MOND and MOG.

Key words: Modified theories of gravity; Characteristics and properties of the Milky Way galaxy

1 INTRODUCTION

In many astrophysical systems like, e.g., spiral galaxies and clusters of galaxies a discrepancy between the observed kinematics of some of their components and the predicted one on the basis of the Newtonian dynamics and the matter directly detected from the emitted electromagnetic radiation (visible stars and gas clouds) was present since the pioneering studies by Zwicky (1933) on the Coma cluster, and by Bosma (1981) and Rubin et al. (1982) on spiral galaxies. More precisely, such an effect shows up in the galactic velocity rotation curves (Persic & Salucci 1996a,b) whose typical pattern after a few kpc from the center differs from the Keplerian

 $1/\sqrt{r}$ fall-off expected from the usual Newtonian dynamics applied to the electromagnetically-observed matter.

As a possible solution of this puzzle, the existence of non-baryonic, weakly-interacting Cold Dark (in the sense that its existence is indirectly inferred only from its gravitational action, not from emitted electromagnetic radiation) Matter (CDM) was proposed to reconcile the predictions with the observations (Rubin 1983) in the framework of the standard gravitational physics; for a general review on the CDM issue see, e.g., Khalil & Muñoz (2002), while for the distribution of CDM in galaxies, see, e.g., Salucci & Borriello (2003). To be more definite, let us focus on the Milky Way (MW) and adopt a very widely used model of its gravitational potential U. It consists of the standard Miyamaoto-Nagai disk (Miyamoto & Nagai 1975)

$$U_{\rm disk} = -\frac{\xi G M_{\rm disk}}{\sqrt{x^2 + y^2 + \left(k + \sqrt{z^2 + b^2}\right)^2}},\tag{1}$$

the Plummer (1911) bulge

$$U_{\text{bulge}} = -\frac{GM_{\text{bulge}}}{r+c},\tag{2}$$

 $^{^{\}star}$ E-mail: lorenzo.iorio@libero.it

¹ He postulated the existence of undetected, baryonic matter; today, it is believed that the hidden mass is constituted by non-baryonic, weakly interacting particles in order to cope with certain issues pertaining galaxy formation and primordial nucleosynthesis (Gondolo 2004).

and the logarithmic CDM halo by Binney & Tremaine (1987)

$$U_{\text{halo}} = v_{\text{halo}}^2 \ln (r^2 + d^2)$$
, (spherical halo) (3)

with (Law et al. 2005; Willett et al. 2009) $\xi = 1, k = 6.5$ kpc, b = 0.26 kpc, c = 0.7 kpc, $v_{\text{halo}} = 114$ km s⁻¹, d = 12 kpc. The masses of the disk and the bulge used by Law et al. (2005) are those by Johnston et al. (1999), i.e. $M_{\rm disk}=1\times10^{11}~{\rm M}_{\odot},~M_{\rm bulge}=3.4\times10^{10}~{\rm M}_{\odot}$ yielding a total baryonic mass of $M=1.34\times10^{11}~{\rm M}_{\odot}$; however, such a value is almost twice the most recent estimate $(M = 6.5 \times 10^{10} \text{ M}_{\odot})$ by McGaugh (2008) who includes the gas mass as well and yield $M_{\rm disk} = 2.89 \times 10^{10} \ {\rm M_{\odot}}$ and $M_{\rm bulge} = 2.07 \times 10^{10} \ {\rm M_{\odot}}$. Xue et al. (2008) yield a total baryonic mass of $M = 6.5 \times 10^{10} \text{ M}_{\odot}$ as well; they use a different bulge+disk+CDM halo model of the Galaxy with $M_{\rm disk} = 5 \times 10^{10} \ {\rm M_{\odot}}$ and $M_{\rm bulge} = 1.5 \times 10^{10} \ {\rm M_{\odot}}$, as in Smith et al. (2007). The model of eq. (1)-eq. (3), with the parameters' values by Law et al. (2005) and Johnston et al. (1999), has been recently used by Willett et al. (2009) to study the motion of the Grillmair & Dionatos (2006) tidal stellar stream at Galactocentric distance of $r \leq 16-18$ kpc; Read & Moore (2005) used it to study the motion of the tidal debris of the Sagittarius dwarf at 17.4 kpc from the center of MW. More specifically, the CDM halo model of eq. (3) corresponds to a CDM halo mass

$$M_{\text{halo}} = \frac{2v_{\text{halo}}^2 r^3}{G(r^2 + d^2)},$$
 (4)

so that

$$M_{\rm halo}(r = 60 \text{ kpc}) = 3.5 \times 10^{11} \text{ M}_{\odot},$$
 (5)

in agreement with the value by Xue et al. (2008)

$$M_{\rm halo}(r = 60 \text{ kpc}) = (4.0 \pm 0.7) \times 10^{11} \text{ M}_{\odot}.$$
 (6)

Concerning $v_{\rm halo}$, other authors report different values for it; e.g., Read & Moore (2005) use $v_0 = 175 \text{ km s}^{-1}$, where $v_0^2 = 2v_{\rm halo}^2$, so that $v_{\rm halo} = 124~\rm km~s^{-1}$ for them, while Johnston et al. (1999) yield the range $140-200~\rm km~s^{-1}$ for their $v_{\rm circ} = \sqrt{2}v_{\rm halo}$ which maps into 70 km s⁻¹ $\leq v_{\rm halo} \leq$ 141 km s⁻¹. However, it must be noted that values of $v_{\rm halo}$ too different from 114 km s^{-1} would destroy the agreement of eq. (4) with the value of eq. (6).

Oppositely, it was postulated that the Newtonian laws of gravitation have to be modified on certain acceleration scales to correctly account for the observed anomalous kinematics of such astrophysical systems without resorting to still undetected exotic forms of matter. One of the most phenomenologically successful modifications of the inversesquare Newtonian acceleration $A_{\rm N}$, mainly with respect to spiral galaxies, is the MOdified Newtonian Dynamics (MOND) (Milgrom 1983a,b,c) which postulates that for systems experiencing total gravitational acceleration $A \ll A_0$, with (Begeman et al. 1991)

$$A_0 = (1.2 \pm 0.27) \times 10^{-10} \text{ m s}^{-2},$$
 (7)

$$\mathbf{A} \to \mathbf{A}_{\text{MOND}} = -\frac{\sqrt{A_0 GM}}{r} \hat{\mathbf{r}}.$$
 (8)

More precisely, it holds

$$A = \frac{A_{\rm N}}{\mu(X)}, \ X \equiv \frac{A}{A_0}; \tag{9}$$

 $\mu(X) \to 1$ for $X \gg 1$, i.e. for large accelerations (with respect to A_0), while $\mu(X) \to X$ yielding eq. (8) for $X \ll 1$, i.e. for small accelerations (again, with respect to A_0). The most widely used forms for the interpolating function $\mu(X)$ are the "standard" (Bekenstein & Milgrom 1984)

$$\mu(X) = \frac{X}{\sqrt{1+X^2}},$$
 (10)

and the simpler (Famaey & Binney 2005)

$$\mu(X) = \frac{X}{1+X}.\tag{11}$$

It recently turned out that eq. (11) yields better results in fitting the terminal velocity curve of MW, the rotation curve of the standard external galaxy NGC 3198 (Famaey & Binney 2005; Zhao & Famaey 2006; Famaey et al. 2007b) and of a sample of 17 high surface brightness, early-type disc galaxies (Sanders & Noordermeer 2007); eq. (9) becomes

$$A = \frac{A_{\rm N}}{2} \left(1 + \sqrt{1 + \frac{4A_0}{A_{\rm N}}} \right) \tag{12}$$

with eq. (11). Eq. (9) strictly holds for co-planar, spherically and axially symmetric mass distributions (Brada & Milgrom 1995); otherwise, the full modified (nonrelativistic) Poisson equation (Bekenstein & Milgrom 1984)

$$\nabla \cdot \left[\mu \left(\frac{|\nabla U|}{A_0} \right) \nabla U \right] = 4\pi G \rho \tag{13}$$

must be used. Attempts to yield a physical foundation to MOND, especially in terms of a relativistic covariant theory, can be be found in, e.g., Bekenstein & Milgrom (1984); Bekenstein (2004); Bruneton & Esposito-Farèse (2007); Zhao (2007); for recent reviews of various aspects of the MOND paradigm, see Sanders & McGaugh (2002); Bekenstein (2006); Milgrom (2008). The compatibility of MOND with Solar System data has been investigated by Milgrom (1983a); Talmadge et al. (1988); Sereno & Jetzer (2006); Bekenstein & Magueijo (2006); Sanders (2006); Iorio (2008a, 2009); Milgrom (2009). Generally speaking, many theoretical frameworks have been set up to yield a 1/r acceleration term able to explain the observed dynamics of astrophysical systems; for example, those encompassing a logarithmic extra-potential (Cadoni 2004; Fabris & Pereira Campos 2009)

$$U = C \ln \left(\frac{r}{r_s}\right),\tag{14}$$

where C and r_s , a length scale, are fit-for parameters. For other modified models of gravity used to explain, among other things, the galactic rotation curves without resorting to CDM see, e.g., Capozziello et al. (2006); Frigerio-Martins & Salucci (2007); Moffat & Toth (2008).

The MOdified Gravity (MOG) (Moffat & Toth 2008) is a fully covariant theory of gravity which is based on the existence of a massive vector field coupled universally to matter. The theory yields a Yukawa-like modification of gravity with three constants which, in the most general case, are running; they are present in the theory's action as scalar fields which represent the gravitational constant, the vector field coupling constant, and the vector field mass. An approximate solution of the MOG field equations (Moffat & Toth 2009) allows to compute their values as functions of the source's mass. The resulting Yukawa-type modification of the inverse-square Newton's law in the gravitational field of a central mass M is

$$A_{\text{MOG}} = -\frac{G_{\text{N}}M}{r^2} \left\{ 1 + \alpha \left[1 - (1 + \mu r) \exp(-\mu r) \right] \right\} \hat{r}, \quad (15)$$

with

$$\alpha \simeq \frac{M}{\left(\sqrt{M} + E\right)^2} \left(\frac{G_{\infty}}{G_{\rm N}} - 1\right),$$
(16)

$$\mu \simeq \frac{D}{\sqrt{M}},$$
 (17)

where $G_{\rm N}$ is the Newtonian gravitational constant and

$$G_{\infty} \simeq 20G_{\rm N},$$
 (18)

$$E \simeq 25,000\sqrt{\mathrm{M}_{\odot}},\tag{19}$$

$$D \simeq 6,250\sqrt{\mathrm{M}_{\odot}} \mathrm{\,kpc}^{-1}. \tag{20}$$

Such values have been obtained by Moffat & Toth (2008, 2009) as a result of the fit of the velocity rotation curves of some galaxies in the framework of the searches for an explanation of the rotation curves of galaxies without resorting to CDM. The validity of eq. (15) in the Solar System has been recently questioned in Iorio (2008b). For (McGaugh 2008) $M=6.5\times 10^{10}~{\rm M}_{\odot}$, we have

$$\alpha \simeq 16$$
 (21)

$$\lambda = \frac{1}{\mu} \simeq 41 \text{ kpc.} \tag{22}$$

Traditionally, the phenomenology of both MOND and CDM paradigms is based on the electromagnetically detected matter (stars and gas clouds) at no more than about 20 kpc; in view of the use by Clewley et al. (2004) and Xue et al. (2008) of several recently discovered Blue Horizontal-Branch (BHB) stars as kinematical tracers at large radii ($r \approx 60 - 130 \text{ kpc}$), it makes now sense to look at the remote periphery of the Galaxy as well to try to test CDM and alternative models of gravity. In this paper we wish to investigate the orbits of test particles at Galactocentric distances r > 20 kpc, i.e. in the deep MONDian regime; we will use the Magellanic Clouds (MCs) moving at 50-60 kpc from the center of MW. We will extend our analysis also to MOG and to the action of CDM itself as well to see if our approach is able, at least in principle, to discriminate between them; for another attempts on galactic scales, based on the escape speed in the solar neighborhood, see also Famaey et al. (2007a). At so large Galactocentric distances many complications arising from an accurate modeling of the realistic distribution of mass can be avoided, both in MOND/MOG and in CDM frameworks. Moreover, Gardiner & Noguchi (1996), Yoshizawa & Noguchi (2003) and Connors et al. (2006) demonstrated that the position of the Magellanic Stream (MS) follows the orbits of MCs. Therefore, it is interesting to compare the path of MS with the orbits predicted by CDM, MOND and MOG. Thus, it is hoped that our results will encourage more quantitative and detailed studies on MOND and MOG applied to such systems; for numerical investigations on the problem of the formation of cosmological structures and galactic evolution, see Knebe & Gibson (2004); Haghi et al. (2006); Llinares et al. (2008); Tiret & Combes (2007, 2008); Malekjani et al. (2009).

2 MOTIONS IN CDM, MOND AND MOG: THE MAGELLANIC CLOUDS

Concerning MOND and MOG, we will consider a central body with the same mass (McGaugh 2008) $M \approx 6.5 \times$ $10^{10} \mathrm{M}_{\odot}$ of the total baryonic component of MW and a test particle distant several tens kpc from it, acted upon by the putative MOND/MOG gravitational fields of M. Such large distances allow to neglect the details of the real mass distribution which may become relevant in MOND at closer distances (Read & Moore 2005; Nipoti et al. 2007). To preliminarily test our approximation we applied eq. (12) to the Sagittarius dwarf galaxy (r = 17.4 kpc) and confronted the numerically integrated orbital sections in the coordinate planes of the trajectory to those obtained by Read & Moore (2005) by using a non-pointlike baryonic potential (upper panel of Figure 2 in (Read & Moore 2005)); we used the same integration interval of -1 Gyr $\leq t \leq 1$ Gyr and the same baryonic mass $(M = 1.2 \times 10^{11} \mathrm{M}_{\odot})$ by Read & Moore (2005). It turns out that we were successful in reproducing the orbital sections by Read & Moore (2005); thus, we are confident of the validity of our approximation for the larger Galactocentric distances we will use in the following analy-

Another issue which, in principle, should be taken into account in MOND is the so-called External-Field-Effect (EFE); it may become relevant with cluster of galaxies (Wu et al. 2007). According to, e.g., Sanders & McGaugh (2002); Famaey et al. (2007a); Angus & McGaugh (2008),

$$\mu\left(\frac{|A_{\text{ext}} + A|}{A_0}\right) A = A_{\text{N}},\tag{23}$$

where $A_{\rm N}$ is the Newtonian acceleration of the system alone, A is its total internal acceleration, while $A_{\rm ext}$ denotes the acceleration induced by any external field. By using the simpler form of eq. (11) for μ , one approximately obtains from eq. (23)

$$A \approx \frac{A_{\rm N}}{2} \left[1 - \frac{A_{\rm ext}}{A_{\rm N}} + \sqrt{\left(1 - \frac{A_{\rm ext}}{A_{\rm N}}\right)^2 + \frac{4A_0}{A_{\rm N}} \left(1 + \frac{A_{\rm ext}}{A_0}\right)} \right]. \tag{24}$$

For $A_0 \to 0$, $A \to A_N$, as expected. For $A_{\rm ext} \to 0$, i.e. $A_{\rm ext} \ll A_0$ and $A_{\rm ext} \ll A_N$, one has $A \to {\rm eq.}$ (12). For

$$\frac{A_{\text{ext}}}{A_0} \ll 1 \tag{25}$$

only, the total acceleration becomes

$$A \approx \frac{A_{\rm N}}{2} \left[1 - \frac{A_{\rm ext}}{A_{\rm N}} + \sqrt{\left(1 - \frac{A_{\rm ext}}{A_{\rm N}}\right)^2 + \frac{4A_0}{A_{\rm N}}} \right],$$
 (26)

while for

$$\frac{A_{\rm ext}}{A_{\rm N}} \approx 1 \tag{27}$$

 2 Moffat & Toth (2008) used the equivalent notation $E \to C_1^{'}$ and $D \to C_2^{'}.$

Table 1. Large Magellanic Cloud (LMC): coordinates (Kallivayalil et al. 2006; Wu et al. 2008), in kpc, and velocity components (Wu et al. 2008), in km s⁻¹, of LMC in a Galactocentric rest frame $\{X,Y,Z\}$ with the Z-axis pointing toward the Galactic north pole, the X-axis pointing in the direction from the Sun to the Galactic center, and the Y-axis pointing in the direction of the Suns Galactic rotation (Kallivayalil et al. 2006; Besla et al. 2007). They yield r=49.5 kpc, v=378 km s⁻¹. The uncertainties in the coordinates can be neglected (Cioni et al. 2000).

$$X_0 = -0.8$$
 $Y_0 = -41.5$ $Z_0 = -26.9$
 $\dot{X}_0 = -86 \pm 12$ $\dot{Y}_0 = -268 \pm 11$ $\dot{Z}_0 = 252 \pm 16$

Table 2. Small Magellanic Cloud (SMC): coordinates (Kallivayalil et al. 2006; Wu et al. 2008), in kpc, and velocity components (Wu et al. 2008), in km s⁻¹, of SMC in a Galactocentric rest frame $\{X,Y,Z\}$ with the Z-axis pointing toward the Galactic north pole, the X-axis pointing in the direction from the Sun to the Galactic center, and the Y-axis pointing in the direction of the Suns Galactic rotation (Kallivayalil et al. 2006; Besla et al. 2007). They yield r=58.9 kpc, v=301 km s⁻¹. The uncertainties in the coordinates are negligible (Cioni et al. 2000).

$$X_0 = 15.3$$
 $Y_0 = -36.9$ $Z_0 = -43.3$ $\dot{X}_0 = -87 \pm 48$ $\dot{Y}_0 = -247 \pm 42$ $\dot{Z}_0 = 149 \pm 37$

only, it is

$$A \approx \sqrt{A_{\rm N} A_0 \left(1 + \frac{A_{\rm ext}}{A_0}\right)}.$$
 (28)

Interestingly, if

$$\frac{A_{\rm ext}}{A_{\rm N}} \approx 1, \ \frac{A_{\rm ext}}{A_{\rm O}} \ll 1,$$
 (29)

then

$$A \approx \sqrt{A_{\rm N} A_0} = \frac{\sqrt{GM A_0}}{r}.$$
 (30)

In the case of MW, it is very difficult to reliably assess the external field because it may be due to several factors like, e.g., the Large Scale Structure and the Great Attractor region $(A_{\rm ext}/A_0=0.01),$ but also the galaxy M31 Andromeda, at 800 kpc from MW, and the Coma and Virgo clusters, whose field are time-varying, may play a role. For a discussion see Wu et al. (2008). In view of the lingering uncertainty of $A_{\rm ext},$ in the following we will use eq. (12); however, we will also investigate the case in which $A_{\rm ext}=A_{\rm N},~A_{\rm ext}\ll A_0$ because it may occur in MW at the large Galactocentric distances considered here.

As a concrete example of motion in deep MOND regime $(A_{\rm N}/A_0\approx 0.03-0.02)$, let us consider both MCs; the Large Magellanic Cloud (LMC) is at 49.4 kpc from the center of MW (Galactic Center, GC), while the Small Magellanic Cloud (SMC) is located at 59 kpc from GC. LMC and SMC's Galactocentric cartesian coordinates and velocities (Kallivayalil et al. 2006; Wu et al. 2008) are in Table 1 and Table 2. It can be noted that the velocity components of LMC are uncertain at more than 4-14%. The situation for the position components is much better since they are known with uncertainties in the range 0.1-1%, as it results

from the analysis of the tip of the red giant branch (TRGB) applied to MCs by Cioni et al. (2000); thus, we will neglect them in the following. Also for SMC the uncertainty in the position components is negligible (Cioni et al. 2000), while the velocity components are known at 10%.

We simultaneously integrated in a numerical way the equations of motion of both MCs in MOND, MOG and CDM by using the initial conditions of Table 1 and of Table 2 for $-1 \le t \le 1$ Gyr. In addition to the main pull due to MW, we also included the mutual attractions of MCs and the effect of the dynamical friction due to their motion through the Galactic dark halo (Binney & Tremaine 1987); the mutual dynamical friction was neglected (Kallivayalil et al. 2006). Concerning the pull by LMC on SMC, we modeled its action in Newtonian dynamics from a Plummer (1911)-type potential (Kallivayalil et al. 2006)

$$U_{\rm LMC} = \frac{Gm_{\rm LMC}}{\sqrt{(x - x_{\rm LMC})^2 + (y - y_{\rm LMC})^2 + (z - z_{\rm LMC})^2 + K_{\rm LMC}^2}}$$

with $K_{\rm LMC}=3$ kpc. In MOND, since the acceleration imparted by LMC on SMC is of the order of about $0.05A_0$, we adopted eq. (8) with $M\to m_{\rm LMC}$ and $r=\sqrt{(x-x_{\rm LMC})^2+(y-y_{\rm LMC})^2+(z-z_{\rm LMC})^2+K_{\rm LMC}^2}$, while in MOG we used eq. (15) with $M\to m_{\rm LMC}$ and $r=\sqrt{(x-x_{\rm LMC})^2+(y-y_{\rm LMC})^2+(z-z_{\rm LMC})^2+K_{\rm LMC}^2}$. An analogous expression for the pull by SMC on LMC holds; in this case, $K_{\rm SMC}=2$ kpc (Kallivayalil et al. 2006). The dynamical friction experienced by, say, SMC in going through the dark halo of the Galaxy has been modelled, in CDM, as

$$D = -\frac{v}{t_{\text{fric}}},\tag{32}$$

with (Kallivayalil et al. 2006; Haghi et al. 2009)

$$t_{\rm fric}^{-1} \approx 0.428 \ln \Lambda \frac{Gm_{\rm SMC}}{r^2 v},$$
 (33)

where the Coulomb logarithm $\ln \Lambda \approx 3$ (Binney & Tremaine 1987). We also included the mutual dynamical friction experienced by SMC when its distance from LMC gets smaller than 15 kpc (Bekki & Chiba 2005; Kallivayalil et al. 2006) by replacing in eq. (33) $\ln \Lambda = 3$ with $\ln \Lambda_{\rm LS} = 0.2$ and r with $r_{\rm mutual}$. The dynamical friction plays a non-negligible role also in several astrophysical systems in the framework of MOND (Ciotti & Binney 2004; Sánchez-Salcedo et al. 2006; Nipoti et al. 2008); in our case, we model it by assuming (Ciotti & Binney 2004; Nipoti et al. 2008)

$$\frac{t_{\rm fric}^{\rm MOND}}{t_{\rm fric}^{\rm N}} = \frac{\sqrt{2}}{1 + \frac{A}{A_{\rm N}}} \approx \frac{\sqrt{2}}{1 + \sqrt{\frac{A_0}{GM}}r}.$$
 (34)

Since a model of the dynamical friction has not yet been developed in the framework of MOG, we did not include it.

Concerning MCs' masses entering both their mutual interactions and the dynamical friction, for consistency reasons we adopted the total (baryonic + dark matter) values $m_{\rm LMC} = 2 \times 10^{10} {\rm M}_{\odot}$ (Kallivayalil et al. 2006; Haghi et al. 2009; Schommer et al. 1992; Gardiner & Noguchi 1996), coming from radial velocities of several of the oldest star clusters in LMC lying well beyond 6 kpc from its center, and $m_{\rm SMC} = 3 \times 10^9 {\rm M}_{\odot}$ (Kallivayalil et al. 2006;

³ This typical value has been chosen by Kallivayalil et al.

Haghi et al. 2009) when integrating the CDM model. Instead, we used the smaller, baryonic values $m_{\rm LMC} = (2.7 + 0.5 = 3.2) \times 10^9 {\rm M}_{\odot}$ (visible disk + neutral gas (Kim et al. 1998)) (van der Marel et al. 2002, 2008) and $m_{\rm SMC} = (3.1 + 5.6 = 8.7) \times 10^8 {\rm M}_{\odot}$ (total stellar mass + neutral gas) (van der Marel et al. 2008) for MOND and MOG. For a recent discussion of the methods employed to obtain such figures and of other results, see (van der Marel et al. 2008).

2.1 The Large Magellanic Cloud

In Figure 1 we show the sections in the coordinate planes of the LMC's orbits for CDM (red dash-dotted curves), MOND (blue dashed lines and light blue dotted lines) and MOG (yellow continuous curves) over $-1 \le t \le 1$ Gyr. The dynamical models and their parameters' values are those described in Section 2. We used eq. (12) for MOND $(A_{\rm ext} \ll A_{\rm N} \text{ and } A_{\rm ext} \ll A_0)$ obtaining the blue dashed lines depicted; indeed, for LMC $A_N/A_0 = 0.03$, so that eq. (12) is adequate for it by assuming $A_{\text{ext}} = 0.01A_0$. Concerning the impact of EFE in MOND on LMC, we also investigated it in the case $A_{\rm ext} = A_{\rm N}$ and $A_{\rm ext} \ll A_0$; thus, we numerically integrated trajectories with eq. (30) as well, which corresponds to an external field equal to the internal Newtonian one, obtaining the light blue dotted curves shown. The same approach will be used in Section 2.2 for SMC. The middle panel of Figure 2 shows the Galactocentric distance of LMC for the central values of the velocity components of Table 1 over $-1 \le t \le 1$ Gyr.

The smallest Galactocentric distance occurs for MOND, while MOG and CDM yield the largest one amounting to about 255-270 kpc after +1 Gyr and 250-280 kpc after -1Gyr. MOG and CDM differ by about 15 kpc, while the discrepancy between MOG/CDM and MOND is approximately 70 - 80 kpc after -1 Gyr; in the past Gyr the discrepancy between MOG and CDM is of the order of 30 kpc, while MOND differs from MOG/CDM by a few 10 kpc. Over the next Gyr the Galactocentric distance of LMC undergoes a steady increase. It maybe interesting to recall that, according to Wu et al. (2008), LMC is on a bound orbit; however, they did include neither the mutual interaction with SMC nor the dynamical friction. The difference between the MOND trajectories for $\mu = X/(1+X)$ and $\mu = X$ is rather small; discrepancies of the order of 10 kpc or less occur at ± 1 Gyr. All the models considered tend to undergo reciprocal departures after some about ± 500 Myr.

Figure 3 shows the impact of the dynamical friction; after +1 Gyr, without modeling it in CDM and MOND, the mutual difference between CDM and MOG tends to increase by about 10 kpc, while the MONDian trajectories are left almost unaffected. Instead, at -1 Gyr the discrepancy between CDM and MOG gets reduced by 10 kpc, while the MOND distance is smaller by about 20 kpc.

The impact of the uncertainties in the velocity components of LMC has been evaluated as it will be done for SMC in Section 2.2; it is shown in the upper (minimum velocity)

(2006) after an examination of the values coming from observations of carbon stars (Hardy et al. 1989) and planetary nebulæ (Dopita et al. 1985), and from a virial analysis of the kinematics of thousands of red giant stars in SMC (Harris & Zaritsky 2006).

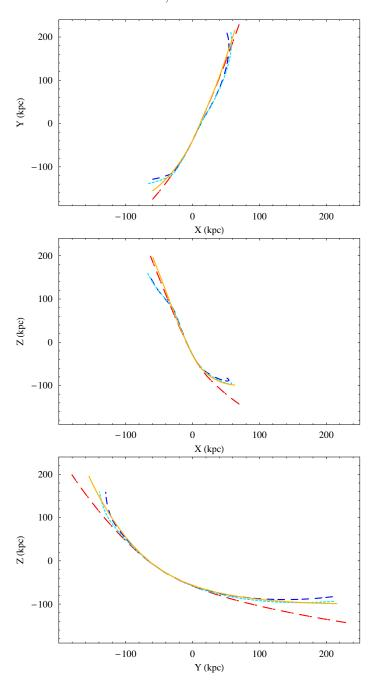


Figure 1. Sections in the coordinate planes of the numerically integrated trajectories of LMC experiencing: a) The Newtonian acceleration with CDM (red dash-dotted line) b) The MOND acceleration with $\mu = X/(1+X)$ (blue dashed line) c) The MOND acceleration with $\mu = X$ (light blue dotted line) d) The MOG acceleration (yellow continuous line). The central values of the initial conditions of Table 1 have been used. For the baryonic masses of MW's bulge and disk we used the values by McGaugh (2008), with a total baryonic mass of $M=6.5\times10^{10}~\rm M_{\odot}$. For the masses of MCs, entering their mutual interactions and the dynamical friction, both modelled in the present integration, the total values (baryonic + dark matter) have been adopted for CDM, while those encompassing only baryonic components have been used for MOG and MOND. The time span of the integration is $-1 \le t \le 1~\rm Gyr$.

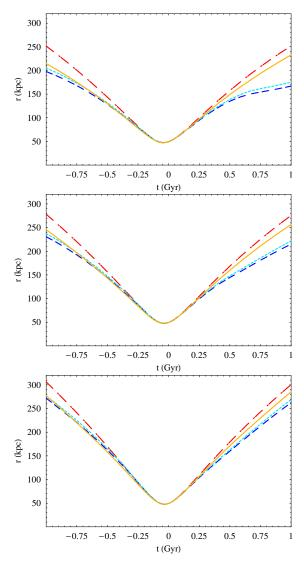


Figure 2. LMC: Galactocentric distance r, in kpc, for $-1 \le t \le 1$ Gyr. Red dash-dotted line: CDM. Blue dashed line: MOND $(\mu = X/(1+X))$. Light blue dotted line: MOND $(\mu = X)$. Yellow continuous line: MOG. The initial condition for the position is r = 49.4 kpc. Upper panel: for the velocity we adopted $\dot{x}_0 = -86 + 12 = -74$ km s⁻¹, $\dot{y}_0 = -268 + 11 = -257$ km s⁻¹, $\dot{z}_0 = 252 - 16 = 236$ km s⁻¹ yielding the minimum value v = 356.7 km s⁻¹. Middle panel: the central values of Table 1 have been adopted for the velocity. Lower panel: for the velocity we adopted $\dot{x}_0 = -86 - 12 = -98$ km s⁻¹, $\dot{y}_0 = -268 - 11 = -279$ km s⁻¹, $\dot{z}_0 = 252 + 16 = 268$ km s⁻¹ yielding the maximum value v = 399.1 km s⁻¹. For the masses of MCs, entering their mutual interactions and the dynamical friction, both modelled in this integration, the total values (baryonic + dark matter) have been adopted for CDM, while those encompassing only baryonic components have been used for MOG and MOND.

and lower (maximum velocity) panels of Figure 2. Differences with respect to the nominal case are present. Indeed, for the smallest value of the velocity ($\dot{x}_0 = -86 + 12 = -74$ km s⁻¹, $\dot{y}_0 = -268 + 11 = -257$ km s⁻¹, $\dot{z}_0 = 252 - 16 = 236$ km s⁻¹), the overall discrepancy among CDM/MOG and MOND is of the order of 50 - 60 kpc after +1 Gyr, with a reduction of the final distances in CDM/MOG with respect to the middle panel of Figure 2 (20 kpc for CDM, 30 kpc

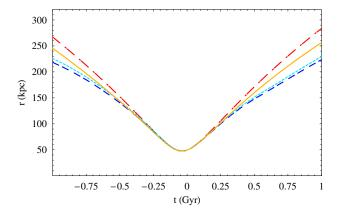


Figure 3. LMC: Galactocentric distance r, in kpc, for $-1 \le t \le 1$ Gyr. Red dash-dotted line: CDM. Blue dashed line: MOND $(\mu = X/(1+X))$. Light blue dotted line: MOND $(\mu = X)$. Yellow continuous line: MOG. The initial condition is r = 49.4 kpc for the position; for the velocity, the central values of Table 1 have been adopted. No dynamical friction has been applied in CDM and MOND. For the mass of SMC the total value (baryonic + dark matter) has been adopted for CDM, while that encompassing only baryonic components has been used for MOG and MOND. The time span of the integration is $-1 \le t \le 1$ Gyr.

for MOG and 50 kpc for MOND); after -1 Gyr the CDM distance is 30 kpc smaller than for the nominal values of the velocity components, MOG is 35 kpc below the level of the middle panel of Figure 2, while the MOND curves experience a reduction of about 40 kpc. For $\dot{x}_0 = -86 - 12 = -98$ km s⁻¹, $\dot{y}_0 = -268 - 11 = -279$ km s⁻¹, $\dot{z}_0 = 252 + 16 = 268$ km s⁻¹, corresponding to the maximum velocity, the relative discrepancy after +1 Gyr among the various models is about 60 - 80 kpc, with an increase of each of them with respect to the middle panel of Figure 2 (25 kpc for CDM, 30 kpc for MOG, and 50 - 60 kpc for MOND); also at -1 Gyr there is an overall increase with respect to the case of the nominal values of the velocity components (20 kpc for CDM, 30 kpc for MOG, and 30 - 40 kpc for MOND).

2.2 The Small Magellanic Cloud

Figure 4 depicts the sections in the coordinate planes of the SMC's orbits over $-1 \le t \le 1$ Gyr for CDM (red dashdotted curves), MOND (blue dashed lines and light blue dotted lines) and MOG (yellow continuous curves) by using the central values of the initial velocities of Table 2 and the same values of Section 2.1 for the masses of MW and MCs and of the other models' parameters. Concerning MOND and the impact of EFE, we followed the same approach as for LMC in Section 2.1. It can be noted that MOND, MOG and CDM yield different orbital patterns, especially in the $\{xy\}$ and $\{xz\}$ planes, and it is possible, in principle, to discriminate among them.

In the middle panel of Figure 5 we plot the time evolution of the Galactocentric distance of SMC according to CDM, MOND and MOG in the next Gyr for the central values of the velocity components of Table 2. The distance reached in all the three models after +1 Gyr is practically the same, amounting to 220-230 kpc. After -1 Gyr the scatter among the models considered is larger, amounting to

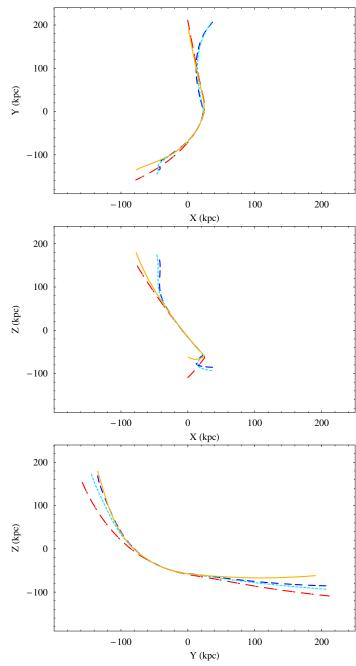


Figure 4. Sections in the coordinate planes of the numerically integrated trajectories of SMC experiencing: a) The Newtonian acceleration with CDM (red dash-dotted line) b) The MOND acceleration with $\mu = X/(1+X)$ (blue dashed line) c) The MOND acceleration with $\mu = X$ (light blue dotted line) d) The MOG acceleration (yellow continuous line). The central values of the initial conditions of Table 2 have been used. For the baryonic masses of MW's bulge and disk we used the values by McGaugh (2008), with a total baryonic mass of $M=6.5\times10^{10}~{\rm M}_{\odot}$. For the masses of MCs, entering their mutual interactions and the dynamical friction, both modelled in this integration, the total values (baryonic + dark matter) have been adopted for CDM, while those encompassing only baryonic components have been used for MOG and MOND. have been adopted. The time span of the integration is $-1 \le t \le 1$ Gyr.

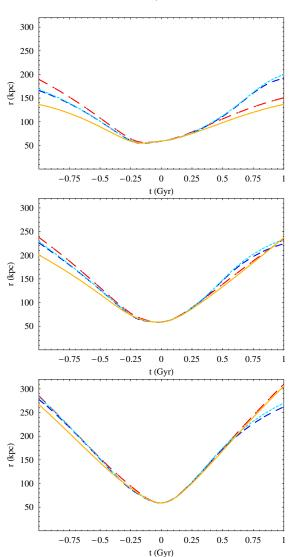


Figure 5. SMC: Galactocentric distance r, in kpc, for $-1 \le t \le 1$ Gyr. Red dash-dotted line: CDM. Blue dashed line: MOND $(\mu = X/(1+X))$. Light blue dotted line: MOND $(\mu = X)$. Yellow continuous line: MOG. The initial condition for the position is r=58.9 kpc. Upper panel: for the velocity we adopted $\dot{x}_0=-87+48=-39$ km s⁻¹, $\dot{y}_0=-247+42=-205$ km s⁻¹, $\dot{z}_0=149-37=112$ km s⁻¹ yielding the minimum value v=236 km s⁻¹. Middle panel: the central values of Table 2 have been adopted for the velocity. Lower panel: for the velocity we adopted $\dot{x}_0=-87-48=-135$ km s⁻¹, $\dot{y}_0=-247-42=-289$ km s⁻¹, $\dot{z}_0=149+37=186$ km s⁻¹ yielding the maximum value v=369 km s⁻¹. For the masses of MCs, entering their mutual interactions and the dynamical friction, both modelled in this integration, the total values (baryonic + dark matter) have been adopted for CDM, while those encompassing only baryonic components have been used for MOG and MOND.

about 40 kpc. As for LMC, all the models considered tend to undergo reciprocal departures after some about ± 500 Myr, although smaller.

Figure 6 shows that switching off the dynamical friction in CDM and MOND does not substantially alter the overall picture.

The uncertainty in the velocity components of SMC may have different consequences on its orbit for the mod-

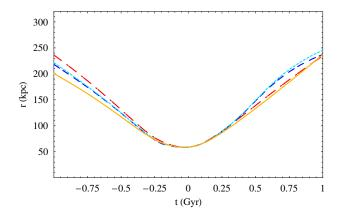


Figure 6. SMC: Galactocentric distance r, in kpc, for $-1 \le t \le 1$ Gyr. Red dash-dotted line: CDM. Blue dashed line: MOND $(\mu = X/(1+X))$. Light blue dotted line: MOND $(\mu = X)$. Yellow continuous line: MOG. The initial condition is r = 49.4 kpc for the position; for the velocity, the central values of Table 2 have been adopted. No dynamical friction has been applied in CDM and MOND. For the mass of LMC the total value (baryonic + dark matter) has been adopted for CDM, while that encompassing only baryonic components has been used for MOG and MOND.

els considered. The Galactocentric distance of SMC for the maximum value of its speed, i.e. $v_{\rm SMC}=369~{\rm km~s^{-1}}$ corresponding to $\dot{x}_0=-87-48=-135~{\rm km~s^{-1}},\,\dot{y}_0=-247-42=-289~{\rm km~s^{-1}},\,\dot{z}_0=149+37=186~{\rm km~s^{-1}},$ is shown in the lower panel of Figure 5. By comparing it with the middle panel of Figure 5, it can be noted that, after +1 Gyr, the Galactocentric distance increases, in particular in CDM and MOG; instead, at -1 Gyr the increase is more uniform for all the models. In the upper panel of Figure 5 we depict the case for $\dot{x}_0=-87+48=-39~{\rm km~s^{-1}},\,\dot{y}_0=-247+42=-205~{\rm km~s^{-1}},\,\dot{z}_0=149-37=112~{\rm km~s^{-1}}$ yielding the minimum value for the SMC's speed $v=236~{\rm km~s^{-1}}$. In this case, CDM and MOG yield a smaller Galactocentric distance after +1 Gyr: indeed, it is as large as $140-150~{\rm kpc}$. Instead, after $-1~{\rm Gyr}$ the MOND curves lie in between the MOG/CDM ones, with an overall reduction of $50-60~{\rm kpc}$ for all the models.

2.3 The mutual distance between SMC and LMC

Inmiddle panel of Figure mutual SMC-LMC distance $\sqrt{(x_{\rm LMC} - x_{\rm SMC})^2 + (y_{\rm LMC} - y_{\rm SMC})^2 + (z_{\rm LMC} - z_{\rm SMC})^2}$ is shown for the central values of the velocity components of both MCs an with the same models and parameters' values of Section 2. The pattern by CDM is quite different with respect to those by MOND and, to a lesser extent, MOG, both in the size of the distance reached and, especially, in the temporal signature. After +1 Gyr, MOND exhibits a bounce yielding the smallest maximum reciprocal separation, i.e. about 25 kpc, while for CDM, which yields an increasing signal, it is approximately 50 kpc. Instead, at -1Gyr CDM and MOG reach 80 kpc, while MOND is around 20 kpc.

In Figure 8 we show MCs mutual distance without dynamical friction. After +1 Gyr, the CDM maximum distance is 60 kpc, while the MOND curves tend to approach the

MOG one at 30 kpc. After -1 Gyr, CDM reaches about 70 kpc; MOND is below the 20 kpc level.

The impact of the uncertainties in the velocity of both SMC and LMC on the mutual separation is depicted in the upper and lower panels of Figure 7. Low velocities (upper panel) yield a change of the bouncing time for MOND and an increase of Δ in CDM and MOG by more than 50 kpc for ± 1 Gyr. Note also the increase of the MOND curves at -1 Gyr: they pass from 20 kpc to 60 kpc, while they are not substantially changed after +1 Gyr. On the contrary, high velocities (lower panel) tend to yield an overall reduction of the distances among all the models, with $\Delta_{\rm CDM}$ reduced down to 40 kpc.

Generally speaking, the repeated close encounters (in MOND and MOG) may have an impact on the star formation history and/or morphology of both MCs; anyway, discussing such interesting issues is beyond the scope of the present paper.

3 SUMMARY AND CONCLUSIONS

We simultaneously integrated in a numerical way the orbits of both MCs for $-1 \le t \le 1$ Gyr within MOND, MOG and CDM to see if, at least in principle, it is possible to discriminate among them. This is, in principle, important also because it is believed that MS follows the orbits of MCs.

Since LMC and SMC are at about 50-60 kpc from the Galactic center, they are ideal candidates to investigate the deep MOND regime $(A_N/A_0 = 0.03 - 0.02)$; moreover, the details of the realistic mass distribution can be neglected. Thus, for MOND (and MOG) we used a pointlike approximation for the baryonic mass of MW; we tested it by successfully reproducing the orbital paths of the Sagittarius dwarf galaxy (r = 17 kpc) obtained by other researchers with the MONDian fully non-linear modified Poisson equation. For CDM we used a logarithmic halo potential which is able to reproduce the value of the Galactic mass at 60 kpc obtained independently by analyzing different tracers. We also took into account the mutual MCs interaction and, for MOND and CDM, the dynamical friction as well. For the masses of MCs we used the total (baryonic + dark matter) values dynamically inferred in CDM, and the smaller ones coming from direct detection of the electromagnetic radiation emitted by stars and neutral gas in MOND and MOG.

It turns out that, in fact, CDM, MOND and MOG do vield different trajectories for SMC and LMC. In general, the spatial extension of the orbits' sections in the coordinate planes is larger for CDM and MOG with respect to MOND. SMC experiences larger discrepancies among the various models than LMC. Since for MW $A_{\rm ext} \approx 0.01 A_0$, we also investigated EFE in MOND by considering not only $A_{\rm ext} \ll A_{\rm N}, A_{\rm ext} \ll A_{\rm 0}$, but also $A_{\rm ext} \approx A_{\rm N}, A_{\rm ext} \ll A_{\rm 0}$ which cannot be excluded in view of the lingering uncertainty in MW's EFE. The resulting orbital patterns are rather similar to those obtained neglecting A_{ext} . We also investigated the impact of the present-day uncertainties in the velocity components of MCs on their trajectories in the models considered by finding that it is more notable for SMC than LMC; CDM and MOG are more sensitive to such a source of bias than MOND. In general, the largest discrepancies among the various models occur around ± 1 Gyr. This suggests that extending the integration time may yield interesting findings; it may be the subject of further analyses. Over the timescale considered, the dynamical friction does not make the paths too much different in the various models examined.

ACKNOWLEDGMENTS

I gratefully thank an anonymous referee for her/his remarkable continuous efforts to improve the manuscript with important remarks.

REFERENCES

Angus G., McGaugh S., 2008, MNRAS, 383, 417 Begeman K., Broeils A., Sanders R., 1991, MNRAS, 249, 523

Bekenstein J., Milgrom M., 1984, ApJ, 286, 7

Bekenstein J., 2004, Phys. Rev. D, 70, 083509

Bekenstein J., 2006, Contemporary Phys., 47, 387

Bekenstein J., Magueijo J., 2006, Phys. Rev. D, 73, 103513

Bekki K., Chiba M., 2005, MNRAS, 356, 680

Besla G. et al., 2007, ApJ, 668, 949

Binney, J., Tremaine S., 1987, Galactic Dynamics. Princeton Univ. Press. Princeton, NY, p. 747

Bosma A., 1981, AJ, 86, 1791

Brada R., Milgrom M., 1995, MNRAS, 276, 453

Bruneton J.-P., Esposito-Farèse G., 2007, Phys. Rev. D, 76, 124012

Cadoni M., 2004, Gen. Relativ. Gravit., 36, 2681

Capozziello S., Cardone V., Lambiase G., Troisi A., 2006, Int. J. Mod. Phys. D, 15, 69

Cioni M.-R., van der Marel R., Loup C., Habing H., 2000, AA, 359, 601

Ciotti L., Binney J., 2004, MNRAS, 351, 285

Clewley L., Warren S., Hewett P., Wilkinson M., Evans N., 2004, in Ryder S., Pisano D., Walker M., Freeman K., eds, International Astronomical Union Symposium no. 220, Astronomical Society of the Pacific, San Francisco, p. 209

Connors T., Kawata D., Gibson B., 2006, MNRAS, 371, 108

Dopita M., Lawrence C., Ford H., Webster B., 1985, ApJ, 296, 390

Famaey B., 2003, Kinematics and Dynamics of Giant Stars in the Solar Neighbourhood, PhD Thesis. Universite Libre de Bruxelles, Faculté des Sciences

Famaey B., Binney J., 2005, MNRAS, 363, 603

Famaey B., Bruneton J.-Ph., Zhao H., 2007, MNRAS, 377, L79

Famaey B., Gentile G., Bruneton J.-P., Zhao H., 2007b, Phys. Rev. D, 75, 063002

Fabris J., Pereira Campos J., 2009, Gen. Relativ. Gravit.,

Frigerio-Martins C., Salucci P., 2007, MNRAS, 381, 1103 Gardiner L., Noguchi M., 1996, MNRAS, 278, 191

Gondolo, P., 2004, Lectures delivered at the NATO Advanced Study Institute Frontiers of the Universe, 8-20 Sept 2003, Cargese, France

Grillmair C, Dionatos O., 2006, ApJ, 643, L17

Haghi H., Rahvar S., Hasani-Zonooz A., 2006, ApJ, 652, 354

Haghi H., Hasani-Zonooz A., Rahvar S., 2009, NA, 14, 692 Hardy E., Suntzeff N., Azzopardi M., 1989, ApJ, 344, 210

Harris J., Zaritsky D., 2006, AJ, 131, 2514 Iorio L., 2008a, J. Gravit. Physics, 2, 26

Iorio L., 2008b, Schol. Res. Exchange, 2008, 238385

Iorio L., 2009, ApSS, doi:10.1007/s10509-009-0061-3

Johnston K., Majewski S., Siegel M., Reid I., Kunkel W., 1999, AJ, 118, 1719

Kallivayalil N., van der Marel R., Alcock C., 2006, ApJ, 652, 1213

Khalil S., Muñoz S., 2002, Contemporary Phys., 43, 51

Kim S., Staveley-Smith L., Dopita M. A., Freeman K. C., Sault R. J., Kesteven M. J., McConnell D., 1998, ApJ, 503, 674

Knebe A., Gibson B., 2004, MNRAS, 347, 1055

Law D., Johnston K., Majewski S., 2005, ApJ, 619, 807

Llinares C., Knebe A., Zhao H., 2008, MNRAS, 391, 1778

Malekjani M., Rahvar S., Haghi H., 2009, ApJ, 694, 1220

McGaugh S., 2008, ApJ, 683, 137

Milgrom M., 1983a, ApJ, 270, 365

Milgrom M., 1983b, ApJ, 270, 371

Milgrom M., 1983c, ApJ, 270, 384

Milgrom M., 2002, ApJ, 577, L75

Milgrom M., 2008, Talk presented at the XIX Rencontres de Blois http://arxiv.org/abs/0801.3133v2.

Milgrom M., 2009, MNRAS, doi:10.1111/j.1365-2966.2009.15302.x.

Miyamoto M., Nagai R., 1975, PASJ, 27, 533 (MN)

Moffat J., Toth V., 2008, ApJ, 680, 1158

Moffat J., Toth V., 2009, CQG, 26, 085002

Nipoti C., Londrillo P., Zhao H., Ciotti L., 2007, MNRAS, 379, 597

Nipoti C., Ciotti L., Binney J., Londrillo P., 2008, MNRAS, 386, 2194

Persic M., Salucci P., Stel F., 1996a, MNRAS, 281, 27

Persic M., Salucci P., Stel F., 1996b, MNRAS, 283, 1102

Plummer H. C., 1911, MNRAS, 71, 460

Read J., Moore B., 2005, MNRAS, 361, 971

Rubin V., Ford W., Thonnard N., Burstein D., 1982, ApJ, 261, 439

Rubin V., 1983, Sci, 220, 1339

Salucci P., Borriello A., 2003, in Trampeti J., Wess J., eds, Lect. Notes in Phys. 616, Particle Physics in the New Millennium. Springer, Berlin, p. 66

Sánchez-Salcedo F., Reyes-Iturbide J., Hernandez X., 2006, MNRAS, 370, 1829

Sanders R., 2006, MNRAS, 370, 1519

Sanders R., McGaugh S., 2002, ARA&A, 40, 263

Sanders R., Noordermeer E., 2007, MNRAS, 379, 702

Schommer R., Suntzeff N., Olszewski E., Harris H., 1992, AJ, 103, 447

Sereno M., Jetzer Ph., 2006, MNRAS, 371, 626

Smith M., Ruchti G., Helmi A., Wyse G., et al., 2007, MN-RAS, 379, 755

Talmadge C., Berthias J.-P., Hellings R. W., Standish E. M., 1988, Phys. Rev. Lett., 61, 1159

Tiret F., Combes O., 2007, A&A, 464, 517

Tiret F., Combes O., 2008, A&A, 483, 719

van der Marel R., Alves D., Hardy E., Suntzeff N., 2002, AJ, 124, 2639 van der Marel R., Kallivayalil, N., Besla, G., 2008, The Magellanic System: Stars, Gas, and Galaxies Proceedings IAU Symposium No. 256, 2008 Jacco Th. van Loon & Joana M. Oliveira, eds.

Willett B., Newberg H., Zhang H., Yanny B., Beers T., 2009, ApJ, at press. arXiv:0901.4046

Wu X., Zhao H., Famaey B., Gentile G., et al., 2007, ApJ, 665, L101

Wu X., Famaey B., Gentile G., Perets H., Zhao H., 2008, MNRAS, 386, 4, 2199

Xue X.-X., Rix H.-W., Zhao G., Re Fiorentin P., et al., 2008, ApJ, 684, 1143

Yoshizawa A., Noguchi M., 2003, MNRAS, 339, 1135

Zhao H., Famaey B., 2006, ApJ, 638, L9

Zhao H., 2007, ApJ, 671, 1, L1

Zwicky F., 1933, Helvetica Physica Acta, 6, 110

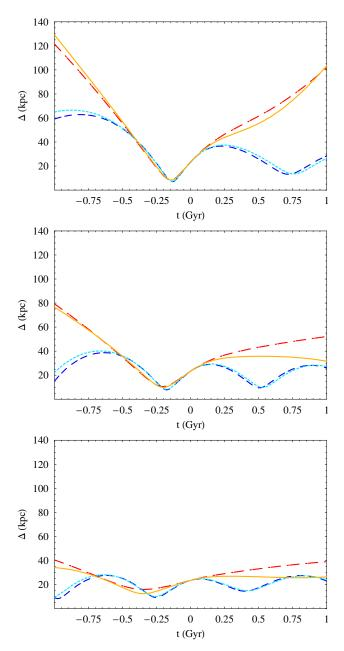


Figure 7. Mutual distance Δ between SMC and LMC, in kpc, for $-1 \leq t \leq 1$ Gyr. Red dash-dotted line: CDM. Blue dashed line: MOND ($\mu = X/(1+X)$). Light blue dotted line: MOND ($\mu = X$). Yellow continuous line: MOG. Upper panel: for the velocity components of both SMC and LMC we used their minimum values. Middle panel: for the velocity components of both SMC and LMC we used their central values. Lower panel: for the velocity components of both SMC and LMC we used their maximum values. For the masses of MCs, entering their mutual interactions and the dynamical friction, the total values (baryonic + dark matter) have been adopted for CDM, while those encompassing only baryonic components have been used for MOG and MOND.

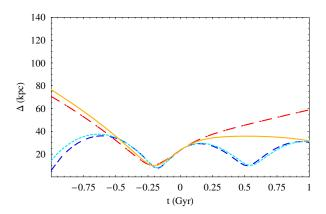


Figure 8. Mutual distance Δ between SMC and LMC, in kpc, for $-1 \leq t \leq 1$ Gyr. Red dash-dotted line: CDM. Blue dashed line: MOND ($\mu = X/(1+X)$). Light blue dotted line: MOND ($\mu = X$). Yellow continuous line: MOG. For the velocity components of both SMC and LMC we used their central values. No dynamical friction has been modeled. For the masses of MCs, entering their mutual interaction, the total values (baryonic + dark matter) have been adopted for CDM, while those encompassing only baryonic components have been used for MOG and MOND.