Accessing the Néel phase of ultracold fermionic atoms in a simple-cubic optical lattice

C. J. M. Mathy and David A. Huse Department of Physics, Princeton University, Princeton, New Jersey 08544 (Dated: October 29, 2018)

We examine the phase diagram of a simple-cubic optical lattice half-filled by two species of fermionic atoms with a repulsive s-wave contact interaction. We use the Hartree approximation in the regime of weaker interactions, and a Hubbard model approximation in the Mott insulating phase. The regime where the Néel phase of this system is likely to be most accessible to experiments is at intermediate lattice strengths and interactions, and our two approximations agree fairly well in this regime. We discuss the various issues that may determine where in this phase diagram the Néel phase is first produced and detected experimentally, and analyze the quantum phases that occur in the intermediate lattice strength regime.

PACS numbers: 71.10.Ca, 71.10.Fd, 71.10.Hf,37.10.Jk

One of the next notable milestones in the production of new strongly-correlated states of ultracold atoms is expected to be the antiferromagnetic Néel phase of two hyperfine species of fermionic atoms in an optical lattice [1, 2]. Important progress towards this goal includes the recent realization of the Mott insulating phase with fermions [3, 4], and the demonstration of controllable superexchange interactions in an optical lattice, albeit with bosonic atoms [5]. The interest in experimentally realizing this Néel phase is partly because it is a natural next step in developing an ultracold-atom quantum "simulator" of the fermionic Hubbard model with repulsive interactions, which is one of the prototypical models in stronglycorrelated quantum condensed-matter physics. As we will argue, if the objective is to access a phase with antiferromagnetic order, then it may be favorable to explore the regime of an optical lattice of intermediate depth, where the effective Hamiltonian is more than just the standard one-band Hubbard model. The low temperature phase diagram in this regime is worth exploring in its own right, as a new, interesting, and hopefully experimentally accessible quantum many-body system.

An outline of our paper is as follows: first we review the physics of two-species fermions in an optical lattice, with the interactions tuned by a nearby Feshbach resonance. We then describe the Hartree approximation which captures the ground-state phase diagram, and use this calculation to estimate the line in the phase diagram along which antiferromagnetic interactions are strongest. For another approach to parts of the same phase diagram, we map the system onto a lattice Hubbard model, which is appropriate for a strong lattice potential, and study which terms dominate the Hamiltonian as one weakens the lattice away from the strong lattice regime. We also estimate the Néel temperature in this strong-lattice approach, and show that it is maximized along a line in the phase diagram that agrees well with the line of maximal exchange interactions estimated using the Hartree approximation. Finally, we discuss experimental issues such as equilibration, Feshbach molecule formation, and the size of the Mott phase in a trap.

THE MODEL

We consider the model that experimentalists are focusing on, which consists of two hyperfine species of fermionic atoms of mass m in a simple-cubic optical lattice with lattice spacing d and a single-atom optical potential of the standard form [2]:

$$V_1(x, y, z) = V_0(\sin^2\frac{\pi x}{d} + \sin^2\frac{\pi y}{d} + \sin^2\frac{\pi z}{d}).$$
 (1)

Atoms of opposite species interact repulsively with a contact (s-wave) interaction, whose strength can be adjusted by tuning the applied magnetic field relative to a nearby Feshbach resonance, and can be quantified by the atom-atom scattering length $a_s>0$ in the absence of the lattice. We call these two states "up" and "down" and treat them as the two states of a spin-1/2 degree of freedom. The s-wave repulsive interaction is only between atoms of opposite spin. To lowest order in (a_s/d) , this 2-atom interaction is the standard regularized contact potential [12],

$$V_2(\vec{r}_{\uparrow} - \vec{r}_{\downarrow}) = \frac{4\pi\hbar^2 a_s}{m} \delta(\vec{r}_{\uparrow} - \vec{r}_{\downarrow}) \frac{\partial}{\partial r} r , \qquad (2)$$

where r is the distance between the two atoms. We will work in the thermodynamic limit of this model at half filling, and we are particularly interested in the Mott insulating phase.

This system is appealing because it behaves effectively like a one-band Hubbard model at large V_0 , with on-site repulsive interaction U and nearest-neighbor hopping matrix element -t, so that experiments may eventually resolve long-standing questions about the Hubbard model. However, as V_0 is lowered one eventually reaches an intermediate lattice-strength regime where higher bands can no longer be neglected. To address this portion of the phase diagram, we use the self-consistent Hartree approximation, which includes admixtures of the single-atom states in higher bands.

HARTREE APPROXIMATION

When considering the regularized contact potential in mean-field theory, there is no exchange term, implying that the Hartree and Hartree-Fock approximations are identical here. The total effective potential "seen" by the atoms with $S_z=-\sigma$ in the Hartree approximation is thus

$$V_{-\sigma}^{(eff)}(\vec{r}) = \frac{4\pi\hbar^2 a_s}{m} n_{\sigma}(\vec{r}) + V_1(\vec{r}) , \qquad (3)$$

where $n_{\sigma}(\vec{r})$ is the number density of atoms with $S_z=\sigma$ at position \vec{r} .

For each point in the ground-state phase diagram, specified by the lattice intensity V_0 and the interaction a_s , we solve the Hartree equations numerically by discretizing them in momentum space, and iteratively achieving self-consistency. We obtain up to 3 different low energy self-consistent Hartree many-body states at density one atom per lattice site, and determine which state is of the lowest energy and thus is the Hartree ground state. In the paramagnetic state we impose the constraints $n_{\uparrow}(\vec{r}) = n_{\downarrow}(\vec{r}) = n_{\uparrow}(\vec{r} + \vec{\delta})$ at all \vec{r} , where $\vec{\delta}$ is any nearest neighbor vector of the simple cubic lattice. This paramagnetic Hartree state exists for all values of a_s and V_0 , since this constraint is preserved by the iterations. In this state the lowest Hartree bands are always partially occupied, so there are Fermi surfaces. For the Néel antiferromagnetic state we impose only the constraints $n_{\uparrow}(\vec{r}) = n_{\downarrow}(\vec{r} + \vec{\delta})$, thus permitting two-sublattice Néel order. At weak enough lattice and interactions, the only self-consistent Hartree state is in fact a paramagnetic state, i.e. it has no magnetic order. When an ordered Néel state exists, it can be either Mott insulating, with the lowest Hartree bands full and a Mott-Hubbard gap to the next bands, or the two lowest Hartree bands for each species can overlap in energy and each be partially occupied, with Fermi surfaces. We also look at ferromagnetic states that have different densities of \uparrow and \downarrow atoms but do not break the discrete translational symmetries of the lattice. Again, there is a portion of the phase diagram where there is no self-consistent ferromagnetic state. And when there is such a state, it can be either a band insulator or have Fermi surface(s), and it can be either fully or partially spin-polarized. In the latter case (PPF in Fig. 1) there are 3 partially occupied Hartree bands. In these candidate Hartree ground states, the fermions occupy only the lowest Hartree bands, but in terms of free noninteracting fermions, we have included states extending out to many Brillouin zones and thus the Hartree states are admixtures of multiple bands of the noninteracting system. Specifically, for the parameters in Fig. 1, a $20 \times 20 \times 20$ grid of momentum points in each Brillouin zone and a $9 \times 9 \times 9$ grid of zones was enough to achieve convergence everywhere.

The resulting ground-state Hartree phase diagram of this system is presented in Fig. 1. At any lattice strength, the paramagnetic Fermi liquid phase exists at weak enough interaction. At strong interaction, the Hartree approximation always produces a ferromagnetic ground state, due to the classic Stoner instability. The ferromagnetic phase is a band insulator for $V_0 \gtrsim 2.2E_r$, with a band gap above the filled lowest fully spin-polarized band. For $V_0 \lesssim 2.2E_r$ the lowest two bands for the majority-spin atoms overlap and there is instead a ferromagnetic Fermi liquid. We show this ferromagnetic

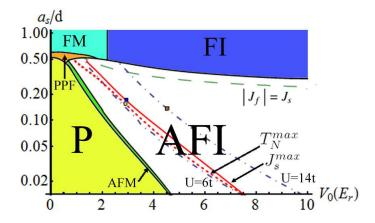


FIG. 1: Ground-state phase diagram for filling one fermion per lattice site in the Hartree approximation. The phases shown are the antiferromagnetic Mott insulator (AFI); paramagnetic (P), antiferromagnetic (AFM) and partly- (PPF) and fully-polarized (FM) ferromagnetic Fermi liquids; and the ferromagnetic band insulator (FI). The solid line marked J_s^{max} indicates where the Hartree estimate of the effective exchange interaction J as a function of the lattice strength V_0 is maximized for each interaction a_s , and the dashed line near it shows where our estimate of the Néel temperature T_N gets maximized under the same prescription (see text). The dash-dotted U=14t line is near where the DMFT estimate of the entropy is maximized at the Néel ordering temperature T_N [6]. The square on each line denotes the overall maximum of J or T_N along that line. The lattice intensity V_0 is given in units of the recoil energy $E_r=(\pi\hbar)^2/(2md^2)$.

part of the phase diagram for completeness, but it is important to emphasize both that the Hartree approximation is not to be trusted at such strong interactions, and that systems of ultracold fermionic atoms are likely to be highly unstable to Feshbach molecule formation when brought this close to the Feshbach resonance. Thus we do not expect such a ferromagnetic phase to be experimentally accessible for these systems, even if it does exist in a model that ignores the instability towards Feshbach molecules. Finally, for lattices above a certain minimum strength there is a Néel-ordered ground state at intermediate values of the repulsive interaction. This Néel state is a Mott insulator over most of the phase diagram, and becomes an antiferromagnetic Fermi liquid over a small sliver of the phase diagram at weak lattice and weak interaction between the paramagnetic and Mott insulating phases. It is in this lower (smaller a_s) portion of the phase diagram where we believe the Hartree approximation is qualitatively correct, producing the paramagnetic and antiferromagnetic Fermi liquid phases and the Mott insulating Néel phase.

To quantify the energy scale associated with Néel ordering in the antiferromagnetic phase, we (crudely) estimate the nearest-neighbor antiferromagnetic exchange J by taking J/2 to be the energy difference per bond between the Hartree antiferromagnet and ferromagnet (at low a_s and/or V_0 , the ferromagnet has zero magnetization, so is really the paramagnet). For each given interaction a_s , we locate the lattice intensity

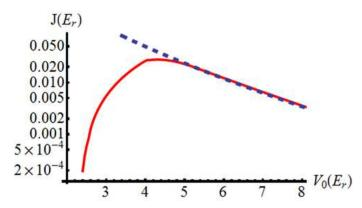


FIG. 2: Plot of the Hartree estimate of the antiferromagnetic exchange coupling, J, as a function of V_0 for $a_s/d=0.08$, compared with the estimate from the perturbative expansion at strong lattice. The red (full) line shows the Hartree estimate of J, while the blue (dotted) line gives the perturbative estimate, discussed in the text. They match very well at high lattice depth V_0 .

 V_0 where this Hartree estimate of J has its maximum, and indicate these maxima by the red (full) line marked J_s^{max} in Fig. 1. It is somewhere near this line that antiferromagnetic interactions are strongest, and the Néel phase survives to the highest temperature. The overall global maximum in this estimate of J occurs at $a_s/d \cong 0.15$ and $V_0 \cong 3E_r$, where $E_r = (\pi\hbar)^2/(2md^2)$ is the "recoil energy". This point is marked with a small square on the full red line in Fig. 1.

As an example, in Fig. 2 we show our Hartree estimate of J vs. V_0 at $a_s/d=0.08$, which is the largest interaction explored experimentally in the study of ref. [3], although these experiments only reached temperatures far above those of the Néel phase. In Fig. 2 we also plot the estimate of J from a strong lattice expansion which we discuss in the next section, and it coincides well with the Hartree estimate for $V_0 > 5E_T$.

The line in Fig. 1 where the Hartree estimate of J is maximal not only indicates roughly where T_N is maximized, but it also occurs at the location of a crossover in the nature of the antiferromagnetic state. In the regime of larger V_0 and a_s , the system is a "local moment" magnet: almost every well of the optical lattice is occupied by a single atom with a "spin", with very few wells either empty or multiply-occupied. Here we can make a Hartree ferromagnet as well as an antiferromagnet and compare their energies to obtain our estimate of J. In fact we could make many other metastable magnetic Hartree states with ordering at essentially any momentum in the Brillouin zone. Here J is primarily a superexchange interaction $J \sim t^2/U$, and it increases as the lattice depth V_0 is reduced (see Fig. 2), since this increases the hopping t between wells and reduces the interaction U between two unlike atoms in the same well.

In contrast, the regime of the antiferromagnetic phase that is at lower V_0 and a_s near the paramagnet is not a local-moment regime, but instead is a spin density wave (SDW). Here one can make a magnetically-ordered Hartree state only at momenta near those that cause substantial Fermi-surface nest-

ing, which is initially only near the corners of the first Brillouin zone. In this regime we do not have a ferromagnetic Hartree state and our estimate of J is obtained by subtracting the energy of the Néel state from the paramagnet, so this J should not be interpreted simply as a spin-spin interaction. We now understand why this estimate of J increases with increasing V_0 (see Fig. 2), since this increases the interaction that causes the magnetic ordering, and decreases the hopping that favors the paramagnetic Fermi liquid. The effective J is maximized at the crossover between the SDW and local moment regimes. This crossover shows up in the metastable ferromagnetic Hartree state as two closely-spaced phase transitions between un-, partially-, and fully-polarized.

STRONG LATTICE EXPANSION

We now proceed to mapping our system onto a lattice Hubbard model, which is an appropriate description at deep lattice. This mapping uses the single-atom Wannier orbitals as the basis states [1, 6, 13]. The standard one-band Hubbard model includes only the lowest-energy Wannier orbital at each lattice site as its Hilbert space, and neglects all terms in the Hamiltonian except for nearest-neighbor hopping and on-site interaction between different hyperfine states in the lowest band.

The single-atom optical-lattice potential (1) that we consider is a separable potential, so the energy eigenstates of a single atom in this potential can be chosen to be the product of one-dimensional (1D) eigenstates along each direction. We solve for these 1D bands, and use the gauge degree of freedom in the definition of Wannier states to minimize the spatial variance of their probability distributions. Thus we obtain the normalized wavefunctions $w_n(x)$ of the maximally-localized 1D Wannier orbitals for each band n (n = 0, 1, 2, ...) [13]. The 3D Wannier orbitals are then $\phi_{n_x n_y n_z}(x, y, z) = w_{n_x}(x)w_{n_y}(y)w_{n_z}(z)$.

Since our focus here is on the Mott insulator with density one atom per lattice site, low temperature and fairly strong lattice V_0 , the atoms will primarily be in the lowest band, $n_x = n_y = n_z = 0$. The nearest-neighbor hopping matrix element t_0 in this noninteracting single-atom band is a strongly decreasing function of V_0 , the lattice strength, behaving as $t_0 \sim V_0^{3/4} e^{-2\sqrt{V_0/E_r}}$ for large V_0 [6]. The wavefunction $w_0(x)$ of the lowest Wannier orbital at a given lattice site has its maximum amplitude at x=0, the center of that well of the optical lattice, while its amplitude changes sign and is of smaller magnitude in the nearest-neighbor wells.

The antiferromagnetic Mott insulator occurs in the regime where the on-site repulsive interaction U is stronger than the hopping t. The expectation value of this interaction energy for two atoms of opposite spin occupying the same lowest Wannier orbital is our first estimate of the strength of the on-site interaction $U_0 n_{i\uparrow} n_{i\downarrow}$ in the corresponding one-band Hubbard

model:

$$U_0 = \frac{4\pi\hbar^2 a_s}{m} \left[\int dx w_0^4(x) \right]^3. \tag{4}$$

In the Hubbard model, when adjacent sites i and j are each singly-occupied by atoms with the same spin, then the hopping between those two sites is Pauli-blocked. When these adjacent sites are each singly-occupied by opposite spins, then virtual hopping between these sites, treated in second-order perturbation theory, allows them to lower their energy and thus generates the antiferromagnetic superexchange interaction $J_s(\vec{S_i}\cdot\vec{S_j}-\frac{1}{4})$ with $J_s=4t^2/U$.

The leading corrections to the Hubbard model approximation to our system in the regime of interest are due to the interactions between atoms of opposite spin occupying lowest Wannier orbitals on nearest-neighbor sites i and j. By expanding fully the interaction term in the Wannier basis, and evaluating all the terms, one can show that the most important term in limiting the Néel phase is the "direct" interaction [5]

$$U_{nn} = \frac{4\pi\hbar^2 a_s}{m} \left[\int dx w_0^4(x) \right]^2 \int dy w_0^2(y) w_0^2(y+d) \quad (5)$$

between atoms of opposite spin in adjacent orbitals. This term is due to the overlap of the probability distributions of adjacent Wannier orbitals. It raises the energy of the Néel state, and thus produces a direct ferromagnetic exchange interaction $J_f(\vec{S_i}\cdot\vec{S_j}-\frac{1}{4})$ with $J_f=-2U_{nn}<0$ that partially cancels the antiferromagnetic superexchange J_s that occurs in the Hubbard model. It is primarily this ferromagnetic interaction that stops and reverses the increase in the net antiferromagnetic interaction J as one moves towards stronger interaction and a weaker lattice while staying near the values of the lattice strength V_0 that maximize J. At the global maximum of J, indicated in Fig. 1, we find $J_f \simeq -J_s/4$. Another (small) effect of U_{nn} that we include is that it changes the effective onsite Coulomb interaction in the antiferromagnetic Mott phase, leading to an effective interaction $U=U_0-6U_{nn}$.

For large enough a_s this direct ferromagnetic exchange is stronger than the superexchange and thus we have the ground-state phase transition to the ferromagnetic phase, as indicated in Fig. 1. We see in Fig. 1 that the line where $|J_f|=J_s$ is close to the line where the Hartree calculation also signals this phase transition. If this transition is real, further-neighbor interactions might cause other magnetically-ordered phases to occur near it in the phase diagram, but this is an issue that we do not explore here, since we expect that this portion of the phase diagram will not be accessible to cold-atom experiments, as discussed above.

The next leading correction to the Hubbard model is an additional hopping term of the same sign as t_0 , sometimes called correlated hopping in the literature [6],

$$t_I = -\frac{4\pi\hbar^2 a_s}{m} \left[\int dx w_0^4(x) \right]^2 \int dy w_0^3(y) w_0(y+d)$$
 (6)

when the two sites are each singly-occupied by opposite spins. The effective hopping that enters in the superexchange process at this level of approximation is thus $t = t_0 + t_I$.

More generally, the hopping matrix element for an atom with $S_z = -\sigma$ hopping between nearest-neighbor sites i and j is $t = t_0 + n_\sigma t_I$, where n_σ here is the total number of atoms with $S_z = \sigma$ on sites i and j.

Summarizing, once we include these leading effects due to the nearest-neighbor interaction, the effective Hamiltonian in the vicinity of the antiferromagnetic ground state of the half-filled Mott insulator has hopping $t=t_0+t_I$, an effective on-site interaction $U=U_0-6U_{nn}$, and an additional ferromagnetic nearest-neighbor exchange interaction $J_f=-2U_{nn}$ when both sites are singly-occupied. [We note in passing that there are other condensed matter systems which behave effectively like a Hubbard model with ferromagnetic interactions, such as V_2O_3 [15].] We can use this approximation to produce an estimate of U/t for each point in the Mott insulating regime of our phase diagram, and we indicate in Fig. 1 the lines along which U/t=6 and U/t=14.

Now that we have our effective model, we use it to determine which values of the parameters will maximize the robustness of the antiferromagnetic Mott phase. To that end, we start by looking at the Quantum Monte Carlo simulations [14] of the simple-cubic fermionic Hubbard model, which show that for a given U, the critical temperature T_N for the Néel phase is maximized near U/t=6. From Fig. 1, we learn that the line along which U=6t, as estimated from the Hubbard-model approximation is in reasonably good agreement with the location of the maximum J as estimated in the Hartree approximation. Thus we can hope to start from the QMC result for T_N , and study perturbative corrections to it using the strong-lattice expansion, to obtain a reasonable approximation to T_N four our model.

To estimate the Néel temperature of our system we propose the following approximation: For the Hubbard model without J_f , we have estimates of its Néel temperature $T_N^{(H)}(t,U)$ from quantum Monte Carlo simulations [14]. In the regime of interest, this Néel ordering is due to the antiferromagnetic superexchange interaction $J_s=4t^2/U$ between neighboring singly-occupied sites. When we include $J_f<0$ the magnetic interaction is reduced, and we will approximate the resulting reduction of T_N as being simply in proportion to the reduction of the total nearest-neighbor exchange interaction:

$$T_N(V_0, a_s) \cong (1 + \frac{J_f}{J_s}) T_N^{(H)}(t, U)$$
 (7)

This approximation is certainly accurate for large U/t, where the system is well-approximated by the Heisenberg antiferromagnet. By using this approximation at the maximum of $T_N^{(H)}(t,U)$ near $U\cong 6t$, we are assuming that the reduction there by roughly a factor of 2 of T_N from its Heisenberg value [14] is mostly due to the dilution of the Heisenberg antiferromagnet by nonmagnetic empty and doubly-occupied sites and not due to a large change in the superexchange interaction between singly-occupied sites.

Using eq. (7), we can maximize T_N as a function of V_0 for each value of a_s/d . The resulting "optimal" values of V_0

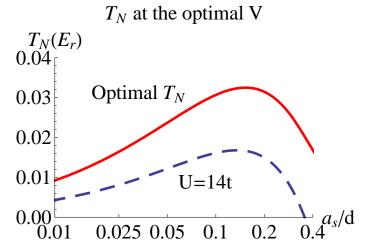


FIG. 3: Solid line: our estimates of the maximal Néel temperature, T_N , as a function of a_s/d . For each value of a_s , T_N is maximized by varying the lattice depth V_0 . Dashed line: we also plot T_N at the line U=14t, which is near where the critical entropy is maximized in DMFT [6].

are indicated by the dashed red line in Fig. 1. The line of maximal T_N we obtain this way is quite close to the full red line along which the Hartree estimate of J is maximized. The global maximum of this estimate of T_N (marked by a small square on the line in Fig. 1) also coincides well with the global maximum of the Hartree J. Thus we see that in this regime these two approximations agree rather well, suggesting that these estimates are indeed to be trusted. We also show the line along which U=14t; this is near where DMFT calculation show the critical entropy $S(T_N)$ to be maximal [6]. Along this U=14t line the maximum in T_N also occurs near $a_s/d=0.15$.

In Fig. 3 we show T_N as a function of a_s/d at the value of V_0 that maximizes our estimate of T_N , as well as at the value of V_0 that gives U=14t and thus is near the maximum of $S(T_N)$ as estimated in DMFT [6]. Note that in Fig. 3 the horizontal scale for a_s/d is logarithmic, so T_N drops rather weakly as a_s is reduced. This means that if the optimal value of a_s can not be reached due to Feshbach molecule formation, this may not "cost" very much in terms of the suppression of T_N . On the other hand, increasing U/t can produce a substantial decrease in T_N : it drops by about a factor of two between its maximum at $U\cong 7t$ and U=14t. For $^6\mathrm{Li}$ and $d\cong 500$ nm, the overall maximum of T_N is a temperature of about 40 nK.

The strong lattice approximations we have used here are those appropriate for the antiferromagnetic Mott insulator, and are based on the inequalities on energy scales $\varepsilon_0 > U > t$, where ε_0 is the expectation value of the single-particle energy in a lowest Wannier orbital. By calculating higher order terms, we can check the reliability of the estimates coming from this strong lattice expansion. We do find that this expansion is beginning to break down in the vicinity of the parameter values

that maximize J. Thus, although we expect these approximations to give reasonably reliable rough estimates of the maximal values of T_N , there are many higher-order effects that we are ignoring that may alter these estimates (our calculations suggest on the $\sim 20\%$ level). At the maximum of T_N , $|J_f|$ is about 25% of J_s . The correction to J_s due to t_I is also of roughly this size, but its dependence on a_s is much weaker, which is why J_f is the important actor in setting the maximum in T_N .

We have analyzed in perturbation theory many corrections beyond those included above. We find that at the maximum of T_N (both the global maximum and the maximum along the U=14t line) the strongest next correction is the fourth-order process illustrated in Fig. 4; it alters the effective J by about 10%.

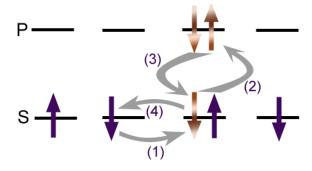


FIG. 4: The strongest higher-order process contributing to the energy of the antiferromagnetic Mott insulator at the maxima of T_N shown in Fig. 1. It consists of (1) a nearest-neighbor hop in the lowest (S) band, (2) an on-site "pair hopping" of both atoms up to the next (P) band, (3) on-site pair hopping back to the S band, and (4) a nearest-neighbor hop back to the original configuration. At both maxima of T_N , this process corrects J_s by about 10%. This indicates that mixing with higher bands is significant, which we don't capture with our strong lattice expansion, but do capture with our Hartree calculation.

TABLE I: The values of the various energies at the two T_N maxima. The " J_s correction" corresponds to the process detailed in Fig. 4.

	Global maximum	Maximum
	of T_N	of T_N at $U = 14t$
$\varepsilon_0\left(E_r\right)$	4.2	5.5
$U_0\left(E_r\right)$	0.9	1.3
$t_0\left(E_r ight)$	0.11	0.07
$t_{I}\left(E_{r}\right)$	0.02	0.02
$J_s\left(E_r\right)$	0.08	0.03
$J_f\left(E_r ight)$	-0.02	-0.008
J_s correction (E_r)	0.007	0.004

We have seen that our two approaches give consistent results in the region of intermediate lattice strength. We now briefly discuss possible improvements on what we report here. Since our perturbatively-based approximations may be breaking down near this regime of interest where J is maximized, it would be nice to have a more systematic approach that can

obtain more precise and reliable estimates of the phase diagram in this regime. For example, quantum Monte Carlo simulations might be possible at this maximal T_N , although of course the famous fermionic "minus signs" may prevent this from being feasible in the near term. Another approach would be a systematic correction of the Hartree calculation.

Since our calculations are in the thermodynamic limit, we are assuming that finite-size effects do not substantially shift the transition at T_N or alter the ground-state phase diagram. The experiments use clouds of well over 10^4 atoms [3], so this should be true unless a trap of extreme aspect ratio is used that reduces a linear dimension of the Mott domain to well under 10d.

EXPERIMENTAL CONSEQUENCES

We are now in a position to discuss the experimental consequences of the calculations above. The assumption usually found in the literature is that experiments will be able to evolve the system adiabatically, and that the natural variable is therefore the entropy, instead of the temperature. We would like to point out some caveats to this.

The system must be cooled to low temperature T and thus low entropy S, and equilibrated at the point in the phase diagram that is being measured. This cooling may be done under some other conditions (e.g., with the lattice turned off and other parameters optimized for cooling), with the "precooled" system then moved adiabatically to the conditions of interest for measurement [1, 6, 7, 8, 9, 10]. For this to work, the time scales of the system must be such that this can be done without strongly violating adiabaticity. For the Néel phase of the Mott insulator, this will limit how small the hopping energy t and the antiferromagnetic superexchange interaction J can be, since the system must be able to remain near equilibrium, adiabatically rearranging the atoms so that there is one atom per lattice site and these atoms are antiferromagnetically correlated. Alternatively, the system might be actively cooled under the conditions of measurement, but this again requires the system to be able to equilibrate under those conditions. Thus, either way, this constraint limits equilibrium access to the strong-lattice portion of the phase diagram, where the exchange J and/or hopping t are too slow to allow equilibration and adiabaticity. Thus the Néel phase is going to be most accessible to experiment in some regime of intermediate lattice strength V_0 . These considerations may also limit how large the interaction can be made, since strong repulsion a_s suppresses the superexchange rates and thus can limit spin equilibration in the Mott insulating phase.

Another constraining issue is that as one approaches the Feshbach resonance from the repulsive side, two atoms will interact repulsively only as long as they scatter in a way that is orthogonal to the molecular bound states. Thus the atoms must remain metastable against forming Feshbach molecules. In the absence of the lattice, the rate of molecule formation grows as $\sim a_s^6$ as the Feshbach resonance is approached [11].

This will limit how large the interaction a_s can be made, in a way that is presumably less of a constraint as the lattice is made stronger so that it keeps the atoms apart.

As we mentioned earlier, the DMFT estimate of the maximum of $S(T_N)$ is near U=14t [6]. In fact, the maximum in $S(T_N)$ is rather weak, being only a little higher than that of the Heisenberg limit $U\gg t$. Thus one might more usefully say that the critical entropy is nearly maximized for any U>12t. As we can infer from Fig. 1, U>12t occurs at relatively large a_s and V_0 , and the issues raised above may force experiments away from the maximal entropy line, and towards the line where the exchange interactions and T_N are maximized.

So far we have assumed an homogeneous system, but the trapping potential is actually nonuniform, which leads to inhomogeneity of the local equilibrium state in the trap. The spatial size of the region occupied by the antiferromagnetic Mott phase will increase with increasing U/t, since U increases the Mott "charge" gap. This effect means larger U/t should favor detection of the Néel phase; of course the optimal U/t will be some compromise between this and the other issues discussed above. Using our Hartree calculation to obtain the charge gap in the Mott phase, we find within the local-density approximation (LDA) that at the point in the phase diagram where J is maximized, the Mott phase should occupy about half of the linear size of the trap. This is encouraging, but the Hartree approximation likely overestimates the Mott gap, as the true gap should be renormalized downwards by spin fluctuations.

Finally, we come to novel experimental predictions that result from our calculations. The Hartree calculation predicts that there is interesting and as yet unexplored physics at low to intermediate lattice strength, and weak coupling. We mentioned already that the effective model at around optimal values of V_0 and a_s is that of a Hubbard model with ferromagnetic correlations, which is interesting in its own right. The different phase boundaries that we uncovered may also be worth exploring. For example, the quantum phase transitions between the Mott and metallic Néel phases and the paramagnet occur in parameter regimes that are quite accessible to the experiments, although it may not be possible to see their effects at accessible temperatures, since T_N decreases strongly as this weak-coupling regime is approached.

CONCLUSION

We have shown that to maximize antiferromagnetic interactions for fermionic atoms in an optical lattice one must explore the regime of intermediate lattice depths, where the system has significant deviations from the standard one-band Hubbard model. We have found that the nearest-neighbor direct ferromagnetic exchange is the most important correction to the Hubbard model that limits the maximal exchange J, and therefore the maximal Néel temperature T_N .

There are also higher-order corrections to the Hubbard model: virtual hopping into higher bands and other higher-

order processes. The relative contribution of the higher-order corrections in the vicinity of the optimal J drops exponentially as one goes to smaller interaction a_s and thus a larger V_0 . Thus our perturbative calculation should yield accurate results in the large V_0 (strong lattice) regime.

We included a subset of all higher-order corrections via a Hartree calculation, and used it to find an estimate of the line where the exchange J is maximized. This line coincides well with the line where our estimate of T_N is maximized, obtained by using quantum Monte Carlo results and the strong lattice expansion.

For quantitatively more accurate results in the intermediate lattice depth regime, one needs to resort to more systematic quantum calculations. Of course this is a system of many fermions, so it is not clear whether this regime can be accurately treated in some form of quantum Monte Carlo simulations.

Experiments on these systems still need to reduce the temperature by a substantial factor before they are able to access magnetically ordered phases of fermions in optical lattices. Once they bridge this gap, our results above suggest that the Néel phase will be most accessible in the intermediate lattice strength regime. If that is the case, then this "quantum simulator" should be able teach us about more than just the standard one-band Hubbard model.

ACKNOWLEDGEMENTS

We thank Randy Hulet for many discussions, and Meera Parish for helpful suggestions. We also thank Roberto Car and Xifan Wu for advice on setting up the Hartree calculation. Part of this paper has been posted earlier as arXiv:0805.1507. This

work was supported under ARO Award W911NF-07-1-0464 with funds from the DARPA OLE Program.

- W. Hofstetter, J. I. Cirac, P. Zoller, E. Demler, and M. D. Lukin, Phys. Rev. Lett. 89, 220407 (2002); L.-M. Duan, E. Demler, M. D. Lukin, Phys. Rev. Lett. 91, 090402 (2003).
- [2] For a recent review, see I. Bloch, J. Dalibard and W. Zwerger, Rev. Mod. Phys. [in press]; arXiv:0704.3011.
- [3] R. Jördens, N. Strohmaier, K. Günter, H. Moritz and T. Esslinger, Nature 455, 204 (2008).
- [4] U. Schneider, L. Hackermuller, S. Will, Th. Best, I. Bloch, T. A. Costi, R. W. Helmes, D. Rasch and A. Rosch, Science, 322, 1520 (2008).
- [5] S. Trotzky, P. Cheinet, S. Folling, M. Feld, U. Schnorrberger, A. M. Rey, A. Polkovnikov, E. A. Demler, M. D. Lukin and I. Bloch, Science 319, 295 (2008).
- [6] F. Werner, O. Parcollet, A. Georges and S. R. Hassan, Phys. Rev. Lett. 95, 056401 (2005); A. Georges, arXiv:cond-mat/0702122.
- [7] A.-M. Dare, L. Raymond, G. Albinet and A.-M. S. Tremblay, Phys. Rev. B 76, 064402 (2007).
- [8] A. Koetsier, R. A. Duine, I. Bloch and H. T. C. Stoof, Phys. Rev. A 77, 023623 (2008).
- [9] M. Snoek, I. Titvinidze, C. Toke, K. Byczuk and W. Hofstetter, New J. Phys. 10, 093008 (2008).
- [10] L. De Leo, C. Kollath, A. Georges, M. Ferrero and O. Parcollet, arXiv:0807.0790.
- [11] D. S. Petrov, Phys. Rev. A 67, 010703(R) (2003).
- [12] K. Huang and C.N. Yang, Phys. Rev. 105, 767 (1957).
- [13] W. Kohn, Phys. Rev. 115, 809 (1959).
- [14] R. Staudt, M. Dzierzawa and A. Muramatsu, Eur. Phys. J. B 17, 411 (2000).
- [15] R. Chitra and G. Kotliar, Phys. Rev. Lett. 83, 2386-2389 (1999).