HD 60532, a planetary system in a 3:1 mean motion resonance.

J. Laskar¹ and A.C.M. Correia^{1,2}

¹ ASD, IMCCE, CNRS-UMR8028, Observatoire de Paris, UPMC, 77 avenue Denfert-Rochereau, 75014 Paris, France e-mail: laskar@imcce.fr

² Departamento de Física, Universidade de Aveiro, Campus de Santiago, 3810-193 Aveiro, Portugal e-mail: correia@ua.pt

Received ; accepted To be inserted later

ABSTRACT

In a recent paper it was reported a planetary system around the star HD 60532, composed by two giant planets in a possible 3:1 mean motion resonance, that should be confirmed within the next decade. Here we show that the analysis of the global dynamics of the system allows to confirm this resonance. The present best fit to data already corresponds to this resonant configuration and the system is stable for at least 5 Gry. The 3:1 resonance is so robust that stability is still possible for a wide variety of orbital parameters around the best fit solution and also if the inclination of the system orbital plane with respect to the plane of the sky is as small as 15°. Moreover, if the inclination is taken as a free parameter in the adjustment to the observations, we find an inclination ~ 20°, which corresponds to $M_b = 3.1 M_{Jup}$ and $M_c = 7.4 M_{Jup}$ for the planetary companions.

Key words. stars: individual: HD 60532 - stars: planetary systems - techniques: radial velocities

1. Introduction

In a recent paper (Desort et al. 2008, hereafter DES08), two planetary mass companions were detected around the F type star HD 60532. Using the data acquired with the HARPS spectrograph based on the 3.6-m ESO telescope at La Silla Observatory, and a two-keplerian fit to the data, the orbits of the two bodies were determined, corresponding to minimum masses of $1.03 M_{Jup}$ and $2.46 M_{Jup}$ at 201-day and 604-day period, respectively. The dynamical study done in DES08 suggested a possible 3:1 resonance, but the stability of the results seemed to be questionable, as small variations of the semi major axis led to a non resonant solution (DES08). Therefore, the authors concluded that the existence of a mean motion resonance would require an additional decade of observations to be confirmed.

The presence of two or more interacting planets in a system dramatically increases our potential ability to constrain and understand the processes of planetary formation and evolution. The dynamical analysis of such systems is then very useful, first for constraining the system evolution history and second to determine the system "structure" in terms of orbital content. Among the known multi-planet systems, a significant fraction present strong interactions and are trapped in mean motion resonances. The resonances between planets are believed to be formed after their inward or outward migration of the planets during the early stages of the formation of the system (eg. Tsiganis et al. 2005).

By performing a detailed dynamical analysis of the HD 60532 system in conformity with the radial-velocity observations, we can confirm this system in a 3:1 mean-motion resonance and provide some constraints on the inclination of the system orbital plane with respect to the plane of the sky. In Section 2 we re-analyze the observational data obtained with the HARPS spectrograph and the dynamical analysis of the system discussed in Sect. 3. Finally, conclusions are drawn in Sect. 4.

2. Orbital solution for the HD 60532 system

The 147 published radial-velocity data points of HD 60532 (DES08) were taken with the HARPS spectrograph from February 2006 until June 2008. A two-companion Keplerian solution is provided in DES08, but because of the strong mutual interactions between the two planets, these parameters present important variations and cannot be used in dynamical studies unless the initial longitudes of both planets are given. Using the iterative Levenberg-Marquardt method (Press et al. 1992), we thus re-fitted the complete set of radial velocities with a 3-body Newtonian model, assuming co-planar motion perpendicular to the plane of the sky, similarly to what has been done for the system HD 45364 (Correia et al. 2009). This fit yields an adjustment of $\sqrt{\chi^2} = 4.41$ and $rms = 4.38 \text{ ms}^{-1}$, slightly better than the two-Keplerian model from DES08. The set of orbital parameters for this system (S_1) is given in Table 1.

Still assuming co-planar motion, we then release the perpendicularity constraint by including the inclination as a free parameter. The system readjusts slightly the orbital parameters of the two planets and provides for the best stable fit an inclination around 20°, although subjected to a large uncertitude. Fixing the inclination at this value the new fit yields an adjustment of $\sqrt{\chi^2}$ = 4.37 and rms = 4.34 ms⁻¹. In this case the masses are increased by a factor $1/\sin i = 2.92$, i.e., $M_b = 3.1 M_{Jup}$ and $M_c = 7.4 M_{Jup}$ (S₂, Table 1). We also attempted to fit the data with a 3-body Newtonian model for which the inclination of the orbital planes, as well as the node of the outer planet orbit, was free to vary. We were able to find a wide variety of configurations, some with very low inclination values for one or both planets, that slightly improved the fit. However, all of these determinations are uncertain, and since we also increased the number of free parameters by three, we cannot say that these solutions present a real improvement with respect to the sets S_1, S_2 , presented in Table 1.

Send offprint requests to: J. Laskar

Table 1. Orbital parameters for the HD 60532 system S_1 , obtained with a 3-body Newtonian fit with $i = 90^\circ$ (top) and for the system system S_2 , with $i = 20^\circ$ (bottom) ($M_{\star} = 1.44 M_{\odot}$).

| Param. | [unit] | HD 60532 b | HD 60532 c | | |
|-----------------------------------------------------------------------|---------------------------------------------------------------------|--------------------------------------------------------------------------------------------------------------------------------------------------------|--------------------------------------------------------------------------------------------------------------------------------------------------------------------|--|--|
| $\sqrt{\chi^2}$ | | 4.407 | | | |
| rms | [m/s] | 4.380 | | | |
| Date | [JD-2400000] | 54000.0 | 0 (fixed) | | |
| V | [km/s] | -0.0049 ± 0.0004 | | | |
| Р | [day] | 201.46 ± 0.13 | 605.28 ± 2.12 | | |
| λ | [deg] | 14.48 ± 0.69 | 316.23 ± 0.95 | | |
| е | | 0.279 ± 0.006 | 0.027 ± 0.007 | | |
| ω | [deg] | 352.15 ± 1.08 | 136.81 ± 16.34 | | |
| K | [m/s] | 29.63 ± 0.32 | 46.80 ± 0.40 | | |
| i | [deg] | 90 (fixed) | 90 (fixed) | | |
| М | $[M_{Jup}]$ | 1.0484 | 2.4866 | | |
| а | [AU] | 0.7597 | 1.5822 | | |
| | | | | | |
| Param. | [unit] | HD 60532 b | HD 60532 c | | |
| | [unit] | | HD 60532 c | | |
| Param. $\sqrt{\chi^2}$ rms | [unit] [m/s] | 4.3 | | | |
| $\sqrt{\chi^2}$ | | 4.3 4.3 | 369 | | |
| $\sqrt{\chi^2}$ rms | [m/s] | 4.3 4.3 54000.0 | 369 342 | | |
| $\frac{\sqrt{\chi^2}}{rms}$ Date | [m/s] [JD-2400000] | 4.3 4.3 54000.0 | 369 342 0 (fixed) | | |
| $ \frac{\sqrt{\chi^2}}{rms} $ Date V | [m/s] [JD-2400000] [km/s] | 4.3 4.2 54000.0 -0.0055 | 369 342 0 (fixed) ± 0.0003 | | |
| $ \frac{\sqrt{\chi^2}}{rms} $ Date V P | [m/s] [JD-2400000] [km/s] [day] | $4.3 \\ 4.3 \\ 54000.0 \\ -0.0055 \\ 201.83 \pm 0.14$ | 369 342 0 (fixed) ± 0.0003 607.06 ± 2.07 | | |
| $\frac{\sqrt{\chi^2}}{rms}$ Date V P λ | [m/s] [JD-2400000] [km/s] [day] | $\begin{array}{r} 4.3 \\ 4.3 \\ 54000.0 \\ -0.0055 \\ 201.83 \pm 0.14 \\ 14.78 \pm 0.66 \end{array}$ | 369 342 0 (fixed) ± 0.0003 607.06 ± 2.07 317.02 ± 0.93 | | |
| $\frac{\sqrt{\chi^2}}{rms}$ Date V P λ e | [m/s] [JD-2400000] [km/s] [day] [deg] | $\begin{array}{r} 4.3\\ 4.3\\ 54000.0\\ -0.0055\\ 201.83 \pm 0.14\\ 14.78 \pm 0.66\\ 0.278 \pm 0.006\end{array}$ | $\begin{array}{c} 369\\ 342\\ 0 \text{ (fixed)}\\ \pm 0.0003\\ 607.06 \pm 2.07\\ 317.02 \pm 0.93\\ 0.038 \pm 0.008 \end{array}$ | | |
| $ \frac{\sqrt{\chi^2}}{rms} $ Date $ V $ P $ \lambda $ e $ \omega $ | [m/s] [JD-2400000] [km/s] [day] [deg] [deg] | $\begin{array}{r} 4.3\\ 4.3\\ 54000.0\\ -0.0055\\ 201.83\pm0.14\\ 14.78\pm0.66\\ 0.278\pm0.006\\ 352.83\pm1.05\end{array}$ | $\begin{array}{c} 369\\ 342\\ 0 \text{ (fixed)}\\ \pm 0.0003\\ 607.06 \pm 2.07\\ 317.02 \pm 0.93\\ 0.038 \pm 0.008\\ 119.49 \pm 9.14 \end{array}$ | | |
| $ \frac{\sqrt{\chi^2}}{rms} $ Date $ V $ P $ \lambda $ e $ \omega $ K | [m/s] [JD-2400000] [km/s] [day] [deg] [deg] [m/s] | $\begin{array}{r} 4.3\\ 4.3\\ 54000.0\\ -0.0055\\ 201.83 \pm 0.14\\ 14.78 \pm 0.66\\ 0.278 \pm 0.006\\ 352.83 \pm 1.05\\ 30.34 \pm 0.32\\ \end{array}$ | $\begin{array}{c} 369\\ 342\\ 0 \text{ (fixed)}\\ \pm 0.0003\\ 607.06 \pm 2.07\\ 317.02 \pm 0.93\\ 0.038 \pm 0.008\\ 119.49 \pm 9.14\\ 47.84 \pm 0.44 \end{array}$ | | |

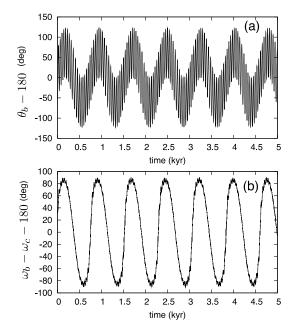


Fig. 1. Variation in the resonant argument, $\theta = \lambda_b - 3\lambda_c + 2\omega_b$ (a) and in the secular argument, $\Delta \omega = \omega_b - \omega_c$ (b), with time.

3. The 3:1 mean motion resonance

As in DES08, our nominal solution S_1 (Tab.1) seems to be in a 3:1 resonance. We integrated numerically the orbits of the planets over 100 kyr with the symplectic integrator SABAC4 of Laskar & Robutel (2001), using a step size of 0.02 years. The

Table 2. Fundamental frequencies for the orbital solution S_1 (Tab.1). n_b and n_c are the mean motions, g_1 and g_2 are the secular frequencies of the periastrons, and l_{θ} is the libration frequency of the resonant angle $\theta = \lambda_b - 3\lambda_c + 2\omega_b$.

| | Frequency | Period |
|------------------------|------------|-----------|
| | °/yr | yr |
| n_b | 653.645983 | 0.550757 |
| n_c | 217.563988 | 1.654686 |
| g_1 | -0.477010 | -754.701 |
| g_2 | -0.009651 | -37303.55 |
| $\overline{l}_{	heta}$ | 9.015796 | 39.9299 |

Table 3. Quasi-periodic decomposition of the resonant angle $\theta = \lambda_b - 3\lambda_c + 2\omega_b$ for the orbital solution S_1 (Tab.1). We have $\theta = 180 + \sum_{i=1}^{N} A_i \cos(v_i t + \phi_i)$, where the amplitude and phases A_i, ϕ_i , are given in degree, and the frequencies v_i in degree/year. All terms are identified as integer combinations of the fundamental frequencies given in Table 2, which is a signature of a very regular motion.

| $\begin{array}{c ccccccccccccccccccccccccccccccccccc$ | | Com | ahima | tion | | | Δ | 4 |
|------------------------------------------------------------------------------------------------------------------------------------------------------------------------------------------------------------------------------------------------------------------------------------------------------------------------------------------------------------------------------------------------------------------------------------------------------------------------------------------------------------|---|-----|-------|------|---|----------|--------|----------|
| $\begin{array}{c ccccccccccccccccccccccccccccccccccc$ | | | | | 1 | V_i | A_i | ϕ_i |
| $\begin{array}{cccccccccccccccccccccccccccccccccccc$ | | | | | | | | |
| $\begin{array}{cccccccccccccccccccccccccccccccccccc$ | | | | | | | | |
| $\begin{array}{cccccccccccccccccccccccccccccccccccc$ | | | | | | | | |
| $\begin{array}{cccccccccccccccccccccccccccccccccccc$ | | | | | | | | |
| $\begin{array}{cccccccccccccccccccccccccccccccccccc$ | | 0 | | | | | | |
| $\begin{array}{cccccccccccccccccccccccccccccccccccc$ | 0 | 0 | 3 | -3 | 1 | 7.6137 | 16.868 | 141.358 |
| $ \begin{array}{cccccccccccccccccccccccccccccccccccc$ | 0 | 0 | 4 | -4 | 1 | 7.1464 | 10.622 | -47.528 |
| $ \begin{array}{cccccccccccccccccccccccccccccccccccc$ | 0 | 0 | 5 | -5 | 1 | 6.6790 | 6.325 | 123.585 |
| $ \begin{array}{cccccccccccccccccccccccccccccccccccc$ | 0 | 0 | 6 | -6 | 1 | 6.2116 | 3.509 | -65.301 |
| $ \begin{array}{cccccccccccccccccccccccccccccccccccc$ | 0 | 0 | -2 | 2 | 0 | 0.9347 | 2.697 | 107.773 |
| $ \begin{smallmatrix} 0 & 0 & 3 & -3 & 2 & 16.6295 & 1.156 & 39.376 \\ 0 & 0 & 2 & -2 & 2 & 17.0969 & 0.874 & -131.738 \\ 0 & 0 & -2 & 2 & 1 & 9.9505 & 0.874 & 5.791 \\ 0 & 0 & 0 & 0 & 2 & 18.0316 & 0.828 & 66.035 \\ 0 & 0 & 8 & -8 & 1 & 5.2769 & 0.964 & -83.074 \\ 0 & 0 & 4 & -4 & 2 & 16.1622 & 0.805 & -149.510 \\ 0 & 0 & 1 & -1 & 2 & 17.5642 & 0.499 & -122.851 \\ 0 & 0 & -3 & 3 & 1 & 10.4179 & 0.517 & -165.323 \\ 0 & 0 & -3 & 3 & 0 & 1.4021 & 0.433 & -63.341 \\ \hline \end{tabular} $ | 0 | 0 | -1 | 1 | 1 | 9.4832 | 2.366 | 176.904 |
| $ \begin{array}{cccccccccccccccccccccccccccccccccccc$ | 0 | 0 | 7 | -7 | 1 | 5.7443 | 1.872 | 105.812 |
| $\begin{array}{cccccccccccccccccccccccccccccccccccc$ | 0 | 0 | 3 | -3 | 2 | 16.6295 | 1.156 | 39.376 |
| $\begin{array}{cccccccccccccccccccccccccccccccccccc$ | 0 | 0 | 2 | -2 | 2 | 17.0969 | 0.874 | -131.738 |
| $\begin{array}{cccccccccccccccccccccccccccccccccccc$ | 0 | 0 | -2 | 2 | 1 | 9.9505 | 0.874 | 5.791 |
| $ \begin{array}{cccccccccccccccccccccccccccccccccccc$ | 0 | 0 | 0 | 0 | 2 | 18.0316 | 0.828 | 66.035 |
| $\begin{array}{cccccccccccccccccccccccccccccccccccc$ | 0 | 0 | 8 | -8 | 1 | 5.2769 | 0.964 | -83.074 |
| 0 0 -3 3 1 10.4179 0.517 -165.323 0 0 -3 3 0 1.4021 0.433 -63.341 | 0 | 0 | 4 | -4 | 2 | 16.1622 | 0.805 | -149.510 |
| 0 0 -3 3 0 1.4021 0.433 -63.341 | 0 | 0 | 1 | -1 | 2 | 17.5642 | 0.499 | -122.851 |
| | 0 | 0 | -3 | 3 | 1 | 10.4179 | 0.517 | -165.323 |
| 0 0 0 1 10005 0.100 00.010 | 0 | 0 | -3 | 3 | 0 | 1.4021 | 0.433 | -63.341 |
| 0 0 9 -9 1 4.8096 0.482 88.040 | 0 | 0 | 9 | -9 | 1 | 4.8096 | 0.482 | 88.040 |
| 1 -1 0 0 0 436.0820 0.395 -173.181 | 1 | -1 | 0 | 0 | 0 | 436.0820 | 0.395 | -173.181 |

frequency analysis of this orbital solution allows then to conclude that it is indeed in a 3:1 mean motion resonance, with resonant argument: $\theta = \lambda_b - 3\lambda_c + 2\omega_b$.

The fundamental frequencies of the systems are the two mean motions n_b and n_c , the two secular frequencies of the periastrons g_1 and g_2 , and the libration frequency of the resonant argument l_{θ} (Tab.3). We have, up to the precision of the determination of the frequencies ($\approx 10^{-9}$), the resonant relation $n_b - 3n_c + 2g_1 = 0$.

For the nominal solution S_1 , the resonant argument θ is in libration around 180°, with a libration period $2\pi/l_{\theta} = 39.93$ yr, and an associated amplitude of about 38.138 degrees, with multiples additional terms of significant amplitude of the form $k(g_1 - g_2) + l_{\theta}$, with k integer (Fig. 3a, Table 3). For the complete solution, the libration amplitude can reach 123.16 degrees because additional periodic terms are present. In Table 3, we provide a quasi-periodic decomposition of the resonant angle θ in

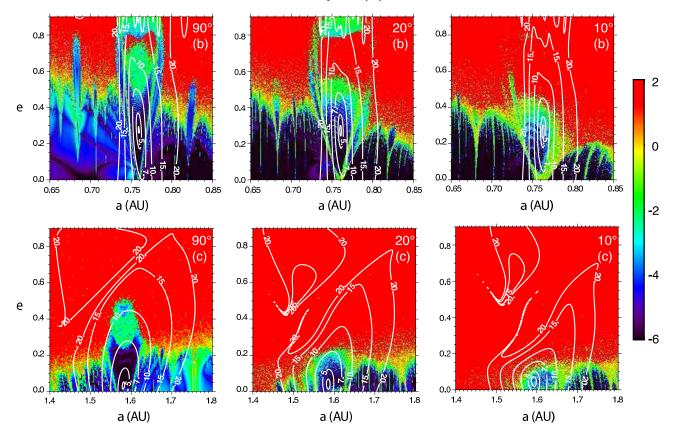


Fig. 2. Stability analysis of the HD 60532 planetary system for different values of the inclination (90°, 20°, 10°). For a fixed orbital inclination, and initial condition of the outer and inner planet, the phase space of the system is explored by varying the semi-major axis a_k and eccentricity e_k of the other planet, (b) and (c) respectively. The step size is 0.002 AU in semi-major axis and 0.005 in eccentricity. For each initial condition, the full system is integrated numerically over 10 kyr and, as in (Correia et al. 2005, 2009), a stability criterion is derived with the frequency analysis of the mean longitude (Laskar 1990, 1993). The "red" zone corresponds to highly unstable orbits, while the "dark blue" region can be assumed to be stable on a billion-years timescale. The contour curves indicate the value of *rms* obtained for each choice of parameters. It is remarkable that in the present fit, there is perfect correspondence between the zone of minimal *rms* and the 3:1 stable resonant zone, in "dark blue".

terms of decreasing amplitude. All the quasi-periodic terms are easily identified as integer combinations of the fundamental frequencies (Table 3). Since the resonant angle is modulated by a relatively short period of about 38 years, and high harmonics of shorter periods, the observation of the system over a few additional years may provide an estimate of the libration amplitude and thus a strong constraint on the parameters of the system.

As in (Correia et al 2009), both periastrons precess with mean frequency g_1 that is retrograde, with a period of 754.701 years. The two periastrons are thus locked in an antipodal state, and the difference $\Delta \omega = \omega_b - \omega_c$ is in libration around 180° with an amplitude of 90°.7 (Fig. 3b). As a result, the arguments $\theta' = \lambda_b - 3\lambda_c + 2\omega_c$, and $\theta'' = \lambda_b - 3\lambda_c + \omega_b + \omega_c$ librate around 180° and 0° respectively, with the same libration frequency l_{θ} .

4. Stability analysis

To analyze the stability of the nominal solution and confirm the presence of the 3:1 resonance, we performed a global frequency analysis (Laskar 1993) in the vicinity of the nominal solution (Fig. 4), in the same way as it was achieved for the HD 202206 (Correia et al. 2005) and HD 45364 (Correia et al. 2009) systems. For each planet, the system is integrated on a regular 2D mesh of initial conditions, with varying semi-major axis and eccentricity, while the other parameters are retained at their nomi-

nal values. The solution is integrated over 10 kyr for each initial condition and a stability indicator is computed to be the variation in the measured mean motion over two consecutive 5 kyr intervals of time. The results, for different values of the inclination of the system ($i = 90^\circ, 20^\circ, 10^\circ$), are reported in color in Fig. 4, where "red" represents the strongly chaotic trajectories, and "dark blue" the extremely stable ones. In all these plots, the 3:1 resonant island is clearly highlighted, and appears to be very stable until the inclination reaches $i = 10^\circ$, for which most of the resonant island is destabilized. Indeed, a numerical integration of the fitted solution for 10 degrees inclination led to a disruption of the system in 584 Myr.

It is remarkable that, as for HD 45364 (Correia et al. 2009), there is perfect coincidence between the stable 3:1 resonant islands, and curves of minimal *rms* obtained by comparison with the observations. Moreover, for our preferred solutions, with inclination ranging from 90 to 15 degrees, the resonant island extends to large values of the *rms* of about 7 m/s, which reinforces the confidence that the present system is in a 3:1 resonant state.

The present dynamical analysis also indicates that this 3:1 mean motion resonance is stable over Gyrs timescale. We have as well tested directly this stability by performing a numerical integration of the systems S_1 and S_2 (Tab. 1) over 5 Gyr using the symplectic integrator SABAC4 of Laskar & Robutel (2001) with a step size of 0.02 years. Both solutions S_1 , S_2 remain sta-

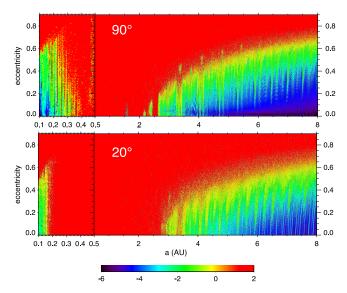


Fig. 3. Possible location of additional planet in the HD 60532 system. For 90 (top) and 20 degrees (bottom) inclination, the stability of a small mass particle in the HD 60532 system is analyzed, for various semi-major axis and eccentricity, and for $K = 10^{-6}$ m/s. The stable zones where additional planets could be found are the dark blue regions.

ble over 5 Gyr, although their orbital elements present large variations because of the strong gravitational interactions between the two planets. For the nominal solution S_1 , the eccentricity of the inner planet oscillates within $0.115 < e_b < 0.301$, while for the outer planet, we have $0.0165 < e_c < 0.143$. The secular variations in the orbital parameters are mostly driven by the rapid secular frequency g_1 , of period $2\pi/g_1 \approx 754$ yr (Table 3). These secular variations in the orbital elements occur much more rapidly than in our Solar System, which may enable them to be detected directly from observations.

5. Additional constraints

The stability analysis summarized in Figure 4 shows, as in HD 45364 (Correia et al. 2009), a very good agreement between the 3:1 resonant islands and the *rms* contour curves. We can thus assume that the dynamics of the two known planets is not much disturbed by the presence of an additional large planet close by.

We have tested the possibility of an additional planet in the systems S_1 and S_2 by including a third planet d, with varying semi major axis and eccentricity over a large range, and performing stability analysis (Fig. 3). The test was done for a fixed *K* value; first with an asteroid size object ($K = 10^{-6}$ m/s) (Fig.3), and then for an Earth-size object (K = 0.1 m/s) without noticeable change in the dynamics.

From this analysis, one can see (Fig. 3), that for S_1 ($i = 90^\circ$), the zone of instability extends from about 0.2 AU to about 4 AU, while for S_2 ($i = 20^\circ$), no planet can be stable from 0.1 AU to about 6 AU. The eventual discovery of an additional planet in this range would thus constrain very much the inclination of the system with respect to the plane of view, and thus the planetary masses. At $i = 90^\circ$, the libration period of the 3:1 resonant argument is 39.93 yr, but this period depends strongly on the planetary masses, and thus on the inclination i of the system (Tab. 4). We have computed the libration period P_{θ} for the best fit obtained at various inclinations, i = 90, 30, 20, 15, 10 degrees. At $i = 20^\circ$, we have $P_{\theta} = 23.17$ yr. As the amplitude of

Table 4. Change of the mass factor $(1/\sin i)$ and libration period P_{θ} with inclination (*i*).

| i | 90° | 30° | 20° | 15° | 10° |
|-------------------|-------|-------|--------------|-------|-------|
| 1/ sin <i>i</i> | 1.00 | 2.00 | 2.92 | 3.86 | 5.76 |
| P_{θ} (yr) | 39.93 | 28.88 | 23.17 | 19.57 | 15.35 |

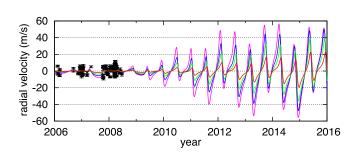


Fig. 4. Radial velocity signature of the inclination (*i*). The difference with respect to the nominal solution (at $i = 90^{\circ}$), are plotted over time, for $i = 30^{\circ}$ (red), 20° (green), 15° (blue), and 10° (violet). The available HARPS residual data are also plotted with their error bars.

the libration is large, we can expect that over the next decade, this resonant libration period will be constraint, allowing a good determination of the inclination and planetary masses. Indeed, if we extrapolate the differences of radial velocity, for various inclination hypothesis (i = 30, 20, 15, 10 degrees), compared with the nominal solution S_1 , it appears clearly that the inclination of the system will be determined within a few years with the HARPS data (Fig.4).

6. Discussion and conclusion

We have re-analyzed the dynamics of the two planets system HD 60532, first reported in DES08. Contrary to the conclusions of this previous work, we believe that the global dynamical study presented here (Fig.4) allows to conclude unambiguously that the system is in a 3:1 mean motion resonance.

Moreover, due to the strong dynamical interaction present in this system, we could also fit the inclination which led to a most probable value of 20 degrees, while our dynamical analysis set up a stability constraints to $15^{\circ} \le i \le 90^{\circ}$. The confidence in the presence of the 3:1 resonance is enhanced by the fact that the system remains in resonance, for all the fits that we performed, from 90 to 15 degrees inclination. In the nominal solution (S_1 , Tab.1), the resonant angle $\theta = \lambda_b - 3\lambda_c + 2\omega_b$ is in libration around 180°, with a libration period of 39.93 years with an associated amplitude of 38°.14, although the main oscillation of this argument is driven by the secular term $g_1 - g_2$ with an associated amplitude of 63°.65, the total amplitude of the libration being 123°.16, due to additional harmonics.

The planet-planet interactions in this system are large, due to the presence of this 3:1 resonance. The dependence of the libration period with the mass factor (Tab. 4) should should allow to determine the inclination of the orbital planes and thus the masses of both planets within the next decade (Fig.4).

Acknowledgements. We acknowledge support from the Fundação Calouste Gulbenkian (Portugal) and French PNP-CNRS. This work was elaborated during a stay of the authors at Geneva Observatory, where discussions with M. Mayor and S. Udry were very helpful.

References

- Correia, A. C. M., Udry, S., Mayor, M., et al. 2009, A&A, ??? Correia, A. C. M., Udry, S., Mayor, M., et al. 2005, A&A, 440, 751
- Desort, M., Lagrange, A.-M., Galland, F., et al. 2008, A&A, 491, 883
- Laskar, J. 1990, Icarus, 88, 266
- Laskar, J. 1993, Physica D Nonlinear Phenomena, 67, 257
- Laskar, J. & Robutel, P. 2001, Celestial Mechanics and Dynamical Astronomy,
- 80, 39 Press, W. H., Teukolsky, S. A., Vetterling, W. T., & Flannery, B. P. 1992, Numerical recipes in FORTRAN. The art of scientific computing (Cambridge: University Press, 2nd ed.)
- Tsiganis, K., Gomes, R., Morbidelli, A., & Levison, H. F. 2005, Nature, 435, 459