The physics of the relativistic counter-streaming instability that drives mass inflation inside black holes

Andrew J. S. Hamilton^a, Pedro P. Avelino^b

^a JILA and Dept. Astrophysical & Planetary Sciences, Box 440, U. Colorado, Boulder, CO 80309, USA ^bDepartamento de Física da Faculdade de Ciências da Universidade do Porto and Centro de Física do Porto, Rua do Campo Alegre 687, 4169-007 Porto, Portugal

Abstract

If you fall into a real astronomical black hole (choosing a supermassive black hole, to make sure that the tidal forces don't get you first), then you will probably meet your fate not at a central singularity, our rather in the expositional probably meet your fate not at a central singularity, our rather in the expositional probably metal your fate not at a central singularity, our rather in the expositional probably meet your fate not at a central singularity, our rather in the expositional probably meet your fate not at a central singularity, our rather in the expositional probably meet your fate not at a central singularity, our rather in the expositional probably meet your fate not at a central singularity, our rather in the expositional probably meet your fate not at a central singularity, our rather in the exposition of the physical cause and consequence of inflation. The chief purpose of this paper is to present a clear exposition of the physical cause and consequence of inflation in spherical, charged black holes. Inflation acts like a particle accelerator in that it accelerates cold ingoing and outgoing streams through each other to prodigiously high energies. Inflation feeds on itself: the acceleration is powered by the gravity produced by the streaming energy. The paper: (1) uses physical and uses playing and outgoing streams through each other to prodigiously high energies. Inflation feeds on itself: the acceleration is powered by the gravity produced by the gravity produced by the streaming energy. The paper: (1) uses physical cause and consequence of inflation itself, to collapse; (2) confirms that the simple perfect full models, (3) demonstrates that, counter-intuitively, the smaller the accretion rate, the more rapidly inflation exponentiates; (4) shows that in single perfect full models, inflation occurs only if the sound speed equals the speed of light, supporting that the physical idea that inflation in single fluids is driven by relativistic counter-streaming of waves; (5) shows that what happens during inflation up to the Planck curvature depends not on the distant past or future; (6) shows that, if quantum gravit get you first), then you will probably meet your fate not at a central singularity, but rather in the exponentially growing, relativistic counter-streaming instability at the inner horizon first pointed out by Poisson & Israel (1990), who called it

	Introduction	2	5.2 Inflationary phase	11
2	An astronomical example	3	6 Baryon + dark matter models	13
3	The mechanism of mass inflation 3.1 Reissner-Nordström phase	4 5	6.1 Dependence on accretion rate 6.2 The streams remain cold	
	3.2 Inflationary phase	6	7 Single fluid models	14
	3.3 Collapse phase	6	7.1 Varying equation of state	15
4	Two equal streams	6	7.2 Dependence on accretion rate	16
	4.1 Reissner-Nordström phase	7	8 The far future?	17
	4.2 Inflationary phase	8	8.1 Inflationary phase	17
	4.3 Collapse phase	8	8.2 Collapse phase	17
	4.4 Stationary approximation	9	8.3 Null singularity on the Cauchy horizon?	18
5	Two unequal streams		9 Collision rate	18
	5.1 Reissner-Nordström phase	10		
			10 Summary	2 0
S.	Email addresses: Andrew.Hamilton@colorado.edu (Andrew Hamilton), ppavelin@fc.up.pt (Pedro P. Avelino)	J.		21
	// II / / - II / / / / / / / / / / / / /		11.1 Misconceptions	21

Preprint submitted to Elsevier

11.2 The black ho	ole particle accelerator	22
Appendix A time	Spherically symmetric space-	23
Appendix B	Problem	24
Appendix B.1 Appendix B.2	Freely-falling stream Equal ingoing and outgoing	24
streams		25
Appendix B.3	Reissner-Nordström phase	25
Appendix B.4	Transition to mass inflation .	25
Appendix B.5	Sketch	26
Appendix B.6	Inflationary growth rate	26
Appendix C	Multiple streams	26
Appendix D	Unexpected values of param-	
eters		26
Appendix E	Mass accretion rate	27

1. Introduction

It has been known for decades that something strange and dramatic must happen near the inner horizon of a realistic black hole. Penrose (1968) [1] page 222 first pointed out that a person passing through the Cauchy horizon (the outgoing inner horizon) of an empty charged (Reissner-Nordström) or rotating (Kerr-Newman) black hole will see the outside universe infinitely blueshifted. Empty here means empty of charge, matter, or radiation (but not of a static electric field) except at the singularity. Subsequent perturbation theory investigations of the Reissner-Nordström geometry, starting with [2] and culminating with [3], showed that perturbations from the outside world would amplify to an infinite flux of energy on the Cauchy horizon, a result that was interpreted as indicating that the Reissner-Nordström geometry was unstable. An early attempt to go beyond the linear regime is [4].

The full nonlinear nature of the instability near the inner horizon was eventually clarified in a seminal paper by Poisson & Israel (1990) [5, 6]. Poisson & Israel argued that, if ingoing and outgoing streams are simultaneously present just above the inner horizon of a spherical charged black hole, then relativistic counter-streaming between the ingoing and outgoing streams will lead to an exponentially growing instability which they dubbed "mass inflation." During mass inflation, the interior, or Misner-Sharpe [7], mass, a gauge-invariant scalar quantity, exponentiates to huge values. Other gauge-invariant measures, such as the proper density, the proper radial pressure, and the Weyl scalar, exponentiate along with the interior mass. The phenomenon of mass inflation has been confirmed analytically and numerically in many papers [8, 9, 10, 11, 12, 13, 14, 15, 16].

Real black holes probably have very little charge, thanks to the huge charge-to-mass ratio of individual protons and

electrons, $e/m_p \approx 10^{18}$, where e is the dimensionless charge of the proton or electron, the square root of the finestructure constant, and m_p is the proton mass in units of the Planck mass. A charged black hole would quickly attract opposite charge and almost neutralize, though the black hole would probably retain a small residual positive charge because protons are more massive than electrons. therefore more easily able to overcome a Coulomb barrier. Whereas real black holes have little charge, they probably do rotate (and rotate rapidly). The interior structure of a charged black hole resembles that of a rotating black hole in that the negative pressure (tension) of the electric field produces a gravitational repulsion analogous to that produced by the centrifugal force in a rotating black hole. As a result, charged spherical black holes have inner horizons like rotating black holes. It is thus common in modeling black hole interiors to take charge as a surrogate for angular momentum, e.g. [6, 14, 17], and the present paper follows this route. Further work on the interiors of rotating black holes is desirable, but the problem is hard, and investigations remain few [18, 19, 20, 21, 22] (see also the review [23]).

Much of the literature on mass inflation, starting with [6], has focused on the situation where a black hole collapses, and then remains isolated. In this case, perturbations scattering off the curvature of the collapsing black hole are expected to lead to a decaying Price tail [24, 25] of outgoing gravitational radiation, as originally proposed by [6]. This outgoing radiation has usually been modeled with a massless scalar field [26, 27, 28, 29, 30, 31, 9, 10, 32, 11, 12, 33, 34, 35, 13, 36, 14, 15, 37, 38, 39, 40, 41, 42, 25], which supports waves moving at the speed of light, and is thus supposed to mimic gravitational radiation while retaining the simplifying advantage of spherical symmetry.

Real astronomical black holes are however never isolated. Supermassive black holes at the centers of galaxies are thought to build up their observed $\sim 10^6 - 10^9 \, \rm M_{\odot}$ masses [43, 44, 45] by gradual, albeit sporadic, accretion over the age of the Universe. Astronomical black holes, whether supermassive or stellar-sized, will continue to accrete some mixture of baryons and dark matter from their galactic environments. Even if nothing else is present, a black hole will accrete cosmic microwave background photons.

Accretion provides an ongoing source of ingoing and outgoing matter inside a real black hole. Matter free-falling from outside the horizon is necessarily initially ingoing, but it may become outgoing inside the horizon if it has enough charge (if the black hole is charged) or enough angular momentum (if the black hole is rotating). It seems likely that outgoing radiation produced as a result of accretion will soon overwhelm the rapidly decaying Price tail of outgoing radiation produced by the initial collapse event. This is especially true in a supermassive black hole, whose mass acquired by accretion greatly exceeds the mass of the original black hole formed by stellar collapse.

Occasional events of high accretion, most notably for

example from the merger of two black holes, will re-energize a Price tail of outgoing radiation. In a general situation of variable accretion, outgoing radiation will be generated by some combination of ring-down from peak accretion events, and steady accretion.

The purpose of this paper is to clarify the physics of the mass inflation instability inside spherical, charged black holes. As originally proposed by [6], mass inflation is fueled by counter-streaming ingoing and outgoing streams. We take the point of view that ingoing and outgoing streams are being generated continuously by accretion. We treat the rates of generation of ingoing and outgoing streams as free parameters, and investigate how mass inflation depends on these rates.

In this paper we assume that ingoing and outgoing streams are non-interacting. At typically low astronomical accretion rates, the assumption of non-interacting streams is likely to be a good one, at least in the realm of "known physics." However, the assumption of non-interacting streams is likely to break down at high accretion rates, or at centerof-mass collision energies exceeding the Planck mass. Interaction between ingoing and outgoing streams is likely to have interesting consequences. We hope to explore the situation of interacting streams in a subsequent paper.

The strategy of this paper is to start from qualitative and approximate arguments, and to proceed to illustrative models that support the qualitative conclusions. To put the paper into context, §2 presents the example of the supermassive black hole at the center of our Galaxy. To start the qualitative argument, §3 identifies the two Einstein equations (8) that are at the heart of the mechanism of inflation. Next, §4 presents the simplest possible example, that of two symmetrically equal ingoing and outgoing streams, each neutral, pressureless, and freely-falling. The assumption of symmetrically equal ingoing and outgoing streams is equivalent, §4.4, to the stationary approximation $\partial/\partial t = 0$, previously introduced by [46, 47, 33], who call it the homogeneous approximation because the time direction t is spacelike inside the horizon (we follow the convention of [48, p. 203] in referring to time translation symmetry as stationary, even when the time direction is spacelike rather than timelike). The assumption of equal streams is not realistic, so §5 goes on to generalize to the case of two unequal streams.

The paper then moves on from approximations to selfconsistent, self-similar models of accreting, charged, spherical black holes [49, 16]. Section 6 considers two-stream baryon-plus-dark-matter models, while §7 considers singlefluid models, including the case of a perfect fluid with an ultra-hard equation of state, which can be considered as a model of a massless scalar field [50].

All of this would be irrelevant if what happens during inflation depends on events that occur in the far future (as suggested by the Penrose diagram of the Reissner-Nordström geometry), so §8 discusses that issue.

streams is valid.

To conclude, §10 summarizes the findings of the paper, and §11 appends some final remarks.

2. An astronomical example

It is useful to put the arguments of subsequent sections into context by considering a particular example: the \sim $4 \times 10^6 \,\mathrm{M}_{\odot}$ supermassive black hole at the center of our Galaxy [51, 52]. In this section, results from subsequent sections will simply be quoted without justification.

Mass inflation takes place at (or rather just above) the inner horizon. Unless the black hole is rotating unusually slowly, the inner horizon of the Milky Way black hole will be at a radius r_{-} of

$$r_{-} \sim GM/c^2 \sim 10^7 \,\mathrm{km} \;,$$
 (1)

or several times the radius of the Sun.

The characteristic dimensionless accretion rate μ of the black hole, which can be thought of as the velocity with which the horizon is expanding in units of the speed of light, is expected to be of the order of the light crossing time of the black hole, about 1 minute, divided by the accretion timescale, about the age of the Universe,

$$\mu \sim \frac{GM/c^3}{\text{age of Universe}} \sim \frac{1 \text{ min}}{10^{10} \text{ yr}} \sim 10^{-16} ,$$
 (2)

which is tiny.

Mass inflation is driven by relativistic counter-streaming between ingoing and outgoing streams. During inflation, the counter-streaming velocity u (meaning γv) exponentiates with an e-folding lengthscale of about μr_{-} (eq. (19) or (42)), which is

$$\mu r_{-} \sim 10^{-3} \,\mathrm{mm}$$
 . (3)

Thus as the counter-streaming ingoing and outgoing streams drop 1 millimeter in radius, the counter-streaming velocity increases by 1000 e-folds. At this point, still at a radius of $\sim 10^7$ km, the Weyl curvature, center-of-mass energy density, and such-like quantities easily exceed the Planck scale.

Presumably other physics of some kind intervenes, whether it be quantum gravity, or large collision cross-sections at super-Planck energies. But if not, if ordinary general relativity continues to operate, and if the streams remain noninteracting, then the counter-streaming velocity would exponentiate up to the absurdly huge value of (eq. (22) or (47))

$$u \sim e^{1/\mu} \sim e^{10^{16}} \tag{4}$$

before the inflationary period came to an end.

During inflation, ingoing and outgoing streams both see each other highly blueshifted. An outgoing observer sees ingoing material accreted from the external Universe Section 9 checks whether the assumption of non-interacting to the future of the time at which the observer jumped into the black hole, while an ingoing observer sees outgoing material accreted from the external Universe to the past of the time that they jumped in. Despite the huge blueshift, each stream sees only a modest amount of time go by on the other stream, approximately one black hole crossing time per e-fold increase in blueshift (eq. (52)). After 1000 e-folds of blueshift, easily enough to pass the Planck scale, each stream has seen less than one day to have passed on the other stream. Thus what happens during inflation depends only on the immediate future and past of the black hole, not on its distant future or past.

From each of the ingoing and outgoing stream's own perspective, all this happens in a blink, approximately the light-crossing time across one e-folding length scale of 10^{-3} mm, which is a few femtoseconds (10^{-15} s). Hitting the inner horizon is like hitting the pavement at the bottom of a skyscraper. You sailed down, but then it's all over in an instant.

Although the center-of-mass energy density of the counter-streaming ingoing and outgoing streams is vast, the proper energy density of each stream individually remains modest, comparable to its energy density before inflation. Two cold streams being accelerated through each other up to highly relativistic velocities is characteristic of a particle accelerator. The situation may aptly be termed the "black hole particle accelerator" (§9).

3. The mechanism of mass inflation

The purpose of this section is to elucidate the physics of mass inflation sufficiently well to provide a sound foundation for the approximations developed in the following two sections, §4 and §5. The arguments and approximations are intended to be simple, but the reader should not be deceived into thinking that it is trivial or obvious to derive approximations that capture the behavior of inflation accurately. To date, the only simple approximation that has been considered in the literature [46, 47, 33, 15] is the stationary approximation $\partial/\partial t=0$, which [46] calls the homogeneous approximation since the time direction is spacelike near the inner horizon. As shown §4.4, the stationary approximation is equivalent to the (unrealistic) case of equal ingoing and outgoing streams.

This paper follows [49, 16] in adopting the following line-element for a general spherically symmetric spacetime, in polar coordinates $x^{\mu} \equiv \{t, r, \theta, \phi\}$:

$$ds^{2} = -\frac{dt^{2}}{\alpha^{2}} + \frac{1}{\beta_{r}^{2}} \left(dr - \beta_{t} \frac{dt}{\alpha} \right)^{2} + r^{2} (d\theta^{2} + \sin^{2}\theta \, d\phi^{2}) . \tag{5}$$

Here r is the circumferential radius, a gauge-invariant scalar, defined such that the proper circumference at radius r is $2\pi r$. As detailed in Appendix Appendix A, the line-element (5) encodes not only a metric, but a complete orthonormal tetrad $\gamma_m \equiv \{\gamma_t, \gamma_r, \gamma_\theta, \gamma_\phi\}$, that is, a locally inertial frame, at each point of the spacetime. The coefficients β_t and β_r in the line-element (5) constitute

the components of a tetrad-frame 4-vector, the radial 4-gradient $\,$

$$\beta_m \equiv \partial_m r \ , \tag{6}$$

where $\partial_m \equiv \gamma_m \cdot \partial \equiv e_m{}^{\mu} \partial/\partial x^{\mu}$ denotes the directed derivative along the γ_m tetrad axis (not to be confused with the coordinate derivative $\partial/\partial x^{\mu}$). Physically, the directed derivatives ∂_t and ∂_r are the proper time and radial derivatives measured by a person at rest in the tetrad frame. In particular, $\beta_t \equiv \partial_t r$ equals the proper rate of change of the circumferential radius r measured by a person at rest in the tetrad frame (in another notation, this might be written $dr/d\tau$, where τ is the proper time in the tetrad frame). The scalar length squared of β_m defines the interior, or Misner-Sharp [7], mass M(r), a gauge-invariant scalar, by

$$\frac{2M}{r} - 1 \equiv \beta^2 \equiv -\beta_m \beta^m = \beta_t^2 - \beta_r^2 \ . \tag{7}$$

For reference, Appendix Appendix A summarizes the various entities, such as the tetrad connections and Einstein tensor, derived from the line-element (5).

Spherically symmetric spacetimes are described by four independent Einstein equations. Two of the four serve to enforce conservation of energy-momentum, so if the equations governing the energy-momentum of the system are arranged to satisfy conservation of energy-momentum, as they should, then any two of the Einstein equations can be discarded as redundant. For the two remaining Einstein equations, it is most insightful to take the expressions (A.10c) and (A.10b) for the components G^{rr} and G^{tr} of the Einstein tensor, which yield the following Einstein equations for the time evolution of β_t and β_r :

$$D_t \beta_t = -\frac{M}{r^2} - 4\pi r p , \qquad (8a)$$

$$D_t \beta_r = 4\pi r f , \qquad (8b)$$

where D_m denotes the tetrad-frame covariant derivative, $f \equiv T^{tr}$ is the energy flux, and $p \equiv T^{rr}$ is the radial pressure measured in the tetrad frame. Equations (8) are valid in any (radially-moving) tetrad frame, and for any form of energy-momentum; the only requirement is that the spacetime be spherically symmetric.

The two Einstein equations (8) are at the heart of mass inflation. Equation (8a) relates the radial acceleration on the left hand side to the gravitational force on the right hand side. The left hand side of equation (8a), $D_t\beta_t$, is the proper acceleration of the circumferential radius r measured by an observer who is in free-fall and instantaneously at rest in the tetrad frame. The right hand side of equation (8a) is the gravitational force, which consists of two terms, the (apparently) Newtonian gravitational force $-M/r^2$, and an additional term $-4\pi rp$ proportional to the radial pressure p.

As will be seen below, it is the second, pressure term, in the gravitational force on the right hand side of equation (8a) that is the source of the fun, first initiating mass inflation, and then driving it exponentially.

Like the second half of a vaudeville act, the second Einstein equation (8b) also plays an indispensible role. The quantity $\beta_r \equiv \partial_r r$ on the left hand side is the proper radial gradient of the circumferential radius r measured by a person at rest in the tetrad frame. The sign of β_r determines which way an observer at rest in the tetrad frame thinks is "outwards," the direction of larger circumferential radius r. A positive β_r means that the observer thinks the outward direction points away from the black hole, while a negative β_r means that the observer thinks the outward direction points towards from the black hole. Outside the outer horizon β_r is necessarily positive, because β_m must be spacelike there. But inside the horizon β_r may be either positive or negative. A tetrad frame can be defined as "ingoing" if the proper radial gradient β_r is positive, and "outgoing" if β_r is negative. In the Reissner-Nordström geometry, ingoing geodesics have positive energy, and outgoing geodesics have negative energy. However, the present definition of ingoing or outgoing based on the sign of β_r is general – there is no need for a timelike Killing vector such as would be necessary to define the (conserved) energy of a geodesic.

Equation (8b) shows that the proper rate of change $D_t\beta_r$ in the radial gradient β_r measured by an observer who is in free-fall and instantaneously at rest in the tetrad frame is proportional to the radial energy flux f in that frame. But ingoing observers tend to see energy flux pointing away from the black hole, while outgoing observers tend to see energy flux pointing towards the black hole. Thus the change in β_r tends to be in the same direction as β_r , amplifying β_r whatever its sign.

3.1. Reissner-Nordström phase

Figure 1 illustrates how the two Einstein equations (8) produce the three phases of mass inflation inside a charged spherical black hole.

During the initial phase, illustrated in the top panel of Figure 1, the spacetime geometry is well-approximated by the vacuum (more correctly, electrovac) Reissner-Nordström geometry. During this phase the radial energy flux fis effectively zero, so β_r remains constant, according to equation (8b). The change in the infall velocity β_t , equation (8a), depends on the competition between the Newtonian gravitational force $-M/r^2$, which is always attractive (tending to make the infall velocity β_t more negative), and the gravitational force $-4\pi rp$ sourced by the radial pressure p. In the Reissner-Nordström geometry, the static electric field produces a negative radial pressure, or tension, $p = -Q^2/(8\pi r^4)$, which produces a gravitational repulsion $-4\pi rp = Q^2/(2r^3)$. At some point (depending on the charge-to-mass ratio Q/M) inside the outer horizon, the gravitational repulsion produced by the tension of the electric field exceeds the attraction produced by the interior mass M, so that the infall velocity β_t slows down. This regime, where the (negative) infall velocity β_t is slowing down (becoming less negative), while β_r remains constant, is illustrated in the top panel of Figure 1.

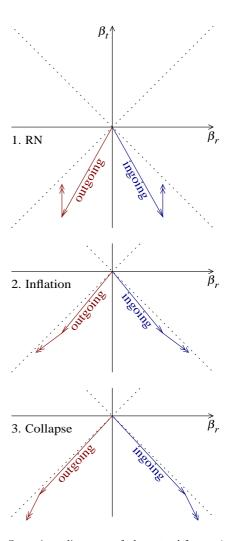


Figure 1: Spacetime diagrams of the tetrad-frame 4-vector β_m , equation (6), illustrating qualitatively the three successive phases of mass inflation: 1. (top) the Reissner-Nordström phase, where inflation ignites; 2. (middle) the inflationary phase itself; and 3. (bottom) the collapse phase, where inflation comes to an end. In each diagram, the arrowed lines illustrate two representative examples of the 4-vector $\{\beta_t, \beta_r\}$, one ingoing and one outgoing, while the double-arrowed lines illustrate the rate of change of these 4-vectors implied by Einstein's equations (8). Inside the horizon of a black hole, all locally inertial frames necessarily fall inward, so the radial velocity $\beta_t \equiv \partial_t r$ is always negative. A locally inertial frame is ingoing or outgoing depending on whether the proper radial gradient $\beta_r \equiv \partial_r r$ measured in that frame is positive or negative.

If the initial Reissner-Nordström phase were to continue, then the radial 4-gradient β_m would become lightlike. In the Reissner-Nordström geometry this does in fact happen, and where it happens defines the inner horizon. The problem with this is that the lightlike 4-vector β_m points in one direction for ingoing frames, and in the opposite direction for outgoing frames. If β_m becomes lightlike, then ingoing and outgoing frames are streaming through each other at the speed of light. This is the infinite blueshift at the inner horizon first pointed out by [1].

If there were no matter present, or if there were only one stream of matter, either ingoing or outgoing but not both, then β_m could indeed become lightlike. But if both ingoing and outgoing matter are present, even in the tiniest amount, then it is physically impossible for the ingoing and outgoing frames to stream through each other at the speed of light.

If both ingoing and outgoing streams are present, then as they race through each other ever faster, they generate a radial pressure p, and an energy flux f, which begin to take over as the main source on the right hand side of the Einstein equations (8). This is how mass inflation is ignited.

3.2. Inflationary phase

The infalling matter now enters the second, mass inflationary phase, illustrated in the middle panel of Figure 1.

During this phase, the gravitational force on the right hand side of the Einstein equation (8a) is dominated by the pressure p produced by the counter-streaming ingoing and outgoing matter. The mass M is completely sub-dominant during this phase (in this respect, the designation "mass inflation" is misleading, since although the mass inflates, it does not drive inflation). The counter-streaming pressure p is positive, and so accelerates the infall velocity β_t (makes it more negative). At the same time, the radial gradient β_r is being driven by the energy flux f, equation (8b). For typically low accretion rates, the streams are cold, in the sense that the streaming energy density greatly exceeds the thermal energy density, even if the accreted material is at relativistic temperatures. This follows from the fact that for mass inflation to begin, the gravitational force produced by the counter-streaming pressure p must become comparable to that produced by the mass M, which for streams of low proper density requires a hyperrelativistic streaming velocity. For a cold stream of proper density ρ moving at 4-velocity $u^m \equiv \{u^t, u^r, 0, 0\}$, the streaming energy flux would be $f \sim \rho u^t u^r$, while the streaming pressure would be $p \sim \rho(u^r)^2$. Thus their ratio $f/p \sim u^t/u^r$ is slightly greater than one. It follows that, as illustrated in the middle panel of Figure 1, the change in β_r slightly exceeds the change in β_t , which drives the 4vector β_m , already nearly lightlike, to be even more nearly lightlike. This is mass inflation.

Inflation feeds on itself. The radial pressure p and energy flux f generated by the counter-streaming ingoing and outgoing streams increase the gravitational force. But, as illustrated in the middle panel of Figure 1, the gravitational force acts in opposite directions for ingoing and outgoing streams, tending to accelerate the streams faster through each other. As [16] put it, the gravitational force is always inwards, meaning in the direction of smaller radius, but the inward direction is towards the black hole for ingoing streams, and away from the black hole for outgoing streams.

The feedback loop in which the streaming pressure and flux increase the gravitational force, which accelerates the streams faster through each other, which increases the streaming pressure and flux, is what drives mass inflation. Inflation produces an exponential growth in the streaming energy, and along with it the interior mass, and the Weyl curvature.

3.3. Collapse phase

It might seem that inflation is locked into an exponential growth from which there is no exit. But the Einstein equations (8) have one more trick up their sleave.

For the counter-streaming velocity to continue to increase requires that the change in β_r from equation (8b) continues to exceed the change in β_t from equation (8a). This remains true as long as the counter-streaming pressure p and energy flux f continue to dominate the source on the right hand side of the equations. But the mass term $-M/r^2$ also makes a contribution to the change in β_t , equation (8a). As will be seen in the examples of the next two sections, §§4 and 5, at least in the case of pressureless streams the mass term exponentiates slightly faster than the pressure term. At a certain point, the additional acceleration produced by the mass means that the combined gravitational force $M/r^2 + 4\pi rp$ exceeds $4\pi rf$. Once this happens, the 4-vector β_m , instead of being driven to becoming more lightlike, starts to become less lightlike. That is, the counter-streaming velocity starts to slow. At that point inflation ceases, and the streams quickly collapse to zero radius.

It is ironic that it is the increase of mass that brings mass inflation to an end. Not only does mass not drive mass inflation, but as soon as mass begins to contribute significantly to the gravitational force, it brings mass inflation to an end.

4. Two equal streams

The purpose of this section is to present the simplest possible quantitative example of how the counter-streaming instability described qualitatively in the previous section works. The model is that of two equal ingoing and outgoing streams of neutral, pressureless matter. As shown in §4.4, the approximation is equivalent to the stationary (homogeneous) approximation first considered by [46, 47, 33]. The assumed symmetry between ingoing and outgoing streams is not realistic, but has the virtue of simplicity. A more realistic but still idealized model with two unequal streams is solved in the next section, §5. Self-consistent models are presented in later sections.

For pedagogy, the details of the solution for two equal streams are left as a problem for the reader, Appendix Appendix B. This problem appeared on the final exam of the first author's graduate course on general relativity in Spring 2008. The problem includes sufficient hints that the reader should be able to solve it. In any case, elements of the solution are given below.

As seen in the previous section, §3, the key object is the radial 4-gradient β_m , equation (6). The radial 4-gradient contains two degrees of freedom, its time and

radial components β_t and β_r . It is convenient to recast these two degrees of freedom in terms of a magnitude $\beta \equiv |\beta_m|$ and the radial component $u \equiv u^r$ of a radial 4-velocity u^m

$$\beta_m \equiv \{\beta_t, \beta_r, 0, 0\} \equiv -\beta \{\sqrt{1 + u^2}, u, 0, 0\}$$
 (9)

The magnitude β , which is positive, is related to the interior mass M by $\beta^2 = 2M/r - 1$, equation (7). The 4-velocity $u^m \equiv \{\sqrt{1+u^2}, u, 0, 0\}$ is the 4-velocity of the stream relative to the no-going frame at the boundary between ingoing and outgoing, where $\beta_r = 0$. The sign of $u \equiv u^r$ is negative for ingoing, positive for outgoing.

The central equation that emerges from the analysis in Appendix Appendix B is [the following equation repeats eq. (B.9)]

$$\frac{d\ln\beta}{d\ln u} = \frac{-\lambda + \beta^2 + \mu u^2}{\lambda - \beta^2 + \mu + \mu u^2} \ . \tag{10}$$

The dimensionless parameters λ and μ in equation (10) are well-approximated as constant during mass inflation. The dimensionless parameter λ is

$$\lambda \equiv Q^2/r^2 - 1 \ , \tag{11}$$

where Q is the interior charge of the black hole and r is the radius. It is a feature of inflation that during it the radius r hardly changes, a fact confirmed below, equation (19). The radius may be approximated by the radius of the inner horizon $r \approx r_- = M - \sqrt{M^2 - Q^2}$ of the parent Reissner-Nordström black hole. The parameter λ is typically a number of order unity; for example, if Q/M = 0.8, then $\lambda = 3$. The dimensionless parameter μ in equation (10) is

$$\mu \equiv 16\pi r^2 \rho \ , \tag{12}$$

proportional to the product of the radius r squared and the proper mass-energy density ρ of either of the ingoing or outgoing streams. Perhaps surprisingly, the proper density ρ of either stream in its own frame remains almost constant during inflation. What exponentiates during inflation is the counter-streaming velocity, and along with it the center-of-mass energy density; by comparison the energy density of each stream changes little, because its volume changes little. The fact that a volume element remains little distorted during inflation even though the tidal force, as measured by the Weyl curvature scalar, exponentiates to huge values was first pointed out by [8]. The physical reason for the small tidal distortion despite the huge tidal force is that the proper time over which the force operates is tiny. The parameter μ is proportional to the accretion rate of the black hole, and for simplicity μ is referred to loosely in this paper as the "accretion rate." As seen in §2, astronomical accretion rates are typically small (tiny), so μ is small (tiny).

Equation (10) is a one-dimensional ordinary differential equation, whose solution defines curves in the β -u plane. The behavior depends on the relative magnitudes of three terms, λ , μu^2 , and β^2 (a fourth term μ is never important)

Table 1:	Table 1: Phases of evolution.					
Phase	Gravity	Dominant term				
Reissner-Nordström	charge	λ				
Inflation	streaming	$\frac{\mu u^2}{\beta^2}$				
Collapse	mass	eta^2				

that appear in the numerator and denominator on the right hand side of equation (10). The three phases of evolution described in §3 occur as each of the three terms dominates, Table 1. As listed in the middle column of Table 1, physically, the dominance of each term expresses the dominance of three sources of the gravitational force on the right hand side of the Einstein equations (8): λ dominates if the negative pressure of the electric field dominates; μu^2 dominates if the counter-streaming pressure and flux dominate; and β^2 dominates if the interior mass M dominates. The three phases are considered in the next three subsections.

4.1. Reissner-Nordström phase

Because the accretion rate μ is small, initially the streaming μu^2 term (and the μ term) in equation (10) can be ignored. During this initial, Reissner-Nordström, phase, equation (10) simplifies to

$$\frac{d\ln\beta}{d\ln u} = \frac{-\lambda + \beta^2}{\lambda - \beta^2} = -1 \ . \tag{13}$$

The initial values of β and u are set by the boundary conditions of accretion, and are generically of order unity; their precise initial values are not important to the argument. The solution of equation (13) is

$$\beta = \frac{C}{u} \tag{14}$$

where C is a constant of order unity, set by the boundary conditions. This Reissner-Nordström phase of evolution is labeled "RN" in the β -u diagram of Figure 2.

In the Reissner-Nordström geometry, β would decrease to zero at the inner horizon, while the velocity u would diverge, in accordance with equation (14). This reflects the tendency of the 4-vector β_m to become lightlike at the inner horizon, as described in §3 and illustrated in the top panel of Figure 1.

As the velocity u becomes larger on the approach to the inner horizon, the term μu^2 in equation (10), which is proportional to the streaming pressure in the no-going (= center-of-mass, here) frame, eventually starts to become appreciable, however tiny the accretion rate μ may be initially. The Reissner-Nordström phase ends when $\mu u^2 \approx \lambda$, which corresponds to the streaming pressure and flux taking over as the dominant source of gravity on the right hand side of the Einstein equations (8).

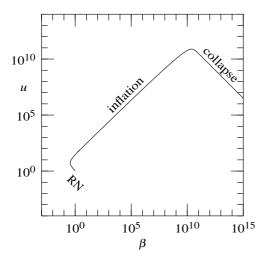


Figure 2: The variation of β and u predicted by the simple model of two equal, pressureless, ingoing and outgoing streams. The parameters are $\lambda=3$ and $\mu=0.1$, and β and u are both initially 1.

4.2. Inflationary phase

During the Reissner-Nordström phase, β is driven to a small value, while the velocity u increases to the point where the streaming pressure begins to take over. Since the β^2 terms in equation (10) are now small, the equation may be approximated by

$$\frac{d\ln\beta}{d\ln u} = \frac{-\lambda + \mu u^2}{\lambda + \mu u^2} \ . \tag{15}$$

The solution of equation (15) that initially matches the Reissner-Nordström solution (14) is

$$\beta = \frac{C(\lambda + \mu u^2)}{\lambda u} \ . \tag{16}$$

Equation (15) shows that β reaches a minimum at $u^2 = \lambda/\mu$, where, according to the solution (16),

$$\beta = 2|C|\sqrt{\mu/\lambda} \ . \tag{17}$$

The solution then enters the inflationary phase, where β increases in proportion to u

$$\beta = \frac{C\mu u}{\lambda} \quad \text{for } u^2 \gg \lambda/\mu \ .$$
 (18)

This phase is labeled "inflation" in the β -u diagram of Figure 2.

That something dramatic is happening can be seen from the equations (B.7) relating the change in β and u to the change in the radius r. During the inflationary phase where the μu^2 term dominates, the inflationary growth rate from equations (B.7) is

$$\frac{d\ln\beta}{d\ln r} = \frac{d\ln u}{d\ln r} = -\frac{\lambda^2}{2C^2\mu} \ . \tag{19}$$

Since μ is small (tiny), these rates are large (huge). That is, β and u increase dramatically while the radius r decreases only a small amount.

Equation (19) shows that the smaller the accretion rate μ , the larger the inflationary growth rate. This counterintuitive feature is confirmed in the self-consistent models described in §§6 and 7.

4.3. Collapse phase

During the inflationary phase the streaming term μu^2 in equation (10) is driven to a huge value, dwarfing the λ term. But β has also been increasing during inflation, and the β^2 mass term in equation (10) begins to make its presence felt. With the μu^2 and β^2 terms included but the λ terms dropped, equation (10) is approximately

$$\frac{d\ln\beta}{d\ln u} = \frac{\beta^2 + \mu u^2}{-\beta^2 + \mu u^2} \ . \tag{20}$$

The right hand side of equation (20) is slightly greater than 1, which shows that β grows slightly faster than u. Eventually, the β^2 term grows to the point that it equals μu^2 . At this point the denominator of the right hand side of equation (20) is zero. The velocity u then begins to decrease, while β continues to increase. This signals the end of mass inflation.

Equation (20) has an exact solution given by the implicit equation

$$\beta u = \frac{\lambda^2}{C\mu} \exp\left(\frac{\lambda^2}{2C^2\mu}\right) \exp\left(-\frac{\mu u^2}{2\beta^2}\right) , \qquad (21)$$

in which the constant integration factor $\lambda^2/(C\mu)e^{\lambda^2/(2C^2\mu)}$ comes from matching to the inflationary solution (18) at $\beta^2 = \lambda$, where equation (20) takes over from equation (15). Equation (20) shows that the velocity u reaches a maximum when $\beta^2 = \mu u^2$, at which point equation (21) shows that

$$u = \frac{\lambda}{C^{1/2}\mu^{3/4}} \exp\left(\frac{\lambda^2}{4C^2\mu} - \frac{1}{4}\right)$$
 (22)

Since the accretion rate μ is small, the maximum value of the velocity u is exponentially vast, the exponential of a large number, $u \sim e^{1/\mu}$. In realistic situations, the curvature and center-of-mass energy are likely to exceed the Planck scale before this vast value is attained, and quantum gravity will presumably intervene.

However, if the accretion rate μ is large enough, as may happen during the first blush of gravitational collapse of a black hole, or during a black hole merger, then the maximum value (22) may be attained before quantum gravity becomes important. It was argued in §4.2 that the radius r decreases only slightly during mass inflation. However, the number of e-folds that elapse in attaining the peak velocity (22) is large enough that the radius drops appreciably. Specifically, in reaching the maximum velocity (22) the radius r decreases by approximately

$$\Delta \ln r \approx -\frac{2C^2\mu}{\lambda^2} \Delta \ln u \approx -\frac{1}{2}$$
, (23)

or a factor of $e^{-1/2} \approx 0.6$.

After the velocity u peaks out, the matter collapses precipitously to zero radius. After the peak, equation (21) simplifies to

$$\beta u = \frac{\lambda^2}{C\mu} \exp\left(\frac{\lambda^2}{2C^2\mu}\right) , \qquad (24)$$

which is just a constant. This phase is labeled "collapse" in the β -u diagram of Figure 2. During the collapse phase, the β^2 mass term dominates, and it follows from equation (B.7a) that β varies with radius r as

$$\frac{d\ln\beta}{d\ln r} \approx -\frac{1}{2} \ . \tag{25}$$

This shows that the radius r is no longer stuck at its inflationary value. The proper radial infall velocity $\beta_t \approx -\beta u$ is exponentially vast, and the streams of matter plunge to zero radius in an instant. Since the interior mass M is related to β by $2M/r - 1 = \beta^2$, and β is exponentially vast, equation (25) shows that

$$\frac{d\ln M}{d\ln r} = 0. (26)$$

In other words, the interior mass M stops increasing. The value of M attained as the radius drops to zero is the exponentially huge value

$$M \approx \frac{\lambda r_{-}}{2} \exp\left(\frac{\lambda^2}{2C^2\mu}\right) ,$$
 (27)

where r_{-} , the radius of the inner horizon of the original parent Reissner-Nordström black hole, is the approximate value of the radius during inflation.

4.4. Stationary approximation

It might seem that in the limit of small accretion rates it would be reasonable to assume the stationary approximation

$$\frac{\partial}{\partial t} \equiv 0 \;, \tag{28}$$

since as seen from outside the black hole hardly changes as time goes by. However, as will now be shown, the stationary approximation (28) can be applied consistently to mass inflation only in the (unrealistic) case of symmetrically equal ingoing and outgoing streams, which is the case considered in this section. The approximation is termed the homogeneous approximation by [46, 47, 33] because the Killing vector associated with time translation symmetry is spacelike inside the black hole. We follow [48, p. 203 in referring to the approximation as stationary, since it is just a single global symmetry of the spacetime. The conclusions of this section are consistent with those of [46, 47, 33, 15], who emphasize that the stationary (homogeneous) approximation has the virtue of simplicity, and captures the general behavior of mass inflation, but does not predict accurately the behavior of more realistic

models, even in the limit of vanishingly small accretion rates

The implications of the stationary approximation (28) can be drawn from the following general identity, valid in arbitrary spherically symmetric spacetimes:

$$\beta_t \beta_r \left(G_{tt} + G_{rr} \right) - \left(\beta_r^2 + \beta_t^2 \right) G_{tr} = -\frac{2\alpha \beta_r}{r^2} \frac{\partial M}{\partial t} \ . \tag{29}$$

In the stationary approximation (28), the right hand side of equation (29) vanishes, and equation (29) then implies that in the center-of-mass frame, where $G_{tr}=0$, one of the following three possibilities applies:

either
$$\beta_t = 0$$
,
or $\beta_r = 0$,
or $\rho + p = 0$, (30)

where ρ and p denote the proper center-of-mass density and radial pressure. Two of the three possibilities (30), namely $\beta_t = 0$ or $\rho + p = 0$, are incompatible with mass inflation. In the superluminally infalling inflationary zone, β_m is timelike, $\beta_t^2 > \beta_r^2$, and β_t is strictly negative; indeed, $\beta_t^2 - \beta_r^2 = 2M/r - 1$ exponentiates to huge values during inflation, so β_t is hugely negative. Similarly, the proper center-of-mass density and radial pressure exponentiate to huge values during inflation, so $\rho + p$ is hugely positive, not zero

This leaves the third possibility, that $\beta_r = 0$ in the center-of-mass frame (note that $\alpha\beta_r$ remains finite when $\beta_r = 0$). The possibility corresponds to the case of symmetrically equal ingoing and outgoing streams, where by symmetry the center-of-mass frame is the no-going frame. $\beta_r = 0$, at the boundary between ingoing and outgoing. As [15] put it, the stationary (homogeneous) approximation applied to the case of a massless scalar field implies that "the scalar field can be represented as a sum of two equal fluxes moving in opposite directions along the (spacelike) t axis." [15] also apply the homogeneous approximation to the case of single perfect fluids with either pressureless (p=0) or relativistic $(p/\rho=1/3)$ equations of state. However, these single-fluid cases are irredeemably unrealistic, since they suppress the inflation that would occur if even the tiniest admixtures of ingoing and outgoing parts were admitted.

The stationary approximation (28) correctly reproduces the qualitative behavior of mass inflation, but does not capture accurately what happens in the more realistic case of unequal streams, §5. If the stationary approximation (28) were true, then geodesics would be characterized by a conserved energy (per unit mass) E, given by the covariant time component v_t of the coordinate-frame 4-velocity v^{μ} (the coordinate-frame 4-velocity v^{μ} is written with a Greek upsilon to avoid any possible confusion with the tetradframe 4-velocity u^m , written with a Latin u). The ratio E_b/E_a of conserved energies of freely-falling streams b and a, expressed in the tetrad-frame of freely-falling stream a,

is

$$\frac{E_b}{E_a} = \frac{v_{b,t}}{v_{a,t}} = \frac{e^m_t \eta_{mn} u_{ba}^n}{e^t_t} = u_{ba}^t + \frac{\beta_{a,t}}{\beta_{a,r}} u_{ba}^r = \frac{u_b}{u_a} \ . \tag{31}$$

In the situation considered in §5 of two unequal streams accreting at constant rates, the ratio E_b/E_a of energies should be constant, and then equation (31) would imply that u_b/u_a is constant. But in fact the inflationary solution shows that u_b/u_a is not constant. Rather it varies from $u_b/u_a = C_b/C_a$ in the Reissner-Nordström phase, equation (36), to $u_b/u_a = C_a\mu_a/(C_b\mu_b)$ in the inflationary phase, equation (41), to

$$\frac{u_b}{u_a} \approx \frac{C_a \mu_a}{C_b \mu_b} \exp\left[\frac{\lambda^2 (C_b^2 \mu_b - C_a^2 \mu_a)}{2C_a^2 \mu_a C_b^2 \mu_b}\right]$$
(32)

in the collapse phase, equation (44) in the limit of small accretion rates and late times, $u_a \ll \beta$.

5. Two unequal streams

The situation of symmetrically equal ingoing and outgoing streams considered in the previous section, §4, is straightforward to solve. However, the situation is not realistic, since in reality the mix of ingoing and outgoing streams depends on boundary conditions outside the outer horizon that are unlikely to produce equal streams.

This section considers the more realistic situation of two unequal streams. The case remains analytically solvable provided that, as in $\S 4$, the streams are idealized as neutral and pressureless, and certain slowly-varying parameters (λ and μ) are again approximated as constants for each stream. The analytic solution for unequal streams can be compared to results from self-consistent models of accreting black holes, and it will be seen that the analytic solution captures accurately what happens in the self-consistent models.

For two unequal streams, equation (10) generalizes to the two equations

$$\frac{d\ln\beta}{d\ln u_a} = \frac{-\lambda + \beta^2 + \mu_b u_b^2}{\lambda - \beta^2 + \mu_b u_t^2},\tag{33}$$

in which a represents either of the ingoing or outgoing streams, and b represents the other stream. Equation (33) is the ratio of equations (C.7a) and (C.7a) derived in Appendix Appendix C. The accretion rate μ_b of stream b in equation (33) is given by equation (12), but subscripted,

$$\mu_b \equiv 16\pi r^2 \rho_b \ . \tag{34}$$

Being a gauge-invariant scalar, β in equation (33) is the same for both streams.

As in the case of equal streams considered in §4, the infalling matter goes through three phases of evolution, Table 1, which are considered in turn in the next three subsections.

5.1. Reissner-Nordström phase

Realistically, the accretion rates μ_a of both ingoing and outgoing streams are likely to be small (even if one is much larger than the other), so the $\mu_b u_b^2$ terms on the right hand side of equation (33) can be ignored. This is the initial Reissner-Nordström phase, and during it equation (33) for each stream is well-approximated by

$$\frac{d\ln\beta}{d\ln u_a} = \frac{-\lambda + \beta^2}{\lambda - \beta^2} = -1. \tag{35}$$

Equation (35) solves to

$$\beta = \frac{C_a}{u_a} \tag{36}$$

for each stream, where C_a is a constant, which will generally be different for each stream. Note that C_a has the same sign as u_a , which is negative ingoing, positive outgoing.

5.2. Inflationary phase

As in the case of equal streams, β is driven to a small value during the Reissner-Nordström phase, while the velocities u_a of both streams increase, equation (36). Eventually the $\mu_b u_b^2$ streaming terms on the right hand side of equation (33) become important, even though the accretion rate μ_b may be tiny. Since the β^2 mass terms in equation (33) are by that time small, equation (33) becomes

$$\frac{d\ln\beta}{d\ln u_a} = \frac{-\lambda + \mu_b u_b^2}{\lambda + \mu_b u_b^2} \tag{37}$$

where as before a represents either of the two streams, while b represents the other. Equation (37) is a pair of coupled ordinary differential equations. The solution matching the Reissner-Nordström initial conditions (36) is

$$\beta = \frac{|C_a|(\lambda + \mu_a u_a^2) + \sqrt{\left[C_a(\lambda - \mu_a u_a^2)\right]^2 + \lambda \mu_b (2C_b u_a)^2}}{2\lambda |u_a|}$$
(38)

for either stream. Equation (37) shows that β goes through a minimum when $\mu_b u_b^2 = \lambda$, at which point β is, according to the solution (38),

$$\beta = \frac{|C_a|\sqrt{\mu_a} + |C_b|\sqrt{\mu_b}}{\sqrt{\lambda}} \,\,\,\,(39)$$

which may be compared to the equal stream result (17). Given the solution (38), integration of equations (C.7) yields the radius r_a of each stream:

$$r_a \propto |u_a u_b|^{-C_b^2 \mu_b / \lambda^2} e^{C_b \beta / (\lambda u_b)} , \qquad (40)$$

where the constant of proportionality may be set, for example, by the value of r_a where β goes through its minimum. Note that the radii r_a are (slightly) different for each stream, since each follows a different trajectory into the black hole. If u_a and u_b are expressed in terms of β

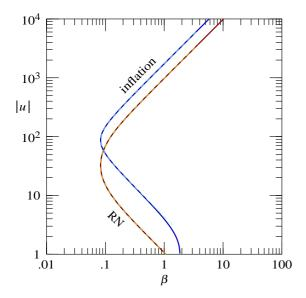


Figure 3: Absolute values |u| of velocities of outgoing baryonic (light blue) and ingoing dark matter (dark brown) streams as a function of β in a self-similar solution with charged, almost pressureless baryons and neutral, pressureless dark matter. The superposed dashed lines are the analytic approximation given by equation (38). The parameters of the model and of the fit are listed in Table 2.

through equations (38), then equation (40) gives the radius r_a of stream a as a function of β along its worldline.

The solution then enters the inflationary phase, where β and the velocities u_a and u_b increase in proportion to each other

$$\beta = \frac{C_a \mu_a u_a}{\lambda} \ . \tag{41}$$

The inflationary growth rate of each stream is, from equations (C.7),

$$\frac{d\ln\beta}{d\ln r_a} = \frac{d\ln u_a}{d\ln r_a} = -\frac{\lambda^2}{2C_b^2\mu_b} , \qquad (42)$$

where as above a represents either of the two streams, and b the other.

Figure 3 compares the analytic solution (38) to a selfconsistent self-similar solution of the kind described by [16] and explored further in §6. For the model shown, the boundary conditions at the outer sonic point are: black hole charge-to-mass $Q_{\bullet}/M_{\bullet} = 0.8$, mass accretion rate $\dot{M}_{\bullet} = 0.01$, baryonic equation of state $w \equiv p_b/\rho_b = 10^{-6}$, and proper dark-matter-to-baryon density $\rho_d/\rho_b = 0.001$, as listed in Table 2. The model does not satisfy all the conditions of the analytic solution: the baryons are charged not neutral, and they are not quite pressureless. The baryons are charged for two reasons. First, in the selfsimilar solutions the charge of the black hole is created selfconsistently by accretion, so at least one stream must be charged. Second, mass inflation requires the simultaneous presence of ingoing and outgoing streams. If both streams are accreted from outside the black hole, then one of the streams must be charged in order that, repelled by the

charge of the black hole, the stream becomes outgoing inside the outer horizon. The baryons are not quite pressureless, having equation of state $w=10^{-6}$. The reason for this is that the boundary conditions of the model are set at a sonic point outside the black hole where the infalling baryons accelerate from subsonic to supersonic. For pressureless baryons, w=0, the sonic point is at infinity. Giving w a small but finite value brings the sonic point to a large but finite radius.

Figure 3 shows that, despite the fact that the model does not fulfill all the assumptions of the analytic solution, the fit is nevertheless very good (within the width of the line) just before and during inflation. Well before inflation, the baryons depart from the fit because they are charged, and therefore do not follow a geodesic. The parameters of the fit are given in Table 2. The parameters C_a of the analytic solution (38), namely C_b for the outgoing baryons and C_d for the ingoing dark matter, are fits to the Reissner-Nordström phase, equation (36), entering inflation. The values of the remaining parameters λ , μ_b , and μ_d of the analytic solution (38) are given by equations (11) and (34), measured from the model at the onset of inflation, where β goes through its minimum. The parameters λ , μ_b , and μ_d are perhaps not what might have been naively expected given the boundary conditions at the sonic point; a discussion of why they do in fact make sense is relegated to Appendix Appendix D.

5.3. Collapse phase

During inflation, the streaming terms $\mu_b u_b^2$ on the right hand side of equation (33) become huge, dwarfing the λ terms. But inflation also drives β to large values, eventually to the point where the β^2 mass terms on the right hand side of equation (33) can no longer be neglected compared to the $\mu_b u_b^2$ streaming terms. With the $\mu_b u_b^2$ and β^2 terms included, equation (33) becomes

$$\frac{d\ln\beta}{d\ln u_a} = \frac{\beta^2 + \mu_b u_b^2}{-\beta^2 + \mu_b u_b^2} \ . \tag{43}$$

Equations (43) constitute a pair of coupled ordinary differential equations, and they have an exact solution given by the implicit equations

$$\beta u_a = \frac{\lambda^2}{C_a \mu_a} \left[\frac{q_b + \mu_a u_a^2 / \beta^2}{q_b + \lambda^2 / (C_a^2 \mu_a)} \right]^{q_a / 2} , \qquad (44)$$

where q_a are constants

$$q_a \equiv \frac{\lambda^2 + C_a^2 \mu_a}{C_a^2 \mu_a - C_b^2 \mu_b} , \qquad (45)$$

and as before a represents either stream, and b the other. Note that $q_a + q_b = 1$, and that one of q_a or q_b is < 0 and the other is > 1. For small accretion rates μ_a and μ_b , the constants q_a and q_b are large and of opposite sign, so that the power law on the right hand side of equation (44) approximates an exponential. The overall factor

Table 2: Model and fit parameters.

— Model parameters —			———— Fit parameters ————						
Model	Q_{\bullet}/M_{\bullet}	\dot{M}_{ullet}	w	$ ho_d/ ho_b$	C_b	C_d	λ	μ_b	μ_d
Fig. 3	0.8	0.01	10^{-6}	0.001	4.35	-1.06	14.6	1.93×10^{-3}	1.39×10^{-2}
Fig. 5	0.8	0.01	0.32	10^{-6}	0.133	-1.05	3.18	1.51	1.11×10^{-7}
Figs. 6, 7	0.8	0.00316	0.32	0.1	0.38	-1.02	3.07	7.37×10^{-2}	2.80×10^{-3}
Figs. 4, 6, 7	0.8	0.01	0.32	0.1	0.394	-1.05	3.25	0.238	8.88×10^{-3}
Figs. 6, 7	0.8	0.0316	0.32	0.1	0.431	-1.18	4.08	0.767	2.86×10^{-2}
Fig. 8	0.8	0.01	various	0	_	_	_	_	_
Fig. 9	0.8	various	1	0	_	_	_	_	_

in equation (44) comes from matching to the inflationary solution (41) at $\beta^2 = \lambda$, where equation (43) takes over from equation (37). Integration of equations (C.7) yields the radius r_a of each stream:

$$r_a \propto |u_a|/\beta$$
 , (46)

where the constant of proportionality may be obtained by matching to equation (40) with the inflationary solution (41) at $\beta^2 = \lambda$.

Equation (43) shows that the velocity u_a reaches a maximum when $\beta^2 = \mu_b u_b^2$, at which point equation (44) shows that

$$u_a = \frac{\lambda x_a^{1/4}}{C_a^{1/2} \mu_a^{3/4}} \left[\frac{q_b + x_a}{q_b + \lambda^2 / (C_a^2 \mu_a)} \right]^{q_a/4} , \qquad (47)$$

where $x_a \equiv -q_b/(1+q_a)$ is the value of $\mu_a u_a^2/\beta^2$ at the peak of u_a .

After the velocity peaks, the matter collapses rapidly to zero radius. The interior mass, equation (7), is $M=\frac{1}{2}\beta^2r_a$ to a good approximation, which according to equation (46) is proportional to βu_a , which from equation (44) tends to a constant at zero radius. In the typical case of small μ_a and μ_b , the value of the interior mass M attained at zero radius is

$$M \approx \frac{\lambda r_{-}}{2} \exp\left[\frac{\lambda^{2} \ln(C_{a}^{2} \mu_{a} / C_{b}^{2} \mu_{b})}{2(C_{a}^{2} \mu_{a} - C_{b}^{2} \mu_{b})}\right] ,$$
 (48)

which generalizes the equal stream result (27).

Figure 4 compares the analytic solutions (38) and (44), valid respectively during the RN+inflation and inflation+ collapse phases, to a self-consistent self-similar model whose parameters are listed in Table 2. Reaching the collapse phase in a model requires a large accretion rate μ , otherwise the peak velocity $u \sim e^{1/\mu}$ and related quantities overflow numerically. A large accretion rate is more easily accomplished in models where the baryons have pressure, since then the sonic point is closer to the horizon. To achieve the desired large accretion rate, the model shown in Figure 4 has an almost relativistic baryonic equation of state w=0.32 (a value of w slightly less than 1/3 allows for an expected modest increase in the number of relativistic particles species as temperature increases), and

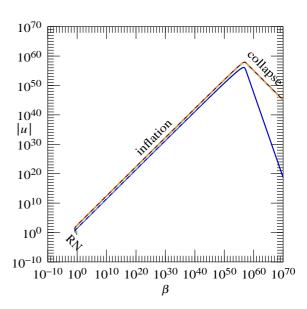


Figure 4: Similar to Figure 3, illustrating all three phases of evolution in a self-similar solution similar to that in Figure 3, but in which the baryons, instead of being almost pressureless, have a relativistic equation of state $w \equiv p_b/\rho_b = 0.32$. The superposed dashed lines are the analytic approximation (38) for the Reissner-Nordström+inflation phases, and the analytic approximation (44) for the inflationary+collapse phases.

a large dark-matter-to-baryon density $\rho_d/\rho_b=0.1$ at the sonic point.

Figure 4 shows that the approximate solutions provide a good fit to the behavior of the neutral, pressureless dark matter, and a satisfactory fit to the charged, relativistic baryons from just before inflation up to the end of inflation. As previously remarked for the model of Figure 3, the fit to the baryons fails well before inflation because the baryons are charged, and therefore do not follow geodesics. Figure 4 also shows that the fit to the baryons fails as soon as the collapse phase begins, a fact that can be attributed to the pressure of the baryons, since at this point the Lorentz force on the baryons is completely subdominant. The parameters of the fit are listed in Table 2.

The failure in Figure 4 of the fit to baryons in the collapse phase is not terribly important. What is important is that the analytic approximation (44) captures reliably the

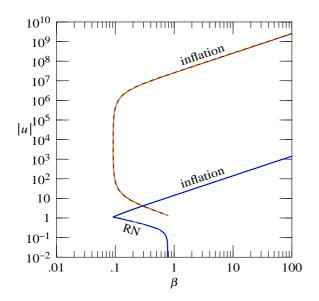


Figure 5: Similar to Figure 3, illustrating a self-similar solution in which one stream, the ingoing dark matter stream (upper dark brown line), is much smaller than the other, the outgoing baryonic stream (lower light blue line). The superposed dashed lines are the analytic approximation (38).

behavior during inflation, and it predicts approximately correctly when inflation comes to an end, equation (47). Once collapse begins, the ingoing and outgoing streams collapse to zero radius in a tiny instant. Collapse to zero radius is subject to the non-radial Belinski-Khalatnikov-Lifshitz instabilities [53, 54, 55, 56]. Such instabilities, which are artificially suppressed as long as spherical symmetry is assumed, and are not explored in this paper.

5.4. Very unequal streams

What happens if one of the two streams is very much smaller than the other?

Figure 5 illustrates a self-consistent self-similar model in which the dark-matter-to-baryon density has been set to a low value $\rho_d/\rho_b=10^{-6}$ at the sonic point. Figure 5 shows that the smaller dark matter stream undergoes preinflationary acceleration that brings its velocity u_d up to the point that $C_d\mu_du_d\approx C_b\mu_bu_b$, in accordance with equation (41), whereupon inflation ensues. The parameters of the model, and of the fit to it, are listed in Table 2.

According to equation (48), the maximum interior mass attained is of the order of

$$M \sim e^{1/\mu_a} \tag{49}$$

where μ_a is the *larger* of the two accretion rates.

6. Baryon + dark matter models

The self-consistent models referred to in previous sections are the general relativistic, self-similar, accreting, spherical, charged black hole solutions described by [49,

16], to which the reader is referred for more detail. In these models the black hole accretes two fluids: charged "baryons" with equation of state $p_b/\rho_b=w$; and neutral pressureless "dark matter." The baryons, being repelled by the charge of the black hole produced self-consistently from the accreted baryonic charge, become outgoing inside the horizon. The dark matter, being neutral, remains ingoing. Relativistic counter-streaming between the baryons and the dark matter produces mass inflation.

The boundary conditions of the self-similar solutions are set outside the outer horizon, at a sonic point where the infalling baryonic plasma accelerates from subsonic to supersonic. Setting boundary conditions outside the horizon is natural, since information can propagate only inwards inside a black hole. The sonic point is assumed to be regular, meaning that the acceleration through the sonic point is finite and differentiable, which sets two boundary conditions. The accretion in real black holes is likely to be more complicated, but this assumption is the simplest physically reasonable one.

Given the assumption of a regular sonic point, the self-similar solutions are characterized by four dimensionless free parameters: (1) the charge-to-mass ratio Q_{\bullet}/M_{\bullet} of the black hole; (2) the mass accretion rate \dot{M}_{\bullet} ; (3) the equation of state w of the baryons; and (4) the dark-matter-to-baryon ratio ρ_d/ρ_b . Being self-similar, the solutions scale with black hole mass M_{\bullet} , which increases linearly with time. [49, 16] also consider models where the baryons have a finite conductivity, and the dark matter has a finite interaction cross-section with the baryons, but the present paper assumes that such dissipative processes are not present.

[49, 16] use a parameter η_s in place of the dimensionless mass accretion rate \dot{M}_{\bullet} ; the relation between the two is exhibited in Appendix Appendix E.

6.1. Dependence on accretion rate

An important and surprising prediction of the analytic models of §§4 and 5 is that the smaller the accretion rate, the larger the inflationary growth rate. Specifically, the inflationary growth rate $d \ln \beta/d \ln r_a$ [recall that the interior mass M is related to β by eq. (7)] of stream a is inversely proportional to the "accretion rate" μ_b of the stream b, equation (42), where a is either of the ingoing or outgoing streams, and b is the other stream. This is a ferocious kind of instability, where the tiniest effect provokes the most violent reaction.

Figure 6 shows the interior mass M as a function of radius for self-similar models with three different mass accretion rates, $\dot{M}_{\bullet}=0.003,\,0.01,\,\mathrm{and}\,0.03,\,\mathrm{demonstrating}$ that indeed the smaller the accretion rate, the faster the interior mass inflates. The model with $\dot{M}_{\bullet}=0.01$ is the same as that illustrated in Figure 4. The parameters of the models are listed in Table 2.

Superposed on each model in Figure 6 is the analytic prediction from equation (40) for the Reissner-Nordström+inflation

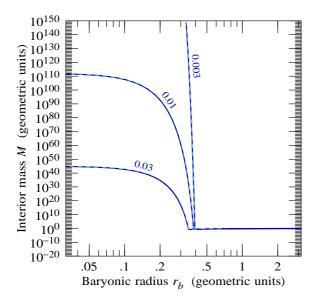


Figure 6: Interior mass M, equation (7), as a function of baryonic radius r_b for models with dark-matter-to-baryon ratio $\rho_d/\rho_b=0.1$ at the sonic point, and three different accretion rates, $M_{\bullet}=0.003$, 0.01, 0.03. The smaller the accretion rate, the faster the interior mass M inflates. The superposed dashed lines are the analytic approximation (40) for the Reissner-Nordström+inflation phases, and the analytic approximation (46) for the inflationary+collapse phases. If the interior mass were plotted against the dark matter radius r_d instead of the baryonic radius r_b , then the lines would be different, though similar. The parameters of the models and of the fits are listed in Table 2.

phase, and from equation (46) for the inflation+collapse phase. The good fits confirm that the approximate analytic models developed in §§4 and 5 are a reliable guide to inflationary behavior, even though the models do not satisfy all the assumptions of the analytic approximations: the baryons are charged, not neutral, and the equation of state of the baryons is relativistic, not pressureless.

6.2. The streams remain cold

Figure 7 plots the energy density and Weyl curvature for the same set of three models as Figure 6. Figure 7 shows that the Weyl curvature scalar C and the center-of-mass energy density ρ inflate like the interior mass M.

Figure 7 also shows the individual proper densities ρ_b of baryons, ρ_d of dark matter, and ρ_e of electromagnetic energy for the model with $\dot{M}_{\bullet}=0.01$ (only this case is shown, to avoid confusion). The individual densities remain modest in spite of the fact that the center-of-mass energy density is inflating exponentially. This shows that almost all of the center-of-mass energy density is in the streaming energy. As in a particle accelerator, the streams remain cold as they are accelerated through each other.

The fact that the proper densities of individual streams remain modest during inflation is consistent with the conclusion of [8] that volume elements remain only mildly distorted during inflation, even though the Weyl curvature exponentiates hugely. The physical reason for the mild

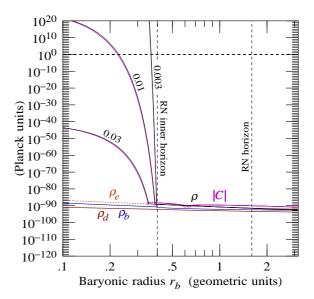


Figure 7: Center-of-mass energy density ρ (thin black lines) and Weyl curvature scalar |C| (purple lines almost coincident with the thin black lines) for the models shown in Figure 6, labeled with their mass accretion rates $\dot{M}_{\bullet}=0.003,\ 0.01,\ 0.03$. The center-of-mass energy density and Weyl curvature inflate like the interior mass M. Also shown are the individual proper densities ρ_b of baryons, ρ_d of dark matter, and ρ_e of electromagnetic energy for the model with $\dot{M}_{\bullet}=0.01$ (to avoid confusion, only this case is plotted; the other models are similar). During inflation, almost all the center-of-mass energy ρ is in the streaming energy: the proper densities of individual components remain small. Dashed vertical lines mark where the outer and inner horizons would be in the Reissner-Nordström geometry with the same charge-to-mass $Q_{\bullet}/M_{\bullet}=0.8$; mass inflation destroys the inner horizon. The density scale is in Planck units for a black hole of mass $M_{\bullet}=4\times 10^6\ {\rm M}_{\odot}$.

distortion is that only a tiny proper time goes by during inflation, as discussed in §8 below. Although the tidal force becomes exponentially huge, it does not have enough time to do damage.

7. Single fluid models

So far, all the models considered in this paper have involved two separate fluids that stream through each other. However, the great majority of studies of mass inflation inside spherical, charged black holes have considered not two separate fluids, but rather the case of a massless scalar field, usually neutral [26, 27, 28, 29, 30, 31, 9, 10, 32, 11, 12, 33, 34, 35, 13, 36, 14, 15], but sometimes charged [37, 38, 39, 40, 41, 42, 25].

A massless scalar field supports waves moving at the speed of light, so it is plausible that mass inflation in a scalar field arises physically from counter-streaming between ingoing and outgoing waves. Indeed, this was [6]'s original idea: they recognized that relativistic counter-streaming between ingoing and outgoing streams would drive the instability that they termed mass inflation, and they proposed that the outgoing stream would be produced by a Price tail of outgoing gravitational radiation

generated by gravitational collapse. A massless scalar field is intended to model this radiation, with the simplifying advantage that a massless scalar field supports spherically symmetric waves.

As expounded by [50], the equations governing a massless scalar field are the same as those of a perfect fluid with an ultra-hard equation of state, $p=\rho$, subject to the classical condition that the gradient (momentum) of the field is everywhere timelike. In fact the gradient of a scalar field is not necessarily timelike everywhere, so a scalar field is not completely equivalent to an ultra-hard perfect fluid. However, an ultra-hard fluid shares with a scalar field the property that it supports waves moving at the speed of light. In what follows we suppose that the behavior of an ultra-hard fluid may be an adequate guide to the behavior of a massless scalar field.

The models considered in this section are all self-similar, belonging to the same suite of self-similar models considered in §6, but now for the case of a single fluid.

7.1. Varying equation of state

Is it true that mass inflation in a massless scalar field arises from relativistic counter-streaming between ingoing and outgoing waves? Support for this idea comes from looking at what happens in perfect fluids with various equations of state $w=p/\rho$. The speed of sound in a perfect fluid is \sqrt{w} , which equals the speed of light if w=1, but is less than the speed of light if w<1.

The top panel of Figure 8 shows the proper velocity V of the similarity frame relative to the infalling fluid for self-similar models with various equations of state w. These are single-fluid models, unlike what has been considered in previous sections. The fluid is charged, because in self-similar models the charge of the black hole is produced self-consistently from the charge of the accreted fluid. If the black hole is to be charged and hence to have an inner horizon where mass inflation can take place, then the accreted fluid must be charged.

The velocity V in the top panel of Figure 8 equals [49] the ratio ξ^r/ξ^t of the radial and time components of the homothetic 4-vector ξ^m (the conformal Killing vector) in the frame of the fluid. The velocity V essentially defines the horizon structure of self-similar black holes (the fact that horizons can be defined unambiguously is associated with the presence of conformal time translation symmetry, that is, of self-similarity). The velocity V is subluminal outside horizons, is equal to ± 1 at horizons, and is superluminal between horizons. The sign of the velocity V provides an alternative definition of what is meant by ingoing and outgoing: positive V is ingoing, while negative V is outgoing. This definition differs from the definition of ingoing and outgoing adopted in the present paper, which is based on the sign of the radial gradient β_r , but the two definitions agree in the important region near the inner horizon. The definition adopted in the present paper is to be preferred because it remains valid in arbitrary spherical spacetimes, whereas the definition based on the sign of the

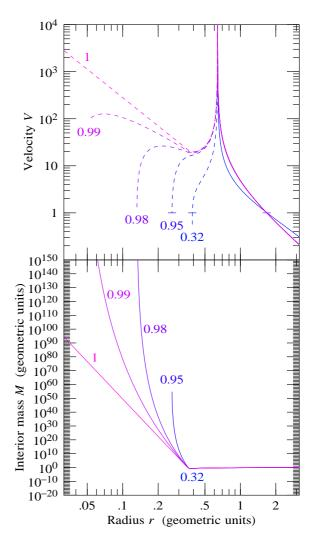


Figure 8: Proper velocity V (top) of the similarity frame relative to the fluid, and interior mass M (bottom), as a function of radius r in charged single fluid models with various equations of state $w \equiv p/\rho$. Curves are labeled with w. Mass inflation begins but then stalls in models with sound speed near but less than the speed of light, w < 1. Only when the sound speed equals the speed of light, w = 1, does mass inflation continue. Velocity lines are dashed where V is negative. Short horizontal bars mark the positions of outer and inner horizons, where |V|=1. The black hole charge-to-mass $M_{\bullet}/Q_{\bullet}=0.8$ and accretion rate $M_{\bullet}=0.01$ are the same in all cases.

velocity V works only if there is (conformal) time translation symmetry. Figure 8 shows that the superluminal velocity V goes through infinity from positive to negative some way inside the horizon. This signals that the rest frame of the fluid changes from ingoing to outgoing, which happens because the charged fluid is repelled by the charge of the black hole.

Figure 8 shows that mass inflation begins in models with sound speed near but less than the speed of light (w near but less than 1), but then stalls. Once inflation has stalled, then the fluid drops through an outgoing inner horizon, where the velocity is V=-1 (in the models with $w\geq 0.98$ in Fig. 8, the numerics overflow before the inner horizon is actually reached). Of course, mass inflation would occur in these models near the inner horizon even if only the tiniest amount of ingoing stream were present; but by assumption there is only a single fluid here.

As discussed in §3, if ingoing and outgoing streams are simultaneously present at an inner horizon, then necessarily the ingoing and outgoing streams must be streaming through each other at the speed of light. But if there is only a single fluid, and the speed of sound in the fluid is less than the speed of light, then that fluid cannot support both ingoing and outgoing waves at the inner horizon. If all streams are only ingoing, or only outgoing, then the mechanism of mass inflation is thwarted, and there is no obstacle to the streams dropping through an inner horizon, as seen in Figure 8.

Figure 8 shows that only in the case where the speed of sound equals the speed of light, w=1, does mass inflation persist. The behavior illustrated by Figure 8 is thus consistent with the physical idea that mass inflation in a massless scalar field is driven by relativistic counterstreaming between ingoing and outgoing waves.

7.2. Dependence on accretion rate

Figure 9 shows the energy density ρ_{ϕ} and Weyl curvature scalar |C| for self-similar models accreting an ultrahard fluid, $w \equiv p_{\phi}/\rho_{\phi} = 1$, at three different mass accretion rates $\dot{M}_{\bullet} = 0.001$, 0.003, and 0.01. The model with $\dot{M}_{\bullet} = 0.01$ was already featured in Figure 8.

Figure 9 shows that the inflationary growth rate is faster for smaller accretion rates, in agreement with expectations from the analytic models of §§4 and 5. As illustrated in Figure 10, the inflationary growth rate is inversely proportional to the mass accretion rate, except at the largest accretion rates. For accretion rates away from the maximum, the curve shown in Figure 10 fits to

$$\frac{d\ln\beta}{d\ln r} \approx -\frac{0.47}{\dot{M}_{\bullet}} \ . \tag{50}$$

The maximum possible accretion rate is constrained by the requirement of appropriate boundary conditions at the sonic point [49]. For an ultra-hard fluid accreting on to a black hole of charge-to-mass $Q_{\bullet}/M_{\bullet}=0.8$, the maximum accretion rate is $\dot{M}_{\bullet}=0.0784$.

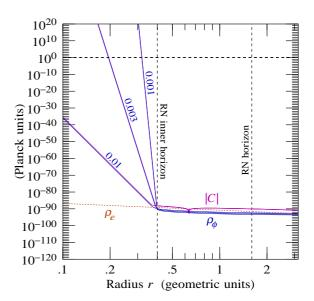


Figure 9: Fluid energy density ρ_{ϕ} (thin blue lines) and Weyl curvature scalar |C| (purple lines almost coincident with the thin blue lines) inside a black hole accreting a perfect fluid with an ultrahard equation of state, $w \equiv p_{\phi}/\rho_{\phi} = 1$. Lines are labeled with their mass accretion rates $M_{\bullet} = 0.001$, 0.003, and 0.01. Also shown is the density ρ_{e} of electromagnetic energy, which is the same for all the models. The graph illustrates that the smaller the accretion rate, the faster the density and curvature inflate. Dashed vertical lines mark where the outer and inner horizons would be in the Reissner-Nordström geometry with the same charge-to-mass $Q_{\bullet}/M_{\bullet} = 0.8$. The parameters of the models are listed in Table 2. The density scale is in Planck units for a black hole of mass $M_{\bullet} = 4 \times 10^6 \, \mathrm{M}_{\odot}$.

Figure 9 shows that (at least for constant accretion rate, as is necessarily true in self-similar models) the ultra-hard fluid shows a single power-law inflationary phase, as opposed to two distinct phases of inflation followed by collapse. The ultra-hard fluid does collapse to zero radius (if quantum gravity does not intervene), but not as a separate phase. The interior mass tends to infinity at zero radius, as opposed to reaching a finite value.

A prominent difference between the ultra-hard fluid and the two-stream models considered in previous sections is that the ultra-hard fluid always maintains a large transverse pressure. Of course this is built in to the equation of state $p = \rho$ of the ultra-hard fluid. But it does contrast with the two-stream models, where inflation accelerates ingoing and outgoing streams in opposite directions, which produces an exponentially growing radial pressure in the center-of-mass frame, but no transverse pressure to go with it. Which is a correct, a large or a small transverse pressure? The authors' inclination is to suspect that the two-stream model, with small transverse pressure, is likely to be a closer model of reality, on the grounds that the feedback loop that drives inflation involves only radial accelerations and radial components of the energy-momentum tensor, with no dependence on transverse pressure. Absent some physical mechanism to maintain isotropy, it is hard to see how the transverse pressure could keep up with the

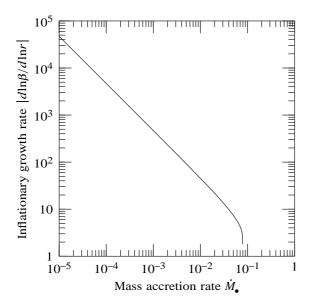


Figure 10: Inflationary growth rate $|d \ln \beta/d \ln r|$ as a function of mass accretion rate M_{\bullet} in self-similar models in which an ultra-hard fluid accretes on to a black hole with charge-to-mass $Q_{\bullet}/M_{\bullet}=0.8$. The inflationary growth rate is inversely proportional to the mass accretion rate, equation (50), except at the largest accretion rates. The curve terminates at a maximum accretion rate of $M_{\bullet}=0.0784$.

exponentially growing radial pressure.

8. The far future?

The Penrose diagram of a Reissner-Nordström or Kerr-Newman black hole indicates that an observer who passes through the outgoing inner horizon sees the entire future of the outside universe go by. In a sense, this is "why" the outside universe appears infinitely blueshifted.

This raises the question of whether what happens at the outgoing inner horizon of a real black hole indeed depends on what happens in the far future. If it did, then the conclusions of previous sections, which are based in part on the proposition that the accretion rate is approximately constant, would be suspect. A lot can happen in the far future, such as black hole mergers, the Universe ending in a big crunch, Hawking evaporation, or something else beyond our current ken.

Ingoing and outgoing observers both see each other highly blueshifted near the inner horizon. An outgoing observer sees ingoing observers accreted to the future of the time that the outgoing observer fell in, while an ingoing observer sees outgoing observers accreted to the past of when the ingoing observer fell in. If the streaming 4-velocity between ingoing and outgoing streams is u_{ba}^m , equation (C.2), then the proper time $d\tau_b$ that elapses on stream b observed by stream a equals the blueshift factor u_{ba}^t times the proper time $d\tau_a$ experienced by stream a,

$$d\tau_b = u_{ba}^t d\tau_a \ . \tag{51}$$

8.1. Inflationary phase

A physically relevant timescale for the observing stream a is how long it takes for the blueshift to increase by one e-fold, which is $d\tau_a/d\ln u^t_{ba}$. During the inflationary phase, stream a sees the amount of time elapsed on stream b through one e-fold of blueshift to be

$$u_{ba}^t \frac{d\tau_a}{d \ln u_{ba}^t} = \frac{2C_b r_-}{\lambda} \ . \tag{52}$$

The right hand side of equation (52) is derived from $u_{ba}^t \approx 2|u_au_b|$, $|dr_a/d\tau_a| = |\beta_{a,t}| \approx \beta u_a$, $r_a \approx r_-$, and the approximations (41) and (42) valid during the inflationary phase. The constants C_b and λ on the right hand side of equation (52) are typically of order unity, while r_- is the radius of the inner horizon where mass inflation takes place. Thus the right hand side of equation (52) is of the order of one black hole crossing time. In other words, stream a sees approximately one black hole crossing time elapse on stream b for each e-fold of blueshift. The estimate (52) is compatible with formula (1) of [57], who considered an outgoing infaller irradiated by cosmic microwave background photons, truncated when the blueshifted photons reached Planck energy.

For astronomically realistic black holes, exponentiating the Weyl curvature up to the Planck scale will take typically a few hundred e-folds of blueshift, as illustrated for example in Figure 7. Thus what happens at the inner horizon of a realistic black hole before quantum gravity intervenes depends only on the immediate past and future of the black hole – a few hundred black hole crossing times – not on the distant future or past. This conclusion holds even if the accretion rate of one of the ingoing or outgoing streams is tiny compared to the other, as considered in §5.4.

From a stream's own point of view, the entire inflationary episode goes by in a flash. At the onset of inflation, where β goes through its minimum, at $\mu_a u_a^2 = \mu_b u_b^2 = \lambda$ according to equation (37), the blueshift u_{ba}^t is already large

$$u_{ba}^t = \frac{2\lambda}{\sqrt{\mu_a \mu_b}} \,, \tag{53}$$

thanks to the small accretion rates μ_a and μ_b . During the first e-fold of blueshift, each stream experiences a proper time of order $\sqrt{\mu_a\mu_b}$ times the black hole crossing time, which is tiny. Subsequent e-folds of blueshift race by in proportionately shorter proper times. The time is so short that volume elements of each stream are little distorted during inflation despite the huge tidal force, as first pointed out by [8].

8.2. Collapse phase

The time to reach the collapse phase is another matter. According to the estimates in §§5.3 and 5.4, reaching the collapse phase takes of order $\sim 1/\mu_a$ e-folds of blueshift, where μ_a is the larger of the accretion rates of the ingoing

and outgoing streams, equation (49). Thus in reaching the collapse phase, each stream has seen approximately $1/\mu_a$ black hole crossing times elapse on the other stream. But $1/\mu_a$ black hole crossing times is just the accretion time – essentially, how long the black hole has existed. This timescale, the age of the black hole, is not infinite, but it can hardly be expected that the accretion rate of a black hole would be constant over its lifetime.

If the accretion rate were in fact constant, and if quantum gravity did not intervene and the streams remained non-interacting, then indeed streams inside the black hole would reach the collapse phase, whereupon they would plunge to a spacelike singularity at zero radius. For example, in the self-similar models illustrated in Figures 6 and 7, outgoing baryons hitting the central singularity see ingoing dark matter accreted a factor of two into the future (specifically, for ingoing baryons and outgoing dark matter hitting the singularity, the radius of the outer horizon when the dark matter is accreted is twice that when the baryons were accreted; the numbers are 2.11 for \dot{M}_{\bullet} = 0.03, 1.97 for $\dot{M}_{\bullet} = 0.01$, and unknown for $\dot{M}_{\bullet} = 0.003$ because in that case the numerics overflow before the central singularity is reached). The same conclusion applies to the ultra-hard fluid models illustrated in Figure 9: if the accretion rate is constant, then outgoing streams see only a factor of order unity or a few into the future before hitting the central singularity.

If on the other hard the accretion rate decreases sufficiently rapidly with time, then it is possible that an outgoing stream never reaches the collapse phase, because the number of e-folds to reach the collapse phase just keeps increasing as the accretion rate decreases. By contrast, an ingoing stream is always liable to reach the collapse phase, if quantum gravity does not intervene, because an ingoing stream sees the outgoing stream from the past, when the accretion rate was liable to have been larger.

However, as already remarked in §4.3, in astronomically realistic black holes, it is only for large accretion rates, such as may occur when the black hole first collapses ($\dot{M}_{\bullet} \gtrsim 0.01$ for the models illustrated in Fig. 7), that the collapse phase has a chance of being reached before the Weyl curvature exceeds the Planck scale.

To summarize, it is only streams accreted during the first few hundred or so black hole crossing times following a black hole's formation, or following an exceptionally high accretion event such as a black hole merger, that have a chance of hitting a central spacelike singularity. Streams accreted at later times, whether ingoing or outgoing, are likely to meet their fate in the inflationary zone at the inner horizon, where the Weyl curvature exponentiates to the Planck scale and beyond.

8.3. Null singularity on the Cauchy horizon?

[42] has proved a number of mathematical theorems that establish that a null singularity forms on the Cauchy horizon of a charged spherical black hole accreting a massless scalar field. The situation envisaged by the theorems

is that of a black hole that collapses and thereafter remains isolated. The collapse generates an outgoing Price tail of radiation. The theorems assume that the outgoing Price radiation falls off sufficiently rapidly along outgoing null geodesics, and [25] have proved that the required condition on the Price radiation holds for an isolated spherical black hole accreting a massless scalar field. The theorems confirm the several analytic and numerical studies that have found a null singularity on the Cauchy horizon [8, 9, 10, 12, 11, 38, 39, 19, 15].

The conclusion is completely consistent with the results of the present paper. However, as regards real astronomical black holes, the question of whether a null singularity forms is academic. As emphasized by [6] and discussed in §8.1, quantum gravity is likely to intervene. If quantum gravity is set aside, then, as discussed in §8.2, the appearance of a null singularity depends on events happening in the indefinite future.

[35, 13] find numerically that a null singularity forms only if the scalar field set up outside the horizon falls off sufficiently rapidly, the required degree of rapidity depending on the parameters of the problem, such as the chargeto-mass ratio of the black hole. If too much scalar field continues to be accreted, then no null singularity forms, and the field collapses to a central singularity. These results are consistent with the arguments of the present paper. Again however, we emphasize that the appearance of a null singularity depends on events happening in the indefinite future, and neglects quantum effects that undoubtedly will be important, whether those arise from super-Planckian densities and curvatures, or from super-Planckian collisions between ingoing and outgoing streams, or from Hawking evaporation of the black hole, or from pair creation near the inner horizon.

[58] have shown that in the simplified case of a 1+1-dimensional charged black hole, if the effects of pair creation of charged particles are taken into account, then the result is collapse to a spacelike singularity rather than a null singularity on the Cauchy horizon. The result is consistent with the argument of the present paper that as long as there is any source that continues to replenish ingoing and outgoing streams near the inner horizon, the ultimate result will be collapse to a spacelike singularity. The results of [58] suggest that even without any direct accretion, pair creation provides a sufficient source of ingoing and outgoing streams.

9. Collision rate

It has been assumed throughout this paper that ingoing and outgoing streams stream through each other without interacting. The aim of this section is to check the validity of that assumption. The conclusion is that the assumption is good at typical astronomically low accretion rates, but is likely to break down at higher accretion rates. Moreover the assumption may well break down at center-of-mass collision energies exceeding the Planck mass. We hope to

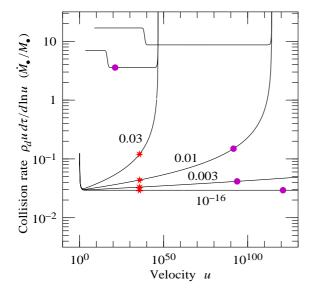


Figure 11: Collision rate of the black hole particle accelerator per e-fold of velocity u (meaning γv), expressed in units of the inverse black hole accretion time $\dot{M}_{\bullet}/\dot{M}_{\bullet}$. The models illustrated are the same as those in Figure 7. The curves are labeled with their mass accretion rates: $\dot{M}_{\bullet}=0.03,~0.01,~0.003,~{\rm and}~10^{-16}$. Stars mark where the center-of-mass energy of colliding baryons and dark matter particles exceeds the Planck energy, while disks show where the Weyl curvature scalar C exceeds the Planck scale.

explore the consequences of interaction between streams in a subsequent paper.

For definiteness, the models considered in this section are the baryon-plus-dark-matter models illustrated in Figure 7. As a practical matter, it is unlikely that, as assumed by the models, the ingoing stream would consist only of dark matter and the outgoing stream only of baryons. More realistically, both streams would contain baryons, and baryon-baryon collisions would dominate baryon-dark matter collisions, at least at low energies. However, it is convenient to refer to the two streams as "baryon" and "dark matter" streams.

Each baryon in the black hole particle accelerator sees a flux $n_d u$ of dark matter particles per unit area per unit time, where $n_d = \rho_d/m_d$ is the proper number density of dark matter particles in their own frame, and $u \equiv$ u_{db}^r is the radial component of the proper streaming 4velocity, the γv , of the dark matter through the baryons [for brevity, in this subsection the streaming velocity u_{db}^r , equation (C.2), is written simply as u; this is not the same as the u defined by equation (9)]. The γ factor in u is the relativistic beaming factor: all frequencies, including the collision frequency, are speeded up by the relativistic beaming factor γ . As the baryons accelerate through the collider, they spend a proper time interval $d\tau/d \ln u$ in each e-fold of velocity u. The number of collisions per baryon per e-fold of u is the dark matter flux $(\rho_d/m_d)u$, multiplied by the time $d\tau/d \ln u$, multiplied by the collision cross-section σ .

$$\frac{\text{number of collisions}}{\text{baryon} \times e\text{-fold of }u} \approx \frac{\rho_d}{m_d} \sigma u \frac{d\tau}{d \ln u} \ . \tag{54}$$

During the inflationary phase, the collision rate coefficient $\rho_d u \, d\tau/d \ln u$ that goes into equation (54) is, from equation (52) and the definition (34) of μ_d ,

$$\rho_d u \frac{d\tau}{d \ln u} = \frac{C_d \mu_d}{8\pi \lambda r_-} \propto \frac{\dot{M}_{\bullet}}{M_{\bullet}} , \qquad (55)$$

in which the proportionality on the rightmost side follows from $\mu_d \propto \dot{M}_{\bullet}$ and $r_- \propto M_{\bullet}$. Figure 11 shows, for several different mass accretion rates M_{\bullet} , the collision rate $\rho_d u \, d\tau/d \ln u$ of the black hole collider, expressed in units of the inverse black hole accretion time $\dot{M}_{\bullet}/M_{\bullet}$. In the units c=G=1 being used here, the mass of a baryon (proton) is $1\,\mathrm{GeV} \approx 10^{-54}\,\mathrm{m}$. If the cross-section σ is expressed in units of femtobarns (1 fb = $10^{-43}\,\mathrm{m}^2$), which is about a weak interaction cross-section, then the number of collisions (54) per baryon per e-fold of collision velocity u is

$$\frac{\text{number of collisions}}{\text{baryon} \times e\text{-fold of }u} \approx 10^{-19} \left(\frac{\sigma}{1 \text{ fb}}\right) \left(\frac{300 \text{ GeV}}{m_d}\right) \\
\times \left(\frac{\dot{M}_{\bullet}/M_{\bullet}}{(10^{10} \text{ yr})^{-1}}\right) \left(\frac{\rho_d u \, d\tau/d \ln u}{0.03 \, \dot{M}_{\bullet}/M_{\bullet}}\right) . \quad (56)$$

The number (56) of collisions per baryon is small. This is like a particle accelerator, where collisions are rare. If the dark matter stream is dominated by baryons, as may well be true in realistic models, then the collision rate (56) rises to of order unity for low-momentum-transfer electromagnetic or strong collisions, where cross-sections approach one barn. However, a few low-momentum-transfer collisions will not spoil the conclusion that to a good approximation the counter-streaming streams are non-interacting, at least in the realm of "known physics," at sub-Planckian center-of-mass collision energies.

The collision rate (56) is scaled to the typical accretion timescale $M_{\bullet}/\dot{M}_{\bullet} \sim 10^{10}\,\mathrm{yr}$ of astronomical black holes. The collision rate would be higher during episodes of high accretion. At sufficiently high accretion rates, collisions between streams would affect the streams, and the assumption of non-interacting streams would break down.

Stars in Figure 11 mark where the center-of-mass energy $\sqrt{m_b m_d u}$ of colliding baryons and dark matter particles, taken to have masses $m_b = 1 \,\mathrm{GeV}$ and $m_d = 300 \,\mathrm{GeV}$, hits the Planck energy. This occurs well before the curvature hits the Planck scale. If cross-sections increase sufficiently rapidly at super-Planckian center-of-mass energies, then again collisions between streams would become important, and the assumption of non-interacting streams would fail.

The total number of collisions taking place in the black hole per unit (external) time equals the rate (56) per baryon multiplied by rate at which the black hole is accreting baryons, which is approximately equal to the mass accretion rate \dot{M}_{\bullet} divided by the mass m_b per baryon:

$$\frac{\text{number of collisions}}{\text{time} \times e\text{-fold of }u} \approx \frac{\dot{M}_{\bullet}}{m_b} \frac{\rho_d}{m_d} \sigma u \frac{d\tau}{d \ln u} \ . \tag{57}$$

Numerically, the number of collisions (57) per unit (external) time is

$$\frac{\text{number of collisions}}{\text{time} \times e\text{-fold of } u} \approx 10^{35} \,\text{yr}^{-1} \left(\frac{\sigma}{1 \,\text{fb}}\right) \left(\frac{300 \,\text{GeV}^2}{m_b m_d}\right) \\
\times \left(\frac{\dot{M}_{\bullet}}{10^{-16}}\right) \left(\frac{\dot{M}_{\bullet}/M_{\bullet}}{(10^{10} \,\text{yr})^{-1}}\right) \left(\frac{\rho_d u \, d\tau/d \ln u}{0.03 \, \dot{M}_{\bullet}/M_{\bullet}}\right) . (58)$$

The collision rate (58) is scaled to the accretion rate of the Milky Way black hole, §2. Current-era particle accelerators are proud of delivering inverse femtobarns of luminosity during their lives. Equation (58) shows that the accelerator inside the Milky Way black hole is delivering of order 10^{35} inverse femtobarns per year in each e-fold of collision velocity up to the Planck energy and beyond.

10. Summary

The purpose of this paper has been to give a clear account of the physical causes underlying the mass inflation instability first proposed by [6]. The arguments have been restricted to the case of spherical, charged black holes, which has been the case considered by most studies of mass inflation to date. It is generally thought that charge may be a satisfactory surrogate for spin, since charged black holes have inner horizons like rotating black holes.

The elements of mass inflation can be seen already in the two Einstein equations (8), valid for arbitrary spherically symmetric spacetimes. The first (8a) of these equations relates the acceleration to the gravitational force, as measured by a freely-falling observer. Acceleration here means the proper rate of change of the proper radial velocity $\beta_t \equiv \partial_t r$ measured by the observer. The equation (8a) differs from the corresponding Newtonian equation in that the gravitational force is sourced not only by the interior mass, but also by radial pressure. A second essential difference compared to Newtonian gravity is that gravity in spherical spacetimes is governed by two equations, not one. The radial velocity β_t is one component of a 4-vector, the radial 4-gradient $\beta_m \equiv \partial_m r \equiv \{\beta_t, \beta_r, 0, 0\}$. The Einstein equation (8b) for the second component β_r is also central to producing mass inflation.

As originally argued by [6], mass inflation is produced by relativistic counter-streaming between ingoing and outgoing streams just above the inner horizon. The present paper has shown that the counter-streaming is driven by the gravitational force produced by the streaming pressure and energy flux. This is why mass inflation is exponential: the streaming pressure and flux increase the gravitational force, which accelerates the streams faster through each other, which increases the streaming pressure and flux, which increases the gravitational force, and so on.

A crucial ingredient of the process is that the gravitational force acts in opposite directions for ingoing and outgoing streams: it accelerates ingoing streams towards the black hole, and outgoing streams away from the black hole. [16] explain this conundrum by pointing out that the gravitational force is always inwards, in the direction of smaller radius, and that the direction of smaller radius is towards the black hole for ingoing streams, and away from the black hole for outgoing streams. The Einstein equation (8b) shows that this picture is essentially correct, although as argued in the next paragraph it is too simplistic. A stream is ingoing or outgoing depending on whether the proper radial gradient $\beta_r \equiv \partial_r r$ measured in that frame is positive or negative, and the Einstein equation (8b) shows that β_r increases or decreases depending on whether the energy flux in that frame is positive or negative. The result is that gravity tends to drive a positive (ingoing) β_r to become more positive, and a negative (outgoing) β_r to become more negative.

However, this picture that the gravitational force points in the direction of smaller radius, which is in opposite directions for ingoing and outgoing streams, does not explain why mass inflation can come to an end, as found in the simple analytic models constructed in §§4 and 5. The more complete picture painted by the Einstein equations (8) is that the 4-vector nature of β_m , whose time component is the radial velocity β_t , is central. The ingoing and outgoing streams are accelerated through each other only if the change in the radial component β_r exceeds the change in the time component β_t , as illustrated in the middle panel of Figure 1. If the change in β_r is less than that in β_t , then the streaming velocity decreases, as illustrated in the bottom panel of Figure 1. If this happens, then mass inflation comes to an end.

Sections 4 and 5 build on the qualitative picture of $\S 3$ to develop simple approximate analytic models that capture quantitatively how inflation is ignited, exponentiates, and then ends. The first of the two sections, $\S 4$, considers the simple but unrealistic example of symmetrically equal ingoing and outgoing streams, which [46, 47, 33] has previously called the homogeneous approximation (see $\S 4.4$). The second of the two sections, $\S 5$, considers the realistic case of unequal ingoing and outgoing streams. The reader interested in understanding mathematically how Einstein's equations (8) imply mass inflation is encouraged to try the problem in Appendix Appendix B.

The predictions of the analytic approximations are borne out by comparison to self-consistent self-similar solutions. Section 6 considers self-similar solutions in which the black hole accretes two separate streams, "baryons" and "dark matter," while §7 considers self-similar solutions in which the black hole accretes just a single fluid. The single-fluid models include the case of a perfect fluid with an ultrahard equation of state $p=\rho$, which can be taken as a model of a massless scalar field, subject to the constraint

that the momentum of the field is everywhere timelike [50].

In the single-fluid models considered in §7, it is shown that mass inflation occurs only in the case of the ultrahard fluid, whose sound speed equals the speed of light. If the equation of state $w=p/\rho$ is near but not equal to 1, so that the sound speed \sqrt{w} is near but not equal to the speed of light, then mass inflation begins, but then stalls, whereupon the outgoing charged fluid drops through the outgoing inner horizon. The behavior is consistent with the notion that mass inflation in a fluid that supports waves moving at the speed of light, such as a massless scalar field, results from relativistic counter-streaming between ingoing and outgoing waves, as originally suggested by [6].

Two possibly surprising predictions of the analytic solutions are: first, that the smaller the accretion rate, the faster inflation grows; and second, that inflation eventually comes to an end, whereupon the ingoing and outgoing streams collapse to a spacelike singularity at zero radius. Both predictions are confirmed in the self-consistent solutions, in both two-fluid and single-fluid cases.

The fact that a smaller accretion rate causes faster inflation means that the inflationary instability is difficult to avoid. How is the beast to be tamed if the tiniest effect provokes the most violent reaction?

One possible way to avoid inflation is to introduce a large amount of dissipation [59], fast enough to transport charge and angular momentum so that the black hole becomes neutral and non-spinning towards its center, eliminating the inner horizon where inflation is ignited. Given that angular momentum transport is a rather weak process [60], we are inclined to suspect that real rotating black holes do not dissipate all their spin, and that inflation does occur in reality.

The results of this paper are consistent with all the previous literature on the mass inflation instability. It might seem that there is a conflict in that we do not confirm the often-stated conclusion that the generic consequence of inflation is a weak null singularity on the Cauchy horizon. The apparent conflict arises because most studies have considered the situation of a black hole that collapses and thereafter remains isolated, whereas we have taken the point of view that a real black hole is never isolated. As long as a black hole continues to accrete, and thereby to generate ingoing and outgoing streams near the inner horizon, the inflationary growth rate remains finite, and there is no null singularity. Even in the absence of direct accretion, quantum-mechanical pair creation provides a source of ingoing and outgoing streams [58], preventing a null singularity.

For typical astronomically low accretion rates, inflation drives the Weyl curvature and the center-of-mass energy density and pressure far above the Planck scale before significant tidal distortion occurs, as first pointed out by [8]. Physically, even though tidal forces grow super-Planckian, the timescale for those forces to act is so short that volume elements remain little distorted. Consequently, as already

pointed out by [6], quantum gravity in some form is likely to intervene before any classical general relativistic singularity is reached.

If on the other hand the accretion rate is large enough, as happens when the black hole first collapses, and during events of high accretion such as a black hole merger, then the streams collapse to a central singularity before inflation drives the curvature above the Planck scale. Such a crushing singularity is subject to non-radial Belinski-Khalatnikov-Lifshitz instabilities [53, 54, 55], which have not been explored in this paper; see [56] for a review.

11. Final remarks

11.1. Misconceptions

As a pedagogical device, it is helpful to confront a number of misconceptions about what happens inside black holes. The following remarks are predicated on the assumption that what happens in a spherical, charged black hole, as considered in this paper, is a reliable guide to what happens in a realistic rotating black hole.

Misconception 1. A popular story is that matter that falls inside a black hole falls to a central singularity, a point of infinite curvature, where space and time stop. This misconception is based on the prototype of the Schwarzschild geometry, bolstered by a simplistic interpretation of the Penrose-Hawking [61, 62] singularity theorems. In reality, as long as a black hole has any spin, as is certain to be true (the converse is a set of measure zero), and except during epochs of high accretion, such as within a few hundred black hole crossing times of the initial collapse or of a black hole merger, then matter falling into the black hole will reach its nemesis in the inflationary region at the inner horizon, which will be at a macroscopic radius (some fraction of the radius of the outer horizon) as long as the spin of the black hole is appreciably different from zero. Except during epochs of high accretion, inflation exponentiates the curvature and proper density beyond the Planck scale before collapse to a central singularity occurs. What happens after the curvature and density have reached Planck scale depends on quantum gravitational processes that have vet to be explored in the literature.

Misconception 2 ($\S 8$). What happens inside a black hole depends on what happens in the infinite future. This misconception comes from looking at the Penrose diagram of the Reissner-Nordström or Kerr-Newman geometry. In reality, during inflation, an outgoing observer sees approximately one black hole crossing time elapse on ingoing matter for each e-fold of blueshift (an outgoing observer sees ingoing matter accreted from the future, while an ingoing observer sees outgoing matter accreted in the past). After a few hundred e-folds, the curvature will have exponentiated to the Planck scale, whereupon quantum gravity presumably intervenes. Far from depending on the infinite future, what happens to an outgoing or ingoing stream undergoing inflation depends on events only a few hundred black hole crossing times into the future or past.

Misconception 3 (§8.3). Mass inflation produces a null singularity on the Cauchy horizon. As proven by [42], confirming earlier studies [8, 9, 10, 12, 11, 38, 39, 19], a null singularity occurs on the Cauchy horizon (outgoing inner horizon) of a black hole that collapses and thereafter remains isolated for ever. However, a real black hole is never isolated, and for ever is a long time. It is true that an (outgoing or ingoing) observer who falls into an astronomical black hole is likely to meet their fate at the inner horizon where inflation exponentiates the curvature to the Planck scale and beyond. But that fate is something to do with quantum gravity, not a general relativistic null singularity.

11.2. The black hole particle accelerator

We conclude this paper on a note of wonder. If the story told in this paper is true, then Nature has devised a most remarkable accelerator of extraordinary power inside black holes. The accelerator is powered by gravity, and it feeds on itself: the higher the streaming energy, the stronger the gravitational acceleration. The accelerator is ingeniously constructed so that the smaller the initial streams, the more rapidly the acceleration exponentiates, ensuring that nothing can escape it. What does Nature do with such a machine?

Acknowledgements

This work was supported in part by NSF award AST-0708607. PPA appreciates a Visiting Fellowship at JILA, where this work was initiated.

References

- Roger Penrose. Structure of space-time. In de Witt-Morette, Cécile and Wheeler, John A., editor, Battelle Rencontres: 1967 lectures in mathematics and physics, pages 121–235. W. A. Benjamin, New York, 1968.
- [2] M. Simpson and Roger Penrose. Internal instability in a Reissner-Nordström black hole. Int. J. Theor. Phys., 7:183– 197, 1973.
- [3] Subrahmanyan Chandrasekhar and Hartle James B. On Crossing the Cauchy Horizon of a Reissner-Nordström Black-Hole. Proc. Roy. Soc. London, A384:301–315, 1982.
- [4] William A. Hiscock. Evolution of the interior of a charged black hole. Phys. Lett. A, 83:110–112, 1981.
- [5] E. Poisson and W. Israel. Inner-horizon instability and mass inflation in black holes. *Phys. Rev. Lett.*, 63:1663–1666, 1989.
- [6] E. Poisson and W. Israel. Internal structure of black holes. Phys. Rev., D41:1796–1809, 1990.
- [7] Charles W. Misner and David H. Sharp. Relativistic equations for adiabatic, spherically symmetric gravitational collapse. *Phys. Rev.*, 136:B571–576, 1964.
- [8] Amos Ori. Inner structure of a charged black hole: an exact mass-inflation solution. *Phys. Rev. Lett.*, 67:789-792, 1991.
- [9] A. Bonanno, S. Droz, W. Israel, and S. M. Morsink. Structure of the spherical black hole interior. *Proc. Roy. Soc. London*, A450:553-567, 1994.
- [10] Patrick R. Brady and John D. Smith. Black hole singularities: A Numerical approach. Phys. Rev. Lett., 75:1256–1259, 1995.
- [11] Lior M. Burko and Amos Ori. Analytic study of the null singularity inside spherical charged black holes. *Phys. Rev.*, D57:7084–7088, 1998.

- [12] Lior M. Burko. Structure of the black hole's cauchy horizon singularity. Phys. Rev. Lett., 79:4958–4961, 1997.
- [13] Lior M. Burko. Black hole singularities: A new critical phenomenon. Phys. Rev. Lett., 90:121101, 2003.
- [14] Mihalis Dafermos. Price's law, mass inflation, and strong cosmic censorship. 2004.
- [15] Jakob Hansen, Alexei Khokhlov, and Igor Novikov. Physics of the interior of a spherical, charged black hole with a scalar field. Phys. Rev., D71:064013, 2005.
- [16] Andrew J. S. Hamilton and Scott E. Pollack. Inside charged black holes. II: Baryons plus dark matter. Phys. Rev., D71:084032, 2005.
- [17] Amos Ori and Dan Gorbonos. A Simplified Mathematical Model for the Formation of Null Singularities Inside Black Holes I -Basic Formulation and a Conjecture. J. Math. Phys., 48:092502, 2007.
- [18] Amos Ori. Structure of the singularity inside a realistic rotating black hole. Phys. Rev. Lett., 68:2117–2121, 1992.
- [19] Amos Ori. Oscillatory null singularity inside realistic spinning black holes. Phys. Rev. Lett., 83:5423-5426, 1999.
- [20] Patrick R. Brady and Chris M. Chambers. Nonlinear instability of Kerr type Cauchy horizons. Phys. Rev., D51:4177–4186, 1995.
- [21] Patrick R. Brady, Serge Droz, and Sharon M. Morsink. The latetime singularity inside non-spherical black holes. *Phys. Rev.*, D58:084034, 1998.
- [22] Andrew J. S. Hamilton. The interior structure of slowly rotating black holes. Class. Quant. Grav., 26:165006, 2009.
- [23] Patrick R. Brady. The internal structure of black holes. Prog. Theor. Phys. Suppl., 136:29–44, 1999.
- [24] Richard H. Price. Nonspherical perturbations of relativistic gravitational collapse. I. Scalar and gravitational perturbations. *Phys. Rev.*, 5:2419–2438, 1972.
- [25] Mihalis Dafermos and Igor Rodnianski. A proof of Price's law for the collapse of a self- gravitating scalar field. *Invent. Math.*, 162:381–457, 2005.
- [26] Demetrios Christodoulou. The problem of a self-gravitating scalar field. Commun. Math. Phys., 105:337–361, 1986.
- [27] Demetrios Christodoulou. Global existence of generalized solutions of the spherically symmetric Einstein-scalar equations in the large. Commun. Math. Phys., 106:587–621, 1986.
- [28] Demetrios Christodoulou. The structure and uniqueness of generalized solutions of the spherically symmetric Einsteinscalar equations. Commun. Math. Phys., 109:591–611, 1987.
- [29] Demetrios Christodoulou. The structure and uniqueness of generalized solutions of the spherically symmetric Einsteinscalar equations. Commun. Math. Phys., 109:613–647, 1987.
- [30] Dalia S. Goldwirth and Piran Tsvi. Gravitational collapse of massless scalar field and cosmic censorship. *Phys. Rev.*, D36:3575–3581, 1987.
- [31] Marianna L. Gnedin and Nickolay Y. Gnedin. Destruction of the Cauchy horizon in the Reissner-Nordstrom black hole. Class. Quant. Grav., 10:1083–1102, 1993.
- [32] Patrick R. Brady. Selfsimilar scalar field collapse: Naked singularities and critical behavior. Phys. Rev., D51:4168–4176, 1995
- [33] Lior M. Burko. Singularity deep inside the spherical charged black hole core. Phys. Rev., D59:024011, 1999.
- [34] Viqar Husain and Michel Olivier. Scalar field collapse in threedimensional AdS spacetime. Class. Quant. Grav., 18:L1–L10, 2001.
- [35] Lior M. Burko. Survival of the black hole's cauchy horizon under non- compact perturbations. *Phys. Rev.*, D66:024046, 2002.
- [36] Jose M. Martin-Garcia and Carsten Gundlach. Global structure of Choptuik's critical solution in scalar field collapse. *Phys. Rev.*, D68:024011, 2003.
- [37] Shahar Hod and Tsvi Piran. Critical behaviour and universality in gravitational collapse of a charged scalar field. *Phys. Rev.*, D55:3485–3496, 1997.
- [38] Shahar Hod and Tsvi Piran. Mass-inflation in dynamical gravitational collapse of a charged scalar-field. *Phys. Rev. Lett.*, 81:1554-1557, 1998.

- [39] Shahar Hod and Tsvi Piran. The inner structure of black holes. Gen. Rel. Grav., 30:1555, 1998.
- [40] Evgeny Sorkin and Tsvi Piran. The effects of pair creation on charged gravitational collapse. Phys. Rev., D63:084006, 2001.
- [41] Yonatan Oren and Tsvi Piran. On the collapse of charged scalar fields. Phys. Rev., D68:044013, 2003.
- [42] Mihalis Dafermos. The interior of charged black holes and the problem of uniqueness in general relativity. Commun. Pure Appl. Math., 58:445–504, 2005.
- [43] John Kormendy and Karl Gebhardt. Supermassive Black Holes in Nuclei of Galaxies. AIP Conf. Proc., 586:363–381, 2001.
- [44] Gregory S. Novak, S. M. Faber, and Avishai Dekel. On the Correlations of Massive Black Holes with their Host Galaxies. Astrophys. J., 637:96–103, 2006.
- [45] Tod R. Lauer, S. M. Faber, Douglas Richstone, Karl Gebhardt, Scott Tremaine, Marc Postman, Alan Dressler, M. C. Aller, Alexei V. Filippenko, Richard Green, Luis C. Ho, John Kormendy, John Magorrian, and Jason Pinkney. The Masses of Nuclear Black Holes in Luminous Elliptical Galaxies and Implications for the Space Density of the Most Massive Black Holes. Astrophys. J., 662:808–834, 2007.
- [46] Lior M. Burko. Homogeneous spacelike singularities inside spherical black holes. Ann. Israel Phys. Soc., 13:212, 1997.
- [47] Lior M. Burko. The singularity in supercritical collapse of a spherical scalar field. Phys. Rev., D58:084013, 1998.
- [48] Sean M. Carroll. Spacetime and geometry: An introduction to general relativity. Addison Wesley, 2004.
- [49] Andrew J. S. Hamilton and Scott E. Pollack. Inside charged black holes. I: Baryons. Phys. Rev., D71:084031, 2005.
- [50] E. Babichev, S. Chernov, V. Dokuchaev, and Yu. Eroshenko. Ultra-hard fluid and scalar field in the Kerr-Newman metric. Phys. Rev., D78:104027, 2008.
- [51] A. M. Ghez, S. Salim, S. D. Hornstein, A. Tanner, J. R. Lu, M. Morris, E. E. Becklin, and G. Duchene. Stellar Orbits Around the Galactic Center Black Hole. Astrophys. J., 620:744– 757, 2005
- [52] Frank Eisenhauer, R. Genzel, T. Alexander, R. Abuter, T. Paumard, T. Ott, A. Gilbert, S. Gillessen, M. Horrobin, S. Trippe, H. Bonnet, C. Dumas, N. Hubin, A. Kaufer, M. Kissler-Patig, G. Monnet, S. Stroebele, T. Szeifert, A. Eckart, R. Schoedel, and S. Zucker. SINFONI in the Galactic Center: young stars and IR flares in the central light month. Astrophys. J., 628:246-259, 2005.
- [53] Vladimir A. Belinsky, Isaak M. Khalatnikov, and Evgeny M. Lifshitz. Oscillatory approach to a singular point in the relativistic cosmology. Advances in Physics, 19:525–573, 1970.
- [54] Vladimir A. Belinsky and Isaak M. Khalatnikov. General solution of the gravitational equations with a physical oscillatory singularity. Sov. Phys. JETP, 32:169–172, 1971.
- [55] Vladimir A. Belinsky, Isaak M. Khalatnikov, and Evgeny M. Lifshitz. A general solution of the Einstein equations with a time singularity. Advances in Physics, 31:639–667, 1982.
- [56] Beverly K. Berger. Numerical Approaches to Spacetime Singularities. Liv. Rev. Rel., 5:1, 2002.
- [57] Lior M. Burko. QED blue-sheet effects inside black holes. Phys. Rev., D55:2105–2109, 1997.
- [58] Andrei V. Frolov, Kristjan R. Kristjansson, and Larus Thorlacius. Global geometry of two-dimensional charged black holes. Phys. Rev., D73:124036, 2006.
- [59] Colin S. Wallace, Andrew J. S. Hamilton, and Gavin Polhemus. Huge entropy production inside black holes. 2008.
- [60] Steven A Balbus and John F. Hawley. Instability, turbulence, and enhanced transport in accretion disks. Rev. Mod. Phys., 70:1–53, 1998.
- [61] Roger Penrose. Gravitational collapse and spacetime singularities. Phys. Rev. Lett., 14:57–59, 1965.
- [62] Stephen W. Hawking and George F. R. Ellis. The large scale structure of space-time. Cambridge University Press, 1975.

Appendix A. Spherically symmetric spacetime

The orthonormal tetrad formalism introduces at each point of spacetime a tetrad, a set of orthonormal axes γ_m . The tetrad is related to the basis g_{μ} of coordinate tangent vectors by the vierbein $e_m{}^{\mu}$ and its inverse $e^m{}_{\mu}$

$$\gamma_m = e_m^{\ \mu} g_{\mu} , \quad g_{\mu} = e^m_{\ \mu} \gamma_m .$$
 (A.1)

By construction, the scalar products of the orthonormal tetrad axes γ_m constitute the Minkowski metric η_{mn} , while by definition, the scalar products of the tangent basis g_{μ} constitute the coordinate metric $g_{\mu\nu}$

$$\gamma_m \cdot \gamma_n \equiv \eta_{mn} , \quad \boldsymbol{g}_{\mu} \cdot \boldsymbol{g}_{\nu} \equiv g_{\mu\nu} .$$
 (A.2)

The line-element (5) encodes not only a metric but also an inverse vierbein e^{m}_{μ} , through

$$e^t_{\ \mu} \, dx^{\mu} = dt/\alpha \ , \tag{A.3a}$$

$$e^r_{\ \mu} dx^{\mu} = (1/\beta_r)(dr - \beta_t dt/\alpha)$$
, (A.3b)

$$e^{\theta}_{\ \mu} \, dx^{\mu} = r \, d\theta \,\,, \tag{A.3c}$$

$$e^{\phi}_{\ \mu} dx^{\mu} = r \sin \theta \, d\phi \ . \tag{A.3d}$$

Explicitly, the inverse vierbein e^{m}_{μ} is

$$e^{m}_{\mu} = \begin{pmatrix} 1/\alpha & 0 & 0 & 0\\ -\beta_t/(\alpha\beta_r) & 1/\beta_r & 0 & 0\\ 0 & 0 & r & 0\\ 0 & 0 & 0 & r\sin\theta \end{pmatrix} , \quad (A.4)$$

and the corresponding vierbein $e_m{}^{\mu}$ is

$$e_m^{\mu} = \begin{pmatrix} \alpha & \beta_t & 0 & 0\\ 0 & \beta_r & 0 & 0\\ 0 & 0 & 1/r & 0\\ 0 & 0 & 0 & 1/(r\sin\theta) \end{pmatrix} . \tag{A.5}$$

The tetrad-frame connection coefficients Γ_{kmn} are

$$\Gamma_{rtt} = h_t$$
, (A.6a)

$$\Gamma_{rtr} = h_r$$
 , (A.6b)

$$\Gamma_{\theta t \theta} = \Gamma_{\phi t \phi} = \frac{\beta_t}{\pi} ,$$
 (A.6c)

$$\Gamma_{\theta r \theta} = \Gamma_{\phi r \phi} = \frac{\beta_r}{r} ,$$
 (A.6d)

$$\Gamma_{\phi\theta\phi} = \frac{\cot\theta}{r} ,$$
(A.6e)

where β_m are defined by equation (6), and h_m are defined in terms of the vierbein coefficients by

$$h_t \equiv -\partial_r \ln \alpha$$
 (A.7a)

$$h_r \equiv -\beta_t \frac{\partial \ln \alpha}{\partial r} + \frac{\partial \beta_t}{\partial r} - \partial_t \ln \beta_r . \tag{A.7b}$$

A person at rest in the tetrad frame has, by definition, tetrad-frame 4-velocity $u^k = \{1, 0, 0, 0\}$, and the covariant

derivative $D_m u^r$ of the radial component u^r of the tetradframe 4-velocity of such a person is

$$D_m u^r = \Gamma^r_{tm} = h_m . (A.8)$$

Equations (A.8) reveal that h_t and h_r represent respectively the proper radial acceleration (minus the gravitational force), and the "Hubble parameter" of the radial flow, experienced by a person at rest in the tetrad frame. Restricted to the t-r-plane, $h_m \equiv \{h_t, h_r\}$ constitute a tetrad-frame 2-vector.

The non-vanishing components of the tetrad-frame Riemann tensor R_{klmn} are

$$R_{trtr} = D_r h_t - D_t h_r , \qquad (A.9a)$$

$$R_{t\theta t\theta} = R_{t\phi t\phi} = -\frac{1}{r}D_t\beta_t$$
, (A.9b)

$$R_{t\theta r\theta} = R_{t\phi r\phi} = -\frac{1}{r}D_t\beta_r = -\frac{1}{r}D_r\beta_t$$
, (A.9c)

$$R_{r\theta r\theta} = R_{r\phi r\phi} = -\frac{1}{r}D_r\beta_r$$
, (A.9d)

$$R_{\theta\phi\theta\phi} = \frac{2M}{r^3} \ . \tag{A.9e}$$

The non-vanishing components of the tetrad-frame Einstein tensor G^{km} are

$$G^{tt} = \frac{2}{r} \left(-D_r \beta_r + \frac{M}{r^2} \right) , \qquad (A.10a)$$

$$G^{tr} = \frac{2}{r} D_t \beta_r = \frac{2}{r} D_r \beta_t , \qquad (A.10b)$$

$$G^{rr} = \frac{2}{r} \left(-D_t \beta_t - \frac{M}{r^2} \right) , \qquad (A.10c)$$

$$G^{\theta\theta} = G^{\phi\phi} = D_r h_t - D_t h_r + \frac{1}{r} \left(D_r \beta_r - D_t \beta_t \right) . \tag{A.10d}$$

In spherically symmetric spacetimes, the only distinct non-vanishing component of the Weyl curvature tensor is the scalar (spin-0) component, the Weyl curvature scalar C

$$C = \frac{1}{2}C_{trtr} = -\frac{1}{2}C_{\theta\phi\theta\phi} = -C_{t\theta t\theta} = -C_{t\phi t\phi}$$
$$= C_{r\theta r\theta} = C_{r\phi r\phi} = \frac{1}{6}(G^{tt} - G^{rr} + G^{\theta\theta}) - \frac{M}{r^3}.$$
(A.11)

Thanks to the Bianchi identities, the Einstein tensor automatically satisfies covariant conservation

$$D_m G^{mn} = 0 (A.12)$$

enforcing conservation of energy-momentum. The two nonvanishing conservation equations are those for energy and radial momentum, which, written out in full, are

$$\left(\partial_t + \frac{2\beta_t}{r} + h_r\right) G^{tt} + \left(\partial_r + \frac{2\beta_r}{r} + 2h_t\right) G^{tr}$$

$$+ h_r G^{rr} + \frac{2\beta_t}{r} G^{\theta\theta} = 0 , \qquad (A.13a)$$

$$\left(\partial_t + \frac{2\beta_t}{r} + 2h_r\right) G^{tr} + \left(\partial_r + \frac{2\beta_r}{r} + h_t\right) G^{rr}$$

$$+ h_t G^{tt} - \frac{2\beta_r}{r} G^{\theta\theta} = 0 . \qquad (A.13b)$$

Since each of the two conservation equations (A.13) involves each of the 4 distinct non-vanishing components G^{tt} , G^{tr} , G^{rr} , and $G^{\theta\theta}$ of the Einstein tensor, it follows that any two of the Einstein equations may be dropped in favor of the two equations of energy-momentum conservation.

Appendix B. Problem

This problem appeared on the final exam of the first author's graduate course on general relativity in Spring 2008. Some of the equations below repeat equations elsewhere in this paper, but they are left as is so that the problem remains self-contained.

The mechanism of mass inflation

Einstein's equations in a spherically symmetric spacetime imply that the covariant rate of change of the radial 4-gradient $\beta_m \equiv \partial_m r = \{\partial_t r, \partial_r r, 0, 0\}$ in the frame of any radially moving orthonormal tetrad is

$$D_t \beta_t = -\frac{M}{r^2} - 4\pi r p , \qquad (B.1a)$$

$$D_t \beta_r = 4\pi r f , \qquad (B.1b)$$

where D_t is the covariant time derivative, p is the radial pressure, f is the radial energy flux, and M is the interior mass defined by

$$\frac{2M}{r} - 1 \equiv \beta^2 \equiv -\beta_m \beta^m = \beta_t^2 - \beta_r^2 . \tag{B.2}$$

Appendix B.1. Freely-falling stream

Consider a stream of matter that is freely falling radially inside the horizon of a spherically symmetric black hole. Let u be the radial component of the tetrad-frame 4-velocity u^m of the stream relative to the "no-going" frame where $\beta_r = 0$ (the frame of reference that divides ingoing frames $\beta_r > 0$ from outgoing frames $\beta_r < 0$):

$$u^m \equiv \{-\beta_t/\beta, -\beta_r/\beta, 0, 0\} = \{\sqrt{1+u^2}, u, 0, 0\}$$
. (B.3)

Note that β_t is negative inside the horizon. The time component $u^t \equiv -\beta_t/\beta = \sqrt{1+u^2}$ of the 4-velocity is positive (as it should be for a proper 4-velocity), while the radial component $u \equiv u^r \equiv -\beta_r/\beta$ of the 4-velocity is

negative ingoing, positive outgoing. Show that along the worldline of the stream

$$\frac{d\ln\beta}{d\ln r} = \frac{1}{\beta^2} \left[-\frac{M}{r} - 4\pi r^2 \left(p + \frac{\beta_r}{\beta_t} f \right) \right] , \qquad (B.4a)$$

$$\frac{d \ln u}{d \ln r} = \frac{1}{\beta^2} \left[\frac{M}{r} + 4\pi r^2 \left(p + \frac{\beta_t}{\beta_r} f \right) \right] . \tag{B.4b}$$

[Hint: If the stream is freely falling, then the proper time derivative ∂_t in the tetrad frame of the stream equals the covariant time derivative D_t . Thus the proper rates of change of $\ln \beta$ and $\ln u$ with respect to $\ln r$ along the worldline of the stream are

$$\frac{d\ln\beta}{d\ln r} = \frac{\partial_t \ln\beta}{\partial_t \ln r} , \quad \frac{d\ln u}{d\ln r} = \frac{\partial_t \ln u}{\partial_t \ln r} . \quad (B.5)$$

These can be evaluated through

$$\partial_t \ln \beta = D_t \ln \beta = \frac{1}{2\beta^2} D_t \beta^2 = \frac{1}{2\beta^2} D_t (\beta_t^2 - \beta_r^2)$$
$$= \frac{1}{\beta^2} (\beta_t D_t \beta_t - \beta_r D_t \beta_r) , \qquad (B.6a)$$

$$\partial_t \ln u = D_t \ln u = D_t \ln \beta_r - D_t \ln \beta$$

$$= \frac{1}{\beta_r} D_t \beta_r - D_t \ln \beta , \qquad (B.6b)$$

$$\partial_t \ln r = \frac{1}{r} \partial_t r = \frac{\beta_t}{r} ,$$
 (B.6c)

with Einstein's equations (B.1) substituted into equations (B.6a) and (B.6b).]

Appendix B.2. Equal ingoing and outgoing streams

Consider the symmetrical case of two equal streams of radially ingoing $(\beta_r > 0)$ and outgoing $(\beta_r < 0)$ neutral, pressureless, non-interacting matter ("dust"), each of proper density ρ in their own frames, freely-falling into a charged black hole. Show that

$$\frac{d\ln\beta}{d\ln r} = -\frac{1}{2\beta^2} \left(-\lambda + \beta^2 + \mu u^2 \right) , \qquad (B.7a)$$

$$\frac{d \ln u}{d \ln r} = -\frac{1}{2\beta^2} \left(\lambda - \beta^2 + \mu + \mu u^2 \right) , \qquad (B.7b)$$

where

$$\lambda \equiv Q^2/r^2 - 1 \; , \quad \mu \equiv 16\pi r^2 \rho \; .$$
 (B.8)

Hence conclude that

$$\frac{d\ln\beta}{d\ln u} = \frac{-\lambda + \beta^2 + \mu u^2}{\lambda - \beta^2 + \mu + \mu u^2} \ . \tag{B.9}$$

[Hint: The assumption that the streams are neutral, pressureless, and non-interacting is needed to make the streams freely-falling, so that equations (B.4) are valid. The pressure p in the tetrad frame of each stream is the sum of the electromagnetic pressure p_e and the streaming pressure p_s

$$p = p_e + p_s . (B.10)$$

The electromagnetic pressure p_e is

$$p_e = -\frac{Q^2}{8\pi r^4} \,, \tag{B.11}$$

with Q the charge of the black hole, which is constant because the infalling streams are neutral. The streaming pressure p_s that each stream sees is

$$p_s = \rho(u_s^r)^2 , \qquad (B.12)$$

where the streaming 4-velocity u_s^m between the two streams is the 4-velocity of the observed stream Lorentz-boosted by the 4-velocity of the observing stream (the radial velocities u^r of the observed and observing streams have opposite signs)

$$u_s^t = (u^t)^2 + (u^r)^2 = 1 + 2u^2$$
, (B.13a)

$$u_s^r = -2u^t u^r = -2u\sqrt{1+u^2}$$
 (B.13b)

The energy flux f in the tetrad frame of each stream is the streaming flux f_s

$$f = f_s = \rho u_s^t u_s^r . (B.14)$$

You should find that the combinations of streaming pressure and flux that go into equations (B.4) are

$$p_s + \frac{\beta_r}{\beta_t} f_s = 2\rho u^2 , \qquad (B.15a)$$

$$p_s + \frac{\beta_t}{\beta_r} f_s = -2\rho (1 + u^2) .$$
 (B.15b)

Appendix B.3. Reissner-Nordström phase

If the accretion rate is small, then initially the stream density ρ is small, and consequently μ is small. Argue that in this regime equation (B.9) simplifies to

$$\frac{d\ln\beta}{d\ln u} = \frac{-\lambda + \beta^2}{\lambda - \beta^2} \ . \tag{B.16}$$

Hence conclude that

$$\beta = \frac{C}{u} \,, \tag{B.17}$$

where C is some constant set by initial conditions (generically, C will be of order unity).

Appendix B.4. Transition to mass inflation

Argue that in the Reissner-Nordström phase, β becomes small, and u grows large, as the streams fall to smaller radius r. Argue that in due course equation (B.9) becomes well-approximated by

$$\frac{d\ln\beta}{d\ln u} = \frac{-\lambda + \mu u^2}{\lambda + \mu u^2} \ . \tag{B.18}$$

Treating λ and μ as constants (which is a good approximation), show that the solution to equation (B.18) subject to the initial condition set by equation (B.17) is

$$\beta = \frac{C(\lambda + \mu u^2)}{\lambda u} \ . \tag{B.19}$$

[Hint: λ is positive. In the Reissner-Nordström solution, β would go to zero at the inner horizon.]

Appendix B.5. Sketch

Sketch the solution (B.19), plotting u against β on logarithmic axes. Mark the regime where mass inflation is occurring.

Appendix B.6. Inflationary growth rate

Argue that during mass inflation the inflationary growth rate $d \ln \beta / d \ln r$ is

$$\frac{d\ln\beta}{d\ln r} = -\frac{\lambda^2}{2C^2\mu} \ . \tag{B.20}$$

Comment on how the inflationary growth rate depends on accretion rate (on ρ).

Appendix C. Multiple streams

Let there be multiple neutral, pressureless, radially freely-falling streams. Analogously to equation (B.3), let u_a denote the radial component of the 4-velocity u_a^m of stream a relative to the no-going frame:

$$u_a^m \equiv \{-\beta_{a,t}/\beta, -\beta_{a,r}/\beta, 0, 0\} = \{\sqrt{1 + u_a^2}, u_a, 0, 0\}.$$
(C.1)

The velocity u_a is negative ingoing, positive outgoing. Let u_{ba}^m denote the 4-velocity of stream b relative to stream a

$$u_{ba}^{t} = u_{b}^{t} u_{a}^{t} - u_{b}^{r} u_{a}^{r}, \quad u_{ba}^{r} = u_{b}^{r} u_{a}^{t} - u_{b}^{t} u_{a}^{r}.$$
 (C.2)

The proper pressure seen by stream a is the sum of the electromagnetic pressure p_e , equation (B.11), which is the same for every stream, and the streaming pressure p_a , which is a sum over the contributions from all other streams b:

$$p_a = \sum_b \rho_b (u_{ba}^r)^2$$
 (C.3)

The energy flux f_a seen by stream a equals the streaming energy flux, which is again a sum over the contributions from all other streams b:

$$f_a = \sum_{t} \rho_b u_{ba}^t u_{ba}^r . (C.4)$$

Equations (B.4) remain valid individually for each freely-falling stream. The combinations of streaming pressure and flux that go into equations (B.4) are

$$p_a + \frac{\beta_{a,r}}{\beta_{a,t}} f_a = \sum_b \rho_b (u_b^r)^2 \left(1 - \frac{u_a^r u_b^t}{u_a^t u_b^r} \right) , \qquad (C.5a)$$

$$p_a + \frac{\beta_{a,t}}{\beta_{a,r}} f_a = -\sum_b \rho_b (u_b^t)^2 \left(1 - \frac{u_a^t u_b^r}{u_a^r u_b^t} \right) . \tag{C.5b}$$

In the particular case of two streams, one ingoing and one outgoing, that are streaming relativistically through each other, as is the relevant case during mass inflation, equations (C.5) simplify to

$$p_a + \frac{\beta_{a,r}}{\beta_{a,t}} f_a \approx 2\rho_b u_b^2 , \qquad (C.6a)$$

$$p_a + \frac{\beta_{a,t}}{\beta_{a,r}} f_a \approx -2\rho_b u_b^2 . \tag{C.6b}$$

Here a represents either of the ingoing or outgoing streams, and b represents the other stream. Inserting expressions (C.5) into equations (B.4) yields

$$\frac{d\ln\beta}{d\ln r_a} = -\frac{1}{2\beta^2} \left(-\lambda + \beta^2 + \mu_b u_b^2 \right) , \qquad (C.7a)$$

$$\frac{d\ln u_a}{d\ln r_a} = -\frac{1}{2\beta^2} \left(\lambda - \beta^2 + \mu_b u_b^2\right) , \qquad (C.7b)$$

where λ is the same as before, equation (11), and the "accretion rate" μ_b of each stream is given by equation (34), generalizing equation (12). Note that it is important to distinguish the radii r_a and r_b used as the independent variable on the left hand sides of equations (C.7), since the two streams follow different trajectories into the black hole. Equation (C.7a) divided by equation (C.7b) yields equation (33) in the text.

It is essential to the derivation of equations (C.6) and (C.7) from (C.5) that one of the streams be ingoing and the other outgoing. If there are two streams that are both ingoing or both outgoing, and if both streams are relativistic relative to the no-going frame (as will be the case on the approach to the inner horizon), then instead of the two expressions (C.6) being approximately equal and of opposite sign, the two expressions are approximately equal and of the same sign. The ratio of the two equations (C.7) is then $d \ln \beta/d \ln u_a = -1$, and mass inflation is not ignited.

Appendix D. Unexpected values of parameters

It was commented at the end of §5.2 that the parameters λ , μ_b , and μ_d of the analytic fit (38) to the model illustrated in Figure 3 are perhaps surprising given the boundary conditions of the model. The parameters are listed in Table 2.

One surprising feature is that the charge-to-mass ratio $Q_{\bullet}/M_{\bullet}=0.8$ of the black hole set by the boundary conditions at the sonic point would predict $\lambda=3$ at the inner horizon of the corresponding Reissner-Nordström black hole, smaller than the value $\lambda=14.6$ actually measured in the model near the inner horizon. The reason for this is that the baryons are charged, and therefore repelled by the black hole, so the effective charge-to-mass of the black hole near the inner horizon is smaller than $Q_{\bullet}/M_{\bullet}=0.8$, and λ is consequently larger.

A second surprising feature of the measured parameters is that the "accretion rate" parameter $\mu_d=1.39\times 10^{-2}$

of the dark matter exceeds that $\mu_b = 1.93 \times 10^{-3}$ of the baryons, in spite of the fact that the boundary conditions at the sonic point set the dark matter density to be much less than the baryonic density, $\rho_d/\rho_b = 10^{-3}$. Ultimately, the reason for this is again that the baryons are charged not neutral. Although the dark-matter-to-baryon ratio $\rho_d/\rho_b=10^{-3}$ at the sonic point may seem small, in fact it is almost as large as can be given the large charge-tomass ratio $Q_{\bullet}/M_{\bullet} = 0.8$ of the black hole, and the small value $w = 10^{-6}$ of the baryonic equation of state. If the ratio of neutral dark matter to baryons at the sonic point is increased, then the black hole is inclined to become more neutral, and it becomes impossible to achieve the desired charge-to-mass ratio $Q_{\bullet}/M_{\bullet} = 0.8$ (as discussed by [49], the mathematical condition that the parameters must satisfy is that the radial 4-gradient β_m must be spacelike at the sonic point outside the outer horizon). A small $w = 10^{-6}$ makes it harder to achieve a large charge-tomass ratio $Q_{\bullet}/M_{\bullet} = 0.8$, because then the sonic point is far from the black hole, and there is more room for the charged baryons to be repelled by the black hole as opposed to falling in. Thus one should think of the darkmatter-to-baryon ratio $\rho_d/\rho_b=10^{-3}$ of the model as being "large" rather than small. This is why the dark matter "accretion rate" μ_d measured near the inner horizon exceeds the baryonic rate μ_b , Table 2. If the dark-matter-tobaryon ratio at the sonic point were set to a truly small value, then indeed the dark matter μ_d would be less than the baryonic μ_b near the inner horizon.

Appendix E. Mass accretion rate

This paper parameterizes the accretion rate of the black hole as the rate \dot{M}_{\bullet} of increase of its mass M_{\bullet} as measured by distant observers, whereas [49, 16] parameterized the rate by a quantity $\eta_s \equiv \alpha r/t$ evaluated at the sonic point, where the boundary conditions are set. What is the relation between the two?

As in [49], the charge Q_{\bullet} and mass M_{\bullet} of the black hole at any instant are defined to be those that would be measured by a distant observer if there were no charge or mass outside the sonic point,

$$Q_{\bullet} = Q$$
 and $M_{\bullet} = M + \frac{Q^2}{2r}$ at the sonic point . (E.1)

The extra mass $Q^2/2r$ added to the interior mass M is the mass-energy in the electric field outside the sonic point, given no charge outside the sonic point.

In self-similar solutions, the black hole mass increases linearly with time, $M_{\bullet} \propto t$, and the mass accretion rate \dot{M}_{\bullet} is therefore

$$\dot{M}_{\bullet} \equiv dM_{\bullet}/dt = M_{\bullet}/t \; , \tag{E.2}$$

where t is time measured at rest at infinity.

The time t measured at infinity coincides with the proper time recorded on dust (dark matter) clocks that

free-fall radially from rest at infinity. This can be seen as follows. First, for the line element (5), an interval of proper time recorded on a clock at rest in the tetrad frame is dt/α . This is true because a person at rest in the tetrad frame has, by definition, tetrad-frame 4-velocity $u^m = \{1,0,0,0\}$, so their coordinate-frame 4-velocity is $u^{\mu} = e_m^{\ \mu} u^m = e_t^{\ \mu} = \{\alpha, \beta_t, 0, 0\}, \text{ that is, } dr/dt = \beta_t/\alpha$ and $d\theta/dt = d\phi/dt = 0$, and it then follows from the line element (5) that the proper time interval of a person at rest in the tetrad frame is dt/α as asserted (the line element is in fact constructed to have this property). Second, for a freely-falling tetrad, the vierbein coefficient α is a function only of t, not r. This follows from equation (A.7a) and the fact that, by definition, the proper acceleration h_t experienced in a freely-falling frame vanishes. The fact that $\alpha(t)$ is a function only of t, not of r, expresses coordinate gauge freedom in the choice of time t. It is natural to fix the gauge by setting the coordinate time t equal to the proper time at rest at infinity. This is equivalent to setting $\alpha = 1$ on dust clocks that free-fall from rest at infinity. In other words, as claimed, time t measured at rest at infinity coincides with the proper time recorded on dust clocks that free-fall radially from rest at infinity. To avoid any confusion, what this means is that if a dust clock falling through the sonic point says the time is t, and another dust clock falling through the sonic point a little later says the time is t+dt, then an observer at rest at infinity will say that the two instants are separated by time dt. One might worry about the difference in light travel times between sonic point and observer at the two instants, but for realistically small accretion rates the difference is negligible.

In order to translate this time at infinity into what is happening at the sonic point, it is necessary to know the transformation between the dust frame and the baryonic frame at the sonic point, which is equivalent to knowing the vierbein coefficients β_m of each. The coefficients for the baryonic frame are set by the boundary conditions at the sonic point. The interior mass at the sonic point, a gauge-invariant scalar, fixes $\beta_t^2 - \beta_r^2$ in all frames. The only possible uncertainty is in the β_r of the dust at the sonic point. Technically, the dust β_r depends on the radial profile of mass-energy through which the dust has fallen. However, if the mass-energy outside the sonic point is neglected, an excellent approximation for realistically low accretion rates, then $\beta_r = 1$ at the sonic point, which is the value adopted here and in [49, 16].

By assumption, self-similar solutions possess conformal time translation invariance, which is to say that they remain invariant under a scale transformation of t at fixed r/t. It follows that ξ^m defined by

$$r\xi^{m}\partial_{m} = \left. \frac{\partial}{\partial \ln t} \right|_{r/t} = t \frac{\partial}{\partial t} + r \frac{\partial}{\partial r} = (te^{m}_{t} + re^{m}_{r})\partial_{m}$$
(E.3)

is a dimensionless conformal Killing vector, or homothetic vector. Comparison to the inverse vierbein (A.4) shows

that the time component of the dimensionless homothetic vector is $\xi^t = te^t{}_t/r = t/(\alpha r)$. As argued above, the coefficient α equals one in the particular case of dust that free-falls from rest at infinity. Thus the time t at rest at infinity is

$$t = r\xi_d^t , (E.4)$$

where ξ_d^t is the time component of the dimensionless homothetic vector in the dust frame. Thus finally the mass accretion rate (E.2) is

$$\dot{M}_{\bullet} = \frac{M_{\bullet}}{r\xi_d^t}$$
 at the sonic point . (E.5)

By comparison, the accretion rate parameter η_s of [49, 16]

$$\eta_s = \frac{1}{\xi^t}$$
 at the sonic point, (E.6)

where ξ^t is the time component of the dimensionless homothetic vector in the baryonic frame.