

Transport Coefficients of Hadronic Matter near T_c

Jacquelyn Noronha-Hostler,^{1,2,3} Jorge Noronha,² and Carsten Greiner³

¹*Frankfurt Institute for Advanced Studies, Frankfurt, Germany*

²*Department of Physics, Columbia University, 538 West 120th Street, New York, NY 10027, USA*

³*Institut für Theoretische Physik, Goethe Universität, Frankfurt, Germany*

(Dated: May 29, 2019)

A statistical model that includes Hagedorn states in the hadronic phase is used to estimate the shear viscosity of hadronic matter close to the critical temperature. The inclusion of Hagedorn resonances is shown to lead to a very small shear viscosity to entropy density ratio in the hadronic phase that is comparable to the string theory viscosity bound $\eta/s = 1/4\pi$. Our model provides a good description of the recent lattice results for the trace anomaly close to $T_c = 196$ MeV. We comment on the effects of Hagedorn states on the bulk viscosity of hadronic matter near the phase transition.

Collective flow measurements [1] performed at the Relativistic Heavy Ion Collider (RHIC) suggest that the new state of matter produced in heavy ion collisions behaves almost as a perfect liquid [2]. In fact, the large elliptic flow coefficient measured at RHIC [1] supports the idea that this new state of matter is a strongly-coupled Quark-Gluon Plasma (sQGP) [3], which has a very small shear viscosity to entropy density ratio that is compatible with the lower bound $\eta/s \geq \hbar/(4\pi k_B)$ [4] derived within the anti-de Sitter/conformal field theory (AdS/CFT) correspondence [5]. It was further conjectured in Ref. [6] that this bound holds for all substances in nature (we use natural units $\hbar = k_B = 1$ in the rest of this paper). Note that the bound does not depend on the speed of light c , which indicates that it may also be valid in nonrelativistic systems [6]. Possible counterexamples that would violate the bound involving nonrelativistic systems with very large number of particle species were discussed in [7, 8].

Recent lattice calculations [9] in pure glue $SU(3)$ gauge theory have obtained that η/s remains close to the Kovtun-Son-Starinets bound (KSS) [6] at temperatures not too far from T_c . Additionally, calculations within the BAMPS parton cascade [10], which includes inelastic gluonic $gg \leftrightarrow ggg$ reactions, showed that η/s can be as small as 0.13 in a pure gluon gas [11]. These studies provide theoretical evidence that η/s becomes very small in the deconfined phase near T_c . Moreover, it was argued in [12] that η/s should have a minimum at (or near) the phase transition in quantum chromodynamics (QCD). This is expected because η/s increases with decreasing T in the hadronic phase [13] while it increases with T in the deconfined phase according to the perturbative QCD calculations done in [14]. Note, however, that these calculations are not reliable close to T_c .

Thus far, various models have attempted to predict η/s within the hadron gas phase using the known particles and resonances from the particle data book [15, 16, 17, 18, 19, 20]. However, these models have not included the effects of Hagedorn states (i.e. highly unstable, massive hadronic resonances that exist close to

T_c [21]) on η/s . Highly excited hadronic matter near T_c behaves very differently than ordinary hadronic matter at lower temperatures [21]. In fact, while in the latter an increase in the system's energy leads to a larger average speed per particle $\langle v \rangle$ and particle density n , very close to T_c the same increase in energy does not lead to a further increase in $\langle v \rangle$ but rather to an exponentially increasing number of particle species. Thus, using the transport theory estimate $\eta/s \sim T\lambda\langle v \rangle$ with λ being the mean free path, it is clear that the exponentially increasing number of particle species close to T_c provided by the inclusion of Hagedorn states has the potential to significantly decrease λ while keeping $\langle v \rangle$ almost unchanged. As shown in [22, 23], Hagedorn states strongly increase the entropy density close to the critical temperature and open up the phase space to quickly catalyze hadronic matter into chemical equilibrium within an expanding hadron gas.

In this letter, a statistical model that includes Hagedorn states within the hadron gas phase [22, 23] is used to estimate the shear viscosity of hadronic matter close to the critical temperature. We show that the inclusion of these highly massive resonances in the hadron gas phase naturally leads to a very small shear viscosity to entropy density ratio near T_c that is comparable to the string theory viscosity bound $\eta/s = 1/4\pi$. Additionally, we show that our statistical model provides a good description of the recent lattice results [24] for the trace anomaly close to $T_c = 196$ MeV and also matches up to the lattice result for $c_s^2(T \sim T_c)$. The large deviation from a conformal behavior observed in the trace anomaly close to T_c has been used as an indication that the bulk viscosity to entropy density ratio ζ/s may be appreciable at the phase transition [25, 26, 27]. This is very different than what is expected to happen at high temperatures where the QCD is nearly conformal and ζ/s is predicted to be small [28, 29]. We also study how the inclusion of Hagedorn states affects the bulk viscosity of hadronic matter near T_c .

Hagedorn's original idea was that resonances could fit an exponential mass spectrum [21], which we describe

here as

$$g(m) = \int_{M_0}^M dm \frac{A}{(m^2 + m_0^2)^{\frac{5}{4}}} e^{m/T_H} \quad (1)$$

where T_H is the Hagedorn temperature, which can be safely approximated to be $T_H \approx T_c$ and chosen to match the recent lattice calculations with almost physical quark masses presented in [24]. Here $m_0 = 0.5$ GeV, $M_0 = 2$ GeV, and the normalization factor is $A = 0.5 \text{ MeV}^{\frac{3}{2}}$ [22].

Close to the critical temperature, the total entropy density of the system is the sum of the contributions from the Hagedorn states s_{HS} [22, 23] and the hadron gas s_{HG} from the known particles in the particle data group [30]. Then, the total η/s is

$$\begin{aligned} \left(\frac{\eta}{s}\right)_{tot} &= \frac{\eta_{HG} + \eta_{HS}}{s_{HG} + s_{HS}} \\ &= \frac{s_{HG}}{s_{HG} + s_{HS}} \left[\left(\frac{\eta}{s}\right)_{HG} + \frac{\eta_{HS}}{s_{HG}} \right]. \end{aligned} \quad (2)$$

While the entropy dependent prefactor in Eq. (2) can be easily determined using our statistical model, the detailed calculation of $(\eta/s)_{HG}$ and η_{HS}/s_{HG} requires the knowledge about the mean free paths of the different particles and resonances. For the temperature range we are interested in, $m_{HS}/T \gg 1$, the Hagedorn states can be assumed to be moving non-relativistically. One can use standard kinetic theory arguments [31] to estimate the shear viscosity of a fluid composed of slowly moving particles of several species to be $\eta = \frac{1}{3} \sum_i n_i \langle p \rangle_i \lambda_i$, where n_i is the number density, $\langle p \rangle_i$ is the average momentum, and λ_i is the mean free path of a given species. Moreover, in the non-relativistic approximation we can set $\langle p_i \rangle = m_i \langle v_i \rangle = \sqrt{3T} m_i$, where m_i is the mass of the species. Note that Hagedorn states with very large m_i 's are more likely to quickly decay. We assume that $\lambda_i = \tau_i \langle v_i \rangle$ where $\tau_i = 1/\Gamma_i$ is the chemical equilibration time of the i^{th} Hagedorn state, which is the inverse of its decay width. Our choice in λ_i basically gives the largest mean free path associated with a given state because it neglects any possible collisions that could occur before it decays on its own. The inclusion of collisions here would only shorten λ_i , which would further decrease η . Hence, we are taking the most conservative estimate for $(\frac{\eta}{s})_{HS}$.

Substituting these in we find that

$$\left(\frac{\eta}{s}\right)_{HS} = \frac{\sum_i T n_i \tau_i}{s_{HS}}. \quad (3)$$

The remaining ratio $(\eta/s)_{HG}$ has been computed in Refs. [15, 16, 17, 18, 19, 20]. Since our main goal is to understand the effects of Hagedorn states on $(\eta/s)_{tot}$, here we will simply use the values for $(\eta/s)_{HG}$ obtained in some of these calculations to illustrate how dramatic the effects of including Hagedorn resonances can be. We obtain $(\frac{\eta}{s})_{HG}$ for a gas of pions and nucleons from Fig.

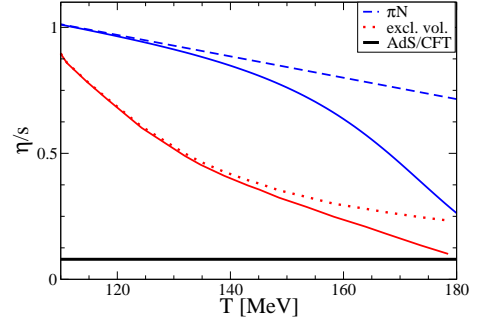


FIG. 1: η/s is shown for a gas of pions and nucleons $(\eta/s)_{\pi N}$ [16] (dashed blue line) and for a hadron resonance gas with van der Waals excluded volume corrections $(\eta/s)_{excl.vol.}$ [17] (dotted red line). Their corresponding values when Hagedorn states are present are shown in solid lines (blue and red, respectively). The solid black line at the bottom is the AdS/CFT lower bound. Here $T_H = T_c = 180$ MeV.

5 in [16] and for a hadron-resonance gas with excluded volume corrections in [17]. Clearly, other models such as [15, 18, 19, 20] could be used but from these two we obtain a nice range of values. One can see in Fig. 1 that $(\eta/s)_{tot}$ has a huge drop from $(\eta/s)_{HG}$ around T_c because of the effects from Hagedorn states. This result is especially interesting because η/s in current hadron gas models is in general too high according to viscous hydrodynamics calculations to be in agreement with the elliptic flow data. In the model calculations we used here η/s was only given up to about $T \approx 180$ MeV. Thus, we also take $T_H = 180$ MeV and $M = 7$ GeV (heavier states do not contribute significantly to η/s because their number density is too small). We take the decay widths from [22] where $\Gamma_i \approx 0.15m_i - 58 = 250$ to 1000 MeV such that $\tau_i = 1/\Gamma_i = 0.2 - 0.8$ fm/c. In both cases, the contributions from the Hagedorn states lower η/s to near the KSS bound. Thus, the drop in η/s due to Hagedorn states could explain the low shear viscosity near T_c already in the hadronic phase.

In general, the very rapid increase in the number of particle species (specifically heavier species) around T_c is expected to strongly reduce the speed of sound $c_s^2 = dp/d\varepsilon$ at the phase transition. While $c_s^2 \rightarrow 0$ at the transition would certainly lead to very interesting consequences for the evolution of the RHIC plasma [32], recent lattice simulations using almost physical quark masses have shown that $c_s^2 \simeq 0.09$ near $T_c = 196$ MeV [24]. Thus, in the following calculations we will use $T_H = 196$ MeV. However, because of the higher critical temperature heavier Hagedorn states play a larger role because their number densities are in turn larger. Therefore, when $T_c = 196$ MeV we use Hagedorn resonances with masses up to $M = 40$ GeV (heavier resonances do not play a significant role) [23]. Moreover, when including the Hagedorn states in this case a volume correction for the energy density ε of the kind $\varepsilon \rightarrow \varepsilon/[1 + \varepsilon/(4B)]$ [33] is

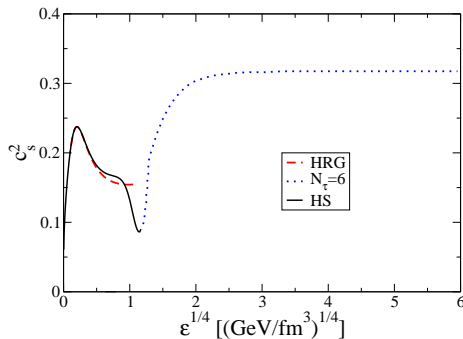


FIG. 2: c_s^2 is shown as a function of $\varepsilon^{1/4}$ for our statistical model including Hagedorn states [22] (solid line) and for the hadron gas model of Ref. [30] (which does not include Hagedorn resonances). The lattice results for $N_\tau = 6$ [24] are depicted in the dotted curve.

employed because otherwise the energy density becomes too large near T_c [23]. The other thermodynamic quantities are obtained from the corrected energy density using the usual thermodynamic identities. The bag constant is $B^{1/4} = 0.26$ GeV. It is shown in Fig. 2 that $c_s^2(T \sim T_c) \sim 0.09$ in our model. Note that the hadron gas plateaus and does not match the dip found in the lattice results at T_c .

The trace anomaly $\theta(T) \equiv \langle T_\mu^\mu \rangle_T = \varepsilon - 3p$, where $T^{\mu\nu}$ is the energy-momentum tensor and p is the pressure has been recently computed on the lattice [24]. The behavior displayed by θ/T^4 around $T_c = 196$ could not be reproduced within a hadron gas model [24]. The effects of Hagedorn states on the trace anomaly are shown in Fig. 3. Note that the inclusion of Hagedorn resonances correctly captures the trend displayed by the lattice data in the transition region whereas the hadron gas curve does not. It is well-known that at zero chemical potential all the thermodynamic quantities can be computed using θ/T^4 . Our results indicate that Hagedorn resonances are needed in order to describe the equilibrium properties of hadronic matter near $T_c = 196$ MeV.

It has been recently proposed [25, 26, 27] that the ratio ζ/s becomes at least comparable to than η/s in the QCD transition region. This may have some interesting phenomenological consequences such as the formation of clusters at freeze-out [34]. Based on the QCD sum rules derived in [35], the authors of Refs. [25, 27] have argued that ζ can be directly calculated via the formula

$$9\omega_0\zeta = Ts \left(\frac{1}{c_s^2} - 3 \right) - 4(\varepsilon - 3p) + \left(T \frac{\partial}{\partial T} - 2 \right) \langle m\bar{q}q \rangle^* + 16|\epsilon_v| + 6(m_\pi^2 f_\pi^2 + m_K^2 f_K^2) \quad (4)$$

where $16|\epsilon_v|(1 + \frac{3}{8}1.6) \approx (560 \text{ MeV})^4$, $\omega_0 \sim \mathcal{O}(T)$, and m_π , m_K are the pion and kaon masses while f_π and f_K are their decay constants. Moreover, $\langle m\bar{q}q \rangle^*$ is the fermionic contribution to the trace anomaly taken from lattice calculations [24]. Because we use $\langle m\bar{q}q \rangle^*$ from

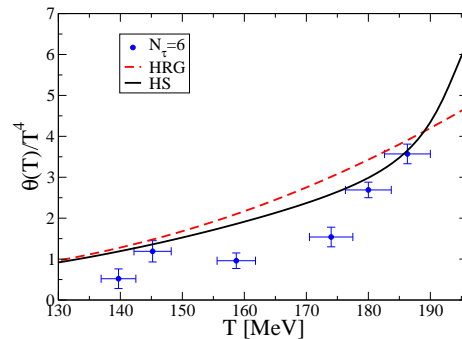


FIG. 3: Comparison between the trace anomaly $\theta(T)/T^4 = \frac{\varepsilon - 3p}{T^4}$ computed using our statistical model that includes Hagedorn states [22] (solid black line) and a hadronic gas model where these states are not included (red dashed line) [30]. The lattice data points for $N_\tau = 6$ [24] are also shown.

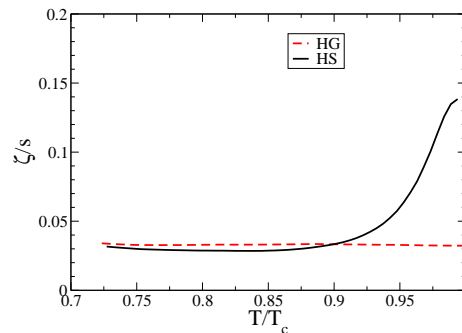


FIG. 4: Estimate for the bulk viscosity to entropy density ratio ζ/s (computed using Eq. (4) derived in Refs. [25, 27]) in our statistical model that includes Hagedorn states [22] (solid black line) and also in the hadron gas model where these states are not included (red dashed line) [30].

lattice calculations we are limited to their temperature range, which only goes down to $T \approx 140$ MeV.

The validity of Eq. (4) has been recently disputed in Refs. [36]. However, a computation of ζ for a massive pion gas described within chiral perturbation theory [37] has given support to Eq. (4). Here we assume that this equation can at least capture the qualitative behavior of ζ around T_c . We then use it to determine how the inclusion of Hagedorn resonances affects the bulk viscosity of hadronic matter near the phase transition. We would like to note that since ζ is particularly sensitive to particle number changing interactions, one should expect that close to T_c the influence of the Hagedorn states on ζ may become relevant. The results for ζ/s are shown in Fig. 4 where $\omega_0 = 1$ GeV and $T_c = 196$ MeV. Note that the curve computed with our statistical model displays a peak near T_c , which is not present when Hagedorn states are neglected. Our results do not change significantly if heavier resonances with $M > 40$ GeV are included.

In conclusion, we found that the inclusion of Hagedorn states strongly decreases the shear viscosity to en-

tropy density ratio of hadronic matter close to the critical temperature to values that are comparable to the string theory viscosity bound $\eta/s = 1/4\pi$. This can be easily seen from Eq. (2) because the increase in entropy density given by the Hagedorn states largely overwhelms the contribution from the additional term $(\eta/s)_{HS}$, which then significantly decreases the total ratio $(\eta/s)_{tot}$ near T_c . This indicates that the small η/s necessary to explain the large elliptic flow observed at RHIC could be already reached in the confined phase. A possible further study of the relationship between Hagedorn states and the shear viscosity could be done using the cross sections discussed in [38]. Our statistical model provided a good description of the recent lattice results [24] for the trace anomaly close to $T_c = 196$ MeV and also matched up to the lattice result for $c_s^2(T \sim T_c)$. An estimate for the bulk viscosity using the formula derived in [25, 27] indicates that the massive Hagedorn resonances lead to a peak in ζ/s close to $T_c = 196$ MeV, which will not be reproduced by statistical models that do not include these highly excited states.

Acknowledgements: We thank G. Torrieri, K. Redlich, and S. Bass for interesting discussions. J.N. acknowledges support from US-DOE Nuclear Science Grant No. DE-FG02-93ER40764.

-
- [1] J. Adams *et al.* [STAR Collaboration], Nucl. Phys. A **757**, 102 (2005); B. B. Back *et al.*, Nucl. Phys. A **757**, 28 (2005); I. Arsene *et al.* [BRAHMS Collaboration], Nucl. Phys. A **757**, 1 (2005); K. Adcox *et al.* [PHENIX Collaboration], Nucl. Phys. A **757**, 184 (2005).
 - [2] U. W. Heinz and P. F. Kolb, Nucl. Phys. A **702**, 269 (2002); D. Teaney, J. Lauret and E. V. Shuryak, arXiv:nucl-th/0110037; D. Teaney, Phys. Rev. C **68**, 034913 (2003); A. Adare *et al.* [PHENIX Collaboration], Phys. Rev. Lett. **98**, 172301 (2007); P. Romatschke and U. Romatschke, Phys. Rev. Lett. **99**, 172301 (2007); Z. Xu, C. Greiner and H. Stoecker, Phys. Rev. Lett. **101**, 082302 (2008); H. Song and U. W. Heinz, Phys. Lett. B **658**, 279 (2008).
 - [3] M. Gyulassy and L. McLerran, Nucl. Phys. A **750**, 30 (2005); E. V. Shuryak, Nucl. Phys. A **750**, 64 (2005).
 - [4] G. Policastro, D. T. Son and A. O. Starinets, Phys. Rev. Lett. **87**, 081601 (2001).
 - [5] J. M. Maldacena, Adv. Theor. Math. Phys. **2**, 231 (1998) [Int. J. Theor. Phys. **38**, 1113 (1999)].
 - [6] P. Kovtun, D. T. Son and A. O. Starinets, Phys. Rev. Lett. **94**, 111601 (2005).
 - [7] T. D. Cohen, Phys. Rev. Lett. **99**, 021602 (2007); D. T. Son, Phys. Rev. Lett. **100**, 029101 (2008); T. D. Cohen, Phys. Rev. Lett. **100**, 029102 (2008); A. Dobado, F. J. Llanes-Estrada and J. M. T. Rincon, AIP Conf. Proc. **1031**, 221 (2008).
 - [8] A. Dobado and F. J. Llanes-Estrada, Eur. Phys. J. C **51**, 913 (2007).
 - [9] H. B. Meyer, Phys. Rev. D **76**, 101701 (2007).
 - [10] Z. Xu and C. Greiner, Phys. Rev. C **71**, 064901 (2005); **76**, 024911 (2007).
 - [11] Z. Xu and C. Greiner, Phys. Rev. Lett. **100**, 172301 (2008).
 - [12] L. P. Csernai, J. I. Kapusta and L. D. McLerran, Phys. Rev. Lett. **97**, 152303 (2006).
 - [13] M. Prakash, M. Prakash, R. Venugopalan, and G. Welke, Phys. Rep. **227**, 321 (1993); see also S. Gavin, Nucl. Phys. A **435**, 826 (1985).
 - [14] P. Arnold, G. D. Moore and L. G. Yaffe, JHEP **0305**, 051 (2003).
 - [15] A. Muronga, Phys. Rev. C **69**, 044901 (2004).
 - [16] K. Itakura, O. Morimatsu and H. Otomo, Phys. Rev. D **77**, 014014 (2008).
 - [17] M. I. Gorenstein, M. Hauer and O. N. Moroz, Phys. Rev. C **77**, 024911 (2008).
 - [18] D. Fernandez-Fraile and A. G. Nicola, Int. J. Mod. Phys. E **16**, 3010 (2007).
 - [19] J. W. Chen, Y. H. Li, Y. F. Liu and E. Nakano, Phys. Rev. D **76**, 114011 (2007); J. W. Chen and E. Nakano, Phys. Lett. B **647**, 371 (2007).
 - [20] A. Dobado, F. J. Llanes-Estrada and J. M. Torres-Rincon, arXiv:0803.3275 [hep-ph].
 - [21] R. Hagedorn, Nuovo Cim. Suppl. **6**, 311 (1968); see P. Blanchard, S. Fortunato and H. Satz, Eur. Phys. J. C **34**, 361 (2004); W. Broniowski, W. Florkowski and L. Y. Glozman, Phys. Rev. D **70**, 117503 (2004).
 - [22] J. Noronha-Hostler, C. Greiner and I. A. Shovkovy, Phys. Rev. Lett. **100**, 252301 (2008).
 - [23] J. Noronha-Hostler, C. Greiner and I. A. Shovkovy, to appear.
 - [24] M. Cheng *et al.*, Phys. Rev. D **77**, 014511 (2008).
 - [25] D. Kharzeev and K. Tuchin, arXiv:0705.4280 [hep-ph].
 - [26] H. B. Meyer, Phys. Rev. Lett. **100**, 162001 (2008).
 - [27] F. Karsch, D. Kharzeev and K. Tuchin, Phys. Lett. B **663**, 217 (2008).
 - [28] A. Hosoya and K. Kajantie, Nucl. Phys. B **250**, 666 (1985); P. Danielewicz and M. Gyulassy, Phys. Rev. D **31**, 53 (1985); S. Jeon, Phys. Rev. D **52**, 3591 (1995).
 - [29] P. Arnold, C. Dogan and G. D. Moore, Phys. Rev. D **74**, 085021 (2006).
 - [30] C. Spieles, H. Stoecker and C. Greiner, Eur. Phys. J. C **2**, 351 (1998).
 - [31] F. Reif, *Fundamentals of Statistical and Thermal Physics* (McGraw-Hill, Singapore, 1965).
 - [32] S. Pratt, Phys. Rev. C **49**, 2722 (1994); D. H. Rischke and M. Gyulassy, Nucl. Phys. A **608**, 479 (1996).
 - [33] R. Hagedorn and J. Rafelski, Phys. Lett. B **97**, 136 (1980).
 - [34] G. Torrieri, B. Tomasik and I. Mishustin, Phys. Rev. C **77**, 034903 (2008); G. Torrieri and I. Mishustin, Phys. Rev. C **78**, 021901 (2008); R. J. Fries, B. Muller and A. Schafer, Phys. Rev. C **78**, 034913 (2008).
 - [35] P. J. Ellis, J. I. Kapusta and H. B. Tang, Phys. Lett. B **443**, 63 (1998); I. A. Shushpanov, J. I. Kapusta and P. J. Ellis, Phys. Rev. C **59**, 2931 (1999).
 - [36] S. S. Gubser, A. Nellore, S. S. Pufu and F. D. Rocha, Phys. Rev. Lett. **101**, 131601 (2008); G. D. Moore and O. Saremi, JHEP **0809**, 015 (2008); H. B. Meyer, arXiv:0805.4567 [hep-lat]; C. Sasaki and K. Redlich, arXiv:0806.4745 [hep-ph]; K. Huebner, F. Karsch and C. Pica, arXiv:0808.1127 [hep-lat].
 - [37] D. Fernandez-Fraile and A. G. Nicola, arXiv:0809.4663 [hep-ph].
 - [38] S. Pal and P. Danielewicz, Phys. Lett. B **627**, 55 (2005).