Extremely metal-poor stars from the SDSS

H.-G. Ludwig^{1,2}, P. Bonifacio^{1,2}, E. Caffau¹, N.T. Behara^{1,2}, J.I. González Hernández^{1,2}, and L. Sbordone^{1,2}

¹Observatoire de Paris-Meudon, GEPI, 92195 Meudon Cedex, France ²CIFIST Marie Curie Excellence Team, Observatoire de Paris-Meudon

E-mail: Hans.Ludwig@obspm.fr

Abstract. We give a progress report about the activities within the CIFIST Team related to the search for extremely metal-poor stars in the Sloan Digital Sky Survey's spectroscopic catalog. So far the search has provided 25 candidates with metallicities around or smaller -3. For 15 candidates high resolution spectroscopy with UVES at the VLT has confirmed their extremely metal-poor status. Work is under way to extend the search to the SDSS's photometric catalog by augmenting the SDSS photometry, and by gauging the capabilities of X-shooter when going to significantly fainter targets.

PACS numbers: 95.75.De,95.75.Fg,95.85.Kr,97.10.Ex,97.10.Tk,97.10.Yp,97.20.Tr

1. Introduction

Extremely metal-poor (EMP) stars with [M/H] < -3 are exceedingly rare objects but provide crucial information about the first generation of stars and the chemical make-up of the early Universe. The CIFIST (Cosmological Impact of the FIrst STars) project is an EU funded Marie Curie Excellence Team hosted by Paris Observatory with the mission of searching for and analyzing EMP stars. The following is a progress report of activities within the CIFIST Team related to using the Sloan Digital Sky Survey (SDSS) as novel source of EMP candidates for high-resolution spectroscopic abundance studies of EMP stars. This includes the SDSS follow-up survey, the Sloan Extension for Galactic Understanding and Exploration (SEGUE).

Traditionally, the HK survey (Beers et al. 1985), and Hamburg-ESO survey (HES) (Wisotzki et al. 1996, Christlieb et al. 2008) are the main sources of candidates in searches for metal-poor stars. Both surveys are fairly deep (HK B < 15.5, HES B < 17.5) objective prism, low resolution spectroscopic surveys which provided about 10 000 candidates each. Follow-up medium resolution ($R \approx 2000$) spectroscopy was used for confirming EMP candidates, having typically provided yields of a few percent of confirmed EMP stars.

Data release 6 (DR6) of the SDSS (Adelman-McCarthy et al. 2008) provides photometric and spectroscopic data for about 10 000 square degrees of the sky at mostly northern Galactic latitudes. The major part of the data consists of photometry in the five SDSS filters (ugriz) for 287×10^6 unique objects. The smaller spectroscopic part consists of medium resolution ($R \approx 2000$) spectra of 218×10^3 stars earlier than type M, as well as 895×10^3 spectra of galaxies and quasars. The spectral coverage is 380– 920 nm. The spectral coverage and resolution is sufficient to identify EMP stars with high confidence making the SDSS an interesting new source for EMP targets.

2. Metal-poor stars from SDSS spectra

From the SDSS catalog we selected objects identified by the SDSS pipeline as stars, and for which spectroscopic as well as photometric information was available. We restricted the search to magnitudes g < 17 (g roughly corresponds to Johnson V) allowing to potentially obtain high-resolution spectra with 10 m class telescopes in a reasonable amount of time. We further used the g-z color as effective temperature ($T_{\rm eff}$) indicator to narrow down the selection to stars with spectral type between F and early G. We derived a purely theoretical relation between color and effective temperature from model atmospheres obtaining (g and z in magnitudes)

$$T_{\text{eff}} [\text{K}] = 7126.7 - 2844.2 (g - z) + 666.80 (g - z)^2 - 11.724 (g - z)^3$$

The rather high T_{eff} s of our targets made it likely that we would mainly select dwarfs. This was done in view of later abundance work, but also to ease the task of analyzing the SDSS spectra by assuming a typical surface gravity of log g = 4.0 (cgs). For estimating the metallicities we adapted an automatic abundance analysis code (Bonifacio & Caffau 2003) based on fitting of spectral lines. At extremely low metallicities and the resolution of the SDSS spectra, the CaII K line is essentially the only remaining metal abundance indicator, and was the prime target in our line fitting procedure. The selection of stars from DR6 based on photometric indices provided about 34 000 candidates whose metallicities were subsequently estimated with the fitting code using the photometric temperatures and assuming log g = 4.0.

Figure 1 shows that our T_{eff} -estimates are closely correlated with the estimates provided by the SDSS catalog albeit in our case shifted to about 150 K lower temperatures. Similarly, Fig. 2 shows a good correlation of the metallicity estimates, however, again biased towards lower values by about 0.2 dex in our case. To some extent the lower metallicities are expected due to our lower T_{eff} -estimates. At very low metallicities there is an extended "halo" of largely discrepant objects. Visual inspection of the spectra has shown that they are commonly objects misclassified by the SDSS pipeline, like white dwarfs or accretion disk objects with non-stellar spectral characteristics. While one might wonder about the remaining systematics in the stellar parameter estimation for our purpose of identifying EMP candidates the achieved metallicity precision was sufficient.

Figure 3 shows the metallicity distribution obtained in our selection procedure. During the course of the SDSS project, spectra of stars have been mainly taken for calibration purposes with the tendency to pick blue objects. Hence, there was a bias

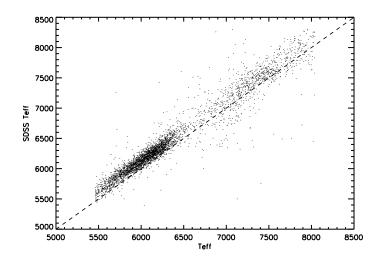


Figure 1. Comparison between effective temperatures from the SDSS catalog to ours from g - z colors. We find on average 150 K cooler temperatures.

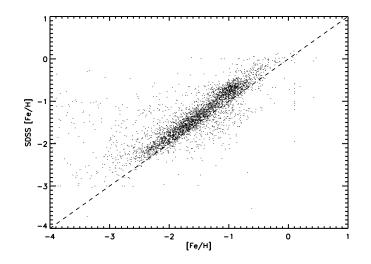


Figure 2. Comparison of metallicities from the SDSS catalog to ours obtained with the automatic line fitting code. We find on average 0.2 dex lower metallicities.

towards metal-poor objects. ugriz colors do not allow to distinguish metallicities below about -2. Arguably, (Carollo et al. 2007) the distribution at lower metallicities is thus free from selection effects, and the it reflects the intrinsic stellar distribution. Anyways, we did not attempt to investigate this issue further, and just remark that our distribution can be fitted by a power law with an index of about 0.7 in the range -4.0 < [M/H] < -2.5. At the lowest metallicities the distribution is unreliable due to the strong contamination by misclassified objects.

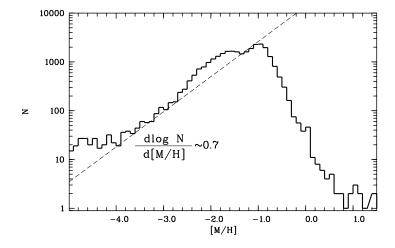


Figure 3. Metallicity distribution of 34000 photometrically selected F- to mid G-type stars. In the metallicity range -4.0 < [M/H] < -2.5 the selection follows a power law with exponent of about 0.7. The tail at lowest metallicities is an artifact due to misclassified objects.

3. High resolution follow-up spectroscopy

We obtained so far in total 6 nights of observing time at the VLT with UVES for 25 EMP candidates. For 15 objects the observations are completed, and we obtained spectra with a resolution of $R \approx 21\,000$. The abundance analysis is not completed yet so that only qualitative results can be presented here. Figure 4 shows a comparison of of three of our SDSS stars in comparison to the metal-poor dwarf CS 22888-031 which has a metallicity of [Fe/H]=-3.3. All spectra have a similar resolution, and all stars share about the same effective temperature and gravity. Most of the visible features which are not labeled are Fe lines. It is obvious that our EMP candidates are at least as metal-poor as CS 22888-031. Up to now our selection procedure has proven to be very effective, and no object with metallicity noticeably higher than expected was found in the high resolution spectroscopic follow-up.

In our sample of EMP stars from the SDSS carbon rich objects are quite common. Already expected from apparently strong G-bands in the SDSS spectra, their high carbon content has also been always confirmed by the high resolution spectra.

4. Tapping into the SDSS photometry

Unfortunately, already the rather modest number of EMP stars found so far in the SDSS spectroscopy starts to exhaust the reservoir of solid EMP candidates. One would wish to access the substantially larger reservoir of photometric data. As stated previously the SDSS photometry as such does not allow to segregate EMP stars from moderately metal-poor objects. To overcome this limitation, in a pilot study we try to augment the SDSS photometry by narrow-band photometry centered on the Ca K line. We utilized the available filter number 865 on the ESO 2.2 m telescope equipped with the Wide Field

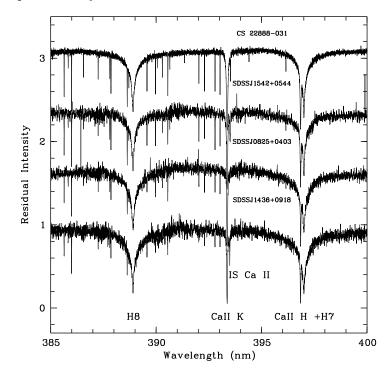


Figure 4. Comparison of UVES spectra of three EMP stars extracted from the SDSS with the known EMP dwarf CS 22888-031 ([Fe/H]=-3.3).

Imager. Figures 5 and 6 show the theoretical filter response curves for gravities typical for giants and dwarfs, respectively. The filter provides a good discrimination to low metallicities, however, not in the F-type temperature range but for cooler temperatures. In the filter we have imaged 10 square degrees of the sky which has been covered by the SDSS, and are in the process to extract the photometry. If workable, this procedure might open up a large sample of K-type stars for the search for EMP objects. We expect the technique not to be as effective as making use of SDSS-like spectra for identifying candidates, but nevertheless comparable to the yields previously obtained from the HK survey and HES.

5. Going deeper with X-shooter

Soon the X-shooter spectrograph at the VLT will see first light. X-shooter provides a wide spectral coverage with $R \approx 7000$ between the UV and 500 nm, $R \approx 12000$ from 500 to 1000 nm. This kind of resolution is not ideal but nevertheless sufficient for some abundance work. The outstanding efficiency of X-shooter allows to go to noticeably fainter targets than with UVES. We obtained two nights of Guaranteed Time Observations for testing the capabilities of X-shooter for observing EMP stars. We selected 10 candidates from the SDSS in the range 18.3 < g < 19.4 of which a subset (depending on semester) will be observed. It will be exciting to see what this machine can do for finding the most metal-poor stars in the local Universe.

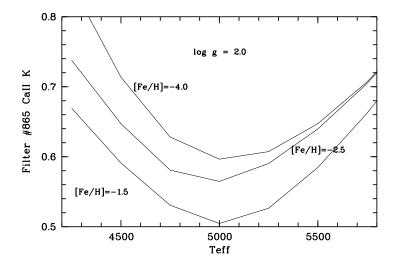


Figure 5. Response of the CaII K filter for giants.

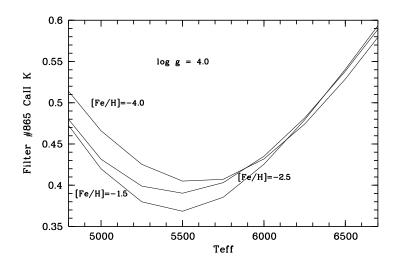


Figure 6. Response of the CaII K filter for dwarfs.

Acknowledgments

This work was made possible by financial support from EU grant MEXT-CT-2004-014265 (CIFIST) which is gratefully acknowledged.

References

Adelman-McCarthy J K, Agüeros M A, Allam S S & 160 co-authors 2008 ApJS 175, 297–313.
Beers T C, Preston G W & Shectman S A 1985 AJ 90, 2089–2102.
Bonifacio P & Caffau E 2003 A&A 399, 1183–1192.
Carollo D, Beers T C, Lee Y S, Chiba M, Norris J E, Wilhelm R, Sivarani T, Marsteller B, Munn J A, Bailer-Jones C A L, Fiorentin P R & York D G 2007 Nature 450, 1020–1025.
Christlieb N, Schörck T, Frebel A, Beers T C, Wisotzki L & Reimers D 2008 A&A 484, 721–732.
Wisotzki L, Koehler T, Groote D & Reimers D 1996 A&AS 115, 227–233.