# Grand Unification and Light Color-Octet Scalars at the LHC

Pavel Fileviez Pérez,\* Ryan Gavin,<sup>†</sup> Thomas McElmurry,<sup>‡</sup> and Frank Petriello<sup>§</sup>

University of Wisconsin–Madison, Department of Physics 1150 University Avenue, Madison, WI 53706, USA (Dated: September 11, 2008)

We study the properties and production mechanisms of color-octet scalars at the LHC. We focus on the single production of both charged and neutral members of an  $(\mathbf{8}, \mathbf{2})_{1/2}$  doublet through bottom quark initial states. These channels provide a window to the underlying Yukawa structure of the scalar sector. Color-octet scalars naturally appear in grand unified theories based on the SU(5) gauge symmetry. In the context of adjoint SU(5) these fields are expected to be light to satisfy constraints coming from unification and proton decay, and may have TeV-scale masses. One combination of their couplings is defined by the relation between the down-quark and charged-lepton Yukawa couplings. Observation of these states at the LHC gives an *upper* bound on the proton lifetime if they truly arise from this grand unified theory. We demonstrate that TeV-mass scalars can be observed over background at the LHC using boosted top quark final states, and study how well the scalar Yukawa parameters can be measured.

## I. INTRODUCTION

Many motivations exist for physics beyond the Standard Model (SM) of particle interactions. Much of the research in high-energy physics for the past decades has been driven by the principle of naturalness. This idea states that widely disparate scales in Nature, such as the electroweak and Planck scales, should not exist without some symmetry principle or dynamical mechanism to explain their ratio. Additional motivations to believe in physics beyond the SM have recently been found. These include the experimental discovery of neutrino masses and the strong indication of TeV-scale dark matter.

Recent study of physics beyond the SM has focused on the TeV scale, both because of dark matter and because of the imminent start of the experimental program at the Large Hadron Collider (LHC). Significant effort has focused on brainstorming all possible scenarios that might be observable at the LHC. Two possible questions to ask are the following. Are there forms of new physics whose observability at the LHC has not

<sup>\*</sup>Electronic address: fileviez@physics.wisc.edu

<sup>&</sup>lt;sup>†</sup>Electronic address: rgavin@wisc.edu

<sup>&</sup>lt;sup>‡</sup>Electronic address: mcelmurry@hep.wisc.edu

<sup>&</sup>lt;sup>§</sup>Electronic address: frankjp@physics.wisc.edu

been studied? Do current experimental data motivate certain types of TeV-scale physics? Several interesting answers to the second question have recently been given. An example relevant to the discussion here is the experimental absence of flavor-changing neutral currents, which suggests that new physics should satisfy the principle of minimal flavor violation (MFV). This states that the flavor structure of physics beyond the SM should be completely determined by the SM Yukawa structure [1]. Another question that arises is whether measurements at the LHC can be used to understand details of high-scale theories. Both the seesaw mechanism for neutrino masses and the near unification of SM gauge couplings suggest new physics near  $10^{15}$  GeV. Effort has been devoted to determine whether LHC results can indirectly probe these high energies.

An interesting scenario of physics beyond the SM suggested by the above questions is the possibility of a scalar sector containing more than the single Higgs doublet of the SM. One motivation for considering extended scalar sectors is purely phenomenological. Additional scalars can cause large deviations in the branching fractions of the standard Higgs boson, modifying experimental search strategies [2]. Their LHC signatures have not been extensively studied. Another motivation is that certain seldom studied scalar representations naturally satisfy the principle of minimal flavor violation (MFV). A recent analysis showed that scalars transforming as either  $(1, 2)_{1/2}$  or  $(8, 2)_{1/2}$  under the gauge group  $SU(3)_C \otimes SU(2)_L \otimes$  $U(1)_Y$  can naturally have fermionic couplings proportional to the SM Yukawa structure [3]. While the first representation is just that of the Higgs doublet, the second denotes a color-octet scalar boson not found in the SM.

Color-octet scalars also potentially provide a window to high-scale physics. The unification of the gauge interactions is one of the main motivations for physics beyond the SM, and it occurs naturally within Grand Unified Theories (GUTs). Recently, in the context of adjoint SU(5) [4], the possibility of light color octets in agreement with the constraints coming from the unification of gauge couplings and proton decay was pointed out [5]. The couplings of these states may therefore probe physics at the GUT scale. While observation of color-octet states at the LHC would not prove the existence of a GUT in Nature, it would offer the interesting possibility of correlating measurements from the LHC with future searches for proton decay.

Several studies regarding the discovery of color-octet scalars at the LHC have been performed [3, 6, 7, 8, 9]. The most promising channel appears to be pair production of either two neutral scalars or a charged pair through the partonic channel  $gg \rightarrow SS$ , where S denotes either a neutral or charged state [6]. Discovery of color-octet scalars of at least 1 TeV and likely much higher is possible at the LHC. As the QCD couplings of the scalars to the gluon are fixed by their octet representation, this mode has the advantage of being model-independent. While this is a nice feature for discovery of the state, it does not allow the structure of the

Yukawa couplings to be measured. The situation is similar to the study of the top quark at the Tevatron. The discovery mode  $p\bar{p} \rightarrow t\bar{t}$  doesn't probe the underlying Yukawa structure of the top quark. The measurement of  $V_{tb}$  requires the study of single top production.

In analogy with single top production, we investigate the use of single production of charged scalars through the partonic channel  $bg \to S^{\pm}t$  to probe the Yukawa structure of the  $(\mathbf{8}, \mathbf{2})_{1/2}$  scalar and the connection to the relation between  $Y_b$  and  $Y_{\tau}$ . It is likely that the dominant decay of the scalar is through  $S^+ \to t\bar{b}$ , leading to the production process  $pp \to S^+\bar{t} + S^-t \to t\bar{t}\bar{b} + t\bar{t}b$ . We expect the dominant background to this signal to be  $t\bar{t}j$ , as we discuss later in more detail. We perform an analysis indicating that the signal can be seen over background at the LHC, and identify the relevant kinematic features that make this possible. We also study neutral scalar resonance production through the partonic channel  $b\bar{b} \to S \to t\bar{t}$ , which can become sizable for a large scalar Yukawa coupling to the bottom quark. This channel provides another window into the Yukawa sector of the color-octet scalar. We illustrate that this can also be observed over background at the LHC. We discuss how well the scalar Yukawa couplings can be measured in these channels.

Our paper is organized as follows. We present our notation and setup, and explain how color-octet scalars provide a window to GUT-scale physics, in Section II. We discuss the various production and decay mechanisms for color-octet scalars in Section III. In Section IV we describe the details of our simulation procedure. We apply this analysis procedure to the study of single charged scalar production and neutral scalar production through the  $b\bar{b}$  initial state in Section V, and demonstrate how to separate signal from background in these two channels. We conclude in Section VI. Analytic expressions for the production and decay modes used in the analysis are given in the Appendix.

### II. MFV, GRAND UNIFICATION, AND LIGHT COLOR OCTETS

We first present some basic results relevant for studying the scalar octets at the LHC. We only discuss issues which directly affect our analysis; details on other aspects of color octets can be found in Ref. [3].

### A. Minimal flavor violation and light octets

We consider an extension of the Standard Model where the scalar sector is composed of the SM Higgs,  $H \sim (1,2)_{1/2}$ , and a color octet,  $S \sim (8,2)_{1/2}$ . In this case the extra Yukawa interactions due to the presence of the octet are given by

$$\mathcal{L}_Y = d_R \, \Gamma_D \, S^{\dagger} \, Q_L \, + \, \bar{u}_R \, \Gamma_U \, Q_L^{\alpha} \, S^{\beta} \, \epsilon_{\alpha\beta} \, + \, \text{h.c.}, \tag{II.1}$$

where

$$S = \begin{pmatrix} S^+ \\ S^0 \end{pmatrix} = \begin{pmatrix} S^+ \\ \frac{S_R^0 + i S_I^0}{\sqrt{2}} \end{pmatrix} = S^a T^a,$$
(II.2)

 $a = 1, \ldots, 8$  and  $T^a$  are the SU(3) generators. In the physical basis,

$$\mathcal{L}_{Y} = \bar{d} \left[ P_{L} \left( D_{R}^{\dagger} \Gamma_{D} U_{L} \right) - P_{R} \left( D_{L}^{\dagger} \Gamma_{U}^{\dagger} U_{R} \right) \right] S^{-} u + \bar{u} \left[ P_{R} \left( U_{L}^{\dagger} \Gamma_{D}^{\dagger} D_{R} \right) - P_{L} \left( U_{R}^{\dagger} \Gamma_{U} D_{L} \right) \right] S^{+} d + \frac{S_{R}^{0}}{\sqrt{2}} \bar{d} \left[ P_{L} \left( D_{R}^{\dagger} \Gamma_{D} D_{L} \right) + P_{R} \left( D_{L}^{\dagger} \Gamma_{D}^{\dagger} D_{R} \right) \right] d + \frac{S_{R}^{0}}{\sqrt{2}} \bar{u} \left[ P_{L} \left( U_{R}^{\dagger} \Gamma_{U} U_{L} \right) + P_{R} \left( U_{L}^{\dagger} \Gamma_{U}^{\dagger} U_{R} \right) \right] u + i \frac{S_{L}^{0}}{\sqrt{2}} \bar{d} \left[ -P_{L} \left( D_{R}^{\dagger} \Gamma_{D} D_{L} \right) + P_{R} \left( D_{L}^{\dagger} \Gamma_{D}^{\dagger} D_{R} \right) \right] d + i \frac{S_{L}^{0}}{\sqrt{2}} \bar{u} \left[ P_{L} \left( U_{R}^{\dagger} \Gamma_{U} U_{L} \right) - P_{R} \left( U_{L}^{\dagger} \Gamma_{U}^{\dagger} U_{R} \right) \right] u (II.3)$$

where the matrices  $U_L$ ,  $U_R$ ,  $D_L$  and  $D_R$  diagonalize the mass matrices for quarks.  $S^{\pm}$  denotes the charged octet scalar and  $S^0_{R,I}$  are respectively the *CP*-even and *CP*-odd neutral scalars. If we assume minimal flavor violation [3], then

$$\Gamma_U = \eta_U Y_U \text{ and } \Gamma_D = \eta_D Y_D.$$
 (II.4)

In this case the physical interactions are

$$\mathcal{L}_{Y}^{\text{MFV}} = \frac{\sqrt{2}}{v} \bar{d} \left( P_L \eta_D m_D V_{\text{CKM}}^{\dagger} - P_R \eta_U V_{\text{CKM}}^{\dagger} m_U \right) S^- u \qquad (\text{II.5})$$

$$+ \frac{\sqrt{2}}{v} \bar{u} \left( P_R \eta_D V_{\text{CKM}} m_D - P_L \eta_U m_U V_{\text{CKM}} \right) S^+ d$$

$$+ \eta_D \frac{m_D}{v} S_R^0 \bar{d}d + \eta_U \frac{m_U}{v} S_R^0 \bar{u}u + i\eta_D \frac{m_D}{v} S_I^0 \bar{d}\gamma_5 d - i\eta_U \frac{m_U}{v} S_I^0 \bar{u}\gamma_5 u,$$

where  $V_{\text{CKM}}$  is the Cabibbo-Kobayashi-Maskawa matrix, v is the SM Higgs vev, u and d are respectively the SM up- and down-type quarks, and  $m_U, m_D$  are their masses.  $\eta_U$  and  $\eta_D$  are parameters that describe the strength of the scalar couplings to matter.

The mass splittings between the charged state and the neutral members of the  $(\mathbf{8}, \mathbf{2})_{1/2}$  depend on the details of the potential describing their self-interactions and their coupling to the regular Higgs doublet. If the splitting is sufficiently large, decays such as  $S^{\pm} \rightarrow S^0 W^{\pm}$  are allowed, where  $S^0$  denotes one of the neutral scalars. Otherwise, the charged scalar will decay predominantly via  $S^+ \rightarrow t\bar{b}$  due to the couplings in Eq. II.5. An analysis of the scalar-potential parameter space allowed by current experimental constraints reveals that scalar cascade decays are unlikely [6]. We will assume in our study that the charged scalar decays only to tb pairs.

#### **B.** Adjoint SU(5) and light color octets

The existence of the color octets mentioned above can also be understood in the context of the simplest grand unified theories based on SU(5) [10]. For a review on grand unified theories and their phenomenological aspects, see Ref. [11]. In Ref. [12] it was realized that in order to have a consistent relation between the charged lepton and down quark masses in the context of renormalizable SU(5) theories, a new Higgs in the 45 representation must be introduced. In these models the Higgs sector is composed of the representations  $5_H$ ,  $24_H$  and  $45_H$ , and the relevant Yukawa interactions are given by

$$-S_{\text{Yukawa}} = \int d^4x \left( Y_1 \ 10 \ \bar{5} \ 5_H^* \ + \ Y_2 \ 10 \ \bar{5} \ 45_H^* \ + \ Y_3 \ 10 \ 10 \ 5_H \ + \ Y_4 \ 10 \ 10 \ 45_H \right) \ + \ \text{h.c.(II.6)}$$

where  $\overline{5} = (d^C, l)_L$ , and  $10 = (u^C, Q, e^C)_L$ . The masses of the SM charged fermions are

$$M_D = Y_1 \frac{v_5^*}{\sqrt{2}} + 2 Y_2 \frac{v_{45}^*}{\sqrt{2}}, \qquad (II.7)$$

$$M_E = Y_1^T \frac{v_5^*}{\sqrt{2}} - 6 Y_2^T \frac{v_{45}^*}{\sqrt{2}}, \qquad (II.8)$$

and 
$$M_U = 4 (Y_3 + Y_3^T) \frac{v_5}{\sqrt{2}} - 8 (Y_4 - Y_4^T) \frac{v_{45}}{\sqrt{2}} \equiv M_5^U + M_{45}^U$$
, (II.9)

with  $v_5/\sqrt{2} = \langle 5_H \rangle$ , and  $v_{45}/\sqrt{2} = \langle 45_H \rangle_1^{15} = \langle 45_H \rangle_2^{25} = \langle 45_H \rangle_3^{35}$ .

The color octet studied in Ref. [3] lives in the **45** representation of the SU(5) theory,  $S \subset 45_H$ . We note that  $S = \Phi_1$  in the notation of Ref. [4, 5]. Using the above Yukawa interactions we find the following interactions between the SM fermion and the octet:

$$\bar{d}_R \,\frac{(M_E - M_D^T)}{2\sqrt{2}v_{45}^*} \,S^\dagger \,Q_L, \qquad \bar{u}_R \,\frac{\sqrt{2}M_{45}^U}{v_{45}} \,Q_L^\alpha \,S^\beta \epsilon_{\alpha\beta}, \qquad (\text{II.10})$$

where

$$S_j^{i\alpha} = (45_H)_j^{i\alpha} - \frac{1}{3} \,\delta_j^i \,(45_H)_m^{m\alpha},\tag{II.11}$$

the indices i, j = 1, 2, 3 and  $\alpha = 4, 5$ . The couplings in Eq. (II.1) are then defined by

$$\Gamma_u = \sqrt{2} \frac{M_{45}^U}{v_{45}}, \quad \text{and} \quad \Gamma_d = \frac{M_E - M_D^T}{2\sqrt{2}v_{45}^*}.$$
 (II.12)

As pointed out in Ref. [13], this model has only one light Higgs doublet, and  $v_5^2 + v_{45}^2 = v^2$ .

Recently, a grand unified theory has been proposed where the neutrino masses are generated through the Type I and Type III seesaw mechanisms [4]. This predicts the existence of light color-octet scalars. This issue has been studied in detail in Ref. [5], where it was concluded that in order to satisfy the constraints coming from proton decay and unification of gauge interactions, the color octets must be very light. The

upper bound on the mass of this color octet is  $m_S < 4.4 \times 10^5$  GeV [5]. This result indicates it may be possible to produce these exotic fields at the LHC.

In order to investigate the couplings of the octets at the LHC and understand their connection to the GUT theory, we assume that at low energy the MFV hypothesis is valid. Neglecting mixings, we find

$$\eta_D = \frac{v}{4v_{45}^* m_b} \left( m_\tau - m_b \right). \tag{II.13}$$

Notice that since  $m_b(M_Z) = 2.89$  GeV,  $m_\tau(M_Z) = 1.746$  GeV [14], and  $v_{45} < v$ , the coupling  $\eta_d$  can be significantly larger than unity. Measurement of  $\eta_D$  fixes  $v_{45}$ , the vev of  $45_H$ . Determination of  $\eta_U$  then probes the Yukawa coupling  $Y_4$  that parametrizes the interaction between  $45_H$  and up-type quarks, as can be seen using Eqs. II.9 and II.12.

In order to ascertain that the color-octet scalar is coming from a GUT, information from other experiments is required. Observation of proton decay would constitute strong evidence of grand unification in Nature. Remarkably, an *upper* bound on the proton lifetime is predicted by measurement of the color-octet mass at the LHC. This is illustrated in Fig. 1, which shows the relationship between the color-octet scalar mass  $m_S$ , the GUT scale  $M_{GUT}$ , and various other mass scales of the SU(5) theory (for more details see Refs. [4, 5]). The horizontal dashed line on this plot indicates the current constraint from non-observation of proton decay, while the diagonal dashed line denotes the requirement on GUT parameters needed to obtain successful leptogenesis [13]. Regions in the upper-left portion of the figure are allowed by these constraints. Contours of constant color-octet scalar mass are horizontal lines in this figure. The important point to note is that the color-octet scalar mass fixes the maximum possible GUT scale,  $M_{GUT}^{max}$ . This determines an upper bound on the proton lifetime, as the dominant contributions to this process are the super-heavy X and Y bosons of the SU(5) theory, whose couplings are fixed by unification. For example, if  $m_S = 1$  TeV,  $M_{GUT}^{max} \approx 6 \times 10^{15}$  GeV, leading to the following bounds on the partial lifetimes:

$$\begin{aligned} \tau(p \to K^+ \bar{\nu}) &\leq 4 \times 10^{36} \text{ years;} \\ \tau(p \to \pi^+ \bar{\nu}) &\leq 1 \times 10^{35} \text{ years;} \\ \tau(p \to e^+ \pi^0) &\leq 5 \times 10^{34} \text{ years.} \end{aligned} \tag{II.14}$$

Measurement of  $m_S$  at the LHC then gives an unavoidable prediction for the rate of proton decay.

## III. OCTET DECAYS AND PRODUCTION MECHANISMS AT THE LHC

Several partonic production mechanisms can lead to color-octet scalar production at the LHC. Pair production processes such as  $gg \rightarrow S^+S^-$ ,  $S_RS_R$ ,  $S_IS_I$ , which depend only on the QCD coupling, were

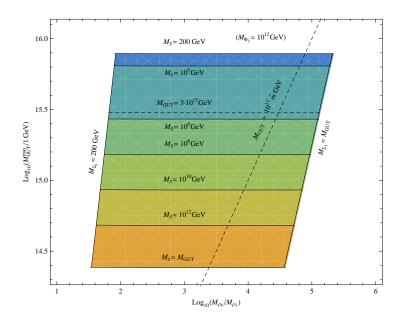


FIG. 1: Relationship between the color-octet scalar mass  $m_S$ , the maximum GUT scale  $M_{GUT}^{max}$ , and various other mass scales of the SU(5) theory. The horizontal dashed line on this plot indicates the current constraint from nonobservation of proton decay, while the diagonal dashed line denotes the requirement on GUT parameters needed to obtain successful leptogenesis. Regions in the upper-left portion of the figure are allowed by these constraints. Contours of constant color-octet scalar mass are horizontal lines in this figure. For further details see Refs. [4, 5, 13].

studied in Ref. [6]. The gluon-initiated single-production processes  $gg \to S_{R,I}$ , studied in Ref. [15], can be important for large  $\eta_U$ . If  $\eta_D$  is larger than unity, then  $b\bar{b} \to S_{R,I}$  becomes significant. Charged scalars can be singly produced via the partonic interaction  $g\bar{b} \to tS^-$  and its charge conjugate. Pair production of a charged and a neutral scalar is possible via an intermediate W boson, for example through the partonic process  $u\bar{d} \to W^+ \to S^+S_{R,I}$ , and is fixed by the  $SU(2)_L$  quantum number of the scalar doublet. We focus here on the single-production processes  $b\bar{b} \to S_{R,I}$  and  $g\bar{b} \to tS^-$  which allow measurements of  $\eta_U$ and  $\eta_D$ .

As mentioned previously, we focus on top-quark decays of the scalars,  $S^+ \to t\bar{b}$  and  $S_{R,I} \to t\bar{t}$ , as a study has indicated that the mass splitting between the scalar states is likely not large enough for cascade decays such as  $S^{\pm} \to S_{R,I}W^{\pm}$  to be important [6]. If both  $\eta_U$  and  $\eta_D$  are small, then the scalars might be stable on collider length scales, leading to missing energy and highly ionizing tracks. Scalar bound states can also occur in this case near pair-production thresholds. We do not further pursue these possibilities here.

The cross sections for the processes  $pp \to S^+S^-$  and  $pp \to tS^- + \bar{t}S^+$  are simple to derive given the interactions in Eq. (II.5). We present them below in Fig. 2 as a function of the scalar mass  $m_S$  for  $\eta_U = \eta_D = 1$ . These are leading-order results obtained using the CTEQ6L1 parton distribution functions [16].

Two things should be noted from these results. First, the cross section for  $m_S \sim 1 \text{ TeV}$  is sufficiently large to allow study of the single scalar production mode. Second, the  $S^+S^-$  production process decreases more quickly with rising scalar mass. This is simply due to the phase space behavior of each process. The di-scalar production process falls off as  $\hat{s} - 4m_S^2$ , while the single production decreases as  $\hat{s} - (m_S + m_t)^2$ , where  $\hat{s}$  is the partonic center-of-mass energy. The single charged scalar production mode may therefore extend the search reach at high  $m_S$ , although we do not pursue this possibility here.

We also study the resonant production of  $S_{R,I}$  through the partonic process  $b\bar{b} \to S_{R,I} \to t\bar{t}$ , which can become important for large values of  $\eta_D$ . For illustration we plot this cross section also in Fig. 2 assuming  $\eta_D = 40$  and  $\eta_U = 1$ . Analytic expressions for the  $bg \to S^{\pm}t$ ,  $b\bar{b} \to S_{R,I}$ , and  $gg \to S^+S^-$  partonic cross sections, as well as for the scalar decays, are given in the Appendix.

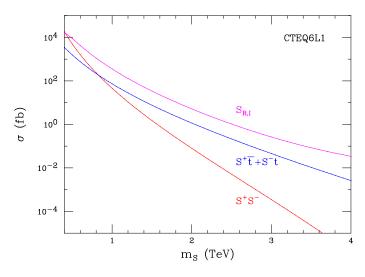


FIG. 2: Inclusive cross sections for the processes  $pp \to S^+S^-$ ,  $pp \to tS^- + \bar{t}S^+$ , and  $pp \to S_{R,I}$  through bottom quark fusion at the LHC. We have set the renormalization and factorization scales to  $\mu = m_t + m_S$  for single scalar production, to  $\mu = 2m_S$  for di-scalar production, and to  $\mu = m_S$  for single scalar production, and have used the CTEQ6L1 parton distribution functions.

## **IV. DETAILS OF SIMULATION**

To discuss production and measurement of color-octet scalars at the LHC, we must determine how well the signal can be observed over background. We describe here our procedure for estimating this.

We implement the charged and neutral scalars in MadEvent [17] using Feynman rules derived from Eq. (II.5). We set the renormalization and factorization scales on an event-by-event basis using  $\mu_R^2 = \mu_F^2 = m_t^2 + \sum p_T^2$ , where the sum runs over all objects in the final state including missing energy. After the scalar decay, the final state is  $t\bar{t}b + t\bar{t}\bar{b}$ . We decay the top quarks fully using the DECAY routine of MadEvent,

which does not preserve spin correlations. MadEvent allows spin correlations to be kept throughout the entire decay chain; we have checked on a smaller sample than that used in our full analysis, that they have a negligible effect given the cuts we use. We set  $m_S = 1 \text{ TeV}$  to illustrate the analysis procedure. We discuss later our simulation of the backgrounds. We compute all cross sections at leading order in QCD; while the next-to-leading order results for the backgrounds we will later consider are known, those for our signal processes are not. This is a conservative choice, as this procedure will tend to underestimate the obtainable statistical significance  $S/\sqrt{B}$  if the QCD corrections increase both cross sections roughly equally.

The above procedure leads to sets of parton-level events for both signal and background. We now describe our procedure of applying a simple detector simulation to these events and finding a set of cuts to extract the signal.

### A. Detector simulation

We perform a simple estimate of detector effects by applying the following four actions to our partonlevel events.

- We model the acceptances of LHC detectors by discarding objects with  $|\eta| > 2.5$ .
- To simulate the effect of imperfect energy resolution, we subject each particle in the final state to a Gaussian smearing of either its energy E or its transverse momentum  $p_T$ . We use the following smearing parameters.
  - jet-like objects (light quarks, b quarks, gluons):  $\frac{\delta E}{E} = \frac{0.8}{\sqrt{E/\text{GeV}}} \oplus 0.03.$

- electrons: 
$$\frac{\delta E}{E} = \frac{0.1}{\sqrt{E/\text{GeV}}} \oplus 0.007.$$
  
- muons:  $\frac{\delta p_T}{p_T} = 0.15 \ p_T/\text{TeV} \oplus 0.005.$ 

These values are consistent with LHC expectations [18]. After all final state objects have been smeared, the transverse momentum is recalculated. The  $p_x$  and  $p_y$  components of the missing energy are set to those values which ensure momentum conservation.

- We combine partons using a cone algorithm with  $\Delta R = 0.4$ . These combined objects are then considered jets.
- We mimic LHC capabilities for tagging heavy flavor jets by assuming *b*-jets are tagged with 60% efficiency, and that other jets fake *b*-jets with a 3% fake rate.

An alternative to the above smearing of parton-level events is to run these events through the PYTHIA parton-shower [19] and PGS detector simulation [20]. We have tested that using this other technique of showering the parton-level events with PYTHIA and then using PGS to reconstruct observable objects leads to qualitatively similar results as found with the procedure described above; a slight degradation of our figure of merit  $S/\sqrt{B}$  occurs with the alternate procedure. We present results using the smearing technique described above due to its simplicity and transparency.

#### **B.** Top reconstruction

Since the final state contains two top quarks, their reconstruction becomes an important part of the analysis. With  $m_S = 1 \text{ TeV}$ , both tops in the signal sample will be highly boosted. These should then decay into a collimated *b* quark and *W* boson. This will be instrumental in constructing a top-finding algorithm. We study the reconstruction only of events where one top quark decays leptonically or both decay hadronically, and we do not attempt to reconstruct  $\tau$  leptons. If there is a single lepton present in the final state, the *W* can be reconstructed using the lepton and missing energy and then combined with a *b*-jet to reconstruct the top quark. If there are no leptons in the final state, one can look for jets or combinations of jets with an invariant mass near that of the top. Several recent studies have used similar methods for reconstructing highly boosted top quarks [21, 22, 23, 24, 25, 26, 27]. We describe below the details of our semi-leptonic and hadronic top algorithms.

### 1. Semi-leptonic top reconstruction

The semi-leptonic algorithm is applied when there is only one lepton in the final state, either an electron or muon. Motivated by the significant boost of the top quark, we search for the jet with the smallest  $\Delta R = \sqrt{\Delta\phi^2 + \Delta\eta^2}$  separation from the lepton. We do not require the jet to be *b*-tagged. If the separation between the lepton and jet is greater than  $\Delta R_{\text{max}} = 0.6$ , the event is passed on to the hadronic top reconstruction algorithm. Otherwise, the lepton and missing energy are combined such that the longitudinal component of the missing energy is constrained by the *W* mass. There is a two-fold ambiguity in determining the longitudinal momentum; the degeneracy is broken by choosing the solution with the smallest  $\Delta R$  separation between the reconstructed *W* and the previously chosen jet. If the invariant mass of the combined jet, lepton, and missing energy falls within a window  $171 \pm 50$  GeV, the combined object is labeled a top quark.

#### 2. Hadronic top reconstruction

When no leptons are present after the semi-leptonic algorithm is performed, a purely hadronic algorithm attempts to reconstruct other top quarks in the event. If the invariant mass of any single jet falls within the top mass window  $171 \pm 50$  GeV, indicating the possibility that all of the top decay products have been combined by the jet algorithm, this jet is tagged as a top quark. Next, the two jets with the smallest  $\Delta R$ separation are found, again imposing a maximum value  $\Delta R_{\text{max}} = 0.8$ . If the invariant mass of these two jets falls within the top mass window, they are combined and tagged as a top quark. If the invariant mass of the two jets falls within the range 40–121 GeV, indicating that they may be the decay products of a W boson, they are combined provisionally, and the jet with the smallest  $\Delta R_{W,j} < \Delta R_{\text{max}}$  is found. If the invariant mass of the W candidate and the third jet falls within the top mass window, the three jets are combined and tagged as a top quark; otherwise, the combination of the first two jets to form the W candidate is undone. This algorithm continues until no further top quarks are found.

### V. ANALYSIS

#### A. Single charged scalar production

We now present results obtained by applying the above analysis procedure to the analysis of single charged scalar production via the partonic process  $gb \to S^{\pm}t \to ttb$ , where b, t can represent either quarks or antiquarks. We discuss the kinematic features that allow separation of signal from background, and estimate the obtainable statistical significance. We use  $S/\sqrt{B}$  as our statistical measure to determine whether the signal is observable over the statistical fluctuation in the expected background.

The signal is proportional to the coupling  $|\eta_U|^4/\Gamma_S \sim |\eta_U|^2$ . We set  $\eta_D = \eta_U = 1$  in this analysis. Previous studies of semi-leptonic  $t\bar{t}$  events at the LHC by the ATLAS and CMS collaborations have indicated that the  $t\bar{t}$  signal can be separated from the backgrounds of WW, WZ, ZZ, W + jets, and Z + jets, finding S/B = 65 (27) with 10 (1) fb<sup>-1</sup> [18, 22]. We therefore focus only on the  $t\bar{t}j$  background when reconstructing semi-leptonically decaying  $t\bar{t}$  pairs, assuming that the same holds true with the addition of an extra jet. Backgrounds to the fully hadronically decaying top pair are more dangerous, as QCD multijet production can lead to the same final state. Studies of fully hadronic  $t\bar{t}$  reconstruction by ATLAS and CMS have found that  $S/B \approx 1/3$  is achievable with  $1 \text{ fb}^{-1}$  [18]. Several recent studies have attempted to distinguish high invariant mass  $t\bar{t}$  pairs from QCD backgrounds using jet mass and substructure differences [26, 27], and have had some success. For example, the study of Ref. [27] found that  $S/B \approx 1$  is achievable by decomposing a hadronically decaying top quark into sub-jets and using the reconstruction of two of these to  $M_W$ ; this is similar to our technique described in Section IV B. Simulation of these pure QCD backgrounds is right now rather uncertain without LHC data to validate currently used Monte Carlo programs. In our analysis we simulate only the  $t\bar{t}j$  background to the fully hadronic mode, and present two sets of results: one using only semi-leptonically reconstructed events, and another using both semi-leptonic and hadronic events. The actual LHC capability will likely be something intermediate between these two limits when QCD multi-jet backgrounds are included. As will become clear in the following discussion, the kinematic region of interest consists of three well-separated top and bottom jets, which validates our use of the  $t\bar{t}j$  hard matrix elements without matching to a parton shower. We have checked this by passing our parton-level events through PYTHIA and PGS and finding similar results.

Imposing only the cuts  $|\eta| < 2.5$  and  $p_T > 20$  GeV for b and light jets, the signal cross section  $pp \rightarrow S^+\bar{t} + S^-t \rightarrow t\bar{t}b + t\bar{t}\bar{b}$  is 90 fb, while the  $pp \rightarrow t\bar{t} + j$ et background is 526 pb. Signal and background events were generated using MadEvent, and then decayed using the DECAY function. The analysis was performed on  $10^5$  signal events and  $5 \times 10^6 t\bar{t}j$  events. Scales were set on an event-by-event basis such that  $\mu_R^2 = \mu_F^2 = m_t^2 + \sum p_T^2$ , where the sum runs over all particles in the final state including missing energy.

We first impose the following set of cuts motivated by the kinematics of the signal process. We demand that our top reconstruction algorithm find two top quarks, and in addition require another *b*-tagged jet. We expect the top quark recoiling against the scalar to be very energetic, and we also expect the scalar decay products to be highly boosted. We also expect the signal to have a large  $\hat{s}$ . This motivates the series of kinematic cuts presented in the upper half of Table I. We have defined  $H_T$  as the scalar sum of the  $E_T$ of all visible final state objects and the  $p_T$  of the missing energy.  $t_1$  and  $b_1$  are respectively the hardest top-tagged and *b*-tagged jets, while  $t_2$  is the softer of the two top tags. We note that as this state can be discovered in the di-scalar channel, we can tune our cuts to the value of  $m_S$  measured in this other mode, as we have done here for  $m_S = 1 \text{ TeV}$  in the invariant mass cut 900 GeV  $\langle M_{b_1,t_1} \langle 1100 \text{ GeV}$ . The size of this interval is larger than the expected calorimeter resolution [18]. These numbers are for 300 fb<sup>-1</sup> of integrated luminosity. For illustration of the kinematic difference between signal and background, the  $M_{b_1,t_1}$  distribution for both with arbitrary normalization is shown in Fig. 3.

We can improve on the significance of the signal by using details of the event shape. The signal consists of a prompt top quark recoiling against the color octet scalar, which decays to another top quark and a *b*-jet. Since the scalar is heavy and is not produced with a large boost, its decay products will not typically be highly collimated with the prompt top quark. We expect the two top quarks and the *b*-jet to form a "Mercedes Benz" topology, as shown in Fig. 4. However, we find that the  $t\bar{t}j$  events that survive the above kinematic cuts have a very back-to-back  $t_1$ ,  $b_1$  pair. This motivates the further set of cuts in the lower half of

Cut	$S_l$	$S_h$	$B_l$	$B_h$
$H_T > 1000 \mathrm{GeV}$	4940	7820	$8.00 \times 10^5$	$1.26\times 10^6$
$\exists t_1, t_2, b_1$	93	283	9610	$2.85\times 10^4$
$900  {\rm GeV} < M_{b_1,t_1} < 1100  {\rm GeV}$	57	158	480	835
$\Delta R_{b_1 t_1}, \Delta R_{b_1 t_2} < 3.0$	41	126	127	230
$\cos\theta_{t_1b_1} < 0.5, \cos\theta_{t_2b_1} < 0.7$	34	111	54	144

TABLE I: Effects of cuts on cross sections; the upper half includes cuts motivated by the energy released in the interaction, while the lower half is motivated by the event topology.  $S_l$  and  $S_h$  denote the expected numbers of semi-leptonic and hadronic signal events after cuts for  $300 \text{ fb}^{-1}$  of integrated luminosity;  $B_l$  and  $B_h$  denote the same for the background.

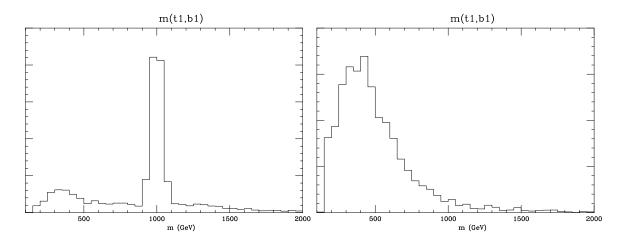


FIG. 3: Invariant mass  $M_{b_1,t_1}$  for the charged octet signal (left panel) and the  $t\bar{t}j$  background (right panel). Included are the two top tags, one *b*-tag, and  $H_T > 1000$  GeV cut of Table I. The normalization of the vertical axis is arbitrary. All scales on each plot are linear.

Table I. We have used  $\theta_{t_ib_1}$  to denote the lab frame angle between the top jets and the *b*-jet. These cuts are designed to select events with the signal characteristics described above. For illustration of the kinematic differences between signal and background, the  $\cos \theta_{t_2b_1}$  distribution for both with arbitrary normalization is shown in Fig. 5.

After imposing these cuts, we find the values of  $S/\sqrt{B}$  and S/B listed in Table II. The successive improvement in both measures is evident as the cuts are imposed. We note that the large significances obtained with only the  $H_T$  cut are large because only the  $t\bar{t}j$  background has been considered. We believe that demanding the top and b tags is crucial in reducing other backgrounds in the fully hadronic mode. It may be possible to relax the tagging requirements in the semi-leptonic mode. Observation of this signal

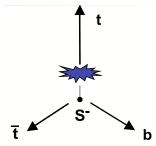


FIG. 4: "Mercedes Benz" topology of the charged scalar signal process.

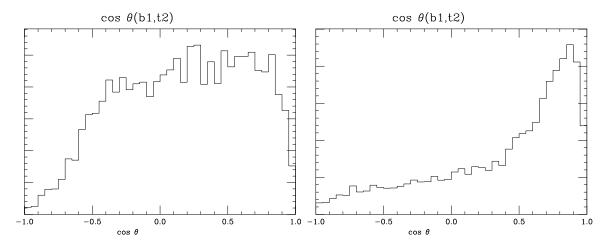


FIG. 5: Lab frame polar angle  $\cos \theta_{t_2 b_1}$  for the charged octet signal (left panel) and the  $t\bar{t}j$  background (right panel). Included are the two top tags, one *b*-tag, and  $H_T > 1000$  GeV cut of Table I. The normalization of the vertical axis is arbitrary. All scales on each plot are linear.

with  $5\sigma$  significance requires slightly more than  $300 \text{ fb}^{-1}$  if only semi-leptonic events are used, while less than  $100 \text{ fb}^{-1}$  is sufficient for discovery if hadronic tops can be implemented in the analysis. We note that this is for the value  $\eta_U = 1$ ; the significance  $S/\sqrt{B}$  scales as  $|\eta_U|^2$ , while the required luminosity for  $5\sigma$  observation scales as  $1/|\eta_U|^4$ . Unless  $\eta_U > 1$ , this is a search mode that requires a large amount of integrated luminosity. The purity of the sample after cuts, as measured by S/B, is reasonably high. We have not used all possible kinematic handles, so these results could likely be improved somewhat. For example, the invariant mass and  $p_T$  distributions of the top quarks and bottom jet could be binned and compared between signal and background, allowing the shape differences to be more fully exploited. Our goal here is only to show that observation of the signal is feasible at the LHC.

An observation of signal over background will permit measurement of the coupling  $|\eta_U|^2$ .  $\eta_U$  can be expressed via GUT-scale parameters using Eqs. (II.4) and (II.12). The obtainable precision on this parameter depends on statistical uncertainties, and on how well the signal and background cross sections can be predicted. We assume that these errors can be approximately written as fractional uncertainties in

Cut	$S_l/\sqrt{B_l}$	$S_l/B_l$	$S_{l+h}/\sqrt{B_{l+h}}$	$S_{l+h}/B_{l+h}$
$H_T > 1000 \mathrm{GeV}$	5.52	0.0062	8.89	0.0062
$\exists t_1, t_2, b_1$	0.95	0.0096	1.92	0.0099
900 GeV < $M_{b_1,t_1} < 1100$ GeV	2.60	0.12	5.93	0.16
$\Delta R_{b_1 t_1}, \Delta R_{b_1 t_2} < 3.0$	3.60	0.32	8.82	0.47
$\cos \theta_{t_1 b_1} < 0.5, \cos \theta_{t_2 b_1} < 0.7$	4.56	0.62	10.3	0.73

TABLE II: Obtained significances after successively imposing the cuts in Table I.  $S_{l+h}$  denotes the combination of semi-leptonic and fully hadronic signal events, and  $B_{l+h}$  denotes the same for the background. We assume 300 fb<sup>-1</sup> of integrated luminosity; other values of L change only  $S/\sqrt{B}$ , and can be obtained from the numbers in the table by the scaling  $\sqrt{L/300 \text{ fb}^{-1}}$ .

the signal and background cross sections, in which case the coupling uncertainty is

$$\frac{\delta |\eta_U|^2}{|\eta_U|^2} = \frac{\sqrt{S+B} \oplus F_S S \oplus F_B B}{S}.$$
(V.15)

 $F_S$  and  $F_B$  denote the fractional uncertainties for the  $S^{\pm}t$  and  $t\bar{t}j$  cross sections, respectively. We add the various components of the error in quadrature. We consider uncertainties arising from higher-order QCD effects, and begin our estimate of the errors by varying the scale choice in our calculation by a factor of two around our canonical value  $\mu = \sqrt{m_t^2 + \sum p_T^2}$  for both signal and background. These variations give some measure of the uncertainties in the leading order cross sections, which we denote as  $F_{S,B}^{\text{LO}}$ . For the inclusive cross section, we find  $F_S^{\text{LO}} \approx 0.15$  and  $F_B^{\text{LO}} \approx 0.40$ . The size of the variations are similar after the cuts are imposed, although the statistics and severity of the cuts for the background make it difficult to get a very precise estimate. Inserting these numbers into Eq. (V.15), and assuming 300 fb<sup>-1</sup>, leads to  $\delta S/S = 0.72$  for only semi-leptonic decays and  $\delta S/S = 0.58$  when hadronic decays are added. Not only is a precise determination of the color-octet Yukawa impossible, it would be difficult to ascertain that a signal was even present.

The above discussion clearly indicates that knowledge of the higher-order QCD corrections to both signal and background is required for interpretation of the measurement. The next-to-leading order QCD corrections to the signal are unknown, but are straightforward to calculate. We study below the precision in the signal rate that can be obtained assuming  $F_S = 0.05$  and  $F_S = 0.10$ , which we consider reasonable estimates of the residual error after next-to-leading order QCD corrections are included. The next-to-leading order QCD corrections to the  $t\bar{t}j$  background are known [28]. However, a flexible numerical program that allows the imposition of phase-space constraints has not yet been released. In lieu of a better solution, we estimate the uncertainty of our background using the inclusive cross section. We first note using Ref. [28] that varying the leading-order cross section about a fixed scale by a factor of 2 also gives an approximate uncertainty of  $\pm 40\%$ , as does the variation about the running scale used in our analysis. We then estimate that the residual scale variation of the next-to-leading order result is  $\pm 10-20\%$ . Other handles on the normalization of this background will be available at the LHC. Significant statistics outside the signal region exist to normalize simulation predictions and determine the partonic luminosities that contribute. We consider below  $F_B = 0.10$  and  $F_B = 0.20$  as estimates of the obtainable precision in the background prediction. We have not included experimental systematics in our error estimate; these will certainly affect our results. It should be possible to gain control over these effects using the significant statistics outside the signal region.

We present in Table III the expected accuracy in the measurement of the coupling for the various error estimates discussed above. The limiting statistical precision for  $\eta_U = 1$  assuming 300 fb<sup>-1</sup> is ±14% if all top modes can be used, and ±28% if only the semi-leptonic decays are included. With the possibly optimistic assumption that the background can be controlled with ±10% precision via a combination of next-to-leading order QCD and extrapolation from signal-free phase space regions, a precision of 19% in the color-octet coupling is possible with 300 fb<sup>-1</sup> and  $\eta_U = 1$  using all top modes. This becomes 8% if  $\eta_U = 2$ . The more pessimistic assumption of ±20% precision leads to measurements of 31% precision for  $\eta_U = 1$ and 10% for  $\eta_U = 2$ . We caution the reader again regarding several omissions in our limited analysis; inclusion of experimental systematics will degrade the obtainable precisions, while more thoroughly using the shape differences between signal and background will improve the results.

$F_S$	$F_B$	$rac{\delta  \eta_U ^2}{ \eta_U ^2}$ (semi)	$\frac{\delta  \eta_U ^2}{ \eta_U ^2} \text{ (all)}$	$rac{\delta  \eta_U ^2}{ \eta_U ^2}$ (semi)	$\frac{\delta  \eta_U ^2}{ \eta_U ^2} \text{ (all)}$
		$\eta_U =$	= 1	$\eta_U$ =	= 2
0	0	0.28	0.14	0.10	0.05
0.05	0.10	0.33	0.19	0.12	0.08
0.05	0.20	0.43	0.31	0.14	0.10
0.10	0.10	0.34	0.21	0.15	0.12
0.10	0.20	0.44	0.32	0.16	0.13
0.15	0.40	0.72	0.58	0.24	0.21

TABLE III: Accuracy of signal measurement for single charged scalar production assuming various estimates of the errors in signal and background predictions. We have included results assuming 300 fb<sup>-1</sup> of integrated luminosity for the choices  $\eta_U = 1, 2$ . Included are results using only semi-leptonic events (labeled semi) and results obtained using all events (labeled all).

## **B.** $b\bar{b} \rightarrow S_{R,I} \rightarrow t\bar{t}$ resonant production

Another possible mode providing insight to GUT physics is resonant production of the neutral scalars through the partonic process  $b\bar{b} \rightarrow S_{R,I} \rightarrow t\bar{t}$ . This process is proportional to the coupling combination  $\eta_{bb} \equiv |\eta_U \eta_D|^2 / \Gamma_S$ . This production mode is normally suppressed by  $m_b^2 / v^2$ , but can become sizable with large couplings. We take  $\eta_D = 40$  and  $\eta_U = 1$  to simulate this possibility. We note that the widths depend differently on  $\eta_{U,D}$  than the cross section, so different choices that leave the product  $|\eta_U \eta_D|$  unchanged will lead to different results.

An important constraint on the parameter  $|\eta_U \eta_D|$  is the decay  $b \to s\gamma$ . Within the framework of minimal flavor violation, the overall coupling for this decay goes like  $\eta_U \eta_D V_{tb}$ , where  $V_{tb}$  denotes the (3, 3) element of the CKM matrix. For  $\eta_D = 40$ , the constraints arising from  $b \to s\gamma$  on  $m_S$  within minimal flavor violation are several TeV [3], pushing this state beyond the reach of the LHC. If minimal flavor violation is not assumed, then  $V_{tb}$  is replaced with an element of an arbitrary mixing matrix, which can be much smaller than  $V_{tb} \approx 1$ , permitting  $m_S = 1$  TeV. We assume  $m_S = 1$  TeV to allow for this possibility at the LHC.

Our study of this channel proceeds similarly to the charged scalar analysis. The leading order cross section for this process is 290 fb, several times larger than the loop-induced process  $gg \rightarrow S_{R,I} \rightarrow t\bar{t}$  studied in Ref. [15]. We focus on the  $t\bar{t}$  background, again relying on previous studies that have indicated that other backgrounds can be suppressed in the semi-leptonic mode [18, 22] and with the previously discussed caveats on the fully hadronic mode. The cross section at leading order for  $t\bar{t}$  production at the LHC is 640 pb. We present results for both the semi-leptonic and fully hadronic channels, as previous studies have shown that suppression of QCD multi-jet backgrounds is possible [26, 27]. We slightly tweak the parameters in our top reconstruction algorithm to account for the different kinematics of this process with respect to the single charged scalar production: we set  $\Delta R_{\text{max}} = 0.8$  in the semi-leptonic top reconstruction and  $\Delta R_{\text{max}} = 1.1$ in the hadronic top reconstruction. We study this mode using a sample of  $10^4$  signal events and  $10^6 t\bar{t}$ background events.

Cut	$S_l$	$S_h$	$B_l$	$B_h$
$H_T > 900 \text{ GeV}$	1500	4930	$6.22 \times 10^4$	$1.96\times 10^5$
$\exists t_1, t_2$	494	2840	$2.37\times 10^4$	$1.20\times 10^5$
$950{\rm GeV} < M_{t_1,t_2} < 1050{\rm GeV}$	374	2380	5050	$2.81\times10^4$

TABLE IV: Effects of kinematic cuts on cross sections.  $S_l$  and  $S_h$  denote the expected numbers of semi-leptonic and hadronic signal events after cuts for 100 fb<sup>-1</sup> of integrated luminosity;  $B_l$  and  $B_h$  denote the same for the background.

We present in Table IV the effect of the reconstruction on the signal and background processes assuming  $100 \text{ fb}^{-1}$ . We demand  $H_T > 900 \text{ GeV}$  and require that our top reconstruction algorithm find two top candidates. We also demand that the invariant mass reconstruct to the scalar mass. The results for  $S/\sqrt{B}$  and S/B obtained after each successive cut are shown in Table V; we again note that the large significances obtained with only the  $H_T$  cut are illusory, as we believe the top tags are required to suppress other sources of background, at least in the fully hadronic mode. Our results indicate that observation is possible using only the semi-leptonic mode with  $100 \text{ fb}^{-1}$ ; the significance is over 10 if the hadronic events can be used. We present in Table VI a study of the estimated accuracy of the signal measurement using Eq. (V.15). It is clear from the S/B values appearing in Table V that control of the systematic error in the background will be crucial. As it should be possible to extrapolate the background from the  $M_{t_1,t_2}$  sidebands, we study the expected accuracy assuming small normalization uncertainties in the background ranging from 1–5%. If a 1% normalization uncertainty of the background is possible, then a measurement of the  $\eta_{bb}$  coupling of 24% accuracy using only semi-leptonic modes is possible. This improves to 14% if all top modes can be utilized. The estimated precision worsens dramatically as the uncertainty  $F_B$  is increased.

Cut	$S_l/\sqrt{B}$	$\overline{l_l} S_l/B_l$	$S_{l+h}/\sqrt{B_{l+h}}$	$S_{l+h}/B_{l+h}$
$H_T > 900 \mathrm{GeV}$	6.0	0.024	12.7	0.025
$\exists t_1, t_2$	3.2	0.021	8.8	0.023
$950 \mathrm{GeV} < M_{t_1, t_2} < 1050 \mathrm{GeV}$	5.3	0.074	15.1	0.083

TABLE V: Obtained significances for the neutral scalar resonance production after successively imposing the cuts in Table IV.  $S_{l+h}$  denotes the combination of semi-leptonic and fully hadronic signal events, and  $B_{l+h}$  denotes the same for the background. We assume 100 fb<sup>-1</sup> of integrated luminosity.

$F_B$	$rac{\delta\eta_{bb}}{\eta_{bb}}$ (semi)	$rac{\delta\eta_{bb}}{\eta_{bb}}$ (all)
0	0.20	0.07
0.01	0.24	0.14
0.025	0.39	0.31
0.05	0.70	0.60

TABLE VI: Accuracy of signal measurement for the neutral scalar resonances assuming various estimates of the theoretical errors in signal and background predictions. We have included results assuming 100 fb<sup>-1</sup> of integrated luminosity for the choice  $\eta_U = 1$ ,  $\eta_D = 40$ . Included are results using only semi-leptonic events (labeled semi) and results obtained using all events (labeled all).

#### VI. CONCLUSIONS

In this paper we have studied the production and detection of color-octet scalars at the LHC. We have focused on single production of both charged and neutral members of an  $(\mathbf{8}, \mathbf{2})_{1/2}$  doublet through bottomquark initiated partonic processes. Such production modes probe the Yukawa structure of the scalar sector. These scalars appear in realistic SU(5) grand unified theories where the  $\mathbf{45}_H$  representation is used to generate fermion masses for the charged fermions. One of their couplings is defined by the difference between the down quark and charged lepton Yukawa couplings. In the case of adjoint SU(5) [4], these fields are expected to be light to satisfy constraints coming from unification and proton decay, and may have TeV-scale masses. Measuring the mass of the color-octet scalar gives an upper bound on the proton lifetime. Thus, the LHC may potentially be able to probe GUT-scale physics if these states are observed.

We study observation of TeV-mass scalars using the two partonic modes  $bg \rightarrow S^{\pm}t \rightarrow t\bar{t}b$  and  $b\bar{b} \rightarrow S_{R,I} \rightarrow t\bar{t}$ . We carefully analyze whether the signal can be seen over Standard Model top-quark backgrounds at the LHC, and devise a set of cuts based on the kinematics of the signal that facilitate observation. As the final state contains boosted top quarks, we discuss their reconstruction in both semi-leptonic and hadronic decay modes. We find that observation of the charged scalar with  $S/\sqrt{B} \geq 5$  is possible with slightly more than 300 fb<sup>-1</sup> if only semi-leptonic  $t\bar{t}$  modes are used, while less than 100 fb<sup>-1</sup> is needed if fully hadronic top decays can be utilized. Observation of the  $b\bar{b} \rightarrow S_{R,I} \rightarrow t\bar{t}$  channel requires less than 100 fb<sup>-1</sup> in both cases. We roughly estimate the effect of systematic errors on the measurement of the Yukawa parameters that lead to the signal cross section, and find obtainable precisions of 10–30%, depending on the size of the couplings.

In summary, probing the color-octet scalar Yukawa structure through bottom-quark initiated processes at the LHC may potentially provide a window to GUT-scale physics, and create an interesting synergy between collider measurements and future proton-decay searches.

#### Acknowledgments

RG, TM and FP are supported by the DOE grant DE-FG02-95ER40896, Outstanding Junior Investigator Award, by the Wisconsin Alumni Research Foundation, and by the Alfred P. Sloan Foundation. The work of PFP was supported in part by the U.S. Department of Energy contract No. DE-FG02-08ER41531 and in part by the Wisconsin Alumni Research Foundation.

#### APPENDIX A: DECAY AND PRODUCTION FORMULAE

We present in this Appendix the production and decay formulae for the charged and neutral scalars used in our analysis. We begin with the decay modes. The decay rates for  $S_R$  are

$$\Gamma(S_R \to b\bar{b}) = \frac{m_S}{16\pi} \frac{|\eta_D|^2 m_b^2}{v^2},$$

$$\Gamma(S_R \to t\bar{t}) = \frac{m_S}{16\pi} \frac{|\eta_U|^2 m_t^2}{v^2} \left\{ 1 - \frac{4m_t^2}{m_S^2} \right\}^{3/2},$$

$$\Gamma_R = \frac{m_S}{16\pi} \left\{ \frac{|\eta_D|^2 m_b^2}{v^2} + \frac{|\eta_U|^2 m_t^2}{v^2} \left( 1 - \frac{4m_t^2}{m_S^2} \right)^{3/2} \right\}.$$
(A.1)

The decay rates for  $S_I$  are

$$\Gamma(S_I \to b\bar{b}) = \frac{m_S}{16\pi} \frac{|\eta_D|^2 m_b^2}{v^2},$$

$$\Gamma(S_I \to t\bar{t}) = \frac{m_S}{16\pi} \frac{|\eta_U|^2 m_t^2}{v^2} \left\{ 1 - \frac{4m_t^2}{m_S^2} \right\}^{1/2},$$

$$\Gamma_I = \frac{m_S}{16\pi} \left\{ \frac{|\eta_D|^2 m_b^2}{v^2} + \frac{|\eta_U|^2 m_t^2}{v^2} \left( 1 - \frac{4m_t^2}{m_S^2} \right)^{1/2} \right\}.$$
(A.2)

The decay rate for the charged scalar is

$$\Gamma(S^+ \to t\bar{b}) = \frac{1}{16\pi m_S^3} \frac{|\eta_U|^2 m_t^2}{v^2} (m_S^2 - m_t^2)^2.$$
(A.3)

As we only study the charged scalar in the limit  $\eta_D = 1$ , we neglect contributions from this coupling.

We now present the partonic cross sections for the relevant processes. The differential partonic cross section for charged-scalar pair production via gluon fusion studied in Fig. 2 is

$$\frac{d\hat{\sigma}(gg \to S^+S^-)}{dt} = \frac{9\pi\alpha_s^2}{4\hat{s}^4} \left( \frac{\hat{s}^2 - m_S^2\hat{s} + m_S^4 + \hat{s}t - 2m_S^2t + t^2}{(\hat{s} + t - m_S^2)^2(t - m_S^2)^2} \right) \times \left( \hat{s}^2t^2 + m_S^4\hat{s}^2 + 2m_S^4\hat{s}t + 2\hat{s}t^3 - 4m_S^2\hat{s}t^2 + t^4 + 6m_S^4t^2 - 4m_S^6t + m_S^8 - 4m_S^2t^3 \right),$$
(A.4)

where the Mandelstam variable  $t = (p_{g_1} - p_{S^+})^2 = (p_{g_2} - p_{S^-})^2$ , and  $\hat{s}$  is the partonic center of mass energy. The differential partonic cross section of  $S^+ \bar{t}$  production from  $g\bar{b}$  scattering is

$$\frac{d\hat{\sigma}(g\bar{b} \to S^{+}\bar{t})}{dt} = \frac{\alpha_{s}}{72\hat{s}^{3}} \frac{|\eta_{U}|^{2}m_{t}^{2}}{v^{2}} \left( \frac{4t^{2} - \hat{s}t + 4\hat{s}^{2} - 8tm_{t}^{2} + \hat{s}m_{t}^{2} + 4m_{t}^{4}}{(t - m_{t}^{2})^{2}(\hat{s} + t - m_{t}^{2})^{2}} \right) \times \left( m_{t}^{2}\hat{s}^{2} - \hat{s}^{2}t + 2m_{t}^{2}\hat{s}t - 2\hat{s}t^{2} - 2m_{t}^{4}\hat{s} + 2m_{S}^{2}\hat{s}t - 2m_{S}^{4}t + m_{t}^{6} - t^{3} + 2m_{S}^{2}t^{2} + 2m_{S}^{4}m_{t}^{2} - 2m_{S}^{2}m_{t}^{4} + m_{t}^{2}t^{2} - m_{t}^{4}t \right), \tag{A.5}$$

where now the Mandelstam variable  $t = (p_g - p_{\bar{t}})^2 = (p_{\bar{b}} - p_{S^+})^2$ . The differential partonic cross section for resonant top-quark pair production mediated by the neutral octet scalar,  $b\bar{b} \rightarrow S_{R,I} \rightarrow t\bar{t}$ , is as follows. The interference between the  $S_R$  and  $S_I$  exchanges vanishes, and the cross section conveniently separates into two simple expressions:

$$\frac{d\hat{\sigma}(b\bar{b} \to S_R \to t\bar{t})}{dt} = \frac{1}{72\pi} |\eta_U \eta_D|^2 \frac{m_t^2 m_b^2}{v^4} \frac{1}{(\hat{s} - m_S^2)^2 + m_S^2 \Gamma_R^2} \left(1 - \frac{4m_t^2}{\hat{s}}\right), \tag{A.6}$$

$$\frac{d\hat{\sigma}(b\bar{b} \to S_I \to t\bar{t})}{dt} = \frac{1}{72\pi} |\eta_U \eta_D|^2 \frac{m_t^2 m_b^2}{v^4} \frac{1}{(\hat{s} - m_S^2)^2 + m_S^2 \Gamma_I^2},\tag{A.7}$$

where  $\Gamma_R$  and  $\Gamma_I$  have been defined above.

- G. D'Ambrosio, G. F. Giudice, G. Isidori and A. Strumia, "Minimal flavour violation: An effective field theory approach," Nucl. Phys. B 645, 155 (2002) [arXiv:hep-ph/0207036].
- [2] For a recent example, see V. Barger, P. Langacker, M. McCaskey, M. J. Ramsey-Musolf and G. Shaughnessy, "LHC Phenomenology of an Extended Standard Model with a Real Scalar Singlet," Phys. Rev. D 77, 035005 (2008) [arXiv:0706.4311 [hep-ph]].
- [3] A. V. Manohar and M. B. Wise, "Flavor changing neutral currents, an extended scalar sector, and the Higgs production rate at the LHC," Phys. Rev. D 74, 035009 (2006) [arXiv:hep-ph/0606172].
- [4] P. Fileviez Pérez, "Renormalizable Adjoint SU(5)," Phys. Lett. B 654 (2007) 189 [arXiv:hep-ph/0702287].
- [5] P. Fileviez Pérez, H. Iminniyaz and G. Rodrigo, "Proton Stability, Dark Matter and Light Color Octet Scalars in Adjoint SU(5) Unification," Phys. Rev. D 78 (2008) 015013 arXiv:0803.4156 [hep-ph].
- [6] M. Gerbush, T. J. Khoo, D. J. Phalen, A. Pierce and D. Tucker-Smith, "Color-octet scalars at the LHC," Phys. Rev. D 77, 095003 (2008) [arXiv:0710.3133 [hep-ph]].
- [7] A. R. Zerwekh, C. O. Dib and R. Rosenfeld, "A new signature for color octet pseudoscalars at the LHC," Phys. Rev. D 77, 097703 (2008) [arXiv:0802.4303 [hep-ph]].
- [8] A. V. Manohar and M. B. Wise, "Modifications to the properties of a light Higgs boson," Phys. Lett. B 636 (2006) 107 [arXiv:hep-ph/0601212];
- [9] R. Bonciani, G. Degrassi and A. Vicini, "Scalar Particle Contribution to Higgs Production via Gluon Fusion at NLO," JHEP 0711 (2007) 095 [arXiv:0709.4227 [hep-ph]].
- [10] H. Georgi and S. L. Glashow, "Unity Of All Elementary Particle Forces," Phys. Rev. Lett. 32 (1974) 438.
- [11] P. Nath and P. Fileviez Pérez, "Proton stability in grand unified theories, in strings, and in branes," Phys. Rept. 441 (2007) 191 [arXiv:hep-ph/0601023].
- [12] H. Georgi and C. Jarlskog, "A New Lepton Quark Mass Relation In A Unified Theory," Phys. Lett. B 86 (1979) 297.
- [13] S. Blanchet and P. Fileviez Perez, "Baryogenesis via Leptogenesis in Adjoint SU(5)," JCAP 0808, 037 (2008)
   [arXiv:0807.3740 [hep-ph]].

- [14] I. Dorsner, P. Fileviez Pérez and G. Rodrigo, "Fermion Masses and the UV Cutoff of the Minimal Realistic SU(5)," Phys. Rev. D 75 (2007) 125007 [arXiv:hep-ph/0607208].
- [15] M. I. Gresham and M. B. Wise, "Color Octet Scalar Production at the LHC," Phys. Rev. D 76, 075003 (2007) [arXiv:0706.0909 [hep-ph]].
- [16] J. Pumplin, D. R. Stump, J. Huston, H. L. Lai, P. Nadolsky and W. K. Tung, "New generation of parton distributions with uncertainties from global QCD analysis," JHEP 0207, 012 (2002) [arXiv:hep-ph/0201195].
- [17] J. Alwall *et al.*, "MadGraph/MadEvent v4: The New Web Generation," JHEP **0709**, 028 (2007)
   [arXiv:0706.2334 [hep-ph]].
- [18] ATLAS and CMS technical design reports, available at http://atlas.web.cern.ch/Atlas/GROUPS/ PHYSICS/TDR/access.html and https://cmsdoc.cern.ch/cms/cpt/tdr/.
- [19] T. Sjöstrand, S. Mrenna and P. Skands, "PYTHIA 6.4 physics and manual," JHEP 0605, 026 (2006) [arXiv:hep-ph/0603175].
- [20] J. Conway, http://www.physics.ucdavis.edu/~conway/research/software/pgs/ pgs4-general.htm.
- [21] K. Agashe, A. Belyaev, T. Krupovnickas, G. Perez and J. Virzi, "LHC signals from warped extra dimensions," Phys. Rev. D 77, 015003 (2008) [arXiv:hep-ph/0612015].
- [22] V. Barger, T. Han and D. G. E. Walker, "Top Quark Pairs at High Invariant Mass A Model-Independent Discriminator of New Physics at the LHC," Phys. Rev. Lett. 100, 031801 (2008) [arXiv:hep-ph/0612016].
- [23] B. Lillie, L. Randall and L. T. Wang, "The Bulk RS KK-gluon at the LHC," JHEP 0709, 074 (2007) [arXiv:hep-ph/0701166].
- [24] W. Skiba and D. Tucker-Smith, "Using jet mass to discover vector quarks at the LHC," Phys. Rev. D 75, 115010 (2007) [arXiv:hep-ph/0701247].
- [25] U. Baur and L. H. Orr, "High pT Top Quarks at the Large Hadron Collider," Phys. Rev. D 76, 094012 (2007) [arXiv:0707.2066 [hep-ph]].
- [26] J. Thaler and L. T. Wang, "Strategies to Identify Boosted Tops," JHEP 0807, 092 (2008) [arXiv:0806.0023 [hep-ph]].
- [27] D. E. Kaplan, K. Rehermann, M. D. Schwartz and B. Tweedie, "Top Tagging: A Method for Identifying Boosted Hadronically Decaying Top Quarks," Phys. Rev. Lett. **101**, 142001 (2008) [arXiv:0806.0848 [hep-ph]].
- [28] S. Dittmaier, P. Uwer and S. Weinzierl, "NLO QCD corrections to t anti-t + jet production at hadron colliders," Phys. Rev. Lett. 98, 262002 (2007) [arXiv:hep-ph/0703120].