Late Gas accretion onto Primordial Minihalos: a Model for Leo T, Dark Galaxies and Extragalactic High-Velocity Clouds

Massimo Ricotti*

Dept. of Astronomy, University of Maryland, College Park, MD 20742

13 November 2018

ABSTRACT

In this letter we revisit the idea of reionization feedback on dwarf galaxy formation. We show that primordial minihalos with $v_{cir} < 20 \text{ km s}^{-1}$ stop accreting gas after reionization, as it is usually assumed, but in virtue of their increasing concentration and the decreasing temperature of the intergalactic medium as redshift decreases below z = 3, they have a late phase of gas accretion and possibly star formation. We expect that pre-reionization fossils that evolved on the outskirts of the Milky Way or in isolation show a bimodal star formation history with 12 Gyr old and < 10 Gyr old population of stars. Leo T fits with this scenario. Another prediction of the model is the possible existence of a population of gas rich minihalos that never formed stars. More work is needed to understand whether a subset of compact highvelocity clouds can be identified as such objects or whether an undiscovered population exists in the voids between galaxies.

Key words: Galaxies: formation – Cosmology: theory

1 INTRODUCTION

It is widely assumed that reionization of the intergalactic medium (IGM) suppresses gas accretion and galaxy formation in small mass halos with circular velocity $v_{cir} \lesssim 20 \text{ km s}^{-1}$, corresponding to a virial temperature $T_{vir} \lesssim 20,000$ K and to dark halo masses $M \lesssim 10^8 - 10^9 \,\mathrm{M_{\odot}}$ (e.g., Babul & Rees 1992; Efstathiou 1992). Hereafter, we will refer to these small halos affected by reionization feedback as "minihalos". The reason why gas accretion and star formation is suppressed in minihalos is that, after reionization, the Jeans mass in the IGM exceeds the mass of these minihalos and the IGM gas is unable to condense under the influence of their gravitational potential. Simulations of galaxy formation have confirmed this idea (e.g., Bullock et al. 2000; Gnedin 2000). However, a recently discovered dwarf galaxy - Leo T (Ryan-Weber et al. 2008) – despite having an estimated mass of about 7×10^6 M_{\odot} and having properties typical of other ultra-faint dwarf spheroidal (dSph) galaxies, contains gas and is actively forming stars at the present day. This puzzling observation prompts taking a fresh look at the problem of gas accretion onto minihalos after reionization. However, the model presented in this study stands independently of Leo T.

We show that the ability of dark minihalos to accrete gas from the IGM depends not only on the ratio of their circular velocity to the IGM sound speed, but also on their concentration, c. Typically, the concentration of a halo is $c_{vir} \sim 5$ at the redshift of

virialization but, as the halo evolves in the expanding universe, its concentration increases. The evolution of the halo concentration with redshift can be understood in the context of the theory of cosmological secondary infall of dark matter (Bertschinger 1985) and has been quantified using N-body simulations (Bullock et al. 2001; Wechsler et al. 2002). In this letter we show that primordial minihalos with $v_{cir} < 20$ km s⁻¹ stop accreting gas after reionization, as expected, but in virtue of their increasing concentration and the decreasing temperature of the IGM at z < 3, they start accreting gas from the IGM at later times. As a result, we expect that pre-reionization fossils (Ricotti & Gnedin 2005, hereafter RG05) in the Local Group have a more complex star formation history than previously envisioned. A signature of this model is a bimodal star formation history with an old (~ 12 Gyr) and a younger $(\lesssim 5 - 10 \text{ Gyr}, \text{ depending on the minihalo mass})$ population of stars. Another prediction of the model is the possible existence of minihalos containing only gas but no stars. This would revive the suggestion that some compact high-velocity clouds (CHVCs) are extragalactic objects (Blitz et al. 1999). However, the bulk of these objects may be yet undiscovered due to their faint 21 cm and H- α fluxes. The ongoing survey ALFALFA (Giovanelli et al. 2005, 2007) may be able to discover this new population of extragalactic objects. This letter is structured as follows. In § 2 and § 3 we describe our model for dark matter and gas accretion and in § 4 we apply the model to the interpretation of Leo T and observations of CHVCs. Throughout the rest of the paper we use the following cosmological parameters ($h = 0.72, \Omega_{dm} = 0.214, \Omega_b =$

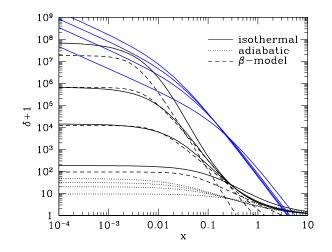


Figure 1. The overdensity profile of gas in hydrostatic equilibrium in a NFW dark matter halo virialized at $z_{vir} = 0, 3, 6$ and 10, (corresponding to halo concentrations, c = 5, 20, 35 and 50), from bottom to top respectively. The solid and dotted curves are for isothermal and adiabatic equations of state, respectively. The β -model provides a good fit to the isothermal profile by imposing the same gas density in the core. Here, the dashed lines show the *beta*-model renormalized by imposing that the mean gas overdensity in the halo is $\Delta_g = 5$ (see appendix). All halos have the same $\Gamma = T_{vir}/T_{igm} = 1$. The halo radii are normalized to unity.

 $0.0438, \sigma_8=0.796, n_s=0.963)$ from WMAP5 (Dunkley et al. 2008).

2 EVOLUTION OF THE DARK MATTER CONCENTRATION

N-body simulations show that the concentration of dark halos is, on average, $c(z) \propto (1+z)^{-1}$ (Bullock et al. 2001; Wechsler et al. 2002). Assuming a universal NFW density profile, the halo concentration at virialization, c_{vir} , has a weak dependence on the halo mass ($\propto M^{-1/6}$). If, instead, the halo profile has an inner slope that depends on the halos mass (Ricotti 2003; Ricotti & Wilkinson 2004; Ricotti et al. 2007), c_{vir} is a universal constant. Either way, although with some scatter and a dependence on the environment, the mean concentration of minihalos is $c(z) = c_{vir}(1+z_{vir})/(1+z)$, where $c_{vir} \sim 5$ and z_{vir} depends on v_{cir} and the cosmology. Using five-year WMAP cosmological parameters we have

$$v_{cir} \sim (17 \,\mathrm{km \, s^{-1}}) \left(\frac{M(z_{vir})}{10^8 \,\mathrm{M_{\odot}}}\right)^{\frac{1}{3}} \left(\frac{1+z_{vir}}{10}\right)^{\frac{1}{2}} (1)$$
$$\left(\frac{1+z_{vir}}{10}\right) \sim \frac{n}{3} \frac{\sigma_8}{0.79} \left[1-0.2 \log\left(\frac{M(z_{vir})}{10^8 \,\mathrm{M_{\odot}}}\right)\right], \quad (2)$$

where σ_8 is the variance of density perturbations at z = 0 in a sphere of 8 Mpc radius, and n is a number that expresses how rare is the initial density perturbation that produces the minihalo (*i.e.*, the number, $n\sigma$, of standard deviations from the mean). A halo virialized from the collapse of an $n\sigma$ perturbation has a typical value of the concentration $c(z, M) \approx 50(n/3)[1 - \log (M(z_{vir})/10^8 M_{\odot})^{-1/5}]/(1 + z)$. In the rest of this letter we will use this equation as a rough estimate for the concentrations of minihalos as a function of their mass and redshift. This expression does not take into account the dependences of the concentration on the local overdensity, but, qualitatively, the model is independent

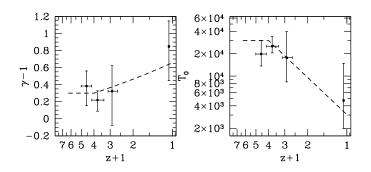


Figure 2. Redshift evolution of the equation of state (EOS) of the low density IGM from observations of Lyman- α forest (Ricotti et al. 2000). The dashed lines show the fiducial EOS used in some of our calculations. Qualitatively, our results are independent of the assumed fiducial model for the evolution of the EOS. The data point at z = 0 shows that the low redshift evolution of the IGM in regions that are not shock heated (with overdensity less than a few) is nearly adiabatic.

of the assumed value of the concentration. N-body simulations also show that present-day isolated dwarf halos have a high median concentration of $c \sim 35$ (e.g., Colín et al. 2004), in agreement with the extrapolation of the fitting formula $c(z) \propto (1 + z_f)/(1 + z)$, derived for more massive halos (e.g., Bullock et al. 2001). However, high-resolution simulations able to resolve the smallest minihalos (that are expected to have the highest concentrations) typically focus on Milky Way type systems and only a few focus on isolated minihalos in the voids.

In summary, minihalos that form at high redshift and do not merge into bigger halos until redshift z < 1 - 2, are likely to achieve a large concentration and, as a result, have a late phase of gas accretion from the IGM. The evolution in relative isolation of the minihalo also ensures that it is not tidally truncated and it does not evolve in the Warm-Hot intergalactic medium (WHIM), a phase of the IGM that has been shock heated to millions of degrees and believed to be the repository of most of the baryons at z = 0. The model has observable effects on any mini halo surviving "undigested" by a larger galaxy until $z \lesssim 1-2$ (e.g., Fig 4 shows results for 2- σ perturbations, but similar results can be derived for 1- σ perturbations). In particular, for relatively massive pre-ionization fossils the model predicts a bimodal star formation history. However, in very small mass halos significant effects are only observed in the rare high- σ perturbations. The model that fits Leo T uses a 3- σ perturbation. Future work will focus on estimating how many objects like Leo T may exist in the Local Group and explore whether and how many minihalos smaller than Leo T could be detected as extragalactic compact high velocity clouds around the Milky Way.

3 COLD GAS ACCRETION ONTO PRIMORDIAL MINIHALOS

For a given value of the parameter $\Gamma \equiv (v_{cir}/c_s^{igm})^2 \equiv T_{vir}/T_{igm}$, the density profile of the gas in a minialo depends on its concentration and on the ability of the gas to recombine and cool. Figure 1 shows the gas overdensity profile for an isothermal (solid curves) and an adiabatic (dotted curves) gas in hydrostatic equilibrium in NFW halos with different values of the concentration (the derivation of the equations for the gas density profile is shown in the appendix). If the gas condenses in the minihalo adiabatically, the overdensity in the core does not exceed 100. However,

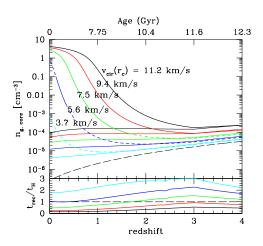


Figure 3. The evolution of the gas density in the core of dark halos virializing at $z_{vir} = 10$ with circular velocity $v_{cir} = 18, 15, 12, 9$ and 6 km s⁻¹ (from the top to the bottom). The thick curves assume an isothermal gas in the halo and the thin curves adiabatic. The curves are dashed if the gas cannot cool ($t_{rec}/t_H > 1$) and solid otherwise ($t_{rec}/t_H < 1$). The curves from the bottom to the top in the lower insert panel show t_{rec}/t_H as a function of redshift for the same halos as in the top panel. The EOS of the IGM is assume to evolve as in Fig. 2.

if the gas condenses isothermally, the overdensity can reach values $\sim 10^7$, corresponding to gas densities of $1 - 10 \text{ cm}^{-3}$ at z = 0.

If the cooling/heating time of the gas inside the minihalo is longer than the Hubble time t_H (that is the time scale for evolution of the minihalo concentration and gravitational potential), the gas is compressed and heated adiabatically (i.e., $t_{cool} \sim t_{heat} > t_H$). As shown in Figure 2, after He II reionization at $z \sim 3$, due to the Hubble expansion, the mean temperature of the IGM decreases almost adiabatically because in the low density IGM the heating time is $t_{heat} > t_H$. Similarly to the IGM, during the initial phase of gas accretion onto a minihalo, the gas is compressed adiabatically and the pressure prevents the gas density in the halo core to increase substantially above the mean IGM density. However, if the core overdensity becomes larger than a critical value, the gas starts recombining and when the neutral hydrogen fraction reaches a value $x_{HI} \gtrsim 10^{-3}$, the cooling rate increase rapidly due to Lyman- α cooling. At this point $t_{cool} < t_H$ and the gas evolution becomes nearly isothermal. The gas overdensity in the core of a minihalo can reach the large values shown in Figure 1 by the solid curves for an isothermal gas.

The cooling time for a gas at $T \gtrsim 10^4$ K is always $t_{cool} < t_{rec}$, independently of the assumed ionization fraction, temperature and density of the gas. The cooling is due to hydrogen and helium recombination lines if the gas is highly ionized by UV radiation ($x_{HI} < 10^{-3}$), or hydrogen and helium Lyman- α , otherwise. Thus, if the gas can recombine in a Hubble time, it is also able to cool efficiently. Figure 3 shows the evolution of the core gas density (top panel) and the ratio t_{rec}/t_H (bottom panel) in minihalos of circular velocity v_{cir} for an isothermal (thick lines) and adiabatic (thin lines) gas. Only if $t_{rec}/t_H < 1$, the gas is able to collapse isothermally (thick lines) and condense substantially in the minihalo core.

The recombination time is $t_{rec} = [n_{g,core}\alpha(T)]^{-1}$, where $\alpha(T)$ is the hydrogen recombination rate. Thus, at z = 0 we have $t_{rec}/t_H < 1$ if $n_{g,core} \gtrsim 10^{-4}$ cm⁻³. Using Eq. (A1), we also have $t_{rec}/t_H < 1$ if $\beta(z) > 1.5[(14/(1+z)-1]]$. Writing β as a function of v_{cir} we find that minihalos with $v_{cir} > v_{cir}^{cr}$ condense

Late Gas accretion onto Primordial Minihalos 3

isothermally. At redshift z = 0, $v_{cir}^{cr} \approx c_s^{igm} 19.5/(4.4 + c/4)$. These minihalos can be observed at 21 cm and H α wavelengths and would resemble faint CHVCs. The isothermal density profile is well approximated by a β -model (see Fig. 1, above) with core radius $r_{core} \approx 0.2r_s \approx r_{vir}/25$, where r_{vir} is the virial radius at formation. After virialization, by definition, the halo radius at redshift $z < z_{vir}$ is $r_{halo}(z) \equiv r_{vir}(c/c_{vir})$. The typical size of the gas core is

$$r_{core} \approx 140 \text{ pc} \left(\frac{v_{cir}}{17 \text{ }km/s}\right) \left(\frac{10}{1+z_{vir}}\right)^{1.5},\tag{3}$$

although, for small values of the core overdensity, most of the gas extends out to $r_{halo} \approx 18 \text{ kpc}(M/10^8 M_{\odot})^{1/3}/(1+z)$. The circular velocity, v_{cir} , at r_{core} is

$$v_{cir}(r_{core}) \approx 0.66 v_{cir}(r_{vir}) \approx 0.624 v_{cir}^{max},\tag{4}$$

where v_{cir}^{max} is the maximum circular velocity.

Small minihalos that can accrete gas from the IGM may not be able to form stars because the gas cannot cool below $T \sim 10^4$ K if the gas has low metallicity or is metal free. These halos may be stellarless as CHVCs or may be pre-reionization fossils with a 12 Gyr old stellar population, having gas but no young stars. In order to form stars the gas in the minihalo must cool below 10^4 K and develop a multi-phase ISM. If the gas is metal free, H₂ formation and cooling is unlikely to be large enough to support star formation at z = 0. This is because, in a gas of primordial composition, the absence of dust grains that typically are the main catalyst for H₂ formation, require that H₂ forms though a chemical reaction that is very slow and that involves the ion H^- as a catalyst. At z = 0the flux of the H₂ photo-dissociating background (with energies 11.3 eV $< h\nu < 13.6$ eV) that destroys very efficiently H₂, is expected to be much larger than during the dark ages at $z \sim 30$. Positive feedback processes that may be important at high-z in increasing the formation rate of H^- and H_2 are absent at z~=~0(Ricotti et al. 2002). Thus, it is unlikely that dark minihalos that were never able to form stars will be able to do that at z = 0 for the first time. However, due to the interesting possibility of Pop III formation at z < 1 this scenario should be explored in more detail to asses quantitatively what is the probability of Pop III star formation in isolated minihalos at z = 0.

Let's now estimate which level of metal pre-enrichment is necessary for star formation in gas rich minihalos. The cooling function from hyperfine transitions of oxygen and carbon depends on the gas metallicity, Z, roughly as $\Lambda_{23} \sim 10^{-3} (Z/Z_{\odot})$, where $\Lambda_{23} = 10^{-23} \text{ erg s}^{-1} \text{ cm}^3$. Thus, a necessary condition for star formation is $t_{cool} \approx (0.7 \text{ yr}) T/(n_{g,core}\Lambda_{-23}) < t_H$, that can be written as $n_{g,core} > n_{g,core}^* \approx 0.03 \text{ cm}^{-3} (Z/10^{-2} Z_{\odot})^{-1}$. The left panel in Figure 4 shows $n_{g,core}$ and N_H in minihalos that evolve isothermally at $T \sim 10^4$ K but that do not form stars (*i.e.*, candidates for extragalactic CHVCs). The horizontal lines shows the requirement for metal cooling and star formation assuming gas metallicity Z = 0.1 and $0.01 \ \text{Z}_{\odot}$. The right panel in Figure 4 shows $n_{g,core}$, N_H and M_{dyn}/M_{gas} (the dynamical mass to gas mass ratio) in the core of minihalos that are able to cool to T = 5000 K (the temperature of Leo T ISM), thus, able to form stars (i.e., $n_{g,core} > n_{g,core}^*$). The symbols show the observed value for Leo T. For $v_{cir}(r_c) = 7$ km/s, corresponding to Leo T circular velocity, the model gives a core radius $r_c \sim 80$ pc, that is slightly smaller than 100 pc measured for Leo T. The dark matter and gas mass within the core are $4 \times 10^6 \ M_{\odot}$ and $2 \times 10^5 \ M_{\odot}$, respectively, in reasonable agreement with observations of Leo T.

4 M. Ricotti

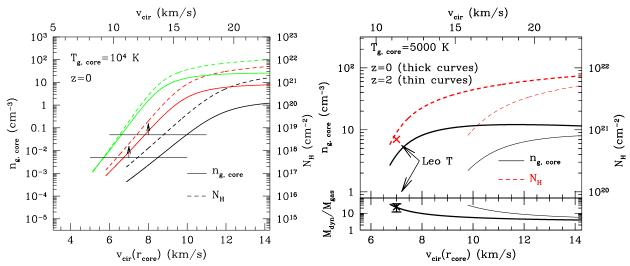


Figure 4. (Left). The gas density, $n_{g,core}$ (solid curves), and hydrogen column density, $N_H = 2r_c n_{g,core}$ (dashed curves), within the core, r_c , of a minihalo as a function its circular velocity at r_c at z = 0. The curves from the bottom to the top refer to 2, 3 and $4 - \sigma$ perturbations. The minimum v_{cir} in each curve is determined by the condition $t_{rec}/t_H < 1$, necessary for cooling to $T_{gas} \sim 10^4$ K. The horizontal lines with arrows show the requirement for cooling to temperatures below 10^4 K, necessary for initiate star formation, for gas metallicity Z = 0.1 (lower line) and $0.01 Z_{\odot}$ (higher line). (Right). Same as in the left panel but for minihalos forming from a 3- σ perturbation and able to form stars due to a gas pre-enrichment to metallicity $Z = 0.1 Z_{\odot}$ and reaching a gas temperature $T_{q,core} = 5000$ K. The thick curves and thin curves refer to halos observed at redshift z = 0 and z = 2, respectively.

4 CONCLUSIONS & DISCUSSION

Although Leo T contains gas, it properties as similar to those of other ultra-faint dSph galaxies and quite different from those of more massive dwarf irregular galaxies (Bovill & Ricotti 2008). Its properties are consistent with those of pre-ionization fossils but, in the context of this model, it is difficult to understand how it could hold on to its gas.

We point out that dark minihalos with large concentration are able to accrete gas from the IGM more efficiently than lower concentration halos of the same mass. The concentration of a halo depends on the redshift of virialization as $c(z) \propto (1+z_{vir})/(1+z)$. Thus, as a result of their growing concentration, early forming minihalos, although affected by reionization feedback, may have a late phase of cold gas accretion from the IGM and form stars (perhaps for the first time) at z < 1. This model explains all the observed properties of Leo T. Having a distance of 420 kpc from the Milky Way, Leo T is just starting to fall into the Milky Way halo, thus it is likely to have evolved in isolation (fulfilling a requirement of the model) and unlikely to have been tidally stripped. Recent observations suggest that Leo T has a bimodal SFH (de Jong et al. 2008) with a > 12 Gyr population and a 9 Gyr population (with SF continuing until few Myrs ago), in agreement with our expectation of a late phase of accretion from the IGM. The bimodality of the SFH should be most pronounced in minihalos with the lowest v_{cir} , gradually disappearing as v_{cir} increases toward the 20 km s⁻¹ threshold for pre-reionization fossils (RG05). Leo T has a gas velocity dispersion $\sim 7 \text{ km s}^{-1}$, that, according to our model, implies a dark halo with maximum circular velocity of 11 km s⁻¹ (Eq. 4). Leo T has a core radius $r_c \sim 100$ pc, $M_{dyn}/M_g \sim 8 - 10$ (Simon & Geha 2007; Ryan-Weber et al. 2008) and maximum H I column density $N_H = 7 \times 10^{20} \text{ cm}^{-2}$. These values are all in agreement with our model as shown in § 3 and right panel in Fig. 4. If future observations will show that the dark halo of Leo T has $v_{cir}^{max} > 20 \text{ km s}^{-1}$ or its SFH does not show any decline after 12 Gyr ago, our model for Leo T will be disproved.

Minihalos smaller than the one hosting Leo T can also accrete gas from the IGM at z < 1, but may not be able to form stars. Sufficiently small minihalos are likely to be dark and, if they evolved in isolation, the IGM around them would be nearly metal-free. Cosmological simulations show that the fraction of primordial minihalos that host a luminous galaxy decreases steeply with decreasing v_{cir} : $f(lum) \sim min[1, 50\% (v_{cir}/10 \text{ km/s})^{4.6}]$ (Ricotti et al. 2008). A fraction of dark minihalos may be able to accrete gas from the IGM but, if the gas density in their core is below the threshold required for star formation, these objects will resemble CHVCs. Additional work is needed to determine whether our model is fully consistent with the properties of known CHVCs (Blitz et al. 1999; Braun & Burton 1999; Robishaw et al. 2002), however the typical column densities we predict in Fig. 4(left panel) are in agreement with a subset of existing observations. The typical size and size distribution of CHVCs may agree with the model assuming a mean distance of minihalos of 1 Mpc. We estimate that realistic extension of the diffuse gas in dark minihalos are $\lesssim 5 - 10$ kpc. This may exclude several known CHVC and/or set an upper limit for their distance from the Milky Way. More extended extragalactic CHVCs are possible for minihalo masses $M > 10^8 \text{ M}_{\odot}$ that are likely to be luminous. In addition this scenario for more massive minihalos has already been investigated by previous studies and found not fully satisfactory (Sternberg et al. 2002; Maloney & Putman 2003; Putman et al. 2003). More work in this area is also motivated by the ongoing survey ALFALFA (Giovanelli et al. 2005, 2007) that may be able to discover a even fainter population of extragalactic CHVCs. Hence, future work shall focus on estimating the number, flux and size distribution of gas rich minihalos in the Local Volume and the local voids, producing synthetic maps for 21 cm and H- α wavelengths.

APPENDIX A: GAS DENSITY PROFILE IN NFW POTENTIAL

In this appendix we derive the equations describing the density profile of intergalactic gas inside a dark minihalo. Although, the IGM density, temperature and dark halo potential evolve with redshift, the assumption of quasi-hydrostatic equilibrium is a good approximation within the halo radius. Expressing the halo radius as $r_{halo} = v_{cir} t_H / (4\Delta_{dm})^{1/2}$, where $\Delta_{dm} \sim 178$ is the halo overdensity and t_H is the Hubble time, we find that $t_{cros} < t_H$ (where $t_{cros} = r_{halo}/c_s^{igm}$ is the halo crossing time) if $\Gamma = (v_{cir}/c_s^{igm})^2 < (4\Delta_{dm}) \sim 800$. In this letter we are interested in halos with $\Gamma \stackrel{<}{_\sim} 1,$ thus $t_{cros}\,<\,t_H$ and we can safely assume quasi-hydrostatic equilibrium in order to calculate the gas density profile. We assume a NFW density profile, $\rho \propto 1/[cx(1+cx)^2]$, with $x \equiv r/r_{halo}$, halo concentration $c \equiv r_{halo}/r_s$, where r_s the core radius of the dark matter profile. The overdensity profile of a gas with equation of state $P = K \rho^{\gamma}$, in hydrostatic equilibrium in a NFW halo of mass M, concentration c and circular velocity, v_{cir} , is

$$1 + \delta_g(x) = \frac{\rho}{\rho_b} = \left[1 + (\gamma - 1)\ln\left(1 + \delta_g^{iso}\right)\right]^{\frac{1}{\gamma - 1}}$$
(A1)

where ρ_b is the mean IGM gas density and $1 + \delta_q^{iso}(x) = (1 + \delta_q^{iso})$ cx) $\frac{\beta}{cx}$ is the overdensity for $\gamma = 1$ (isothermal equation of state). In Eq. A1 we have normalized the density profile so that $\delta_g = 0$ at $x \to \infty$. The parameter $\beta = \Gamma c/f(c) \sim \Gamma(4.4 + 0.25c)$ determines the core overdensity (at x = 0). The gas density profile has a core with overdensity $1 + \delta_{g,core} = [1 + (\gamma - 1)\beta]^{1/(\gamma - 1)}$, that for $\gamma = 1$ is $1 + \delta_{g,core}^{iso} = e^{\beta}$. When $\delta_{g,core}^{iso} \gtrsim 10^6 - 10^7$, the normalization of the density profile becomes inaccurate because the mass inside the halo exceeds the cosmic value within the turnaround radius. In this regime the density profile must be normalized by imposing that the total gas mass within the halo equals a given fraction of the dark halo mass (this is necessary because the calculation of the gas density profile does not take into account the Hubble flow and would overestimate the gas accretion from the IGM in this regime). The β -profile $1 + \delta_{\beta}(x) =$ $\delta_c \left[1 + (5cx)^2\right]^{-3b/2}$, where $b = 0.2\beta/3$, provides a good fit to the isothermal density profile and has the advantage of being relatively easy to normalize to a constant mass $M_{gas} = 4\pi/3\Delta_g \rho_b r_h^3$, where $\Delta_q \sim 5$ is the mean gas overdensity inside the halo. The core density for the β -profile with the aforementioned normalization is $\delta_c = \Delta_g (1-b) a_1 / (a_1^{(1-b)} - b)$, with $a_1 = (c/0.2)^3$. We will use this expression in our calculations of the core density for $\gamma = 1.$

REFERENCES

- Babul, A., & Rees, M. J. 1992, MNRAS, 255, 346
- Bertschinger, E. 1985, ApJS, 58, 39
- Blitz, L., Spergel, D. N., Teuben, P. J., Hartmann, D., & Burton, W. B. 1999, ApJ, 514, 818
- Bovill, M. S., & Ricotti, M. 2008, ApJ, 693, 1859
- Braun, R., & Burton, W. B. 1999, A&A, 341, 437
- Bullock, J. S., Kolatt, T. S., Sigad, Y., Somerville, R. S., Kravtsov, A. V., Klypin, A. A., Primack, J. R., & Dekel, A. 2001, MNRAS, 321, 559
- Bullock, J. S., Kravtsov, A. V., & Weinberg, D. H. 2000, ApJ, 539, 517

Colín, P., Klypin, A., Valenzuela, O., & Gottlöber, S. 2004, ApJ, 612, 50

- de Jong, J. T. A., et al. 2008, ApJ, 680, 1112
- Dunkley, J., et al. 2008, ArXiv e-prints, 803
- Efstathiou, G. 1992, MNRAS, 256, 43P
- Giovanelli, R., et al. 2005, AJ, 130, 2598
- Giovanelli, R., et al. 2007, AJ, 133, 2569
- Gnedin, N. Y. 2000, ApJ, 542, 535
- Maloney, P. R., & Putman, M. E. 2003, ApJ, 589, 270
- Putman, M. E., Bland-Hawthorn, J., Veilleux, S., Gibson, B. K., Freeman, K. C., & Maloney, P. R. 2003, ApJ, 597, 948
- Ricotti, M. 2003, MNRAS, 344, 1237
- Ricotti, M., & Gnedin, N. Y. 2005, ApJ, 629, 259
- Ricotti, M., Gnedin, N. Y., & Shull, J. M. 2000, ApJ, 534, 41
- Ricotti, M., Gnedin, N. Y., & Shull, J. M. 2002, ApJ, 575, 49
- Ricotti, M., Gnedin, N. Y., & Shull, J. M. 2008, ApJ, 685, 21
- Ricotti, M., Pontzen, A., & Viel, M. 2007, ApJ, 663, L53
- Ricotti, M., & Wilkinson, M. I. 2004, MNRAS, 353, 867
- D 1:1 T C. L D & DI' L 2002 A L 500 L 12
- Robishaw, T., Simon, J. D., & Blitz, L. 2002, ApJ, 580, L129
- Ryan-Weber, E. V., Begum, A., Oosterloo, T., Pal, S., Irwin, M. J., Belokurov, V., Evans, N. W., & Zucker, D. B. 2008, MNRAS, 384, 535
- Simon, J. D., & Geha, M. 2007, ApJ, 670, 313
- Sternberg, A., McKee, C. F., & Wolfire, M. G. 2002, ApJS, 143, 419
- Wechsler, R. H., Bullock, J. S., Primack, J. R., Kravtsov, A. V., & Dekel, A. 2002, ApJ, 568, 52