Robust Cognitive Beamforming With Partial Channel State Information*

Lan Zhang[†], Ying-Chang Liang[‡], Yan Xin[†], and H. Vincent Poor*

Suggested Editorial Areas:

Cognitive radio, Multiple-input single-output (MISO), Partial channel state information, Power allocation, Wireless networks.

*The work is supported by the National University of Singapore (NUS) under Grants R-263-000-314-101, R-263-000-314-112, and R-263-000-478-112, by a NUS Research Scholarship, and by the U.S. National Science Foundation under Grants ANI-03-38807 and CNS-06-25637. This work was done while Y. Xin was visiting Princeton University.

[†]L. Zhang and Y. Xin are with the Department of Electrical and Computer Engineering, National University of Singapore, Singapore 118622. (email: zhanglan@nus.edu.sg; elexy@nus.edu.sg)

[‡]Y.-C. Liang is with Institute of Infocomm Research, A*STAR, 21 Heng Mui Keng Terrace, Singapore 119613. (email: ycliang@i2r.a-star.edu.sg)

*H. V. Poor is with the Department of Electrical Engineering, Princeton University, Princeton, NJ 08544, USA, (email: poor@princeton.edu).

Abstract

This paper considers a spectrum sharing based cognitive radio (CR) communication system, which consists of a secondary user (SU) having multiple transmit antennas and a single receive antenna and a primary user (PU) having a single receive antenna. The channel state information (CSI) on the link of the SU is assumed to be perfectly known at the SU transmitter (SU-Tx). However, due to loose cooperation between the SU and the PU, only partial CSI of the link between the SU-Tx and the PU is available at the SU-Tx. With the partial CSI and a prescribed transmit power constraint, our design objective is to determine the transmit signal covariance matrix that maximizes the rate of the SU while keeping the interference power to the PU below a threshold for all the possible channel realization within an uncertainty set. This problem, termed the robust cognitive beamforming problem, can be naturally formulated as a semi-infinite programming (SIP) problem with infinitely many constraints. This problem is first transformed into the second order cone programming (SOCP) problem and then solved via a standard interior point algorithm. Then, an analytical solution with much reduced complexity is developed from a geometric perspective. It is shown that both algorithms obtain the same optimal solution. Simulation examples are presented to validate the effectiveness of the proposed algorithms.

Keywords: Cognitive radio, interference constraint, multiple-input single-output (MISO), partial channel state information, power allocation, rate maximization.

I. INTRODUCTION

One of the fundamental challenges faced by the wireless communication industry is how to meet rapidly growing demands for wireless services and applications with limited radio spectrum. Cognitive radio (CR) technology has been proposed as a promising solution to tackle such a challenge [1]–[8]. In a spectrum sharing based CR network, the secondary users (SUs) are allowed to coexist with the primary user (PU), subject to the constraint, namely the interference constraint, that the interference power from the SU to the PU is less than an acceptable value. Evidently, the purpose of the imposed interference constraint is to ensure that the quality of service (QoS) of the PU is not degraded due to the SUs. To be aware of whether the interference constraint is satisfied, the SUs needs obtain knowledge of the radio environment cognitively.

In this paper, we consider a spectrum sharing based CR communication scenario, in which the SU uses a multiple-input single-output (MISO) channel and the primary user (PU) has one receive antenna.

We assume that the channel state information (CSI) about the SU link is perfectly known at the SU transmitter (SU-Tx). However, owing to loose cooperation between the SU and the PU, only the mean and covariance of the channel between the SU-Tx and the PU is available at the SU-Tx. With this CSI, our design objective is, for a given transmit power constraint, to determine the transmit signal covariance matrix that maximizes the rate of the SU while keeping the interference power to the PU below a threshold for all the possible channel realizations within an uncertainty set. We term this design problem the robust cognitive beamforming design problem.

In non-CR settings, the study of multiple antenna systems with partial CSI has received considerable attention in the past [9], [10]. Specifically, the paper [10] considers the case in which the receiver has perfect CSI but the transmitter has only partial CSI (mean feedback or covariance feedback). It was proved in [10] that the optimal transmission directions are the same as those of the eigenvectors of the channel covariance matrix. However, the optimal power allocation solution was not given in an analytical form. A universal optimality condition for beamforming was explored in [11], and quantized feedback was studied in [12].

In CR settings, power allocation strategies have been developed for multiple access channels (MAC) [13] and for point-to-point multiple-input multiple-output (MIMO) channels [14]. Particularly, the solution developed in [14] can be viewed as cognitive beamforming since the SU-Tx forms its main beam direction with awareness of its interference to the PU. A closed-form method has been present in [14]. A water-filling based algorithm is proposed in [13] to obtain the suboptimal power allocation strategy. However, the papers [13] and [14] assume that perfect CSI about the link from the SU-Tx to the PU is available at the SU-Tx. Due to loose cooperation between the SU and the PU, it could be difficult or even infeasible for the SU-Tx to acquire accurate CSI between the SU-Tx to the PU.

In this paper, we formulate the robust cognitive beamforming design problem as a semi-infinite programming (SIP) problem, which is difficult to solve directly. The contribution of this paper can be summarized as follows.

1) Several important properties of the optimal solution of the SIP problem, the rank-1 property, and the sufficient and necessary conditions of the optimal solution, are presented. These properties would transform the SIP problem into a finite constraint optimization problem.

- 3
- 2) Based on these properties, we show that the SIP problem can be transformed into a second order cone programming (SOCP) problem, which can be solved via a standard interior point algorithm.
- 3) By exploiting the geometric properties of the optimal solution, a closed-form solution for the SIP problem is also provided.

The rest of this paper is organized as follows. Section II describes the SU MISO communication system model, and the problem formulation of the robust cognitive beamforming design. Section III presents several important lemmas that are used to develop the algorithms. Two different algorithms, the SOCP based solution and the analytical solution, are developed in Section V and Section IV, respectively. Section VI presents simulation examples, and finally, Section VII concludes the paper.

The following notation is used in this paper. Boldface upper and lower case letters are used to denote matrices and vectors, respectively, $(\cdot)^H$ and $(\cdot)^T$ denote the conjugate transpose and transpose, respectively, I denotes an identity matrix, $\operatorname{tr}(\cdot)$ denotes the trace operation, and $\operatorname{Rank}(A)$ denotes the rank of the matrix A.

II. SIGNAL MODEL AND PROBLEM FORMULATION

With reference to Fig. 1, we consider a point-to-point SU MISO communication system, where the SU has N transmit antennas and a single receive antenna. The signal model of the SU can be represented as $y = h_s^H x + n$, where y and x are the received and transmitted signals respectively, h_s denotes the $N \times 1$ channel response from the SU-Tx to the SU-Rx, and n is independent and identically distributed (i.i.d.) Gaussian noise with zero mean and unit variance¹. Suppose that the PU has one receive antenna. The channel response from the SU-Tx to the PU is denoted by an $N \times 1$ vector h. Further, assume that the SU-Tx has perfect CSI for its own link, i.e., h_s is perfectly known at the SU-Tx. However, due to the loose cooperation between the SU and the PU, only partial CSI about h is assumed to be available at the SU-Tx. We assume that h_0 and R are the mean and covariance

¹Since the SU receiver cannot differentiate the interference from the PU from the background noise, the term n can be viewed as the summation of the interference and the noise. The variance of n does not influence the algorithms discussed later. Moreover, the variance of n can be measured at the SU receiver [13].

of h, respectively². In previous work [10], [15]–[17], partial CSI has been considered in two extreme cases in a non-CR setting. One is the mean feedback case, $R = \sigma^2 I$, where σ^2 can be viewed as the variance of the estimation error; and the other is the covariance feedback case, where h_0 is a zero vector. In this paper, we study the case where the SU-Tx knows both the mean and covariance of h in a CR setting.

The objective of this paper is to determine the optimal transmit signal covariance matrix such that the information rate of the SU link is maximized while the QoS of the PU is guaranteed under a robust design scenario, i.e., the instantaneous interference power for the PU should remain below a given threshold for all the h in the uncertain region. Mathematically, the problem is formulated as follows:

Robust design problem (P1):
$$\max_{S\geq 0} \log(1 + \boldsymbol{h}_s^H \boldsymbol{S} \boldsymbol{h}_s)$$

subject to: $\operatorname{tr}(\boldsymbol{S}) \leq \bar{P}$, and $\boldsymbol{h}^H \boldsymbol{S} \boldsymbol{h} \leq P_t$ for $(\boldsymbol{h} - \boldsymbol{h}_0)^H \boldsymbol{R}^{-1} (\boldsymbol{h} - \boldsymbol{h}_0) \leq \epsilon$,

where S is the transmit signal covariance matrix, \bar{P} is the transmit power budget, P_t is the interference threshold of the PU, and ϵ is a positive constant. The parameter ϵ characterizes the uncertainty of h at the SU. According to the definition of the uncertainty in [18], P1 belongs to a type of ellipsoid uncertainty problem, i.e., the uncertain parameter h is confined in a range of an ellipsoid \mathcal{H} , where $\mathcal{H}: \{h|(h-h_0)^H R^{-1}(h-h_0) \leq \epsilon\}$. Thus, the optimal solution of problem P1 can guarantee the interference power constraint of the PU for all the $h \in \mathcal{H}$, and thus the robustness of P1 is in the worst case sense [19], i.e., in the worst case channel realization, the interference constraint should also be satisfied. If the primary transmission does not exist, then the interference constraint is excluded, and thus the problem reduces to a trivial beamforming problem. Hence, we only focus on the case where the both PU and SU transmission exist.

Remark 1: An important observation is that the objective function in problem P1 remains invariant when h_s undergoes an arbitrary phase rotation. Without loss of generality, we assume, in the sequel, that h_s and h_0 have the same phase, i.e., $\text{Im}\{h_s^H h_0\} = 0$.

²Due to the cognitive property, we assume that the SU can obtain the pilot signal from the PU, and thus can detect the channel information from the PU to the SU. Moreover, since the SU shares the same spectrum with the PU, based on the channel from the PU to the SU, the statistics of the channel from the SU to the PU can be obtained [15]. Therefore, we can assume that h_0 and R are known to the SU.

Since problem P1 has a finite number of decision variable S, and is subjected to an infinite number of constraints with respect to the compact set \mathcal{H} , problem P1 is an SIP problem [20]. One obvious approach for an SIP problem is to transform it into a finite constraint problem. However, there is no universal algorithm to determine the equivalent finite constraints such that the transformed problem has the same solution as the original SIP problem. In the following section, we first study several important properties of problem P1, which would be used to transform the SIP problem into its equivalent finite constraint counterpart.

III. PROPERTIES OF THE OPTIMAL SOLUTION

The maximization problem **P1** is a convex optimization problem, and thus has a unique optimal solution. The following lemma presents a key property of the optimal solution of problem **P1** (see Appendix A for the proof).

Lemma 1: The optimal covariance matrix S for problem P1 is a rank-1 matrix.

Remark 2: Lemma 1 indicates that beamforming is the optimal transmission strategy for problem P1, and the optimal transmit covariance matrix can be expressed as $S_{\text{opt}} = p_{\text{opt}} v_{\text{opt}} v_{\text{opt}}^H$, where p_{opt} is the optimal transmit power and v_{opt} is the optimal beamforming vector with $||v_{\text{opt}}|| = 1$. Therefore, the ultimate objective of problem P1 is to determine p_{opt} and v_{opt} .

According to Lemma 1, a necessary and sufficient condition for the optimal solution of problem P1 is presented as follows (refer to Appendix B for the proof).

Lemma 2: A necessary and sufficient condition for S_{opt} to be the globally optimal solution of problem P1 is that there exists an h_{opt} such that

$$m{S}_{\mathrm{opt}} = \arg \max_{m{S},p} \log(1 + m{h}_s^H m{S} m{h}_s), \text{ subject to} : \ \mathrm{tr}(m{S}) \leq p, \ 0 \leq p \leq \bar{P}, \ m{h}_{\mathrm{opt}}^H m{S} m{h}_{\mathrm{opt}} \leq P_t,$$
 (2)

where

$$\boldsymbol{h}_{\text{opt}} = \arg \max_{\boldsymbol{h}} \boldsymbol{h}^H \boldsymbol{S}_{\text{opt}} \boldsymbol{h}, \text{ for } (\boldsymbol{h} - \boldsymbol{h}_0)^H \boldsymbol{R}^{-1} (\boldsymbol{h} - \boldsymbol{h}_0) \le \epsilon.$$
 (3)

Remark 3: The vector h_{opt} is a key element for all $h: (h-h_0)^H R^{-1} (h-h_0) \leq \epsilon$, in the sense that, for the optimal solution, the constraint $h_{\text{opt}}^H S h_{\text{opt}} \leq P_t$ dominates the whole interference constraints,

i.e., all the other interference constraints are inactive. Thus, if we can determine h_{opt} , the SIP problem P1 is transformed into a finite constraint problem (2). It is worth noting that the problem (2) has the same form as the problem discuss in [14], in which the CSI on the link of the SU and the link between SU-Tx and PU are perfectly known at the SU-Tx. However, unlike the problem in [14], h_{opt} in (2) is an unknown parameter.

In the following lemma (see Appendix C for the proof), the optimal beamforming vector $\boldsymbol{v}_{\text{opt}}$ is shown to lie in a two-dimensional (2-D) space spanned by \boldsymbol{h}_0 and the projection of \boldsymbol{h}_s into the null space of \boldsymbol{h}_0 . Define $\hat{\boldsymbol{h}} = \boldsymbol{h}_0/\|\boldsymbol{h}_0\|$ and $\hat{\boldsymbol{h}}_{\perp} = \boldsymbol{h}_{\perp}/\|\boldsymbol{h}_{\perp}\|$, where $\boldsymbol{h}_{\perp} = \boldsymbol{h}_s - (\hat{\boldsymbol{h}}^H \boldsymbol{h}_s)\hat{\boldsymbol{h}}$. Hence, we have $\boldsymbol{h}_s = a_{h_s}\hat{\boldsymbol{h}} + b_{h_s}\hat{\boldsymbol{h}}_{\perp}$ with $a_{h_s}, b_{h_s} \in \mathbb{R}$.

Lemma 3: The optimal beamforming vector \mathbf{v}_{opt} is of the form $a_v \hat{\mathbf{h}} + b_v \hat{\mathbf{h}}_{\perp}$ with $a_v, b_v \in \mathbb{R}$.

Remark 4: According to Lemma 3, we can search for the optimal beamforming vector v_{opt} on the 2-D space spanned by \hat{h} and \hat{h}_{\perp} , which simplifies the search process significantly. The optimal v_{opt} found in this 2-D space, is also the globally optimal solution of the original problem P1. As depicted in Fig. 2, problem P1 is transformed into the problem of determining the beamforming vector v_{opt} in the 2-D space and the corresponding power p_{opt} . Combining Lemma 2 and Lemma 3, it is easy to conclude that h_{opt} lies in the space spanned by \hat{h} and \hat{h}_{\perp} .

IV. SECOND ORDER CONE PROGRAMMING SOLUTION

In this section, we solve problem P1 via a standard interior point algorithm [19], [21], [22]. We first transform the SIP problem into a finite constraint problem, and further transform it into a standard SOCP form, which can be solved by using a standard software package such as SeDuMi [23]. One key observation is that if $\max_{\boldsymbol{h}\in\mathcal{H}(\epsilon)} \boldsymbol{h}^H \boldsymbol{S}\boldsymbol{h} \leq P_t$, i.e., the worst case interference constraint of P1 is satisfied, then the interference constraint of P1 holds. Combining this observation with Lemma 1, problem P1 can be transformed as:

Equivalent problem (P2):
$$\max_{p \geq 0, ||\boldsymbol{v}|| = 1} \log(1 + p\boldsymbol{h}_s^H \boldsymbol{v} \boldsymbol{v}^H \boldsymbol{h}_s)$$
subject to : $p \leq \bar{P}$,
$$\max_{\boldsymbol{h} \in \mathcal{H}(\epsilon)} p\boldsymbol{h}^H \boldsymbol{v} \boldsymbol{v}^H \boldsymbol{h} \leq P_t,$$
 (4)

where $\mathcal{H}(\epsilon) := \{ \boldsymbol{h} | \boldsymbol{h} = \boldsymbol{h}_0 + \boldsymbol{h}_1 \}$. It is clear that maximizing $\log(1 + p\boldsymbol{h}_s^H \boldsymbol{v} \boldsymbol{v}^H \boldsymbol{h}_s)$ is equivalent to maximizing $|\sqrt{p}\boldsymbol{h}_s^H \boldsymbol{v}|$. By defining $\boldsymbol{w} = \sqrt{p}\boldsymbol{v}$, the objective function can be rewritten as $|\boldsymbol{h}_s^H \boldsymbol{w}|$. Similarly, the interference power can be expressed as $|\boldsymbol{h}^H \boldsymbol{w}|^2$. Thus, problem **P2** can be further transformed to

$$\max_{\boldsymbol{w}} |\boldsymbol{h}_s^H \boldsymbol{w}|$$
subject to: $\|\boldsymbol{w}\| \leq \sqrt{\bar{P}}, \max_{\boldsymbol{h} \in \mathcal{H}(\epsilon)} |\boldsymbol{h}^H \boldsymbol{w}| \leq \sqrt{P_t}.$ (5)

According to the definition of $\mathcal{H}(\epsilon)$, we can rewrite the worst-case constraint in (5) as

$$\max_{\boldsymbol{h} \in \mathcal{H}(\epsilon)} |\boldsymbol{h}^H \boldsymbol{w}| = \max_{\boldsymbol{h}_1 \in \mathcal{H}_1(\epsilon)} |(\boldsymbol{h}_0 + \boldsymbol{h}_1)^H \boldsymbol{w}| \le \sqrt{P_t},$$
(6)

where $\mathcal{H}_1(\epsilon) := \{ \boldsymbol{h}_1 | \boldsymbol{h}_1^H \boldsymbol{R}^{-1} \boldsymbol{h}_1 \leq \epsilon \}$. By applying the triangle inequality and the fact that $\sqrt{\epsilon} \| \boldsymbol{Q} \boldsymbol{w} \| = \max |\boldsymbol{h}_1^H \boldsymbol{w}|$ for $\boldsymbol{h}_1 \in \mathcal{H}_1(\epsilon)$ (refer to Appendix D for details), the interference power can be transformed as follows:

$$|(\boldsymbol{h}_0 + \boldsymbol{h}_1)^H \boldsymbol{w}| \le |\boldsymbol{h}_0^H \boldsymbol{w}| + |\boldsymbol{h}_1^H \boldsymbol{w}| \le |\boldsymbol{h}_0^H \boldsymbol{w}| + \sqrt{\epsilon} ||\boldsymbol{Q} \boldsymbol{w}||,$$
 (7)

where $Q = \Delta^{-1/2}U$ with Δ and U being obtained by the eigenvalue decomposition of R^{-1} as $R^{-1} = U^H \Delta U$. Moreover, since the arbitrary phase rotation of w does not change the value of the objective function or the constraints, according to Remark 1 and Lemma 3, we can assume that w, h_s , and h_0 have the same phase, i.e.,

$$\text{Re}\{\boldsymbol{w}^{H}\boldsymbol{h}_{s}\} \ge 0, \text{ Im}\{\boldsymbol{w}^{H}\boldsymbol{h}_{0}\} = 0, \text{ and Im}\{\boldsymbol{w}^{H}\boldsymbol{h}_{s}\} = 0.$$
 (8)

Hence, the interference constraint can be transformed into two second order cone inequalities as follows

$$\sqrt{\epsilon} \| \boldsymbol{Q} \boldsymbol{w} \| + \boldsymbol{h}_0^H \boldsymbol{w} \le \sqrt{P_t}, \text{ and } \sqrt{\epsilon} \| \boldsymbol{Q} \boldsymbol{w} \| - \boldsymbol{h}_0^H \boldsymbol{w} \le \sqrt{P_t}.$$
 (9)

By combining (5), (9), with (8), problem P1 is transformed into the standard SOCP problem as follows

$$\max_{\boldsymbol{w}} \boldsymbol{h}_{s}^{H} \boldsymbol{w}$$
subject to : $\|\boldsymbol{w}\| \leq \sqrt{\bar{P}}$, $\operatorname{Im}\{\boldsymbol{w}^{H}\boldsymbol{h}_{0}\} = 0$, $\sqrt{\epsilon}\|\boldsymbol{Q}\boldsymbol{w}\| + \boldsymbol{h}_{0}^{H}\boldsymbol{w} \leq \sqrt{P_{t}}$, $\sqrt{\epsilon}\|\boldsymbol{Q}\boldsymbol{w}\| - \boldsymbol{h}_{0}^{H}\boldsymbol{w} \leq \sqrt{P_{t}}$. (10)

Since the parameters h_s and h_0 , and the variable w in (10) have complex values, we first convert them to its corresponding real-valued form in order to simplify the solution. Define $\tilde{w} := [\text{Re}\{w\}^T, \text{Im}\{w\}^T]^T$,

$$\begin{split} \tilde{\boldsymbol{h}}_0 &:= [\operatorname{Re}\{\boldsymbol{h}_0\}^T, \operatorname{Im}\{\boldsymbol{h}_0\}^T]^T, \ \tilde{\boldsymbol{h}}_s := [\operatorname{Re}\{\boldsymbol{h}_s\}^T, \operatorname{Im}\{\boldsymbol{h}_s\}^T]^T, \ \check{\boldsymbol{h}}_0 := [\operatorname{Im}\{\boldsymbol{h}_0\}^T, -\operatorname{Re}\{\boldsymbol{h}_0\}^T]^T, \ \operatorname{and} \ \tilde{\boldsymbol{Q}} := \begin{bmatrix} \operatorname{Re}\{\boldsymbol{Q}\} & -\operatorname{Im}\{\boldsymbol{Q}\} \\ \operatorname{Im}\{\boldsymbol{Q}\} & \operatorname{Re}\{\boldsymbol{Q}\} \end{bmatrix}. \end{split}$$

We then can rewrite the standard SOCP problem (10) as

$$\max_{\tilde{\boldsymbol{w}}} \tilde{\boldsymbol{h}}_{s}^{H} \tilde{\boldsymbol{w}}$$
subject to : $\|\tilde{\boldsymbol{w}}\| \leq \sqrt{\bar{P}}, \ \check{\boldsymbol{h}}_{0}^{H} \tilde{\boldsymbol{w}} = 0, \ \sqrt{\epsilon} \|\tilde{\boldsymbol{Q}} \tilde{\boldsymbol{w}}\| + \tilde{\boldsymbol{h}}_{0}^{H} \tilde{\boldsymbol{w}} \leq \sqrt{P_{t}}, \ \sqrt{\epsilon} \|\tilde{\boldsymbol{Q}} \tilde{\boldsymbol{w}}\| - \tilde{\boldsymbol{h}}_{0}^{H} \tilde{\boldsymbol{w}} \leq \sqrt{P_{t}}.$

Problem (11) can be solved by a standard interior point program SeDuMi [23], which has a polynomial complexity. In the next section, we develop an analytical algorithm to solve problem P1, which reduces the complexity of the interior point based algorithm substantially.

V. AN ANALYTICAL SOLUTION

In this section, we present a geometric approach to problem P1. We begin by studying a special case, the mean feedback case, i.e., $\mathbf{R} = \sigma^2 \mathbf{I}$. Due to its special geometric structure, the mean feedback case problem can be solved via a closed-form algorithm. We next show that problem P1 can be transformed into an optimization problem similar to the mean feedback case. Based on the closed-form solution derived for the mean feedback case, the analytical solution to problem P1 with a general form of a covariance matrix \mathbf{R} is presented in Subsection V-B.

A. Mean Feedback Case

Based on the observation in Lemma 1 and the definition of the mean feedback, the special case of problem P1 with mean feedback can be written as follows.

Mean feedback problem (P3):
$$\max_{p \geq 0, \|\boldsymbol{v}\| = 1} \log(1 + p\boldsymbol{h}_s^H \boldsymbol{v} \boldsymbol{v}^H \boldsymbol{h}_s)$$
 subject to : $p \leq \bar{P}, \ p\boldsymbol{h}^H \boldsymbol{v} \boldsymbol{v}^H \boldsymbol{h} \leq P_t, \ \text{for } \|\boldsymbol{h} - \boldsymbol{h}_0\|^2 \leq \epsilon \sigma^2.$ (12)

Problem P3 has two constraints, i.e., the transmit power constraint and the interference constraint. Similar to the idea in [13], the two-constraint problem is decoupled into two single-constraint subprob-

lems:

Subproblem 1 (SP1):
$$\max_{p \ge 0, ||\boldsymbol{v}|| = 1} \log(1 + p\boldsymbol{h}_s^H \boldsymbol{v} \boldsymbol{v}^H \boldsymbol{h}_s)$$
 (13)

subject to:
$$p \leq \bar{P}$$
. (14)

Subproblem 2 (SP2):
$$\max_{p \ge 0, ||\boldsymbol{v}|| = 1} \qquad \log(1 + p\boldsymbol{h}_s^H \boldsymbol{v} \boldsymbol{v}^H \boldsymbol{h}_s)$$
 (15)

subject to:
$$p\mathbf{h}^H \mathbf{v} \mathbf{v}^H \mathbf{h} \leq P_t$$
, for $\|\mathbf{h} - \mathbf{h}_0\|^2 \leq \epsilon \sigma^2$. (16)

In the sequel, we present the algorithm to obtain the optimal power p_{opt} and the optimal beamforming vector \mathbf{v}_{opt} for both subproblems in subsection V-A.1, and describe the relationship between the subproblems and problem P3 in subsection V-A.2.

1) Solution to subproblems: For SP1, the optimal power is constrained by the transmit power constraint, and thus $p_{\text{opt}} = \bar{P}$. Moreover, since there does not exist any constraints on the beamforming direction, it is obvious that the optimal beamforming direction is equal to h_s , i.e., $v_{\text{opt}} = h_s/\|h_s\|$. Thus, the optimal covariance matrix S_{opt} for SP1 is $\bar{P}h_sh_s^H/\|h_s\|^2$. In the following, we focus on the solution to SP2.

SP2 has infinitely many interference constraints, and thus is an SIP problem too. By following a similar line of thinking as in Lemma 2, SP2 can be transformed into an equivalent problem that has finite constraints (refer to Appendix E for the proof) as follows.

Lemma 4: SP2 and the following optimization problem:

$$\max_{p \ge 0, \|\boldsymbol{v}\|=1} \log(1 + p\boldsymbol{h}_s^H \boldsymbol{v} \boldsymbol{v}^H \boldsymbol{h}_s), \text{ subject to}: p\boldsymbol{h}_{\text{opt}}^H \boldsymbol{v} \boldsymbol{v}^H \boldsymbol{h}_{\text{opt}} \le P_t,$$
(17)

where $h_{\text{opt}} = h_0 + \sqrt{\epsilon} \sigma v$, have the same optimal solution.

According to Lemma 4, problem (17) has the same optimal solution as SP2. Moreover, according to Lemma 3, the optimal solution v of problem (17) lies in the plane spanned by \hat{h} and \hat{h}_{\perp} . We next apply a geometric approach to search the optimal solution, i.e., by restricting our search space to a 2-D space. As shown in Fig. 3, assume that the angle between v and h_0 is β , and the angle between h_s and h_0 is α . It is easy to observe that $0 \le \alpha \le \pi/2^3$. Since v lies in a 2-D space, v can be uniquely

³This follows because if $\alpha \ge \pi/2$, we can always replace h_s by $-h_s$ without affecting the final result, and the angle between $-h_s$ and h_0 is less than $\pi/2$.

identified by the angle β . Hence, we need only to search for the optimal angle β_{opt} . By exploiting the relationship between p, v, and β , the two-variable optimization problem (17) can be further transformed into an optimization problem with a single variable β , which can be readily solved.

By observing Fig. 3, the angle between h_s and v is $\beta - \alpha$, and hence the objective function of (17) can be expressed as

$$\max_{\|\boldsymbol{v}\|=1} \log(1 + p\boldsymbol{h}_s^H \boldsymbol{v} \boldsymbol{v}^H \boldsymbol{h}_s) = \max_{\beta} \log\left(1 + p\|\boldsymbol{h}_s\|^2 \cos^2(\beta - \alpha)\right). \tag{18}$$

Clearly, the maximum rate is achieved if the following function

$$f(\beta) := p \|\boldsymbol{h}_s\|^2 \cos^2(\beta - \alpha) \tag{19}$$

is maximized.

Moreover, it can be proved by contradiction that the interference constraint is satisfied with equality, i.e., $h_{\text{opt}}^H S h_{\text{opt}} = P_t$. Thus, we have

$$p\boldsymbol{h}_{\text{opt}}^{H}\boldsymbol{v}\boldsymbol{v}^{H}\boldsymbol{h}_{\text{opt}} = p(\boldsymbol{h}_{0} + \sqrt{\epsilon}\sigma\boldsymbol{v})^{H}\boldsymbol{v}\boldsymbol{v}^{H}(\boldsymbol{h}_{0} + \sqrt{\epsilon}\sigma\boldsymbol{v}) = p(\|\boldsymbol{h}_{0}\|\cos\beta + \sqrt{\epsilon}\sigma)^{2} = P_{t}.$$
 (20)

Hence, the interference constraint is transformed into

$$p = \frac{P_t}{\left(\|\boldsymbol{h}_0\|\cos\beta + \sqrt{\epsilon}\sigma\right)^2}.$$
 (21)

By substituting (21) into (19), we have

$$f(\beta) = p \|\boldsymbol{h}_s\|^2 \cos^2(\beta - \alpha) = \frac{\|\boldsymbol{h}_s\|^2 P_t \cos^2(\beta - \alpha)}{\left(\|\boldsymbol{h}_0\| \cos(\beta) + \sqrt{\epsilon}\sigma\right)^2}.$$
 (22)

Thus, the optimal β_{opt} can be expressed as

$$\beta_{\text{opt}} = \arg \max f(\beta) = \arg \max \frac{\|\boldsymbol{h}_s\|^2 P_t \cos^2(\beta - \alpha)}{\left(\|\boldsymbol{h}_0\| \cos(\beta) + \sqrt{\epsilon}\sigma\right)^2}.$$
 (23)

The problem of (23) is a single variable optimization problem. It is easy to observe that the feasible region for β is $[\alpha, \pi/2]$. According to the sufficient and necessary condition for the optimal solution of an optimization problem, $\beta_{\rm opt}$ lies either on the border of the region (α or $\pi/2$) or on the point which satisfies $\partial f(\beta)/\partial \beta = 0$. Since

$$\frac{\partial f(\beta)}{\partial \beta} = \frac{2\|\boldsymbol{h}_s\|^2 P_t \cos(\beta - \alpha) \left(\sin \alpha - \sin(\beta - \alpha) \sqrt{\epsilon} \sigma / \|\boldsymbol{h}_0\|\right)}{\|\boldsymbol{h}_0\|^2 \left(\cos \beta + \sqrt{\epsilon} \sigma / \|\boldsymbol{h}_0\|\right)^3},\tag{24}$$

we can obtain a locally optimal solution $\beta_1 = \sin^{-1}\left(\frac{\|\boldsymbol{h}_0\|\sin\alpha}{\sqrt{\epsilon}\sigma}\right) + \alpha$ by solving the equation $\partial f(\beta)/\partial\beta = 0$. In the case when $\frac{\|\boldsymbol{h}_0\|\sin\alpha}{\sqrt{\epsilon}\sigma} > 1$, $f(\beta)$ is a non-decreasing function. Hence, the optimal β is $\pi/2$, and we define $f(\beta_1) = -\infty$ for this case. Therefore, the globally optimal solution is

$$\beta_{\text{opt}} = \arg\max(f(\alpha), f(\pi/2), f(\beta_1)). \tag{25}$$

The optimal power p_{opt} can be further obtained by substituting β_{opt} into (21). According to the definition of β and Lemma 3, we have

$$\boldsymbol{v}_{\text{opt}} = a_v \hat{\boldsymbol{h}} + b_v \hat{\boldsymbol{h}}_{\perp},\tag{26}$$

where $a_v = \cos(\beta_{\text{opt}})$ and $b_v = \sin(\beta_{\text{opt}})$. In summary, SP2 can be solved by Algorithm 1 as described in Table I.

2) Optimal solution to problem P3: In the preceding subsection, we presented the optimal solutions for the two subproblems. We now turn our attention to the relationship between problem P3 and the subproblems, and present the complete algorithm to solve problem P3. Since the convex optimization problem P3 has two constraints, the optimal solution can be classified into three cases depending on the activeness of the constraints: 1) only the transmit power constraint is active; 2) only the interference constraint is active; and 3) both constraints are active. Relying on this classification, the relationship between the solutions of problem P3 and the two subproblems is described as follows (refer to Appendix F for the proof).

Lemma 5: If the optimal solution S_1 of SP1 satisfies the constraint of SP2, then S_1 is the optimal solution of problem P3. If the optimal solution S_2 of SP2 satisfies the constraint of SP1, then S_2 is the optimal solution of problem P3. Otherwise, the optimal solution of problem P3 simultaneously satisfies the transmit power constraint and $h_{\text{opt}}^H S h_{\text{opt}} \leq P_t$ with equality.

Remark 5: To apply Lemma 5, we need to test whether S_1 and S_2 satisfy both constraints. The condition that S_1 satisfies the interference constraint is

$$P_{\text{int}} \le P_t$$
, where $P_{\text{int}} = \max_{\boldsymbol{h}} \boldsymbol{h}^H \boldsymbol{S}_1 \boldsymbol{h}$, for $\|\boldsymbol{h} - \boldsymbol{h}_0\|^2 \le \epsilon \sigma^2$, (27)

where P_{int} can be obtained by the method discussed in Appendix D. The condition that S_2 satisfies the transmit power constraint is $\text{tr}(S_2) \leq \bar{P}$.

We next discuss the method for finding the solution in the case where neither S_1 nor S_2 is the optimal solution of problem P3. Similarly to the method in the preceding subsection, we solve this case from a geometric perspective. According to Lemma 5, in the case in which neither S_1 nor S_2 is the feasible solution, the optimal covariance S_{opt} must satisfy both constraints with equality, i.e.,

$$p_{\text{opt}} = \bar{P}, \text{ and } p_{\text{opt}} \boldsymbol{h}_{\text{opt}}^{H} \boldsymbol{v}_{\text{opt}} \boldsymbol{v}_{\text{opt}}^{H} \boldsymbol{h}_{\text{opt}} = P_{t}.$$
 (28)

Combining these two equalities, we have

$$\bar{P}(\|\boldsymbol{h}_0\|\cos(\beta) + \sqrt{\epsilon}\sigma)^2 = P_t. \tag{29}$$

Thus,

$$\beta_{\text{opt}} = \arccos\left(\frac{\sqrt{P_t/\bar{P}} - \sqrt{\epsilon}\sigma}{\|\boldsymbol{h}_0\|}\right). \tag{30}$$

Based on β_{opt} , we can obtain v_{opt} from (26). We summarize the procedure called Algorithm 2, which solves the case where both constraints are active for problem P3, in Table II. Furthermore, we are now ready to present the complete algorithm, namely Algorithm 3, to solve problem P3 in Table III.

In Algorithm 3, we obtain the optimal solutions to **SP1** and **SP2** and the optimal solution to the case where both constraints are active separately. According to Lemma 5, the final solution obtained in Algorithm 3 is thus the optimal solution of problem **P3**.

Proposition 1: Algorithm 3 obtains the optimal solution of problem P3.

B. The Analytical Method for Problem P1

In the preceding subsection, the mean feedback problem **P3** is solved via a closed-form algorithm. Unlike problem **P3**, problem **P1** has a non-identity-matrix covariance feedback. To exploit the closed-form algorithm, we first transform problem **P1** into a problem with the mean feedback form as follows.

Equivalent problem (P4):
$$\max_{p,\bar{\boldsymbol{v}}} \log(1 + p\bar{\boldsymbol{h}}_s^H \bar{\boldsymbol{v}}\bar{\boldsymbol{v}}^H \bar{\boldsymbol{h}}_s)$$
subject to:
$$p\|\boldsymbol{\Delta}^{1/2}\bar{\boldsymbol{v}}\|^2 \leq \bar{P}, \ p\bar{\boldsymbol{h}}^H \bar{\boldsymbol{v}}\bar{\boldsymbol{v}}^H \bar{\boldsymbol{h}} \leq P_t, \text{ for } \|\bar{\boldsymbol{h}} - \bar{\boldsymbol{h}}_0\|^2 \leq \epsilon,$$
(31)

where $\mathbf{R}^{-1} := \mathbf{U}^H \Delta \mathbf{U}$ obtained by eigen-decomposing \mathbf{R}^{-1} , $\bar{\mathbf{h}} := \Delta^{1/2} \mathbf{U} \mathbf{h}$, $\bar{\mathbf{h}}_0 := \Delta^{1/2} \mathbf{U} \mathbf{h}_0$, $\bar{\mathbf{h}}_s := \Delta^{1/2} \mathbf{U} \mathbf{h}_s$, and $\bar{\mathbf{v}} := \Delta^{-1/2} \mathbf{U} \mathbf{v}$. By substituting these definitions into (31), it can be observed that the achieved rates and constraints of both problem P1 and P4 are equivalent. Thus, the optimal solution

of P1 can be obtained by solving its equivalent problem P4. Moreover, the optimal beamforming vector $\bar{\boldsymbol{v}}_{\text{opt}}$ of problem P4 can be easily transformed into the optimal solution $\boldsymbol{v}_{\text{opt}}$ for problem P1 by letting $\boldsymbol{v}_{\text{opt}} = \boldsymbol{U}^H \boldsymbol{\Delta}^{1/2} \bar{\boldsymbol{v}}_{\text{opt}}$. Note that it is not necessary that $\|\bar{\boldsymbol{v}}\| = 1$ in (31).

In the preceding subsection, decoupling the multiple constraint problem into several single constraint subproblems facilitates the analysis and simplifies the process of solving the problem. For problem P4, it can also be decoupled into two subproblems as follows.

Subproblem 3 (SP3):
$$\max_{p,\bar{\boldsymbol{v}}} \log(1 + p\bar{\boldsymbol{h}}_s^H \bar{\boldsymbol{v}} \bar{\boldsymbol{v}}^H \bar{\boldsymbol{h}}_s)$$
 (32)

subject to:
$$p\|\mathbf{\Delta}^{1/2}\bar{\mathbf{v}}\|^2 \le \bar{P}$$
. (33)

Subproblem 4 (SP4):
$$\max_{p,\bar{\boldsymbol{v}}} \log(1 + p\bar{\boldsymbol{h}}_s^H \bar{\boldsymbol{v}} \bar{\boldsymbol{v}}^H \bar{\boldsymbol{h}}_s)$$
 (34)

subject to:
$$p\bar{\boldsymbol{h}}^H\bar{\boldsymbol{v}}\bar{\boldsymbol{v}}^H\bar{\boldsymbol{h}} \leq P_t \text{ for } ||\bar{\boldsymbol{h}} - \bar{\boldsymbol{h}}_0||^2 \leq \epsilon.$$
 (35)

It is easy to observe that SP3 is equivalent to SP1, and the optimal transmit covariance matrix of SP3 can be obtained in the same way as that for SP1. Moreover, SP4 is the same as SP2, and thus it can be solved by Algorithm 1 discussed in Subsection V-A.1.

The relationship between problem P4 and subproblems SP3 and SP4 is similar to the one between P3 and corresponding subproblems as depicted in Lemma 5, i.e., if either optimal solution of SP3 or SP4 satisfies both constraints, then it is the globally optimal solution; otherwise, the optimal solution satisfies both constraints with equalities. We hereafter need to consider only the case in which the solutions of both subproblems are not feasible for problem P4. For this case, the two equality constraints can be written as follows.

$$\|\boldsymbol{\Delta}^{1/2}\bar{\boldsymbol{v}}\| = 1$$
, and $\max\left(\bar{\boldsymbol{h}}^H\bar{\boldsymbol{v}}\bar{\boldsymbol{v}}^H\bar{\boldsymbol{h}}\right) = \frac{P_t}{\bar{P}}$, for $\|\bar{\boldsymbol{h}} - \bar{\boldsymbol{h}}_0\|^2 \le \epsilon$. (36)

Assume that the angle between \bar{h}_0 and \bar{v} is $\bar{\beta}$, and that $\bar{p} := ||\bar{v}||$. Similar to Lemma 3, the optimal \bar{v} lies in a plane spanned by $\hat{\bar{h}}$ and $\hat{\bar{h}}_{\perp}$, where $\hat{\bar{h}} = \bar{h}_0/||\bar{h}_0||$, $\hat{\bar{h}}_{\perp} = \bar{h}_{\perp}/||\bar{h}_{\perp}||$, and $\bar{h}_{\perp} = \bar{h}_s - (\hat{\bar{h}}^H \bar{h}_s)\hat{\bar{h}}$. Thus, if we can determine $\bar{\beta}$ and \bar{p} from (36), then the optimal \bar{v} can be identified by

$$\bar{\boldsymbol{v}} = \bar{p} \big(\cos(\bar{\beta}) \hat{\boldsymbol{h}} + \sin(\bar{\beta}) \hat{\boldsymbol{h}}_{\perp} \big). \tag{37}$$

Based on the new variables $\bar{\beta}$ and \bar{p} , the constraints (36) can be transformed as follows.

$$\bar{p} \left\| \mathbf{\Delta}^{1/2} \left(\cos(\bar{\beta}) \hat{\bar{\boldsymbol{h}}} + \sin(\bar{\beta}) \hat{\bar{\boldsymbol{h}}}_{\perp} \right) \right\| = 1, \tag{38}$$

and,
$$\bar{p}\left(\cos(\bar{\beta})\|\bar{h}_0\| + \sqrt{\epsilon}\right) = \sqrt{\frac{P_t}{\bar{P}}}.$$
 (39)

According to (38), we have

$$\bar{p} = \frac{1}{\left\| \mathbf{\Delta}^{1/2} \left(\cos(\bar{\beta}) \hat{\bar{\boldsymbol{h}}} + \sin(\bar{\beta}) \hat{\bar{\boldsymbol{h}}}_{\perp} \right) \right\|}.$$
 (40)

Substituting (40) into (39), we have

$$\sqrt{\frac{P_t}{\bar{P}}} \left\| \mathbf{\Delta}^{1/2} \left(\cos(\bar{\beta}) \hat{\bar{\boldsymbol{h}}} + \sin(\bar{\beta}) \hat{\bar{\boldsymbol{h}}}_{\perp} \right) \right\| = \cos(\bar{\beta}) \|\bar{\boldsymbol{h}}_0\| + \sqrt{\epsilon}. \tag{41}$$

Hence, the optimal $\bar{\beta}$ can be obtained by solving (41), and \bar{v}_{opt} can be obtained by substituting $\bar{\beta}$ into (37). In summary, the procedure to solve the case in which both constraints are active is listed as Algorithm 4 in Table IV. Moreover, we are now ready to present the complete algorithm, namely Algorithm 5, for solving problem P1 in Table V.

In Algorithm 5, we obtain the optimal solutions to SP3 and SP4 and the optimal solution to the case where both constraints are active separately. According to Lemma 5, the final result obtained in Algorithm 5 is thus the optimal solution of problem P1.

Proposition 2: Algorithm 5 achieves the optimal solution of problem P1.

Remark 6: The complexity of the interior point algorithm for the SOCP problem (11) is $\mathcal{O}(N^{3.5}\log(\frac{1}{\varepsilon}))$, where ε denotes the error tolerance. For Algorithm 5, a maximum of $\mathcal{O}(\log(\frac{1}{\varepsilon}))$ operations is needed to solve (41), and the complexity for each operation is $\mathcal{O}(\log(N^2))$. Hence, the computation complexity required for Algorithm 5 is $\mathcal{O}(N^2\log(\frac{1}{\varepsilon}))$, which is much less than that of the interior point algorithm.

VI. SIMULATIONS

Computer simulations are provided in this section to evaluate the performance of the proposed algorithms. In the simulations, it is assumed that the entries of the channel vectors h_s and h_0 are modeled as independent circularly symmetric complex Gaussian random variables with zero mean and unit variance. Moreover, we denote by l_1 the distance between the SU-Tx and the SU-Rx, and by l_2

the distance between the SU-Tx and the PU. It is assumed that the same path loss model is used to describe the transmissions from the SU-Tx to the SU-Rx and to the PU, and the path loss exponent is chosen to be 4. The noise power is chosen to be 1, and the transmit power and interference power are defined in dB relative to the noise power. For all cases, we choose $P_t = 0$ dB.

A. Comparison of the Analytical Solution and the Solution Obtained by the SOCP Algorithm

In this simulation, we compare the two results obtained by a standard SOCP algorithm (SeDuMi) and Algorithm 3. We consider the system with N=3, $l_2/l_1=2$, and \bar{P} ranging from 3 dB to 10 dB. In Fig. 4, we can see that the results obtained by different algorithms coincide. This is because both algorithms determine the optimal solution. Compared with the SOCP algorithm solution, Algorithm 3 obtains the solution directly, and thus it has lower complexity. In Fig. 5, we compare the two results obtained by SeDuMi and Algorithm 5. We consider the system with N=3, $\bar{P}=5$ dB, and l_2/l_1 ranging from 1 to 10. The covariance matrix $\bf R$ is generated by $\bf R_1^H \bf R_1$, where each element of $\bf R_1$ follows Gaussian distribution with zero mean and unit variance. From Fig. 5, we can see that the results obtained by the two algorithms coincide again. Moreover, we note that the achievable rate with $\epsilon=0.2$ is always greater than or equal to the rate with $\epsilon=0.3$, since a larger ϵ corresponds to the stricter constraints.

B. Effectiveness of the Interference Constraint

In this simulation, we apply Algorithm 3 to solve problem P3. In Fig. 6, we depict the achievable rate versus the ratio l_2/l_1 under different transmit power constraints. The increase of the ratio l_2/l_1 corresponds the decrease of the interference power constraint. As shown in Fig. 6, with an increase of l_2/l_1 , the achievable rate increases due to the lower interference constraint. Until the ratio l_2/l_1 reaches a certain value, the achievable rate remains unchanged, since the transmit power constraint dominates the result, and the interference constraint becomes inactive.

C. The Activeness of the Constraints

In this simulation, we compare the achieved rates of problem P1 with a single transmit power constraint, a single interference constraint and both constraints. Here, we choose N = 3, $\epsilon = 0.2$, and

generate R in the same way as in the first simulation example. Fig. 7 plots three achievable rates for different constraints, respectively. It can be observed from Fig. 7 that the rate under two constraints is always less than or equal to the rate under a single constraint. Obviously, this is due to the fact that extra constraints reduce the degree of freedom of the transmitter.

VII. CONCLUSIONS

In this paper, the robust cognitive beamforming design problem has been investigated, for the SU MISO communication system in which only partial CSI of the link from the SU-Tx to the PU is available at the SU-Tx. The problem can be formulated as an SIP optimization problem. Two approaches have been proposed to obtain the optimal solution of the problem; one approach is based on a standard interior point algorithm, while the other approach solves the problem analytically. Simulation examples have been used to present a comparison of the two approaches as well as to study the effectiveness and activeness of imposed constraints.

This work initiates research in robust design of cognitive radios. We are currently extending these methods to the more general case with multiple receive antennas and multiple PUs. Other interesting extensions include more practical scenarios, such as the case in which the SU channel information is also partially known at the SU-Tx.

APPENDIX

A. Proof of Lemma 1: Problem P1 involves infinitely many constraints. Denote the set of active constraints by C, the cardinality of the set C by K, and the channel response related to the kth element of the set C by h_k . According to the Karush-Kuhn-Tucker (KKT) conditions for P1, we have:

$$\boldsymbol{h}_{s}(1+\boldsymbol{h}_{s}^{H}\boldsymbol{S}\boldsymbol{h}_{s})^{-1}\boldsymbol{h}_{s}^{H}+\boldsymbol{\Phi}=\lambda\boldsymbol{I}+\sum_{i=1}^{K}\mu_{i}\boldsymbol{h}_{i}\boldsymbol{h}_{i}^{H},$$
(42)

$$tr(\mathbf{\Phi}S) = 0, (43)$$

where Φ is the dual variable associated with the constraint $S \ge 0$, and λ and μ_i are the dual variables associated with the transmit power constraint and the interference constraint, respectively. First, we

assume that $\lambda \neq 0$, and thus the rank of the right hand side of (42) is N. Since the first term on the left hand side of (42) has rank one, we have

$$\operatorname{Rank}(\mathbf{\Phi}) \ge N - 1. \tag{44}$$

Moreover, since $S \geq 0$ and $\Phi \geq 0$, from (43) we have $\operatorname{tr}(\Phi S) = \operatorname{tr}(U^H \Lambda U S) = \operatorname{tr}(\Lambda U S U^H) = \operatorname{tr}(\Lambda \tilde{S}) = 0$, where $U^H \Lambda U$ is the eigenvalue decomposition of matrix Φ , and $\tilde{S} := U S U^H$. By applying eigenvalue decomposition to \tilde{S} , we have $\tilde{S} := \sum_i \tau_i s_i s_i^H$, where τ_i is the *i*th eigenvalue and s_i is the corresponding eigenvector. We next show $\operatorname{Rank}(S) + \operatorname{Rank}(\Phi) \leq N$ by contradiction. Suppose that $\operatorname{Rank}(S) + \operatorname{Rank}(\Phi) > N$. Then, there exists an index j such that the jth element of s_i and the jth diagonal element of Λ are non-zero simultaneously. Thus, it is impossible that the equation $\operatorname{tr}(\Lambda \tilde{S}) = 0$ holds. It follows that $\operatorname{Rank}(S) + \operatorname{Rank}(\Phi) \leq N$. Combining this with (44), we have $\operatorname{Rank}(S) \leq 1$.

Second, we assume that $\lambda=0$ in (42). In this case, S must lie in the space spanned by h_i , $i=1,\cdots,K$. Let the dimensionality of the space be M. Therefore, we can restrict $\mathrm{Rank}(\Phi)\leq M$. Thus, the reminder of the proof is the same as that of the case $\lambda\neq 0$, and the proof is complete.

B. Proof of Lemma 2: First, we consider the sufficiency part of this lemma. We assume that there exists a covariance matrix S_{opt} and an h_{opt} that satisfy the conditions (2) and (3) simultaneously. Since S_{opt} satisfies both the transmit power constraint and the interference constraint, S_{opt} is a feasible solution for problem P1. Moreover, if we assume that there exists another solution S_s , which results in a larger achievable rate for the SU link, then a contradiction will be derived. Without loss of generality, we assume that the constraint set, which consists of all the active interference constraints for S_s , is denoted by T. We divide the set T into two types: one type is $h_{\text{opt}} \in T$, and the other type is $h_{\text{opt}} \notin T$.

Assume that C_s and C_{opt} are the achievable rates for the covariance matrices S_s and S_{opt} , respectively. In the case of $h_{\text{opt}} \in \mathcal{T}$, we have $C_s \leq C_{\text{opt}}$, since C_{opt} is obtained with fewer constraints. Since problem P1 is a convex optimization problem that has a unique optimal solution, S_{opt} is indeed the optimal solution. In the case of $h_{\text{opt}} \notin \mathcal{T}$, we can observe that S_{opt} satisfies the constraints in \mathcal{T} , and S_s satisfies the constraint h_{opt} . According to the lemma in [13], this case does not exist.

We next proceed to prove the necessity part. Suppose that $S_{
m opt}$ is the optimal solution of problem

P1. According to Lemma 1, we have $S_{opt} = p_{opt} v_{opt} v_{opt}^H$. Thus, problem P1 is equivalent to

$$\max_{\mathbf{S} \ge 0} \log(1 + \mathbf{h}_s^H \mathbf{S} \mathbf{h}_s) \tag{45}$$

subject to: $tr(S) \le p_{opt}$, $h^H S h \le P_t$, for $(h - h_0)^H R^{-1} (h - h_0) \le \epsilon$.

According to Lemma 6, there is a unique

$$h_{\mathrm{opt}} = h_0 + \sqrt{\frac{\epsilon}{v_{\mathrm{opt}}^H R v_{\mathrm{opt}}}} \alpha R v_{\mathrm{opt}},$$
 (46)

which is the optimal solution of $\max_{h \in \mathcal{H}(\epsilon)} h^H S h \leq P_t$. Thus, for problem (45), only $\operatorname{tr}(S) \leq p_{\operatorname{opt}}$ and $h_{\operatorname{opt}}^H S h_{\operatorname{opt}} \leq P_t$ are active constraints. Thus, it is obvious that problem (45) and problem (2) have the same optimal solution. Hence, the proof is complete.

C. Proof of Lemma 3: The proof of Lemma 3 is divided into two parts. The first part is to prove that \mathbf{v}_{opt} is in the form of $\alpha_v \hat{\mathbf{h}} + \beta_v \hat{\mathbf{h}}_{\perp}$, where $\alpha_v \in \mathbb{C}$ and $\beta_v \in \mathbb{C}$. The second part is to prove $\alpha_v \in \mathbb{R}$ and $\beta_v \in \mathbb{R}$. In the following proof, we assume that $\alpha_k \in \mathbb{C}$ are some proper complex scalars.

According to Lemma 2, and Theorem 2 in [14], we have

$$\boldsymbol{v}_{\text{opt}} = \alpha_1 \boldsymbol{h}_{\text{opt}} + \alpha_2 \boldsymbol{h}_s. \tag{47}$$

According to Lemma 6, we have

$$\boldsymbol{h}_{\text{opt}} = \boldsymbol{h}_0 + \alpha_3 \boldsymbol{v}_{\text{opt}} = \boldsymbol{h}_0 + \alpha_3 (\alpha_1 \boldsymbol{h}_{\text{opt}} + \alpha_2 \boldsymbol{h}_s) = \boldsymbol{h}_0 + \alpha_1 \alpha_3 \boldsymbol{h}_{\text{opt}} + \alpha_2 \alpha_3 \boldsymbol{h}_s. \tag{48}$$

According to (48), it can be observed that h_{opt} can be expressed by the linear combination of h_0 and h_s , where the coefficients are complex. Combining this with (47), we have $v_{\text{opt}} = \alpha_4 h_0 + \alpha_5 h_s$, where $\alpha_4 \in \mathbb{C}$ and $\alpha_5 \in \mathbb{C}$. Moreover, since both h_0 and h_s can be expressed as a linear combination of \hat{h} and \hat{h}_{\perp} , we have $v_{\text{opt}} = \alpha_v \hat{h} + \beta_v \hat{h}_{\perp}$. Since rotating v_{opt} does not affect the final result, we can assume $\alpha_v \in \mathbb{R}$.

We next prove that $\beta_v \in \mathbb{R}$ by contradiction. At first, we assume that $\beta_v = a + jb \notin \mathbb{R}$. Then we can find an equivalent $\hat{\beta}_v = \sqrt{a^2 + b^2} \in \mathbb{R}$ which is a better solution of problem P1 than β_v . Assume

that $\hat{\boldsymbol{v}}_{\mathrm{opt}} = \alpha_v \hat{\boldsymbol{h}} + \hat{\beta}_v \hat{\boldsymbol{h}}_{\perp}$. It is clear that $\|\hat{\boldsymbol{v}}_{\mathrm{opt}}\| = \|\boldsymbol{v}_{\mathrm{opt}}\|$, and the interference caused by $\hat{\boldsymbol{v}}_{\mathrm{opt}}$ is

$$p\boldsymbol{h}_{\text{opt}}^{H}\hat{\boldsymbol{v}}_{\text{opt}}\hat{\boldsymbol{v}}_{\text{opt}}^{H}\boldsymbol{h}_{\text{opt}} = p(\boldsymbol{h}_{0} + \sqrt{\frac{\epsilon}{\hat{\boldsymbol{v}}_{\text{opt}}^{H}\boldsymbol{R}\hat{\boldsymbol{v}}_{\text{opt}}}}\alpha\boldsymbol{R}\hat{\boldsymbol{v}}_{\text{opt}})^{H}\hat{\boldsymbol{v}}_{\text{opt}}\hat{\boldsymbol{v}}_{\text{opt}}^{H}(\boldsymbol{h}_{0} + \sqrt{\frac{\epsilon}{\hat{\boldsymbol{v}}_{\text{opt}}^{H}\boldsymbol{R}\hat{\boldsymbol{v}}_{\text{opt}}}}\alpha\boldsymbol{R}\hat{\boldsymbol{v}}_{\text{opt}})$$
(49)

$$=p(\alpha_v \|\boldsymbol{h}_0\| + \sqrt{\frac{\epsilon}{\hat{\boldsymbol{v}}_{opt}^H \boldsymbol{R} \hat{\boldsymbol{v}}_{opt}}} \alpha^H \hat{\boldsymbol{v}}_{opt}^H \boldsymbol{R} \hat{\boldsymbol{v}}_{opt})^2,$$
(50)

which is equal to that of v_{opt} . However, the corresponding objective function with \hat{v}_{opt} is

$$\log(1 + p\boldsymbol{h}_{s}^{H}\hat{\boldsymbol{v}}_{\text{opt}}\hat{\boldsymbol{v}}_{\text{opt}}^{H}\boldsymbol{h}_{s}) = \log(1 + p(a_{h_{s}}\hat{\boldsymbol{h}} + b_{h_{s}}\hat{\boldsymbol{h}}_{\perp})^{H}(\alpha_{v}\hat{\boldsymbol{h}} + \hat{\beta}_{v}\hat{\boldsymbol{h}}_{\perp})(\alpha_{v}\hat{\boldsymbol{h}} + \hat{\beta}_{v}\hat{\boldsymbol{h}}_{\perp})^{H}(a_{h_{s}}\hat{\boldsymbol{h}} + b_{h_{s}}\hat{\boldsymbol{h}}_{\perp}))$$

$$= \log(1 + p(a_{h_{s}}\alpha_{v} + b_{h_{s}}\hat{\beta}_{v})(a_{h_{s}}\alpha_{v} + b_{h_{s}}\hat{\beta}_{v}^{H})), \tag{51}$$

and the objective value with $v_{
m opt}$ is

$$\log(1 + p\boldsymbol{h}_{s}^{H}\boldsymbol{v}_{\text{opt}}\boldsymbol{v}_{\text{opt}}^{H}\boldsymbol{h}_{s}) = \log(1 + p(a_{h_{s}}\hat{\boldsymbol{h}} + b_{h_{s}}\hat{\boldsymbol{h}}_{\perp})^{H}(\alpha_{v}\hat{\boldsymbol{h}} + \beta_{v}\hat{\boldsymbol{h}}_{\perp})(\alpha_{v}\hat{\boldsymbol{h}} + \beta_{v}\hat{\boldsymbol{h}}_{\perp})^{H}(a_{h_{s}}\hat{\boldsymbol{h}} + b_{h_{s}}\hat{\boldsymbol{h}}_{\perp}))$$

$$= \log(1 + p(a_{h_{s}}\alpha_{v} + b_{h_{s}}\beta_{v})(a_{h_{s}}\alpha_{v} + b_{h_{s}}\beta_{v}^{H}). \tag{52}$$

According to (51) and (52), we can conclude that \hat{v}_{opt} is a better solution. The proof follows.

D. Lemma 6 and its proof:

Lemma 6: For the problem

$$\max_{\mathbf{h}} p \mathbf{h}^{H} \mathbf{v} \mathbf{v}^{H} \mathbf{h}, \text{ subject to: } (\mathbf{h} - \mathbf{h}_{0})^{H} \mathbf{R}^{-1} (\mathbf{h} - \mathbf{h}_{0}) \leq \epsilon, \tag{53}$$

where p, v, and h_0 are constant, the optimal solution is

$$h_{\text{max}} = h_0 + \sqrt{\frac{\epsilon}{v^H R v}} \alpha R v, \text{ where } \alpha = v^H h_0 / |v^H h_0|.$$
 (54)

Proof: The objective function ph^Hvv^Hh is a convex function. The duality gap for a convex maximization problem is zero. The Lagrangian function is

$$L(\boldsymbol{h},\lambda) = p\boldsymbol{h}^{H}\boldsymbol{v}\boldsymbol{v}^{H}\boldsymbol{h} - \lambda \Big((\boldsymbol{h} - \boldsymbol{h}_{0})^{H}\boldsymbol{R}^{-1}(\boldsymbol{h} - \boldsymbol{h}_{0}) - \epsilon \Big),$$
(55)

where λ is the Lagrange multiplier. According to the KKT condition, we have $\frac{\partial L}{\partial \boldsymbol{h}} = 2p\boldsymbol{v}\boldsymbol{v}^H\boldsymbol{h} - 2\lambda\boldsymbol{R}^{-1}(\boldsymbol{h} - \boldsymbol{h}_0) = 0$. Thus,

$$p(\mathbf{v}^H \mathbf{h})\mathbf{v} = \lambda \mathbf{R}^{-1}(\mathbf{h} - \mathbf{h}_0). \tag{56}$$

We have $h_{\text{max}} = h_0 + b\alpha R v$, where $b \in \mathbb{R}$, $\alpha \in \mathbb{C}$, and $|\alpha| = 1$. Since $(h - h_0)^H R^{-1} (h - h_0) = \epsilon$, we have $b = \sqrt{\epsilon}/\sqrt{v^H R^H v}$. Moreover, by observing (56), we have $\alpha = tv^H h = tv^H (h_0 + b\alpha R v) = tv^H h_0 + tb\alpha v^H R v$, where t is a real scalar such that $|tv^H h| = 1$. Thus, we have $v^H h_0/|v^H h_0| = \alpha$. The proof follows immediately.

E. Proof of Lemma 4: Similar to the proof of Lemma 2, we can show that the problem

$$S_{\text{opt}} = \arg \max_{S,p} \log(1 + \boldsymbol{h}_s^H S \boldsymbol{h}_s) \text{ subject to} : \boldsymbol{h}_{\text{opt}}^H S \boldsymbol{h}_{\text{opt}} \le P_t,$$
 (57)

where $\boldsymbol{h}_{\mathrm{opt}} = \arg\max_{\boldsymbol{h}} \boldsymbol{h}^H \boldsymbol{S}_{\mathrm{opt}} \boldsymbol{h}$, for $(\boldsymbol{h} - \boldsymbol{h}_0)^H \boldsymbol{R}^{-1} (\boldsymbol{h} - \boldsymbol{h}_0) \leq \epsilon$, is equivalent to SP2.

Since S_{opt} is a rank-1 matrix, according to Lemma 6, we have $h_{\text{opt}} = h_0 + \sqrt{\epsilon}\sigma v$. Combining this with (57), we have $S_{\text{opt}} = \arg\max_{S,p} \log(1 + h_s^H S h_s)$ s.t. : $(h_0 + \sqrt{\epsilon}\sigma v)^H S(h_0 + \sqrt{\epsilon}\sigma v) \leq P_t$, which is equivalent to (17). The proof is complete.

F. Proof of Lemma 5: Assume that S_{opt} is the optimal solution for problem P3. If S_1 satisfies the interference constraint, then S_1 is a feasible solution for problem P3. The optimal rate achieved by S_{opt} cannot be larger than that of S_1 , since the constraint of SP1 is a subset of problem P3. Similarly, we can prove the second part of the Lemma. We now focus on the third part of this lemma. For problem P3, at least one of $\text{tr}(S) \leq \bar{P}$ and $h_{\text{opt}}^H S h_{\text{opt}} \leq P_t$ is an active constraint, since if neither of them is active, we can always find an ϵ such that $S_{\text{opt}} + \epsilon I$ is a feasible and better solution. Moreover, if only $\text{tr}(S) \leq \bar{P}$ is active, then S_1 is the optimal solution, which contradicts with $h_{\text{opt}}^H S_1 h_{\text{opt}} \geq P_t$. Similarly, it is impossible that only $h_{\text{opt}}^H S h_{\text{opt}} \leq P_t$ is active. Therefore, both constraints are active constraints.

REFERENCES

- [1] Federal Communications Commission, "Facilitating opportunities for flexible, efficient, and reliable spectrum use employing cognitive radio technologies, notice of proposed rule making and order, fcc 03-322," Dec. 2003.
- [2] J. Mitola and G. Q. Maguire, "Cognitive radios: Making software radios more personal," *IEEE Personal Communications*, vol. 6, no. 4, pp. 13–18, Aug. 1999.
- [3] S. Haykin, "Cognitive radio: Brain-empowered wireless communications," *IEEE J. Select. Areas Commun.*, vol. 23, no. 2, pp. 201–202, Feb. 2005.
- [4] Z. Quan, S. Cui, and A. Sayed, "Optimal linear cooperation for spectrum sensing in cognitive radio networks," *IEEE J. Select. Topics in Signal Processing*, vol. 2, no. 1, pp. 28–40, Feb. 2008.

- [5] F. Wang, M. Krunz, and S. Cui, "Price-based spectrum management in cognitive radio networks," *IEEE J. Select. Topics in Signal Processing*, vol. 2, no. 1, pp. 74–87, Feb. 2008.
- [6] M. Gastpar, "On capacity under receive and spatial spectrum-sharing constraints," *IEEE Trans. Inform. Theory*, vol. 53, no. 2, pp. 471–487, Feb. 2007.
- [7] A. Ghasemi and E. S. Sousa, "Fundamental limits of spectrum-sharing in fading environments," *IEEE Trans. Wireless Commun.*, vol. 6, no. 2, pp. 649–658, Feb. 2007.
- [8] Y.-C. Liang, Y. Zeng, E. Peh, and A. Hoang, "Sensing-throughput tradeoff for cognitive radio networks," *IEEE Trans. Wireless Commun.*, vol. 7, no. 4, pp. 1326–1337, Apr. 2008.
- [9] S. Zhou and G. B. Giannakis, "Optimal transmitter eigen-beamforming and space-time block coding based on channel mean feedback," *IEEE Trans. Signal Processing*, vol. 50, no. 10, pp. 2599–2613, Oct. 2002.
- [10] E. Visotsky and U. Madhow, "Space-time transmit precoding with imperfect feedback," *IEEE Trans. Inform. Theory*, vol. 47, no. 6, pp. 2632–2639, Sept. 2001.
- [11] S. A. Jafar and A. J. Goldsmith, "Transmitter optimization and optimality of beamforming for multiple antenna systems with imperfect feedback," *IEEE Trans. Wireless Commun.*, vol. 3, no. 4, pp. 1165–1175, July 2004.
- [12] K. K. Mukkavilli, A. Sabharwal, E. Erkip, and B. Aazhang, "On beamforming with finite rate feedback in multiple antenna systems," *IEEE Trans. Inform. Theory*, vol. 49, no. 10, pp. 2562–2579, Oct. 2003.
- [13] L. Zhang, Y.-C. Liang, and Y. Xin, "Joint beamforming and power allocation for multiple access channels in cognitive radio networks," *IEEE J. Select. Areas Commun.*, vol. 26, no. 1, pp. 38–51, Jan. 2008.
- [14] R. Zhang and Y.-C. Liang, "Exploiting multi-antennas for opportunistic spectrum sharing in cognitive radio networks," *IEEE J. Select. Topics in Signal Processing*, vol. 2, no. 1, pp. 88–102, Feb. 2008.
- [15] Y.-C. Liang and F. P. S. Chin, "Downlink channel covariance matrix (DCCM) estimation and its applications in wireless DS-CDMA systems," *IEEE J. Select. Areas Commun.*, vol. 19, no. 2, pp. 222–232, Feb. 2001.
- [16] S. Srinivasa and S. A. Jafar, "The optimality of transmit beamforming: a unified view," *IEEE Trans. Inform. Theory*, vol. 53, no. 4, pp. 1558–1564, Apr. 2007.
- [17] E. Jorswieck and H. Boche, "Optimal transmission with imperfect channel state information at the transmit antenna array," *Wireless Pers. Commun.*, vol. 27, no. 1, pp. 33–56, Jan. 2003.
- [18] A. Ben-Tal and A. Nemirovski, "Selected topics in robust convex optimization," *Mathematical Programming*, vol. 1, no. 1, pp. 125–158, 2007.
- [19] S. Boyd and L. Vandenberghe, Convex Optimization. Cambridge, UK: Cambridge University Press, 2004.
- [20] R. Reemtsen and J.-J. Ruckmann, Semi-Infinite Programming. Boston: Kluwer Academic Publishers, 1998.
- [21] S. Vorobyov, A. Gershman, and Z.-Q. Luo, "Robust adaptive beamforming using worst-case performance optimization: A solution to the signal mismatch problem," *IEEE Trans. Signal Processing*, vol. 51, no. 2, pp. 313–323, Feb. 2003.
- [22] Z.-Q. Luo and W. Yu, "An introduction to convex optimization for communications and signal processing," *IEEE J. Select. Areas Commun.*, vol. 24, no. 8, pp. 1426–1438, Aug. 2006.
- [23] J. F. Sturm, "Using sedumi 1.02, a MATLAB toolbox for optimization over symmetric cones," *Optim. Meth. Softw.*, vol. 11, pp. 625–653, 1999.

TABLE I

THE ALGORITHM FOR SP2.

Algorithm 1

- 1. Compute β_{opt} through (25),
- 2. Compute $p_{\rm opt}$ according to (21),
- 3. Compute $v_{\rm opt}$ according to (26),
- 4. $S_{\text{opt}} = p_{\text{opt}} v_{\text{opt}} v_{\text{opt}}^H$.

TABLE II

The algorithm for problem ${f P3}$ in the case where two constraints are satisfied simultaneously.

Algorithm 2

- 1. Compute β_{opt} through (30),
- 2. Based on (26), compute $v_{\rm opt}$,
- 3. $S_{\text{opt}} = \bar{P} v_{\text{opt}} v_{\text{opt}}^H$.

TABLE III

The complete algorithm for problem ${f P3}.$

Algorithm 3

- 1. Compute the optimal solution $S_1 = \bar{P}h_sh_s^H/\|h_s\|^2$ for SP1,
- 2. Compute the optimal solution S_2 for $\mathbf{SP2}$ via Algorithm 1,
- 3. If S_1 satisfies the interference constraint, then S_1 is the optimal solution,
- 4. Elsif S_2 satisfies the transmit power constraint, then S_2 is the optimal solution,
- 5. Otherwise compute the optimal solution via Algorithm 2.

TABLE IV

The algorithm for problem ${f P4}$ in the case where two constraints are satisfied simultaneously.

Algorithm 4

- 1. Compute $\bar{\beta}$ via (41), and compute \bar{v} via (37),
- 2. Based on the relationship between \bar{v} and v, compute v_{opt} ,
- 3. $S_{\text{opt}} = \bar{P} v_{\text{opt}} v_{\text{opt}}^H$.

TABLE V

THE COMPLETE ALGORITHM FOR PROBLEM P1.

Algorithm 5

- 1. Compute the optimal solution $S_3 = \bar{P} h_s h_s^H / \|h_s\|^2$ for SP3,
- 2. Compute the optimal solution S_4 for $\mathbf{SP4}$ via Algorithm 4,
- 3. If S_3 satisfies the interference constraint, then S_3 is the optimal solution,
- 4. Elsif S_4 satisfies the transmit power constraint, then S_4 is the optimal solution,
- 5. Otherwise compute the optimal solution through Algorithm 4.

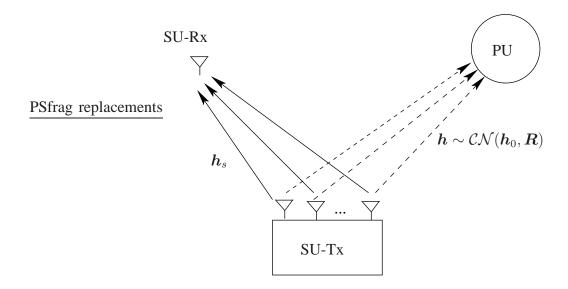


Fig. 1. The system model for the MISO SU network coexisting with one PU.

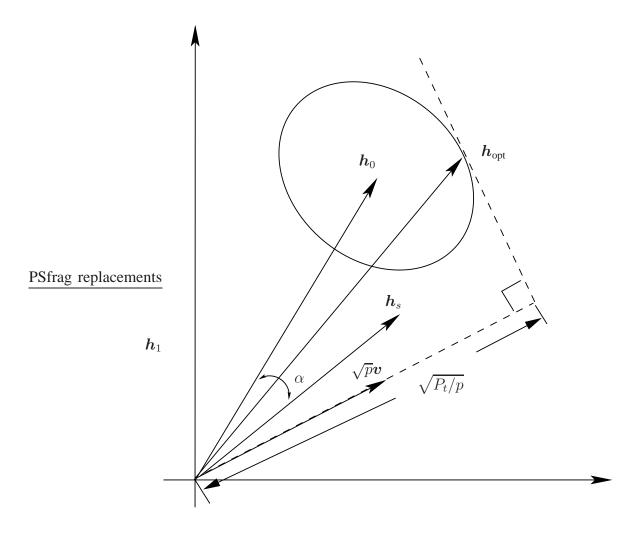


Fig. 2. The geometric explanation of Lemma 3. The ellipse is the projection of $h := \{(h - h_0)^H R^{-1} (h - h_0) = \epsilon\}$ on the plane spanned by \hat{h} and \hat{h}_{\perp} .

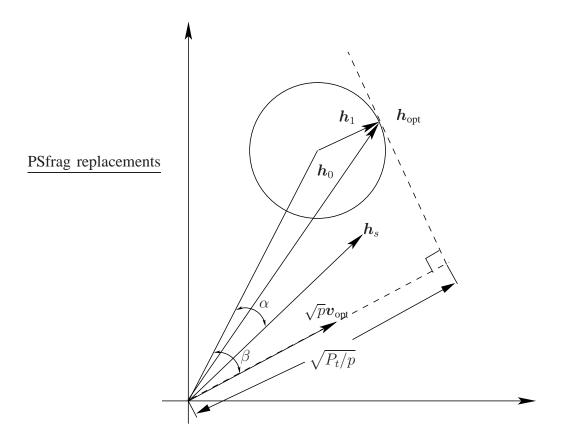


Fig. 3. The geometric explanation of problem **P3**. The circle is the projection of $\mathbf{h} := \{\|\mathbf{h} - \mathbf{h}_0\|^2 = 0\}$ on the plane spanned by $\hat{\mathbf{h}}$ and $\hat{\mathbf{h}}_{\perp}$.

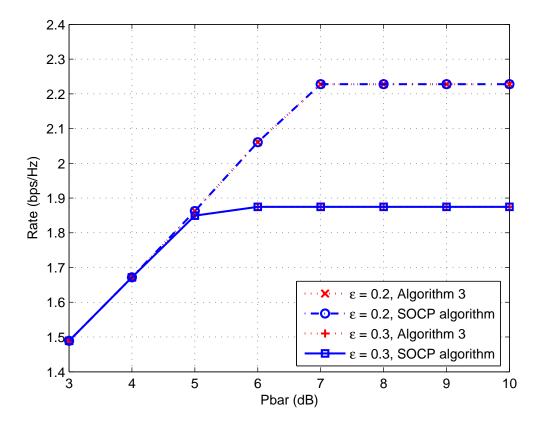


Fig. 4. Comparison of the results obtained by the SOCP algorithm and Algorithm 3.

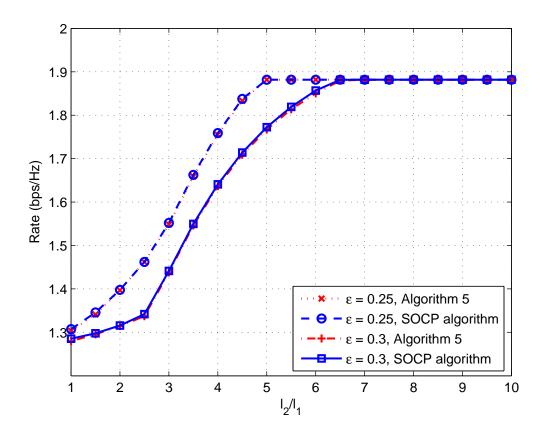


Fig. 5. Comparison of the results obtained by the SOCP algorithm and Algorithm 5.

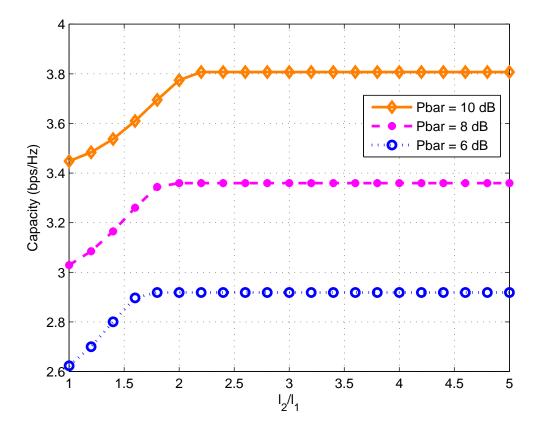


Fig. 6. Effect of l_2/l_1 on the achievable rate of the CR network ($\epsilon=1,\,N=3$).

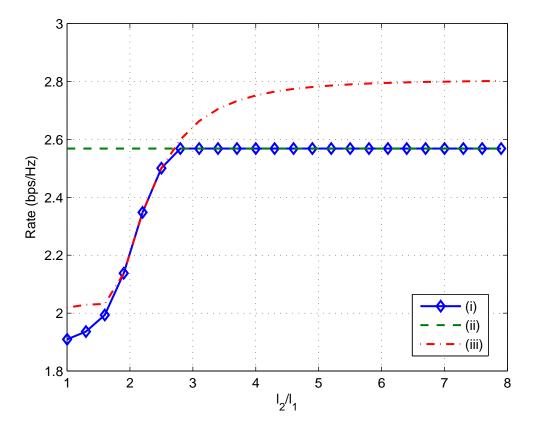


Fig. 7. Comparison of the rate under different constraints of problem **P1**. (i) the maximal rate subject to interference constraint and transmit power constraint simultaneously; (ii) the maximal rate subject to a single transmit power constraint; (iii) the maximal rate subject to a single interference constraint.