

The Relation between Approximation in Distribution and Shadowing in Molecular Dynamics

P. F. TUPPER

Department of Mathematics and Statistics, McGill University,
Montréal QC, H3A 2K6 Canada.

Abstract

Molecular dynamics refers to the computer simulation of a material at the atomic level. An open problem in numerical analysis is to explain the apparent reliability of molecular dynamics simulations. The difficulty is that individual trajectories computed in molecular dynamics are accurate for only short time intervals, whereas apparently reliable information can be extracted from very long-time simulations. It has been conjectured that long molecular dynamics trajectories have low-dimensional statistical features that accurately approximate those of the original system. Another conjecture is that numerical trajectories satisfy the shadowing property: that they are close over long time intervals to exact trajectories but with different initial conditions. We prove that these two views are actually equivalent to each other, after we suitably modify the concept of shadowing. A key ingredient of our result is a general theorem that allows us to take random elements of a metric space that are close in distribution and embed them in the same probability space so that they are close in a strong sense. This result is similar to the Strassen-Dudley Theorem except that a mapping is provided between the two random elements. Our results on shadowing are motivated by molecular dynamics but apply to the approximation of any dynamical system when initial conditions are selected according to a probability measure.

1 Introduction

In the form we consider here, molecular dynamics consists of modeling an atomistic system with a system of Hamiltonian ordinary differential equations that are numerically integrated. For given initial conditions information of physical interest is extracted from the resulting approximate trajectories [12,1,20]. Despite the scientific importance of molecular dynamics there is very little rigorous justification of the results it produces. The problem is that individual trajectories computed by molecular dynamics simulations are accurate for only short time intervals. Numerical trajectories diverge rapidly from true trajectories given the step-lengths used in practice. This phenomenon is well-known but is not considered a short-coming of

molecular dynamics in practical terms [12, p. 81]. Experience has suggested that the features of trajectories that researchers wish to study are computed accurately. However, that trajectories are reliable in this sense has yet to be rigorously demonstrated in representative cases.

Two proposals have emerged to explain the success of molecular dynamics given the inaccuracy of the computed trajectories [27]. The first we refer to as *approximation in distribution* and the second as *shadowing*.

The idea of approximation in distribution is to view both exact trajectories and numerical trajectories as stochastic processes. This is done by drawing initial conditions from a physically appropriate probability distribution rather than considering a single fixed initial condition. Both the resulting numerical trajectory and the resulting exact trajectory are then random. The proposal is that in some distributional (statistical) sense the numerical trajectories and exact trajectories are close to each other. This means roughly that the probability of some event happening for the numerical trajectory is close to that of the same event happening for the exact trajectory. Put in this way, approximation in distribution may not hold for arbitrary events which depend on the position of every single atom in the system. However, usually we are only interested in low-dimensional functions of the state of the full system. An example we shall consider in the following is when one is only interested in the position of a single particle in a system consisting of many particles. It may be that for systems studied in molecular dynamics statistical features of trajectories of single particles are reproduced accurately in simulations. Approximation in distribution for low dimensional functions of numerical trajectories has been studied for model systems in [8,15,30] using a combination of analysis and computational experiments, though it has not been established for more realistic systems.

The idea of shadowing is to show that, even though a numerical trajectory diverges rapidly from the corresponding exact trajectory, it may be possible to show that the numerical trajectory is close to another exact trajectory with different initial conditions. If shadowing holds, then numerical trajectories from molecular dynamics simulations can be viewed as real trajectories with some small observational error. Shadowing has been established for various types of dynamical systems with uniform hyperbolicity properties [22] and these ideas have been applied to Hamiltonian dynamical system such as those studied in molecular dynamics [23]. However, shadowing over arbitrarily long time intervals is probably not possible for realistic Hamiltonian systems [13]. Moreover, shadowing as it is usually defined does not guarantee that statistical features of numerical trajectories match those of the exact trajectories [16]. We will discuss these issues further and show how to modify the concept of shadowing suitably so that it is applicable to our case and to other situations where the initial conditions of the dynamical system are distributed according to some probability measure.

The main purpose of this paper is to carefully define and quantify these two con-

cepts, approximation in distribution and shadowing, in the context of molecular dynamics and to explain the relation between them. Our main result shows that when the two concepts are formalized and suitably modified they are actually equivalent.

In Section 2 we introduce a model system for molecular dynamics and present the results of some numerical experiments performed with it. We first demonstrate that numerical trajectories using practical time steps diverge rapidly from exact trajectories. We then provide evidence that statistical features of some low-dimensional functions of the trajectories are nevertheless reliable.

In Section 3 we discuss approximation in distribution and shadowing in detail and give quantitative versions of each idea. In particular we show how to adapt the idea of shadowing to situations where initial conditions are distributed according to a probability measure. Our concept, which is a modification of the usual notion of shadowing for dynamical systems, we call Weak Shadowing.

In Section 4 we prove our main result, Theorem 1, which we state here. In what follows, the space $(C[0, T])^m$ is the set of all continuous trajectories on $[0, T]$ taking values in \mathbb{R}^m . For $x, y \in (C[0, T])^m$, we define $\|x - y\|_\infty = \sup_{t \in [0, T]} |x(t) - y(t)|$. We let Π be a map $\mathbb{R}^m \rightarrow \mathbb{R}^k$ and we define $\Pi(x) \in (C[0, T])^k$ by $\Pi(x)(t) = \Pi(x(t))$ for any $x \in (C[0, T])^m$. We let X_0 be a random initial condition in \mathbb{R}^m and then denote by X the random member of $(C[0, T])^m$ starting at X_0 and generated by the differential equations. When we use a numerical method to generate an approximate solution to the differential equations at a sequence of points, we use $X_{\Delta T}$ to denote the random element of $(C[0, T])^m$ generated by its linear interpolation. Finally, we denote by ρ the well-known Prokhorov metric on random elements of metric spaces which we will define in Subsection 3.1. It metrizes convergence in distribution so that if two random elements of a metric space are close according to ρ they have approximately the same distribution.

Theorem 1 *Let X_0 be a random vector in \mathbb{R}^m such that $\mathbb{P}(X_0 = x) = 0$ for any $x \in \mathbb{R}^m$. Let X be the random trajectory in $(C[0, T])^m$ generated by as system of differential equations starting from X_0 . Let $X_{\Delta T}$ be the random trajectory of $(C[0, T])^m$ generated by a numerical method starting at X_0 . Let $\Pi : \mathbb{R}^m \rightarrow \mathbb{R}^k$ be a map. Then the following are equivalent for all $\varepsilon > 0$:*

(A) **Approximation in distribution.**

$$\rho(\Pi(X), \Pi(X_{\Delta T})) < \varepsilon.$$

(B) **Weak Shadowing.** *There is a map $\mathcal{S}_{\Delta T} : \mathbb{R}^m \rightarrow \mathbb{R}^m$ such that $Y_0 = \mathcal{S}_{\Delta T} X_0$ has the same probability distribution as X_0 and if Y is the random member of $(C[0, T])^m$ starting at Y_0 generated by the flow of the differential equations then*

$$\mathbb{P}(\|\Pi(X_{\Delta T}) - \Pi(Y)\|_\infty > \varepsilon) < \varepsilon.$$

Note that no assumptions are made about the differential equations that generate the exact trajectory X nor about the numerical method that generates the approximate trajectory X_Δ . The theorem just asserts that two ways in which a numerical method can be accurate, (A) and (B), are equivalent. The theorem does not assert that (A) or (B) holds for any particular system or any particular method.

Showing that (B) implies (A) is straightforward, but the converse requires the result of Theorem 5, which is a version of the Strassen-Dudley theorem [29], [10, §11.6]. The original Strassen-Dudley Theorem shows that two random variables that are close with respect to the Prokhorov metric ρ can be embedded in a new probability space where they are close in a strong sense. Our contribution is to show how to do this with one random variable defined as a function of the other. The only important extra assumption needed is that the measures induced by the random variables be non-atomic, which means that they assign zero measure to any point.

Finally, in Section 5 we conclude with a discussion of what our result suggests for the numerical analysis of molecular dynamics.

2 Numerical Experiments

We consider a system of $n = 100$ point particles interacting on an 11.5 by 11.5 square periodic domain. We let $q \in \mathbb{T}^{2n}$ and $p \in \mathbb{R}^{2n}$ denote the positions and velocities of the particles, with $q_i \in \mathbb{T}^2, p_i \in \mathbb{R}^2$ denoting the position and velocity of particle i . The motion of the particles is described by a system of Hamiltonian differential equations:

$$\frac{dq}{dt} = \frac{\partial H}{\partial p}, \quad \frac{dp}{dt} = -\frac{\partial H}{\partial q}, \quad (2.1)$$

with Hamiltonian

$$H(q, p) = \frac{1}{2} \|p\|_2^2 + \sum_{i < j} V_{LJ}(\|q_i - q_j\|).$$

Here V_{LJ} denotes the famous Lennard-Jones potential [12]. In our simulations we use a truncated but infinitely smooth version [28, p. 2409]:

$$V_{LJ}(r) = \begin{cases} 4 \left(\frac{1}{r^{12}} - \frac{1}{r^6} \right) \exp[(r - r_{\text{cutoff}})^{-1}], & \text{if } r \leq r_{\text{cutoff}}, \\ 0, & \text{otherwise.} \end{cases}$$

We set $r_{\text{cutoff}} = 2.5$.

We take our initial conditions $q(0), p(0)$ to be randomly distributed according to the probability density function

$$C e^{-\beta H(q, p)}, \quad (2.2)$$

where C is chosen so that $\int C e^{-\beta H(q,p)} dq dp = 1$. The probability distribution with this density function is known as the canonical distribution for the system with Hamiltonian H at temperature β^{-1} . It is intended to model the equilibrium distribution of the system when it is in thermal contact with an environment of temperature β^{-1} [24, Sec. 6.2]. The canonical distribution for any $\beta > 0$ is invariant with respect to the dynamics described by (2.1), though this fact is not necessary for any of the results that follow. For our experiments we fixed $\beta = 1$ and generate $(q(0), p(0))$ according to (2.2) using Langevin dynamics [7].

We numerically integrate (2.1) using the Störmer-Verlet scheme, which is an explicit second-order method for our system [14]. It is the standard numerical integrator used in molecular dynamics [12, p. 69]. Given an initial $(q^0, p^0) = (q(0), p(0))$ and a $\Delta t > 0$, the Störmer-Verlet scheme generates a sequence of states (q^n, p^n) , $n \geq 0$ such that $(q^n, p^n) \approx (q(n\Delta t), p(n\Delta t))$. The version of the algorithm we use is

$$\begin{aligned} q^{n+1/2} &= q^n + p^n \Delta t / 2, \\ p^{n+1} &= p^n - \Delta t \nabla V(q^{n+1/2}), \\ q^{n+1} &= q^n + p^{n+1} \Delta t / 2, \end{aligned}$$

A practical steplength for simulations of our system with the Störmer-Verlet method is $\Delta t = 0.01$. This choice of Δt is close to the largest for which the system can be integrated without an explosive instability in energy on the interval $[0, 100]$.

In the introduction we mentioned that researchers only consider low dimensional information from a molecular dynamics simulations. For our numerical experiments we will consider the configuration over time of the first particle: $q_1(t) \in \mathbb{T}^2, t \in [0, T]$. For the purposes of our experiments it helps to view the motion of the particle as occurring in \mathbb{R}^2 and starting at the origin. To this end, for the exact trajectory we define

$$Q(t) = \int_0^t p_1(s) ds,$$

and let $Q_x(t)$ and $Q_y(t)$ denote the respective x and y coordinates. We have that $Q_x(0) = Q_y(0) = 0$ and if we let t vary in $[0, T]$ then $Q \in (C[0, T])^2$. Similarly, for the numerical trajectory for each Δt we define

$$Q^n = \sum_{i=0}^{n-1} p^i.$$

We then define $Q_{\Delta t}$ to be the linear interpolation the the Q^n at the times $n\Delta t$ so that $Q_{\Delta t} \in (C[0, T])^2$.

Our first set of numerical experiments demonstrates the qualitative features of the trajectories Q over the time interval $[0, 20]$. We select three random initial conditions from the distribution given by (2.2) and plot in Figure 1 the resulting numerical trajectories when $\Delta t = 0.01$. At the scale shown here there was not a noticeable

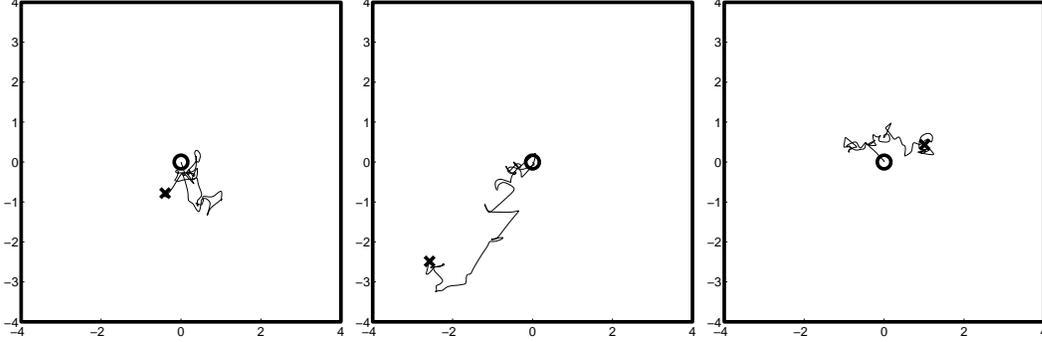


Fig. 1. First set of experiments. Plots of realizations of $Q_{\Delta t,x}$ vs. $Q_{\Delta t,y}$ for three different initial conditions over the time interval $[0, 20]$ with $\Delta t = 0.01$. The initial position is designated by a circle and the final position by an X.

qualitative difference between these plots and the similar plots generated with a smaller Δt . The motion is highly irregular, looking somewhat like Brownian motion in \mathbb{R}^2 . However, unlike Brownian motion, the exact trajectories Q are infinitely smooth and the interpolated numerical approximations $Q_{\Delta t}$ are piecewise linear.

Our second set of experiments demonstrates that individual trajectories computed using the timestep $\Delta t = 0.01$ are not accurate over time scales of interest. We randomly generate one initial condition according to the canonical distribution and then simulate over $[0, 10]$ for $\Delta t = 0.01, 0.005, 0.0025$. In Figure 2 we plot $Q_{\Delta t,x}(t)$ versus t for each of these steplengths. If the trajectory computed with steplength $\Delta t = 0.01$ is accurate over the time interval $[0, 10]$, we expect that reducing the time step by a factor of two would not yield a significantly different curve. However, we see that the two curves for $\Delta t = 0.01$ and $\Delta t = 0.005$ very quickly diverge. Moreover, we see that the trajectory with $\Delta t = 0.005$ is not accurate either, since it diverges quickly from the trajectory with timestep $\Delta t = 0.0025$. Obtaining an accurate trajectory over the interval $[0, 10]$ and certainly over $[0, 100]$ would require Δt to be considerably smaller than what is used in practice. This same convergence behaviour is observed for all initial conditions selected according to the canonical distribution.

Our third set of experiments shows that despite the inaccuracy of individual simulations of the system, the statistical features of numerical trajectories appear to be highly accurate even for $\Delta t = 0.01$. Again we consider the trajectory of a single particle for random initial conditions. For each randomly generated initial condition we compute the value of a collection of functionals of the numerical trajectories over the time interval $[0, 100]$. We plot these values in histograms in order to observe the distribution of each functional. We do this for each of $\Delta t = 0.01, 0.005, 0.0025$ and for five functionals of the trajectory. The functionals $F_i: (\mathbb{R}[0, T])^2 \rightarrow \mathbb{R}$ we consider are

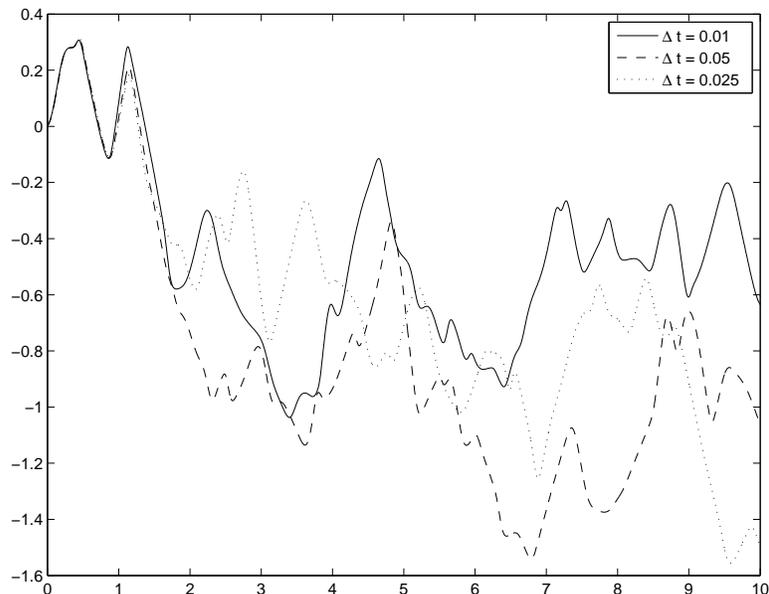


Fig. 2. Second set of experiments. Computed $Q_{\Delta t}(t)$ versus t for fixed initial conditions for a range of Δt .

$$\begin{aligned}
 F_1(Q) &= Q_x(T), \\
 F_2(Q) &= \frac{1}{T} \int_0^T Q_x(t) \sin(2\pi t/T) dt, \\
 F_3(Q) &= \max_{t \in [0, T]} \|Q(t)\|, \\
 F_4(Q) &= \min\{t \in [0, T] : \|Q(t)\| \geq 1\}, \\
 F_5(Q) &= \frac{(Q(T) - Q(T - \tau))^T (Q(T - \tau) - Q(T - 2\tau))}{\|Q(T) - Q(T - \tau)\| \|Q(T - \tau) - Q(T - 2\tau)\|}, \quad \tau = 0.1.
 \end{aligned}$$

F_1 is simply the x -position of the particle at time T . F_2 is the average of $Q_x(t) \sin(2\pi t/T)$ over $[0, T]$. F_3 is the maximum distance from its initial condition that the particle attains on $[0, T]$. F_4 is the first time at which the particle leaves a ball of radius 1 centred at its initial condition. Its value was set to T if the particle did not leave within $[0, T]$. F_5 is the cosine of the angle between two adjacent increments of Q just before time T .

In Figure 3 we show histograms of $F_i(Q_{\Delta t})$ for $i = 1, \dots, 5$ with the different values of Δt . We also show the analogous histograms for two-dimensional Brownian motion $B(t)$ scaled so that $B_x(t)$ and $Q_{\Delta t, x}$ have the same variance. We see that for all five functions the histogram generated does not appear to depend on the steplength used. As well, we see that for some of the F_i this matches closely the same histogram for Brownian motion, whereas for others it does not. Note that we do not expect the histograms of $Q_{\Delta t}$ to converge to those for B : the exact trajectory Q and Brownian motion B do not have the same distribution.

For all the functionals F_1, \dots, F_5 the histograms are virtually identical for the dif-

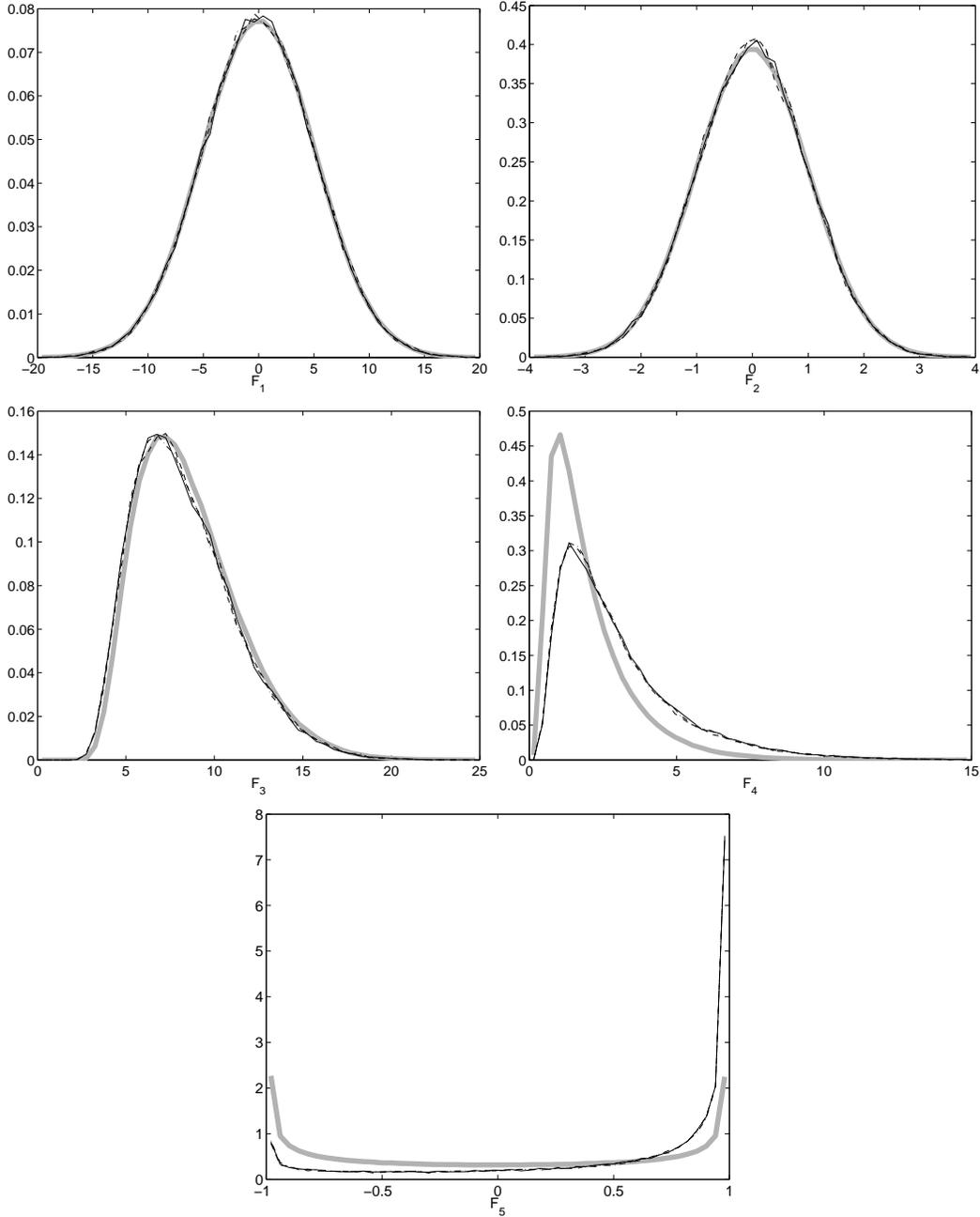


Fig. 3. Third set of experiments. Histograms of $F_i(Q_{\Delta t})$ for $i = 1, \dots, 5$. Each plot shows the result for the numerical trajectory with $\Delta t = 0.01, 0.005, 0.0025$ as well as for Brownian motion.

ferent step-lengths, in contrast to the case where we examined single trajectories. Any differences are well within the statistical error due to sampling only a finite number of trajectories. This suggests that computed distributions of the functionals with $\Delta t = 0.01$ are fairly accurate. The non-rigorous argument for this belief is as follows. If the histograms were not accurate for the step length we were using, then reducing the steplength would cause the histogram to move significantly closer to

the histogram for the exact solution. Thus the histogram would not stay the same after halving the steplength. The defect in this argument is that there could in theory be a broad range of values of Δt for which the apparently same wrong histogram is computed. An approximately correct histogram could be only observed for a Δt much smaller than what we use. Despite this possibility, researchers generally trust histograms and other statistical information extracted from molecular dynamics trajectories [12].

3 Two Approaches

Here we review two different proposals for the success of molecular dynamics: *Approximation in Distribution* and *Weak Shadowing*. In the following $(C[0, T])^m$ denotes functions $x: [0, T] \rightarrow \mathbb{R}^m$. We use X_0 to denote a random initial condition in \mathbb{R}^m , $X \in (\mathbb{R}[0, T])^m$ to denote the random exact trajectory of a dynamical system starting at X_0 , and $X_{\Delta t} \in (C[0, T])^m$ the random approximate trajectory with the same initial condition. We imagine the approximate trajectory to be generated by using a numerical method with steplength Δt and then linearly interpolating the result. We measure the distance between two members x, y of $(\mathbb{R}[0, T])^m$ by $d(x, y) = \|x - y\|_\infty = \sup_{t \in [0, T]} |x(t) - y(t)|$. Let $\Pi: \mathbb{R}^m \rightarrow \mathbb{R}^k$ be a map that extracts some low dimensional information from the system, so that the resulting low dimensional trajectories in $(C[0, T])^k$ are $\Pi(X)$ and $\Pi(X_{\Delta t})$.

3.1 Approximation in Distribution

One explanation for the reliability of molecular dynamics is that if we let the initial condition of a simulation be random, then the distribution of the resulting numerical trajectory, seen as a random path in $(C[0, T])^m$, is close to the distribution of the actual trajectory. We say that the trajectory is approximated in distribution. This is also known as weak approximation. Here we review some of the basic facts of approximation in distribution [4].

Given a random variable X taking values in \mathbb{R} , its distribution is the probability measure on $(\mathbb{R}, \mathcal{B})$ defined by $\mu(A) = \mathbb{P}(X \in A)$ for $A \in \mathcal{B}$. Here \mathcal{B} is the Borel subsets of \mathbb{R} . We say that two random variables X and Y have the same distribution if $\mathbb{P}(X \in A) = \mathbb{P}(Y \in A)$ for all $A \in \mathcal{B}$. This is equivalent to $\mathbb{E}f(X) = \mathbb{E}f(Y)$ for all measurable f . Note that two random variables need not be close on a realization-by-realization basis in order for their distributions to be identical.

The concept of distribution extends naturally to random vectors taking values in \mathbb{R}^m and indeed to random elements of any metric space as follows. Consider a metric space (\mathcal{S}, d) with metric d and let \mathcal{B} be the Borel subsets of \mathcal{S} induced by d .

A random element of \mathcal{S} is a measurable function $X : \Omega \rightarrow \mathcal{S}$ where $(\Omega, \mathcal{F}, \mathbb{P})$ is some probability space. The distribution of X on \mathcal{S} is the probability measure given by $\mu(A) = \mathbb{P}(X \in A)$. As in the case of random variables, two random elements X and Y of \mathcal{S} can have the same distribution without $X(\omega)$ and $Y(\omega)$ being close for any fixed $\omega \in \Omega$.

Suppose we want to quantify how close the distributions of two random elements of a metric space are to each other. A natural way to do this is to define a metric on the space of random elements of a metric space. One popular choice is the Prokhorov metric, ρ , which we define here. It has the property that if $\rho(X, Y) = 0$ for random elements X and Y if and only if X and Y have identical distributions.

For a set $A \subset S$ and $\varepsilon \geq 0$ we define A^ε , the set of all points within distance ε of A by

$$A^\varepsilon = \{x \in S \mid \inf_{y \in A} d(x, y) \leq \varepsilon\} = \{x \in S \mid d(x, A) \leq \varepsilon\}. \quad (3.1)$$

The Prokhorov metric is defined as follows.

Definition 2 [4, p. 72] *For random variables X and Y in S*

$$\rho(X, Y) := \inf \{ \varepsilon > 0 \mid \mathbb{P}(X \in A) \leq \mathbb{P}(Y \in A^\varepsilon) + \varepsilon \}.$$

If we identify random elements of S that have the same distribution, then ρ is a metric on the set of random elements [10, p. 394]. If (S, d) is separable (as are all examples in this paper) random elements X_n converge in distribution to X if and only if $\rho(X_n, X) \rightarrow 0$ [10, p. 395]. Note that $\rho(X, Y) \leq 1$ always.

A straightforward way to measure how close X is to $X_{\Delta t}$ in distribution is to consider $\rho(X, X_{\Delta t})$, where we view X and $X_{\Delta t}$ as random elements of $(C[0, T])^m$. However, we generalize this idea by measuring how close the distributions of low dimensional functions of the full trajectories are. We consider the map $\Pi : \mathbb{R}^m \rightarrow \mathbb{R}^k$, and we measure $\rho(\Pi(X), \Pi(X_{\Delta t}))$, where $\Pi(X)$ and $\Pi(X_{\Delta t})$ are random elements of $(C[0, T])^k$. Choosing $k = m$ and Π to be the identity gives the approximation in distribution of $X_{\Delta t}$ to X so this is a generalization of the original idea. As an example, suppose the differential equations defining X describe the motion of a system of particles in \mathbb{R} , so that the dimension of the system is $4n$. To study the position of one particle as a function of time, one could let $\Pi : \mathbb{R}^{4n} \rightarrow \mathbb{R}^2$ be the function that simply returns the position of the first particle in the system. This choice is analogous to what we did for our model system in Section 2.

With these definitions in mind, we are led to a quantification of our belief that $\Pi(X)$ and $\Pi(X_{\Delta t})$ are close in distribution: we conjecture that

$$\rho(\Pi(X), \Pi(X_{\Delta t})) < \varepsilon, \quad (3.2)$$

for some small ε . For the conjecture to be applicable to molecular dynamics, we

must be able to control ε and the length of the time interval T in terms of Δt . We conjecture that for all sufficiently small Δt there are some $C, D, E, p > 0$

$$\rho(\Pi(X), \Pi(X_{\Delta t})) < C\Delta t^p,$$

for $T < D \exp(-E/\Delta t)$. The motivation for this particular bound is that if the system is Hamiltonian and we let Π give the value of the Hamiltonian function for a particular state, then backward stability analysis allows one to establish precisely this result for the Störmer-Verlet method with $p = 2$. See [3] for an early reference and [14, Ch. IX.] for a recent treatment of the result.

One of the consequences of approximation in distribution with respect to the Prokhorov metric is that it allows us to bound the error we make in computing the expectation of functionals of the paths. Suppose that $G : (C[0, T])^k \rightarrow \mathbb{R}$ is a bounded Lipschitz continuous function of the paths. Let the norm $\|\cdot\|_{BL}$ be defined on the set of all such G by

$$\|G\|_{BL} := \sup_x |G(x)| + \sup_{x \neq y} \frac{|G(x) - G(y)|}{\|x - y\|_\infty},$$

where the suprema are taken over all $x, y \in (C[0, T])^k$ [10, p. 390]. We can define a another metric on the space of random elements of $(C[0, T])^k$ by

$$\beta(X, Y) := \sup_{\|G\|_{BL} \leq 1} |\mathbb{E}G(X) - \mathbb{E}G(Y)|,$$

originally defined in [11]. For any two random elements X and Y of a metric space, we have [10, p. 398]

$$\rho(X, Y) \leq \left(\frac{3}{2} \beta(X, Y) \right)^{1/2}, \quad (3.3)$$

and [10, p. 411]

$$\beta(X, Y) \leq 2\rho(X, Y).$$

So (3.2) would imply $\beta(\Pi(X), \Pi(X_{\Delta t})) < 2\varepsilon$, and so

$$|\mathbb{E}G(\Pi(X)) - \mathbb{E}G(\Pi(X_{\Delta t}))| < 2\|G\|_{BL}\varepsilon. \quad (3.4)$$

Of course, most functions G of interest are not bounded, but similar results can be obtained for unbounded, locally Lipschitz G in the case that $G(\Pi(X))$ and $G(\Pi(X_{\Delta t}))$ have finite moments; see [9] for an example.

3.2 Weak Shadowing

As we have discussed, numerical trajectories and exact trajectories started at the same initial condition typically rapidly diverge. One idea that has been proposed is that for every numerical trajectory there is an exact trajectory starting at a different initial condition that stays close to the numerical trajectory over long time intervals.

This idea is known as shadowing. An early version of shadowing is described by Bowen [6] for Axiom A systems, though see [2], [5, p. 381], and [26, p. 38] for earlier descriptions. A general result in this area is that if a system satisfies a uniform hyperbolicity condition, then shadowing is possible over infinite time intervals [22]. For more realistic systems shadowing has been demonstrated over long but finite time intervals [13]. An important application of shadowing for molecular dynamics is in [23], where the uniform hyperbolicity of a Poincaré section of a flow is used to study long-time averages over trajectories computed with a symplectic method. See [16] for a nice review of shadowing for Hamiltonian systems.

Let us specify what shadowing would consist of in our situation. Fixing a time interval $[0, T]$ we say that Y , an actual trajectory of the system, ε -shadows the numerical trajectory $X_{\Delta t}$ if

$$\|Y - X_{\Delta t}\|_{\infty} \leq \varepsilon.$$

Assuming that it is possible to shadow every numerical trajectory in this way, let $\mathcal{S}_{\Delta t}$ be the map that takes the initial condition of the numerical trajectory $X_{\Delta t}$ to the initial condition of the exact trajectory Y that shadows $X_{\Delta t}$. This gives us our first version of shadowing.

Shadowing Version 1. *There exists $\mathcal{S}_{\Delta t}: \mathbb{R}^m \rightarrow \mathbb{R}^m$ such that if $Y_0 = \mathcal{S}_{\Delta t}X_0$ then*

$$\|Y - X_{\Delta t}\|_{\infty} \leq \varepsilon.$$

This version of shadowing is not sufficient for our purposes: it is not strong enough to show something like (3.4). The difficulty is that even though each numerical trajectory is close to some exact trajectory, it could be that the distribution of Y is completely different from that of X . This can result even if the distribution of X_0 and Y_0 are close because of the rapid divergence of trajectories of the system. This would in turn imply, since $X_{\Delta t}$ is close to Y for every X_0 , that $X_{\Delta t}$ is not close to X in distribution.

In order for the statistical properties of Y to be similar to that of X , it is necessary that the map $\mathcal{S}_{\Delta t}$ preserves the measure on the initial condition X_0 . We are lead to the following concept of shadowing for initial value problems with a probability measure on the initial conditions:

Shadowing Version 2. *Given that X_0 has distribution ν on \mathbb{R}^m there is a map $\mathcal{S}_{\Delta t}$ on \mathbb{R}^m such that $\mathcal{S}_{\Delta t}X_0$ also has distribution ν and*

$$\|Y - X_{\Delta t}\|_{\infty} \leq \varepsilon.$$

In practice we want to allow the possibility that shadowing is not possible for some initial conditions. So to weaken Shadowing Version 2 slightly we conjecture:

Shadowing Version 3. *Given that X_0 has distribution ν on \mathbb{R}^m there is a map $\mathcal{S}_{\Delta t}$ on \mathbb{R}^m such that $\mathcal{S}_{\Delta t}X_0$ also has distribution ν and*

$$\mathbb{P}_\nu(\|Y - X_{\Delta t}\|_\infty > \varepsilon) < \varepsilon.$$

With our application in mind there is an important way we can further weaken Shadowing Version 3. As in the previous subsection, let $\Pi: \mathbb{R}^m \rightarrow \mathbb{R}^k$ be a map that takes configurations of the whole system and extracts lower dimensional information. Then we could conjecture:

Shadowing Version 4. *Given that X_0 has distribution ν on \mathbb{R}^m there is a map $\mathcal{S}_{\Delta t}$ on \mathbb{R}^m such that $\mathcal{S}_{\Delta t}X_0$ also has distribution ν and*

$$\mathbb{P}_\nu(\|\Pi(Y) - \Pi(X_{\Delta t})\|_\infty > \varepsilon) < \varepsilon. \quad (3.5)$$

This final form of shadowing is what we call *Weak Shadowing*. In the context of molecular dynamics, establishing Weak Shadowing for some physically relevant Π would be relevant if for all sufficiently small Δt there were constants $A, B, C, p > 0$ such that (3.5) held with $\delta = A\Delta t^p$ for all $T = B \exp(-C/\Delta t)$.

In order for Weak Shadowing to have the same explanatory power as Approximation in Distribution, we need to show that it also allows us to bound the difference between $\mathbb{E}G(X)$ and $\mathbb{E}G(X_{\Delta t})$ for reasonable functions G , as in (3.4). To see that it does, again define $\|\cdot\|_{BL}$ as in the previous subsection and note that for any $G: (C[0, T])^k \rightarrow \mathbb{R}$, G is bounded by $\|G\|_{BL}$ and G has $\|G\|_{BL}$ as a Lipschitz constant. In that case:

$$\begin{aligned} |\mathbb{E}G(\Pi(X)) - \mathbb{E}G(\Pi(X_{\Delta t}))| &= |\mathbb{E}G(\Pi(Y)) - \mathbb{E}G(\Pi(X_{\Delta t}))| \\ &\leq \|G\|_{BL}\varepsilon + 2\|G\|_{GL}\mathbb{P}(\|\Pi(Y) - \Pi(X_{\Delta t})\| > \varepsilon) \\ &< 3\|G\|_{BL}\varepsilon, \end{aligned}$$

where we have used the fact that X and Y have the same distribution in the first equality. This result is precisely (3.4) with a different constant.

4 Proof of Main Result

Our main result, Theorem 1 in Section 1, asserts that Approximation in Distribution (Equation (3.2)) and Weak Shadowing (Equation (3.5)) are equivalent. In this section we first state a more general result, Theorem 3, and then show how Theorem 1 follows from it. Then we present the proof of Theorem 3 which uses our main technical result, Theorem 5.

We say that a measure ν on a space S is *non-atomic* if $\nu(\{x\}) = 0$ for every point $x \in S$.

Theorem 3 *Let $\Phi, \hat{\Phi}: \mathbb{R}^m \rightarrow (C[0, T])^k$ be measurable maps and let ν be a non-atomic measure on \mathbb{R}^m . Let X_0 be a random vector in \mathbb{R}^k with distribution ν . Then the following are equivalent for all $\varepsilon > 0$:*

(A) **Approximation in distribution:**

$$\rho(\Phi(X_0), \hat{\Phi}(X_0)) < \varepsilon.$$

(B) **Weak Shadowing:** *There is a map $\mathcal{S}: \mathbb{R}^m \rightarrow \mathbb{R}^m$ such that $\mathcal{S}X_0$ also has distribution ν and*

$$\mathbb{P}(\|\Phi(\mathcal{S}X_0) - \hat{\Phi}(X_0)\|_\infty > \varepsilon) < \varepsilon.$$

Proof. To show that (A) implies (B) it is only necessary to apply Theorem 5 with $(S, d) = (T, e) = (\mathbb{R}^m, \|\cdot\|)$, $X = Y = X_0$, $(\bar{S}, \bar{d}) = ((C[0, T])^k, \|\cdot\|_\infty)$, $\Pi_1 = \Phi_1$, $\Pi_2 = \hat{\Phi}_2$. The theorem then gives a map $\psi: \mathbb{R}^m \rightarrow \mathbb{R}^m$ such that ψX_0 has the same distribution as X_0 and

$$\mathbb{P}(\|\Phi(\psi(X_0)) - \hat{\Phi}(X_0)\|_\infty > \varepsilon) < \varepsilon.$$

To show that (B) implies (A), it is only necessary to see that (B) implies

$$\rho(\Phi(\mathcal{S}X_0), \hat{\Phi}(X_0)) < \varepsilon$$

Since $\mathcal{S}X_0$ is equal in distribution to X_0 and equality in distribution is preserved under measurable maps, $\Phi(\mathcal{S}X_0)$ is equal to $\Phi(X_0)$ in distribution. Since the Prokhorov metric ρ only depends on distributions, we have that $\rho(\Phi(X_0), \hat{\Phi}(X_0)) < \varepsilon$ as required. \square

Proof of Theorem 1. Let Φ be the map that takes initial condition X_0 to $\Pi(X)$. Let $\hat{\Phi}$ be the map that takes X_0 to $\Pi(X_\Delta)$. Let ν be the distribution of X_0 . Then the theorem follows. \square

Remark: Though we have motivated our result in terms of Φ being the exact flow of a system of differential equations and $\hat{\Phi}$ being the trajectory generated by a numerical method, the result can be much more broadly applied. In particular, Φ and $\hat{\Phi}$ can be the flow maps of any two dynamical systems on the same state space.

It only remains to prove Theorem 5, which is the heart of Theorem 3 above. Theorem 5 is similar to the Strassen-Dudley Theorem [10,29] which we state here for reference:

Theorem 4 ([4, p. 73]) *Let (S, d) be a separable metric space. If X and Y are random elements of S with $\rho(X, Y) < \beta$, then there are random elements \bar{X} and \bar{Y}*

of S defined on a common probability space such that \bar{X} has the same distribution as X , \bar{Y} has the same distribution as Y and

$$\mathbb{P}(d(\bar{X}, \bar{Y}) > \beta) < \beta.$$

□

In contrast, our theorem is as follows. Recall that the distribution of X , a random element of S , is non-atomic when $\mathbb{P}(X = x) = 0$ for all $x \in S$.

Theorem 5 *Let X be a random element of the separable complete metric space (S, d) . Let Y be a random element of the separable complete metric space (T, e) . Suppose that the distributions of both X and Y are non-atomic. Let (\bar{S}, \bar{d}) be another separable complete metric space, and let $\Pi_1: S \rightarrow \bar{S}$ and $\Pi_2: T \rightarrow \bar{S}$ be measurable maps. Let ρ denote the Prokhorov metric on random elements of (\bar{S}, \bar{d}) . If $\rho(\Pi_1(X), \Pi_2(Y)) < \beta$ then there is a measurable map $\psi: S \rightarrow T$ such that $\bar{Y} = \psi X$ has the same distribution as Y and*

$$\mathbb{P}(\bar{d}(\Pi_1(X), \Pi_2(\bar{Y})) > \beta) < \beta. \quad (4.1)$$

Taking $(\bar{S}, \bar{d}) = (S, d) = (T, e)$ and Π_1 and Π_2 to be the identity gives the following simple corollary that is easier to compare with Theorem 4.

Corollary 6 *Let (S, d) be a separable complete metric space. Let X and Y be random elements of S with non-atomic distributions. If $\rho(X, Y) < \beta$, then there is measurable map ψ from (S, d) to itself such that $\bar{Y} = \psi X$ has the same distribution as Y and*

$$\mathbb{P}(d(X, \bar{Y}) > \beta) < \beta.$$

This result is stronger than Theorem 4 in that instead of being forced to have a new probability space and define two new random variables \bar{X} and \bar{Y} , we are able to leave X as it is and define \bar{Y} to be a random variable on the same space that X is defined on. This extra strength is necessary for us in order to make the connection with shadowing in Theorem 3. The extra cost is that we assume that the metric spaces in which X and Y live are complete and, more importantly, that the probability distributions of X and Y are non-atomic.

To see that the assumption of non-atomicity is essential in Corollary 6, and hence in Theorem 5, consider the following example. For any $\varepsilon \in (0, 1/2)$ let $\Omega = \{0, 1\}$ and let \mathcal{F} be all the subsets of Ω . Let the probability measure \mathbb{P} be defined by $\mathbb{P}(0) = 1/2 - \varepsilon$, $\mathbb{P}(1) = 1/2 + \varepsilon$. Then $(\Omega, \mathcal{F}, \mathbb{P})$ is a probability space. Define random variables X and Y by $X(0) = 0, X(1) = 1, Y(0) = 1, Y(1) = 0$. It is straightforward to check that $\rho(X, Y) = \varepsilon$. However, Y is the *only* random variable on $(\Omega, \mathcal{F}, \mathbb{P})$ that has the same distribution as Y , and $\mathbb{P}(|X - Y| > 1/2) = 2\varepsilon$. So $\mathbb{P}(|X - Y| > \varepsilon) > \varepsilon$, and the result cannot hold.

Now we turn to the proof of Theorem 5. Many of the ideas used in the proof of the Strassen-Dudley Theorem reappear here, including the use of the Marriage Lemma. Before the proof we need several lemmas that allow us to construct measure isomorphisms between various spaces and also to divide spaces into many pieces of equal measure.

Lemma 7 [25, p. 327] *Let (S, d) be a complete separable metric space with Borel σ -algebra $\mathcal{B}(S)$. Let μ be a non-atomic probability measure on $(S, \mathcal{B}(S))$. Let $([0, 1], \mathcal{B}([0, 1]), \lambda)$ be the unit interval with Lebesgue measure defined on the Borel sets. Then there is a subset S_0 of S with $\mu(S_0) = \mu(S)$ and subset L_0 of $[0, 1]$ with $\lambda(L_0) = \lambda([0, 1])$ such that there is a measurable invertible $\psi : S_0 \rightarrow L_0$ such that $\mu(\psi^{-1}A) = \lambda(A)$ for all $A \in \mathcal{B}([0, 1]) \cap L_0$. \square*

Lemma 8 *Let (S, d) and (T, e) be two complete separable metric spaces with Borel σ -algebras $\mathcal{B}(S)$ and $\mathcal{B}(T)$ respectively. Let μ_S and μ_T be non-atomic probability measures on $(S, \mathcal{B}(S))$ and $(T, \mathcal{B}(T))$ respectively. Then there is a measurable map $\psi : S \rightarrow T$ such that*

$$\mu_S(\psi^{-1}A) = \mu_T(A)$$

for all $A \in \mathcal{B}(T)$.

Proof. Use Lemma 7 to construct subsets of full measure S_0 and T_0 in S and T with measure preserving invertible maps $\psi_1 : S_0 \rightarrow L_1$ and $\psi_2 : T_0 \rightarrow L_2$. Let $\tilde{S}_0 = \psi_1^{-1}L_1 \cap \psi_1^{-1}L_2$ and let ψ equal $\psi_2^{-1}\psi_1$ restricted to this set. Let \tilde{T}_0 be the image of S_0 under ψ . Now extend ψ in an arbitrary measurable way to all of S . \square

Lemma 9 *Let (S, d) be a complete separable metric space with Borel σ -algebra $\mathcal{B}(S)$. Let μ be a non-atomic probability measure on $(S, \mathcal{B}(S))$. Given any subset $T \in \mathcal{B}(S)$ with $\mu(T) = m \leq 1$ and any finite set of real numbers $m_i, i = 1, \dots, n$ with $\sum_i m_i = m$ there is a partition of T*

$$T = \cup_{i=1}^n T_i$$

with $\mu(T_i) = m_i, i = 1, \dots, n$.

Proof. We begin by proving the result for the (S, d) being the unit interval $[0, 1]$ and μ Lebesgue measure. Then we use the previous lemma to establish the general case.

Let T be a Borel subset of $[0, 1]$ with Lebesgue measure m . Consider the function $\sigma : [0, 1] \rightarrow [0, m]$ defined by

$$\sigma(x) = \lambda(T \cap [0, x]).$$

Since λ is non-atomic σ is continuous. Let $\bar{m}_0 = 0$ and $\bar{m}_i = \sum_{j=1}^i m_j$. Let $T_i = \sigma^{-1}([\bar{m}_{i-1}, \bar{m}_i])$ for $1 \leq i \leq n-1$ and $T_n = \sigma^{-1}([\bar{m}_{n-1}, \bar{m}_n])$. It is straightforward to show that the T_i satisfy the required conditions.

For the case of general (S, d) , let ψ, S_0, L_0 be as given by Lemma 7. The subset of $[0, 1]$ given by $\psi(T \cap S_0)$ has measure m . By the previous case this can be partitioned into n subsets R_i with $\lambda(R_i) = m_i$ that are all subsets of L_0 . Let $T_i = \psi^{-1}(R_i)$ for $1 \leq i \leq n-1$ and $T_n = \psi^{-1}(R_n) \cup (T \setminus S_0)$. It is straightforward to show that T_i have the required properties. \square

Lemma 10 *Let (S, d) be a complete separable metric space with non-atomic probability measure μ on it. Let (\bar{S}, \bar{d}) be another complete separable metric space and $\Pi: S \rightarrow \bar{S}$ a measurable map. For any $\varepsilon > 0$ there is a $\delta < \varepsilon$ and a finite partition of S*

$$S = S^* \cup (\cup_{k=1}^n S_k),$$

such that

- (i) $\mu(S_k) = \delta$ for all k ,
- (ii) $\text{diam}(\Pi(S_k)) < \varepsilon$ for all k ,
- (iii) $\mu(S^*) < \varepsilon$.

Moreover, this is possible for all sufficiently small δ .

Proof. Let $x_i, i \geq 1$ be a dense sequence of points in \bar{S} . Let $B_i \subset S$ be the inverse image under Π of the open ball of radius $\varepsilon/2$ about x_i in \bar{S} . For $i \geq 1$ let

$$\bar{B}_i = B_i \setminus \cup_{j=1}^{i-1} B_j.$$

Then the \bar{B}_i are disjoint, $\text{diam}(\Pi(\bar{B}_i)) < \varepsilon$ and have union S . Choose m such that

$$\sum_{i=1}^m \mu(\bar{B}_i) > 1 - \varepsilon/2.$$

Now choose a sufficiently small δ so that $m\delta < \varepsilon/2$. Using Corollary 9 divide each \bar{B}_i into k_i sets $\bar{B}_{i,j}$ with $\mu(\bar{B}_{i,j}) = \delta$ and one additional set \bar{B}_i^* with $\mu(\bar{B}_i^*) < \delta$. Now there are finitely many sets $\bar{B}_{i,j}$ all having measure δ . Call these sets S_k . Condition (i) is then satisfied. Each has diameter less than ε , since each is a subset of some \bar{B}_i . So condition (ii) is satisfied. If we let $S^* = S \setminus \cup_{k=1}^n S_k$ we have

$$\begin{aligned} \mu(S^*) &= \mu\left(S \setminus \sum_{i=1}^m \mu(\bar{B}_i)\right) + \sum_{i=1}^m \mu(\bar{B}_i^*) \\ &\leq \varepsilon/2 + m\delta = \varepsilon, \end{aligned}$$

showing that condition (iii) is satisfied. \square

Proof of Theorem 5. Let $\alpha = \rho(\Pi_1(X), \Pi_2(Y)) < \beta$. Consider any $\varepsilon > 0$, which we will fix later to obtain the required result.

Use Lemma 10 to construct finite partitions of S and T ,

$$S = S^* \cup (\cup_{i=1}^n S_i), \quad T = T^* \cup (\cup_{i=1}^n T_i),$$

such that

$$\mathbb{P}(X \in S^*) < \varepsilon, \quad \mathbb{P}(Y \in T^*) < \varepsilon,$$

and for all i

$$\begin{aligned} \text{diam}(\Pi_1(S_i)) < \varepsilon, \quad \text{diam}(\Pi_2(T_i)) < \varepsilon, \\ \mathbb{P}(X \in S_i) = \mathbb{P}(Y \in T_i) = \delta < \varepsilon. \end{aligned}$$

We can use the same δ for both S and T since Lemma 10 shows that for each ε the construction is possible for all sufficiently small δ .

We will construct a 1-1 mapping ϕ from the set $\{1, \dots, n\}$ to itself such that for most i we have $\bar{d}(\Pi_1(S_i), \Pi_2(T_{\phi(i)})) < \alpha + \varepsilon$. In other words, for most i there will be a point in $\Pi_1(S_i)$ and a point in $\Pi_2(T_{\phi(i)})$ that are within distance $\alpha + \varepsilon$ of each other. Based on ϕ , we will then use Lemma 7 to construct a map ψ on S that takes S_i to $T_{\phi(i)}$ and such that ψX has the same distribution as Y . We will construct the map ϕ with the help of the Marriage Lemma of König and Hall [10].

Lemma 11 (See [10, p. 406].) *Let K denote a relation on $\{1, \dots, n\}$ such that for all subsets A of $\{1, \dots, n\}$*

$$|\{j \in A : {}_iK_j \text{ for some } i \in A\}| \geq |A| \quad (4.2)$$

where $|\cdot|$ denotes cardinality. Then there is a 1-1 mapping ϕ of $\{1, \dots, n\}$ to itself such that ${}_iK_{\phi(i)}$ for all i . □

Ideally we would define the relation K on $\{1, \dots, n\}$ by saying that ${}_iK_j$ if $\bar{d}(\Pi_1(S_i), \Pi_2(T_j)) < \alpha + \varepsilon$, and then using the Marriage Lemma to construct a mapping ϕ such that $\bar{d}(\Pi_1(S_i), \Pi_2(T_{\phi(i)})) < \alpha + \varepsilon$ for all i . However, in general (4.2) does not hold for this definition of K , and such a ϕ does not exist.

Instead, we construct a map ϕ such that $\bar{d}(\Pi_1(S_i), \Pi_2(T_{\phi(i)})) < \alpha + \varepsilon$ only for most i , as follows. We append to $\{1, \dots, n\}$ k extra indices $n+1, \dots, n+k$. Now for $i, j \in \{1, \dots, n+k\}$ we say that ${}_iK_j$ if either

- (1) $\bar{d}(\Pi_1(S_i), \Pi_2(T_j)) < \alpha + \varepsilon$,
- (2) $i > n$, or
- (3) $j > n$.

Now let A be a subset of $\{1, \dots, n+k\}$. Either A contains at least one of $n+1, \dots, n+k$ or it doesn't. In the former case (4.2) holds immediately. In the latter case, let $S_A = \cup_{i \in A} S_i$. We have that

$$\mathbb{P}(X \in S_A) = |A|\delta.$$

Let

$$B = \{z \in S : \bar{d}(\Pi_1(S_A), \Pi_2(z)) < \alpha + \varepsilon\},$$

so that

$$\begin{aligned}
\mathbb{P}(Y \in B) &= \mathbb{P}(\bar{d}(\Pi_1(S_A), \Pi_2(Y)) < \alpha + \varepsilon) \\
&\geq \mathbb{P}(\bar{d}(\Pi_1(S_A), \Pi_2(Y)) \leq \alpha) \\
&= \mathbb{P}(\Pi_2(Y) \in \Pi_1(S_A)^\alpha)
\end{aligned}$$

Then since $\rho(\Pi_1(X), \Pi_2(Y)) = \alpha$,

$$\mathbb{P}(\Pi_1(X) \in \Pi_1(S_A)) \leq \mathbb{P}(\Pi_2(Y) \in \Pi_1(S_A)^\alpha) + \alpha.$$

This fact yields

$$\mathbb{P}(Y \in B) \geq \mathbb{P}(\Pi_1(X) \in \Pi_1(S_A)) - \alpha \geq \mathbb{P}(X \in S_A) - \alpha = |A|\delta - \alpha.$$

So the number of sets T_j that have some portion in B is at least

$$(|A|\delta - \alpha - \mathbb{P}(Y \in T^*)) / \delta \geq |A| - (\alpha + \varepsilon) / \delta.$$

For all these $j \leq n$ there is some $i \in A$ such that ${}_iK_j$.

When we include all the $j > n$, the total number of j such that ${}_iK_j$ for some $i \in A$ is then at least $|A| - (\alpha + \varepsilon) / \delta + k$. So if we let $k = \lceil (\alpha + \varepsilon) / \delta \rceil$, and then relation K on $\{1, \dots, n+k\}$ satisfies the conditions of the Marriage Lemma.

This gives us that there is a 1-1 map $\bar{\phi}$ between $\{1, \dots, n+k\}$ and itself such that ${}_iK_{\bar{\phi}(i)}$ for all i . We want to get a map 1-1 map ϕ on $\{1, \dots, n\}$ so that ${}_iK_{\phi(i)}$ for *most* i . Consider what $\bar{\phi}$ does to the set $\{1, \dots, n\}$. At least $n-k$ elements get mapped back to $\{1, \dots, n\}$. Let $\phi(i) = \bar{\phi}(i)$ for these elements. For all the others, just let $\phi(i)$ be extended to be 1-1 on $\{1, \dots, n\}$.

Now we have an invertible map ϕ on $\{1, \dots, n\}$ such that for $n-k$ of the elements i

$$\bar{d}(\Pi_1(S_i), \Pi_2(T_{\phi(i)})) < \alpha + \varepsilon.$$

Using Lemma 8, for each i there is a map $\psi_i : S_i \rightarrow T_{\phi(i)}$ such that for any measurable subset C of S_i

$$\mathbb{P}(X \in C) = \mathbb{P}(Y \in \psi_i(C)).$$

Again use Lemma 8 to construct a map $\psi_* : S^* \rightarrow T^*$ such that $\mathbb{P}(X \in C) = \mathbb{P}(Y \in \psi_*(C))$ for all measurable $C \subset S^*$. Now let $\psi : S \rightarrow T$ be defined by requiring that ψ restricted to S_i is ψ_i and that ψ restricted to S^* is ψ_* . Then for any measurable subset C of S

$$\mathbb{P}(X \in C) = \mathbb{P}(Y \in \psi C).$$

This means that if we let $\bar{Y} = \psi X$, for any measurable subset D of S

$$\mathbb{P}(\bar{Y} \in D) = \mathbb{P}(\psi X \in D) = \mathbb{P}(X \in \psi^{-1}D) = \mathbb{P}(Y \in \psi \psi^{-1}D) = \mathbb{P}(Y \in D)$$

as required.

It remains to show that \bar{Y} satisfies equation (4.1). Now for $n - k$ indices i

$$\bar{d}(\Pi_1(S_i), \Pi_2(T_{\phi(i)})) < \alpha + \varepsilon.$$

If $X \in S_i$ then $\bar{Y} \in T_{\phi(i)}$ and

$$\bar{d}(\Pi_1(X), \Pi_2(\bar{Y})) < \alpha + \varepsilon + 2\varepsilon,$$

since $\Pi_1(S_i)$ and $\Pi_2(T_{\phi(i)})$ have diameters smaller than ε . So with probability at least $\delta(n - k)$ we have that $\bar{d}(\Pi_1(X), \Pi_2(\bar{Y})) < \alpha + 3\varepsilon$. Since $1 = n\delta + \mathbb{P}(X \in S^*)$ and $\mathbb{P}(X \in S^*) < \varepsilon$,

$$\mathbb{P}(\bar{d}(\Pi_1(X), \Pi_2(\bar{Y})) \geq \alpha + 3\varepsilon) < k\delta + \varepsilon = \delta \lceil (\alpha + \varepsilon)/\delta \rceil + \delta \leq \alpha + \varepsilon + 2\delta < \alpha + 3\varepsilon.$$

Choosing ε so that $\alpha + 3\varepsilon < \beta$ then gives our result. \square

5 Discussion

Suppose we are considering a particular molecular dynamics simulation over a long time interval $[0, T]$ started from random initial conditions. We wish to determine what statistical features of its trajectories are computed reliably. A simple baseline conjecture would be that all statistical features of the trajectories are computed accurately. As we have detailed above, a quantitative version of this conjecture would be to say that $\rho(X, X_{\Delta t}) = \varepsilon$ for some small $\varepsilon > 0$. Then Theorem 1 states that with probability greater than $1 - \varepsilon$, the numerical trajectory is shadowed by an exact trajectory to within error ε . Current numerical evidence suggests that this is not true for typical molecular dynamics simulations. Hayes' [17] computational experiments with astrophysical systems indicate that shadowing is not possible when two objects nearly collide. Since molecular dynamics in many regimes involve many frequent collisions this suggests that virtually all numerical trajectories fail to have exact shadows over long time intervals.

Thus we are led to doubt our conjecture that $\rho(X, X_{\Delta t})$ is small. Suppose instead that $\rho(X, X_{\Delta t}) > 1/2$. Now (3.3) implies that $\beta(X, X_{\Delta t}) > 1/6$. This means that

$$\|\mathbb{E}G(X) - \mathbb{E}G(X_{\Delta t})\| > 1/6 \tag{5.1}$$

for some $G: (C[0, T])^m \rightarrow \mathbb{R}$ with $\|G\|_{BL}$. Hence one way to confirm that $\rho(X, X_{\Delta t})$ is large is to find such a G such that we empirically observe (5.1).

In principle this approach is reasonable, but in practice the space of all functions $G: (C[0, T])^m \rightarrow \mathbb{R}$ with $\|G\|_{BL} = 1$ is huge for a realistic molecular dynamics simulation. In practice it may be that only for very unusual functions G do $\mathbb{E}G(X)$ and $\mathbb{E}G(X_{\Delta t})$ disagree significantly. One practical way to approach this is to start with

very low-dimensional systems. The lowest dimensional system that is a reasonable model of molecular dynamics consists of two particles on a two-dimensional periodic domain. For example, one could study the system we considered in Section 2 but with only two particles. Using the software available to compute exact shadow trajectories of numerical trajectories [18] would show where shadowing is not possible and could suggest what functions G are likely candidates.

We have been considering the case where Π is the identity, for which it is quite unlikely that $\rho(\Pi(X), \Pi(X_{\Delta t}))$ is small. The other direction to study these systems is to choose a Π that is a very low dimensional function of the state of the system and then see if it is possible to numerically perform Weak Shadowing with this choice. Currently there have not been algorithms developed to do this, but it is a possible source of development.

Finally, besides these numerical/experimental approaches there are more analytical approaches. These would involve studying one of the model systems for molecular dynamics available that are analytically tractable. Both the systems studied in [19] and [21] consist of single particle coupled to a bath of a very large or infinite number of smaller particles. In both cases it is shown that the distribution of the path of the large particle converges to a stochastic process that can be simply described through low-dimensional stochastic differential equations. These situations are clean enough that similar results for the numerical discretization of the Hamiltonian equation may be possible, thus establishing approximation in distribution for the path of the distinguished particle. Our result then allows us to conclude that weak shadowing is possible.

Our work allows the possibility of studying the reliability molecular dynamics in a variety of contexts from one of two directions: either the statistical one through the computing of histograms, or the dynamical one through the computing of shadowing trajectories.

References

- [1] M. P. Allen and D. J. Tildesley. *Computer Simulation of Liquids*. Oxford University Press, Oxford, 1989.
- [2] D. V. Anosov. *Geodesic flows on closed Riemann manifolds with negative curvature*. Proceedings of the Steklov Institute of Mathematics, No. 90 (1967). Translated from the Russian by S. Feder. American Mathematical Society, Providence, R.I., 1969.
- [3] G. Benettin and A. Giorgilli. On the Hamiltonian interpolation of near-to-the-identity symplectic mappings with application to symplectic integration algorithms. *J. Statist. Phys.*, 74(5-6):1117–1143, 1994.
- [4] P. Billingsley. *Convergence of probability measures*. Wiley Series in Probability

- and Statistics: Probability and Statistics. John Wiley & Sons Inc., New York, second edition, 1999. A Wiley-Interscience Publication.
- [5] R. Bowen. Periodic points and measures for Axiom A diffeomorphisms. *Trans. Amer. Math. Soc.*, 154:377–397, 1971.
 - [6] R. Bowen. ω -limit sets for axiom A diffeomorphisms. *J. Differential Equations*, 18(2):333–339, 1975.
 - [7] E. Cancès, F. Legoll, and G. Stoltz. Theoretical and numerical comparison of some sampling methods for molecular dynamics. *M2AN Math. Model. Numer. Anal.*, 41(2):351–389, 2007.
 - [8] B. Cano, A. M. Stuart, E. Süli, and J. O. Warren. Stiff oscillatory systems, delta jumps and white noise. *Found. Comput. Math.*, 1(1):69–99, 2001.
 - [9] B. Charbonneau, Y. Svyrydov, and P. F. Tupper. Weak convergence in the prokhorov metric of methods for stochastic differential equations. 2008.
 - [10] R. M. Dudley. *Real analysis and probability*, volume 74 of *Cambridge Studies in Advanced Mathematics*. Cambridge University Press, Cambridge, 2002. Revised reprint of the 1989 original.
 - [11] R. Fortet and E. Mourier. Convergence de la répartition empirique vers la répartition théorique. *Ann. Sci. Ecole Norm. Sup. (3)*, 70:267–285, 1953.
 - [12] D. Frenkel and B. Smit. *Understanding Molecular Simulation: From Algorithms to Applications*. Academic Press, London, second edition, 2002.
 - [13] C. Grebogi, S. M. Hammel, J. A. Yorke, and T. Sauer. Shadowing of physical trajectories in chaotic dynamics: Containment and refinement. *Physical Review Letters*, 65(13):1527+, 1990.
 - [14] E. Hairer, C. Lubich, and G. Wanner. *Geometric numerical integration*, volume 31 of *Springer Series in Computational Mathematics*. Springer-Verlag, Berlin, 2002. Structure-preserving algorithms for ordinary differential equations.
 - [15] O. H. Hald and R. Kupferman. Asymptotic and numerical analyses for mechanical models of heat baths. *J. Statist. Phys.*, 106(5-6):1121–1184, 2002.
 - [16] W. Hayes and K. R. Jackson. A survey of shadowing methods for numerical solutions of ordinary differential equations. *Appl. Numer. Math.*, 53(2-4):299–321, 2005.
 - [17] W. B. Hayes. Shadowing high-dimensional hamiltonian systems: The gravitational n-body problem. *Physical Review Letters*, 90(5):054104+, February 2003.
 - [18] W. B. Hayes and K. R. Jackson. A fast shadowing algorithm for high-dimensional ODE systems. *SIAM J. Sci. Comput.*, 29(4):1738–1758 (electronic), 2007.
 - [19] R. Kupferman, A. M. Stuart, J. R. Terry, and P. F. Tupper. Long-term behaviour of large mechanical systems with random initial data. *Stoch. Dyn.*, 2(4):533–562, 2002.
 - [20] B. Leimkuhler and S. Reich. *Simulating Hamiltonian dynamics*, volume 14 of *Cambridge Monographs on Applied and Computational Mathematics*. Cambridge University Press, Cambridge, 2004.

- [21] M. G. Mürmann. A semi-Markovian model for the Brownian motion. In *Séminaire de Probabilités, VII (Univ. Strasbourg, année universitaire 1971–1972)*, pages 248–272. Lecture Notes in Math., Vol. 321. Springer, Berlin, 1973.
- [22] S. Y. Pilyugin. *Shadowing in dynamical systems*, volume 1706 of *Lecture Notes in Mathematics*. Springer-Verlag, Berlin, 1999.
- [23] S. Reich. Backward error analysis for numerical integrators. *SIAM J. Numer. Anal.*, 36(5):1549–1570 (electronic), 1999.
- [24] F. Reif. *Fundamentals of Statistical and Thermal Physics*. McGraw-Hill, New York, 1965.
- [25] H. L. Royden. *Real analysis*. Macmillan Publishing Company, New York, second edition, 1968.
- [26] J. G. Sinai. Gibbs measures in ergodic theory. *Uspehi Mat. Nauk*, 27(4(166)):21–64, 1972.
- [27] R. D. Skeel and P. F. Tupper, editors. *Mathematical Issues in Molecular Dynamics*. Banff International Research Station Reports, 2005.
- [28] F. H. Stillinger and T. A. Weber. Dynamics of structural transitions in liquids. *Physical Review A*, 28(4):2408+, October 1983.
- [29] V. Strassen. The existence of probability measures with given marginals. *Ann. Math. Statist.*, 36:423–439, 1965.
- [30] P. F. Tupper. A test problem for molecular dynamics integrators. *IMA J. Numer. Anal.*, 25(2):286–309, 2005.