Computational Representation of Linguistic Structures using Domain-Specific Languages

Fabian Steeg¹, Christoph Benden² & Paul O. Samuelsdorff³

¹ Computer Science for the Humanities, University of Cologne
 ² German Institute of Medical Documentation and Information, Cologne
 ³ General Linguistics, University of Cologne

October 30, 2018

Abstract. We describe a modular system for generating sentences from formal definitions of underlying linguistic structures using domain-specific languages. The system uses Java in general, Prolog for lexical entries and custom domain-specific languages based on Functional Grammar and Functional Discourse Grammar notation, implemented using the ANTLR parser generator. We show how linguistic and technological parts can be brought together in a natural language processing system and how domain-specific languages can be used as a tool for consistent formal notation in linguistic description.

1 Motivation and Overview

This paper describes a system for generating sentences using domain-specific languages (DSL; see section 3) for the formal representation of underlying linguistic structures and lexical entries.⁴ The DSL implemented for underlying structures is based on representations in Functional Grammar (FG; Dik 1997). The grammar module and the lexicon are based on a revised and extended version of the implementation described in Samuelsdorff (1989). To evaluate the flexibility of our approach, we also implemented domainspecific languages for formal representations in Functional Discourse Grammer (FDG), which as FG explicitly demands "formal rigor" (Hengeveld and Mackenzie 2006:668). Creating a computational implementation is a valuable evaluation tool for linguistic theories in general (cf. Bakker 1994:4). By actually generating linguistic expressions from representations used in a linguistic theory, an implementation can be used to evaluate and improve representational aspects of the theory.

⁴ The described implementation and infrastructure for collaborative development are available online (http://fgram.sourceforge.net).

2 System Architecture

The system consists of individual, exchangeable modules for creating an underlying structure, processing that input and generating a linguistic expression from the input (cf. Fig. 1 for an overview of the system architecture). In the *input module* an underlying structure is created, edited and evaluated. The input is sent to the *processing module*, which communicates with the *grammar module*. When the generation is done, the user interface displays either the result of the evaluation, namely the linguistic expression generated from the input, or an error message (cf. Fig. 3 for sample output of the console-based implementation of the input module). The system architecture can be characterized as a three-tier architecture (Eckerson 1995).

Such a modular approach has two main advantages. First, modules can be exchanged; for instance the *input module* is implemented both as a desktop application and as a web-based user interface with the actual processing happening on a server (implemented using Java Server Pages on a Tomcat servlet container). Second, individual modules of our system can be combined with other natural language processing (NLP) components and so be reused in new contexts.

3 Domain-Specific Languages

The usage of languages which are tailored for a specific domain (domainspecific languages, DSL) has a long tradition in computing (e.g. for configuration files) and has been acknowledged as a best practice in recent years (cf. Hunt and Thomas 1999). Domain-specific languages are also a central aspect of a programming paradigm called language-oriented programming (cf. Ward 2003).

Our system uses Java as a general-purpose language, Prolog as a DSL for lexical entries and expression rules (see section 4.3, cf. Macks 2002 for a similar usage of Prolog), and a custom DSL for describing underlying structures, implemented using ANTLR, a tool for defining and processing domain-specific languages (Parr 2007, http://www.antlr.org/). While e.g. in the domain of banking a DSL might describe credit rules, a linguist working with a model like FDG uses a DSL for linguistic description, in particular for the formal notation of underlying linguistic structures. With ANTLR,

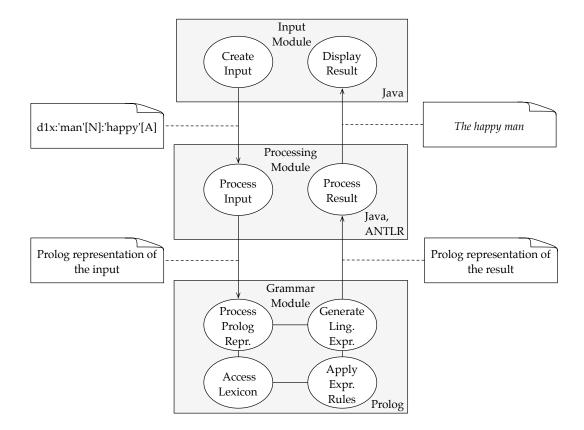


Fig. 1: System architecture

the form of the DSL is defined using a notation based on the *Extended Backus-Naur Form* (EBNF, cf. Wirth 1977, see Fig. 6 for the format used by ANTLR). From that grammar definition a Java parser that can process the DSL is automatically generated by ANTLR.

4 Linguistic Structures

4.1 Structures in Functional Grammar

The processing module's input format is a representation of the linguistic expression to be generated (cf. Fig. 2 and 3); its form is based on the representation of underlying structures given in Dik (1997). The processing module parses the input entered by the user and creates an internal object representation (cf. Fig. 4). This is then converted into the output format of the processing module, a Prolog representation of the input (cf. Fig. 5), which is used by the grammar module (cf. section 4.3). The mapping of the values used in the Prolog representation to those used in the input structure (like m to plural) is done in a Java properties file and therefore allows for configuration of the formal aspects of the input (which uses e.g. m) independently of the implementation code that generates the expression (which uses e.g. plural).

```
(Past e:
    (d1x:'man'[N]:
        (Past Pf e:'give'[V]
             (d1x:'mary'[N])Ag
             (dmx:'book'[N]:'old'[A])Go
             (x:'man'[N])RecSubj
        )
    )
    (d1x:'john'[N])O
)
```

Fig. 2: A nested underlying structure in Functional Grammar based on Dik (1997), which is parsable by the generated ANTLR v2 parser (represents John is the man who was given the old book by Mary)

Fig. 3: Sample output of the console-based implementation of the input module: a linguistic structure conforming to Functional Grammar notation is entered at the prompt (\gg), for which the linguistic expression is generated using the linguistic knowledge in the grammar module

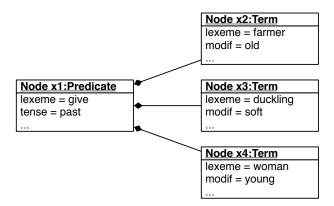


Fig. 4: Internal representation of the second structure in Fig. 3 (represents *The old farmers had given soft ducklings to the young women*): a tree of Java objects (in UML notation)

```
node(x1, 0). node(x2, 1).
                                              prop(clause, illocution, decl).
node(x3, 1). node(x4, 1).
                                              prop(clause, type, mainclause).
prop(x1, type, pred).
                                              prop(x3, type, term).
prop(x1, tense, past).
                                              prop(x3, role, goal).
prop(x1, perfect, true).
                                              prop(x3, relation, object).
prop(x1, progressive, false).
                                              prop(x3, proper, false).
prop(x1, mode, ind).
                                              prop(x3, pragmatic, null).
prop(x1, voice, active).
                                              prop(x3, num, plural).
prop(x1, subnodes, [x2, x3, x4]).
                                              prop(x3, modifs, [soft]).
prop(x1, lex, 'give').
                                              prop(x3, lex, 'duckling').
prop(x1, nav, [V]).
                                              prop(x3, nav, [N]).
prop(x1, det, def).
                                              prop(x3, det, indef).
prop(x2, type, term).
                                              prop(x4, type, term).
prop(x2, role, agent).
                                              prop(x4, role, recipient).
prop(x2, relation, subject).
                                              prop(x4, relation, restarg).
prop(x2, proper, false).
                                              prop(x4, proper, false).
prop(x2, pragmatic, null).
                                              prop(x4, pragmatic, null).
prop(x2, num, plural).
                                              prop(x4, num, plural).
prop(x2, modifs, [old]).
                                              prop(x4, modifs, [young]).
prop(x2, lex, 'farmer').
                                              prop(x4, lex, 'woman').
prop(x2, nav, [N]).
                                              prop(x4, nav, [N]).
prop(x2, det, def).
                                              prop(x4, det, def).
```

Fig. 5: Prolog representation of the second structure in Fig. 3, which is generated from the object representation in Fig. 4 and used to create the linguistic expression *The old farmers had given soft ducklings to the young women* in the grammar module (cf. section 4.3)

4.2 Structures in Functional Discourse Grammar

To evaluate the flexibility of our approach, we implemented grammars for structures on the Representational Level (RL) and the Interpersonal Level (IL) in Functional Discourse Grammar (FDG, Hengeveld and Mackenzie 2006), the successor theory of FG. Fig. 6 shows the grammar for structures on the RL, from which a parser is generated that can parse expressions like the structure in Fig. 7 into a structure as in Fig. 8.

```
grammar Representational;
```

```
content
           : '(' OPERATOR? 'p' X ( ':' head '(' 'p' X ')' )* ')' FUNCTION? ;
soaffairs : '(' OPERATOR? 'e' X ( ':' head '(' 'e' X ')' )* ')' FUNCTION? ;
property : '(' OPERATOR? 'f' X ( ':' head '(' 'f' X ')' )* ')' FUNCTION? ;
individual : '(' OPERATOR? 'x' X ( ':' head '(' 'x' X ')' )* ')' FUNCTION? ;
location : '(' OPERATOR? '1' X ( ':' head '(' '1' X ')' )* ')' FUNCTION? ;
           : '(' OPERATOR? 't' X ( ':' head '(' 't' X ')' )* ')' FUNCTION? ;
time
head
           : LEMMA? ( '['
           ( soaffairs
           | property
           | individual
           | location
           | time )* ']') ?;
FUNCTION
          : 'Ag'
           / 'Pat'
           | 'Inst' ; //etc.
OPERATOR
          : 'Past'
           | 'Pres' ; //etc.
LEMMA
           : 'a'..'z'+ ;
           : '0'...'9'+ ;
Х
```

Fig. 6: Complete ANTLR v3 grammar for structures on the Representational Level in Functional Discourse Grammar, which describe nested structures as in Fig. 7: each *head* element can take different forms (*content, soaffairs, property, individual, location, time*), which themselves contain a *head* element again

```
(p1:[
    (Past e1:[
        (f1:tek[
            (x1:im(x1))Ag
            (x2:naif(x2))Inst
        ](f1))
        (f2:kot[
            (x1:im(x1))Ag
            (x3:mi(x3))Pat
        ](f2))
    ](e1))
](p1))
```

Fig. 7: Underlying structure of a serial verb construction in Jamaican Creole (for *im tek naif kot mi*, 'He cut me with a knife', Patrick 2004:290) on the Representational Level in Functional Discourse Grammar, which is parsable by the parser generated from the rules in Fig. 6. This representation is based on our analysis of the serial verb construction as a single event, which can be backed by native speaker intuition and semantic analysis (Durie 1997:291); an analysis of a serial verb construction with two events as given in Example 2 of van Staden (2006) can also be represented using the domain-specific language, while variations in the formal structure would be recognized as invalid

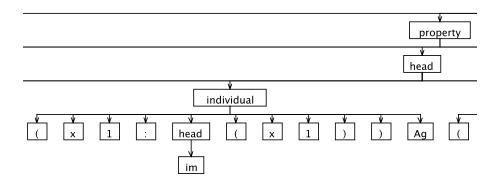


Fig. 8: Part of the parse tree the parser generated from the rules in Fig. 6 produces for the structure in Fig. 7

An ANTLR grammar definition like this provides a validator for the formal structure of RL representations and can be used with a tool like ANTLRWorks (http://www.antlr.org/works/) to analyse these representations. Having an internal representation of the input (cf. Fig. 8), alternative processing to the creation of the corresponding linguistic expression (as have described for FG structures in section 4.1) is feasible, like output of typeset representations of underlying structures in different formats. This would allow the representation used for publication (e.g. with subscript index numbers, with or without indentation, etc.) to be created from the formal, validated representation.

4.3 Lexical Entries

In the grammar module the Prolog representation of the input generated by the processing module (cf. Fig. 5) is used to generate a linguistic expression. Prolog offers convenient notation and processing mechanisms, e.g. lexical entries can be stored directly as Prolog facts (cf. Fig. 9). Prolog also has a particular strong standing as an implementation language for FG (e.g. Connolly 1986; Samuelsdorff 1989; Dik 1992). By restricting the usage of Prolog to the grammar module and combining⁵ it with other languages, instead of using it as a general-purpose programming language for the entire program, we use Prolog as a DSL in one of its original domains.

The expression rules and the lexicon are based on a revised and extended version of the implementation described in Samuelsdorff (1989). To make the implementation work as a module in the described system, the user dialog of the original version (in which the underlying structure is built step by step) was replaced by the formal representation that is created in the *input module* and converted into a Prolog representation by the *processing module* (cf. section 4.1). This resembles the shift to a top-down organization (Hengeveld and Mackenzie 2006:668) in FDG, where the conceptualization is the first step, not the selection of lexical elements, as it was in FG and in the implementation described in Samuelsdorff (1989).

⁵ For calling Prolog from Java we use Interprolog (http://www.declarativa.com/ interprolog/). The Prolog implementation we use is SWI-Prolog (http://www.swi-prolog. org/).

```
verb(
                                                  verb(
   believe,
                                                      give,
   state,
                                                      action,
   [regular, regular],
                                                      [gave, given],
   Г
                                                      Г
        [experiencer, human, X1],
                                                          [agent, animate, X1],
        [goal, proposition, X2]
                                                          [goal, any, X2],
                                                          [recipient, animate, X3]
   ],
                                                      ],
   Sat
                                                      Sat
).
                                                 ).
```

Fig. 9: Transitive and ditransitive verbs as Prolog facts in the lexicon

5 Conclusion

We described a modular implementation of a language generation system, representing underlying structures and lexical entries using domain-specific languages (DSL). The system makes use of an input format based on Dik (1997) and consists of modules implemented in Java, Prolog and ANTLR⁶. As a first result, this shows that a DSL can be used as a very flexible linguistic expert front-end to a knowledge base in a different language (as we have shown in section 4.1 for underlying clause structures based on Functional Grammar that use a Prolog knowledge base). We believe this is a promising way how domain-specific linguistic knowledge can be applied in a natural language processing system.

As all structures in FG and FDG, as well as the lexical entries (which are Prolog facts in our system) have a common tree structure, a unified implementation using ANTLR to define and process all these structures in the same manner as implemented and described for RL representations is feasible. So as a second result, this shows that the concept of a DSL is flexible enough to be applied for newer developments in linguistic theory (as we have shown for structures on the Representational Level in Functional Discourse Grammar in section 4.2) as well as for extensions of these (as we have shown for structures describing lexical entries in section 4.3). Therefore domainspecific languages can be used as a tool for consistent formal notation in linguistic description. In our view this encourages the implementation of a

⁶ ANTLR allows further processing in different target languages including Java, C, C++, C#, Objective-C, Python and Ruby.

full set of grammars for all the structures a linguist creates in linguistic description, which could be the core of software tools that would allow a linguist to create linguistic representations like a programmer writes code, a mathematician writes formulas or a musician writes notes: as something that can actually be validated and even executed in a reproducible manner.

References

- Bakker, D. (1994). Formal and Computational Aspects of Functional Grammar and Language Typology. PhD thesis, Universiteit van Amsterdam. 1
- Connolly, J. H. (1986). Testing functional grammar placement rules using prolog. International Journal of Man-Machine Studies, 24(6):623–632. 9
- Dik, S. C. (1992). Functional Grammar in Prolog: an Integrated Implementation for English, French and Dutch. Mouton de Gruyter, Berlin, New York. 9
- Dik, S. C. (1997). The Theory of Functional Grammar. Part 1: The Structure of the Clause (edited by Kees Hengeveld). Mouton de Gruyter, Berlin, second edition. 1, 4, 10
- Durie, M. (1997). Grammatical structures in verb serialization. In Alsina, A., Bresnan, J., and Sells, P., editors, *Complex Predicates*. Center for the Study of Language and Information, Stanford, CA, USA. 8
- Eckerson, W. W. (1995). Three tier client/server architecture: Achieving scalability, performance, and efficiency in client server applications. *Open Information Systems*, 10(1). 2
- Hengeveld, K. and Mackenzie, L. J. (2006). Functional discourse grammar. In Brown, K., editor, *Encyclopedia of Language and Linguistics*, pages 668–676. Elsevier, Oxford, second edition. 1, 7, 9
- Hunt, A. and Thomas, D. (1999). The Pragmatic Programmer: From Journeyman to Master. Addison-Wesley Professional. 2
- Macks, A. (2002). Parsing akkadian verbs with prolog. In Proceedings of the ACL-02 workshop on Computational approaches to semitic languages, pages 1–6. 2
- Parr, T. (2007). The Definitive ANTLR Reference: Building Domain-Specific Languages. The Pragmatic Bookshelf, Raleigh. 2

- Patrick, P. (2004). Jamaican creole: Morphology and syntax. In Kortmann, B., Schneider, E. W., Upton, C., Mesthrie, R., and Burridge, K., editors, A Handbook of Varieties of English. Vol 2: Morphology and Syntax, Topics in English Linguistics, pages 407–438. Mouton de Gruyter, Berlin & New York. 8
- Samuelsdorff, P. O. (1989). Simulation of a functional grammar in prolog. In Connolly, J. H. and Dik, S. C., editors, *Functional Grammar and the Computer*, pages 29–44. De Gruyter. 1, 9

van Staden, M. (2006). Papuan narratives in functional discourse grammar. Poster presented at the Eleventh Biennial Symposium: Intertheoretical Approaches to Complex Verb Constructions. Houston: Rice University. 8

- Ward, M. (2003). Language oriented programming. Science Labs Durham. 2
- Wirth, N. (1977). What can we do about the unnecessary diversity of notation for syntactic definitions? Commun. ACM, 20(11):822–823. 4