# Weak magnetic fields in Ap/Bp stars\*,\*\*

# Evidence for a dipole field lower limit and a tentative interpretation of the magnetic dichotomy

M. Aurière<sup>1</sup>, G.A. Wade<sup>2</sup>, J. Silvester<sup>2,3</sup>, F. Lignières<sup>1</sup>, S. Bagnulo<sup>4</sup>, K. Bale<sup>2</sup>, B. Dintrans<sup>1</sup>, J.F. Donati<sup>1</sup>, C.P. Folsom<sup>2</sup>,
M. Gruberbauer<sup>5</sup>, A. Hui Bon Hoa<sup>1</sup>, S. Jeffers<sup>6</sup>, N. Johnson<sup>2</sup>, J.D. Landstreet<sup>7</sup>, A. Lèbre<sup>8</sup>, T. Lueftinger<sup>5</sup>, S. Marsden<sup>9</sup>,
D. Mouillet<sup>1</sup>, S. Naseri<sup>1</sup>, F. Paletou<sup>1</sup>, P. Petit<sup>1</sup>, J. Power<sup>2</sup>, F. Rincon<sup>1</sup>, S. Strasser<sup>10</sup>, N. Toqué<sup>11</sup>

- <sup>1</sup> Laboratoire d'Astrophysique de Toulouse- Tarbes, Université Paul Sabatier, CNRS, Observatoire Midi-Pyrénées, 57 Avenue d'Azereix, 65008 Tarbes, France
- <sup>2</sup> Department of Physics, Royal Military College of Canada, PO Box 17000, Station 'Forces', Kingston, Ontario, Canada K7K 4B4
- <sup>3</sup> Department of Physics, Queen's University, Kingston, Ontario, Canada
- <sup>4</sup> Armagh Observatory, College Hill, Armagh BT61 9DG, Northern Ireland
- <sup>5</sup> Institut für Astronomy, University of Vienna, Türkenschanzstrasse 17, A-1180 Wien, Austria
- <sup>6</sup> Sterrekundig Instituut Utrecht, Universiteit Utrecht, PO Box 80000, 3508 TA Utrecht, The Netherlands
- <sup>7</sup> Department of Physics & Astronomy, The University of Western Ontario, London, Ontario, Canada, N6A 3K7
- <sup>8</sup> GRAAL, Université Montpellier II, CNRS, 62 Place Eugène Bataillon, 34095 Montpellier, France
- <sup>9</sup> Anglo-Australian Observatory, PO Box 296, Epping, NSW 1710, Australia
- <sup>10</sup> Department of Astronomy, University of Minnesota, 116 Church Street, S.E., Minnepolis 55455, USA
- <sup>11</sup> Department of Physics and Astronomy, Saint Mary's University, 923 Robie Street, Halifax, Nova Scotia, B3H3C3, Canada

Received September 15, 1996; accepted March 16, 1997

#### ABSTRACT

*Aims.* We have investigated a sample of 28 well-known spectroscopically-identified magnetic Ap/Bp stars, with weak, poorlydetermined or previously undetected magnetic fields. The aim of this study is to explore the weak part of the magnetic field distribution of Ap/Bp stars.

Methods. Using the MuSiCoS and NARVAL spectropolarimeters at Télescope Bernard Lyot (Observatoire du Pic du Midi, France) and the cross-correlation technique Least Squares Deconvolution (LSD), we have obtained 282 LSD Stokes V signatures of our 28 sample stars, in order to detect the magnetic field and to infer its longitudinal component with high precision (median  $\sigma = 40$  G). Results. For the 28 studied stars, we have obtained 27 detections of Stokes V Zeeman signatures from the MuSiCoS observations. Detection of the Stokes V signature of the 28<sup>th</sup> star (HD 32650) was obtained during science demonstration time of the new NARVAL spectropolarimeter at Pic du Midi. This result shows clearly that when observed with sufficient precision, all firmly classified Ap/Bp stars show detectable surface magnetic fields. Furthermore, all detected magnetic fields correspond to longitudinal fields which are significantly greater than some tens of G. To better characterise the surface magnetic field intensities and geometries of the sample, we have phased the longitudinal field measurements of each star using new and previously-published rotational periods, and modeled them to infer the dipolar field intensity and the magnetic obliquity. The distribution of derived dipole strengths for these stars exhibits a plateau at about 1 kG, falling off to larger and smaller field strengths. Remarkably, in this sample of stars selected for their presumably weak magnetic fields, we find only 2 stars for which the derived dipole strength is weaker than 300 G. We interpret this "magnetic threshold" as a critical value necessary for the stability of large-scale magnetic fields, and develop a simple quantitative model that is able to approximately reproduce the observed threshold characteristics. This scenario leads to a natural explanation of the small fraction of intermediate-mass magnetic stars. It may also explain the near-absence of magnetic fields in more massive B and O-type stars.

Key words. stars: chemically peculiar - stars: magnetic field

# 1. Introduction

Send offprint requests to: M. Aurière, michel.auriere@ast.obs-mip.fr

The magnetic chemically peculiar Ap/Bp stars are the nondegenerate stars for which the strongest magnetic fields have been measured (Landstreet 1992). Although the fields are thought to be fossil remnants of flux swept up during star formation or produced via dynamo action on the pre-main sequence, their origin is not understood in any real detail (e.g. Moss 2001). Furthermore, the role of the magnetic field in the diffusion processes which are responsible for their chemical peculiarity has been studied in only a schematic fashion.

<sup>\*</sup> Based on data obtained using the Télescope Bernard Lyot at Observatoire du Pic du Midi, CNRS and Université Paul Sabatier, France.

<sup>\*\*</sup> Fig. 7 to Fig. 32 are only available online. Table 3 is only available in electronic form at the CDS via anonymous ftp to cdsarc.u-strasbg.fr (130.79.128.5) or via http://cdsweb.u-strasbg.fr/cgi-bin/qcat?J/A+A/

Although more than one thousand main sequence A-type stars have been catalogued as magnetic Ap/Bp stars (Renson et al. 1991) following the scheme of Preston (1974), direct measurements of the magnetic field have been obtained for only a few hundred of them (Romanyuk 2000, Bychkov et al. 2003). Examination of the published measurements shows that the majority of the reported values are rather large. For example, 55% of the 210 stars of the catalogue of Romanyuk (2000) with published magnetic field measurements have a maximum unsigned line-of-sight (longitudinal) magnetic field  $B_{\ell}$  larger than 1 kG. On the other hand, according to Bohlender & Landstreet (1990), the median root-mean-square (rms) longitudinal magnetic field of Ap stars (based on a small magnitude-limited sample observed by Borra & Landstreet 1980) is only about 300 G (the largest rms field they report is only 710 G). This implies that most Ap stars have relatively weak ( $\leq 1 \text{ kG}$ ) magnetic fields, and that the available observations are strongly biased toward stars with the strongest and most easily-measured fields. One consequence of this bias is that the weak-field part of the magnetic field distribution of Ap stars is poorly studied. It is not known if it increases monotonically toward arbitrarily small field strength, or if it is truncated at a minimum magnetic field strength (as proposed by Glagolevskij & Chountonov 2002).

In order to improve our knowledge of the weak-field part of the magnetic field distribution of Ap stars, we have undertaken a study of a sample of 28 well-known spectroscopically-identified Ap/Bp stars, with very weak, poorly-determined or previouslyundetected magnetic fields. We describe our survey in Sect. 2 and report our observational and modeling results in Sect. 3 and Sect. 4. We discuss the implications of our results, suggesting one possible interpretation involving the stability of large scale magnetic fields, in Sect. 5 and give our conclusions in Sect. 6.

# 2. The weak-field Ap stars survey

#### 2.1. The selected sample

Our sample is composed of spectroscopically-identified Ap/Bp stars belonging to the HD catalogue. Twelve stars were selected based on the observations of Borra & Landstreet (1980) and Bohlender et al. (1993), identifying stars for which no significant detection of the magnetic field was obtained. Thirteen additional targets are stars for which only old photographic measurements of the magnetic field were available, typically by Babcock (1958), and for which measurements have poor precision and do not provide a significant detection of the magnetic field; these stars were generally selected using the catalogues of Romanyuk (2000) or Bychkov et al. (2003). Finally, 3 stars of our sample were selected which had not been observed for magnetic field before this work. The observational properties of the 28 stars are presented in Table 1. Section 3.2 gives more details on each star and on the obtained results.

Because all of these stars are relatively bright, most have been known for decades and have been well studied. All appear in the Hipparcos catalogue (Perryman et al., 1997), and all but 6 have  $\sigma_{\pi}/\pi < 0.2$ . The majority have photometrically-determined rotational periods and published values of  $v \sin i$ . Many have been studied using high-resolution spectroscopy and Doppler Imaging. Therefore the classification of this sample as *bona fide* Ap/Bp stars is generally quite firm. As a consequence of this careful selection (and as will be described later in the paper), *no* non-Ap/Bp star has been mistakenly included in the sample.

#### 2.2. Observations and reduction

Stokes V and Stokes I spectra of the 28 sample stars were obtained during 10 observing runs, from July 2001 to June 2006. We used the MuSiCoS spectropolarimeter attached the Bernard Lyot telescope (TBL) at Observatoire du Pic du Midi. The MuSiCoS spectropolarimeter is composed of a cross-dispersed echelle spectrograph (Baudrand & Böhm 1992) and a dedicated polarimeter module (Donati et al. 1999). The spectrograph is a table-top instrument, fed by a double optical fibre directly from the Cassegrain-mounted polarimeter. In one single exposure, this apparatus allows the acquisition of a stellar spectrum in a given polarisation (Stokes V in this case) throughout the spectral range 450 to 660 nm with a resolving power of about 35000. Spectra in both orthogonal polarisations are recorded simultaneously by the CCD detector. A complete Stokes V exposure consists of a sequence of four subexposures, between which the quarter-wave plate is rotated by 90°. This has the effect of exchanging the beams in the whole instrument, and in particular switching the positions of the two orthogonally polarised spectra on the CCD, thereby reducing spurious polarisation signatures.

The echelle polarisation spectra were reduced using the ESpRIT package (Donati et al. 1997). The observation and reduction procedures are more thoroughly described by Shorlin et al. (2002).

The correct operation of the MuSiCoS instrument, and in particular the absence of spurious magnetic field detections, is supported by other data obtained during these same observing runs, including studies of non-magnetic A-type stars (e.g. Shorlin et al. 2002), magnetic A, B and O-type stars (e.g., Ryabchikova et al. 2005a, Donati et al. 2001, Wade et al. 2006a) and magnetic late-type stars (e.g. Petit et al. 2005).

MuSiCoS has recently been decomissioned, and has been replaced with NARVAL (Aurière 2003), the new-generation spectropolarimeter which is a copy of the ESPaDOnS instrument in operation at the Canada-France-Hawaii Telescope (Donati 2004, 2007: in preparation). The main improvements of NARVAL in polarisation mode with respect to MuSiCoS are a spectral resolution of about 65000, spectral response between 370 nm and 1000 nm, and an overall sensitivity increased by a factor of about 30.

#### 2.3. Physical properties of the sample

For each of the sample stars, we have determined effective temperature  $T_{\text{eff}}$ , luminosity *L* and radius *R*, to allow us to identify the appropriate line mask for Least-Squares Deconvolution (Sect. 2.5) and for determination of the rotational axis inclination for the dipole magnetic field model (Sect. 2.7).

Effective temperatures of stars of our sample were derived using Geneva and Strömgren photometry (obtained from the General Catalogue of Photometric Data (GCPD); Mermilliod et al. 1997) using the calibrations of Hauck & North (1982) and Moon & Dworetsky (1985). Effective temperatures reported in Table 1 are the average of the two estimates when both were available, or the single one which could be derived when only one photometric set was available. We have assumed for  $T_{\text{eff}}$  an uncertainty of the order of 3% for propagation of uncertainties in all calculations using the effective temperature.

Luminosity was inferred using the GCPD-reported visual magnitude, the Hipparcos parallax and the bolometric correction relations of Balona (1994). Radius was then inferred directly from the luminosity and temperature via the Stefan-Boltzmann equation for a uniform spherical star.

**Table 1.** Observational properties of the weak-field Ap star sample. Columns give ID and HD number, visual magnitude, spectral classification, effective temperature, luminosity and radius (with associated  $1\sigma$  error bars), adopted LSD mask temperature, number of observations obtained and detection level (d=definite detection; m=marginal detection), maximum observed unsigned longitudinal field in G,  $1\sigma$  error in G, and peak longitudinal field detection significance  $z = |B_l^{max}| / \sigma$ .  $B_d^{min,3.3}$  is the minimum dipole field (at  $2\sigma$ ) inferred from the maximum measured longitudinal field and Eq. (7).

ID	HD	$m_V$	Spec	$T_{\rm eff}$	$\log L$	R	Mask	#	Det.	$ B_{\ell} ^{max} \pm \sigma$	z	$B_{\rm d}^{\rm min,3.3}$
			Type	(K)	$(L_{\odot})$	$(R_{\odot})$	(kK)		level	(G)		(G)
HN And	8441	6.7	A2p	$9060 \pm 300$	$1.90 \pm 0.16$	$3.6 \pm 0.9$	9	8	8d	$157 \pm 18$	8.7	399
43 Cas	10221	5.5	A0sp	$10660 \pm 350$	$2.11\pm0.09$	$3.3 \pm 0.7$	11	10	8d	$148 \pm 34$	4.3	264
ι Cas	15089	4.5	A5p	$8360 \pm 275$	$1.38\pm0.05$	$2.3 \pm 0.4$	9	12	12d	$486 \pm 23$	20.8	1452
	15144	5.8	A6Vsp	$8480 \pm 280$	$1.21\pm0.07$	$1.9 \pm 0.3$	9	6	6d	$631 \pm 15$	42.0	1983
21 Per	18296	5.0	B9p	$9360 \pm 310$	$2.08\pm0.11$	$4.2 \pm 1.0$	10	2	2d	$213 \pm 20$	10.6	571
9 Tau	22374	6.7	A2p	$8390 \pm 275$	$1.48 \pm 0.13$	$2.6 \pm 0.7$	9	2	2d	$523 \pm 24$	21.7	1568
56 Tau	27309	5.3	A0sp	$12730 \pm 420$	$2.06\pm0.08$	$2.2 \pm 0.4$	12	12	12d	$804 \pm 50$	16.1	2323
11 Ori	32549	4.7	A0sp	$10220 \pm 335$	$2.35\pm0.12$	$4.7 \pm 1.2$	11	11	1d3m	$186 \pm 39$	4.7	356
	32650	5.4	B9sp	$11920 \pm 390$	$2.11\pm0.07$	$2.7 \pm 0.5$	12	18	2m3d	$91 \pm 18$	5.0	237
	37687	7.0	B8	$9450 \pm 310$	$2.18\pm0.25$	$4.6 \pm 1.9$	10	2	2d	$766 \pm 119$	6.4	1742
137 Tau	39317	5.5	B9spe	$10130 \pm 330$	$2.19\pm0.14$	$4.0 \pm 1.1$	11	8	3d1m	$216 \pm 59$	3.6	323
	40711	8.5	A0	$8070 \pm 265$	$1.94 \pm 0.61$	$4.8 \pm 5.3$	9	3	1d1m	$528 \pm 38$	13.8	1492
	43819	6.2	B9IIIsp	$10880 \pm 355$	$2.15\pm0.20$	$3.3 \pm 1.2$	11	8	8d	$628 \pm 25$	25.1	1907
15 Cnc	68351	5.6	B9sp	$10290 \pm 340$	$2.65\pm0.21$	$6.6 \pm 2.4$	10	16	1d4m	$325 \pm 47$	6.9	762
3 Hya	72968	5.7	A1spe	$9840 \pm 320$	$1.55\pm0.08$	$2.0 \pm 0.4$	10	13	13d	$427 \pm 16$	27.4	1304
45 Leo	90569	6.0	A0sp	$10250 \pm 335$	$1.78\pm0.10$	$2.5 \pm 0.5$	11	10	10d	$541 \pm 23$	23.5	1634
	94427	7.3	A5	$7250 \pm 240$	$1.05 \pm 0.11$	$2.1 \pm 0.5$	8	8	8d	$356 \pm 41$	8.6	904
EP Uma	96707	6.0	F0sp	$7780 \pm 255$	$1.54\pm0.08$	$3.2 \pm 0.6$	8	21	7d7m	$69 \pm 33$	2.3	128
65 Uma	103498	6.9	A1spe	$9220 \pm 300$	$2.06\pm0.20$	$4.2 \pm 1.5$	9	14	12d1m	$169 \pm 19$	8.9	432
21 Com	108945	5.4	A2pvar	$8870 \pm 290$	$1.72 \pm 0.09$	$3.1 \pm 0.6$	9	13	12d1m	$234 \pm 54$	4.3	416
$\omega$ Her	148112	4.6	B9p	$9330 \pm 305$	$1.86\pm0.08$	$3.2 \pm 0.6$	10	12	11d	$204 \pm 21$	9.7	535
45 Her	151525	5.2	B9p	$9380 \pm 310$	$2.18\pm0.13$	$4.7 \pm 1.2$	11	14	2d3m	$146 \pm 38$	3.8	231
	171586	6.4	A2pvar	$8760 \pm 290$	$1.37\pm0.10$	$2.1 \pm 0.5$	10	5	5d	$375 \pm 56$	6.6	868
	171782	7.8	A0p	$9660 \pm 315$	$1.76\pm0.30$	$2.7 \pm 1.3$	10	6	2d1m	$333 \pm 78$	4.2	584
19 Lyr	179527	5.9	B9sp	$10370 \pm 340$	$2.63 \pm 0.16$	$6.4 \pm 1.9$	11	11	8d2m	$156 \pm 46$	3.4	211
4 Cyg	183056	5.1	B9sp	$11710 \pm 385$	$2.69 \pm 0.11$	$5.3 \pm 1.2$	12	13	13d	$290 \pm 42$	6.9	680
	204411	5.3	A6pe	$8750 \pm 290$	$1.97\pm0.07$	$4.2 \pm 0.8$	9	12	12d	$88 \pm 14$	6.0	198
к Psc	220825	4.9	AÕp	$9450 \pm 310$	$1.40\pm0.05$	$1.9 \pm 0.3$	10	12	12d	$312 \pm 25$	12.8	865

The inferred values of  $T_{\text{eff}}$ ,  $\log L/L_{\odot}$  and  $R/R_{\odot}$  are reported in Table 1. For the 20 stars which we have in common with the study of Kochukhov & Bagnulo (2006), these values are all in good agreement. As pointed out by Landstreet et al. (2007), the assumed uncertainties of Kochukhov & Bagnulo (2006), which are comparable to our own, are probably somewhat underestimated. However, as our fundamental parameters are not to be used for detailed evolutionary studies, we consider them to be sufficient for this study.

# 2.4. Least-Squares Deconvolution and magnetic field detection

The primary aim of our study is to detect line circular polarisation (a "Stokes V Zeeman signature") which is characteristic of the longitudinal Zeeman effect produced by the presence of a magnetic field in the stellar photosphere. For this we used the Least-Squares Deconvolution (LSD) procedure, first used by Donati et al. (1997) to study the magnetic fields of active latetype stars and by Wade et al. (2000 a,b) for Ap stars. This method enables the "averaging" of several hundred (and possibly several thousand in some stars) lines and thus to obtain Stokes I and Stokes V profiles with greatly improved S/N.

LSD provides a single quantitative criterion for the detection of Stokes V Zeeman signatures: we perform a statistical test in which the reduced  $\chi^2$  statistic is computed for the Stokes V profile, both inside and outside the spectral line (Donati et al. 1997). The statistics are then converted into detection probabilities, which are assessed to determine if we have a definite detection (dd, false alarm probability smaller than  $10^{-5}$ ), a marginal detection (md, false alarm probability greater than  $10^{-5}$  and smaller than  $10^{-3}$ ), or no detection at all (nd). A diagnostic null spectrum (called N in the following) is also obtained using the same subexposures obtained for Stokes V, but by pair processing those corresponding to identical azimuths of the quarter-wave plate. By checking that a signal is detected only in V and not in N, and that any detected signature is located within the line profile velocity interval, we can distinguish between real magnetic signatures and (infrequent) spurious signatures. In addition, using the full resolved Stokes V profile enables the detection of the magnetic field, even if the integrated line-of-sight component is very weak, or even null.

#### 2.5. LSD masks

LSD is a cross-correlation method which requires comparison of our observed spectra with synthetic line masks (Donati et al. 1997, Shorlin et al. 2002). To obtain the most realistic masks, we used spectral line lists from the Vienna Atomic Line Database (VALD; Piskunov et al 1995; Ryabchikova et al. 1997; Kupka et al. 1999). To take into account the chemical peculiarities of Ap/Bp stars, we employed an abundance table in which the abundance of metals (Al, Si, S, Ti, V, Mn, Fe, Co, Ni, Zn, Sr, Y, Zr, Ba, La, Ce, Pr, Nd, Eu, Gd, Dy) is 10x solar, except for Cr which was increased to 100x solar (e.g. Shorlin et al. 2002). Masks were then compiled for effective temperature ranging from 7000-13000 K, with  $\log g = 4.0$ , a microturbulence of 2 km/s, and including all metal lines with a central depth greater than 10% of the continuum. We also compiled a series of masks assuming solar abundances. We have found in other studies that the magnetic field measurements are not very sensitive to the mask temperature within a couple of thousand K (Wade et al., in preparation). We therefore computed masks spaced every 1000 K.

Least-Squares Deconvolution was performed for several temperatures and in some cases the most significant magnetic field detection was obtained for a temperature somewhat hotter than that given by the photometric data. This occured several times for the hottest sample stars - this can be seen in Table 1. In the case of the cool Ap star EP UMa, a solar abundance mask gave a better result (better detection of magnetic field and smaller error bars on  $B_{\ell}$ ) than Ap abundances as described above. These discrepancies probably result from differences between the true chemical peculiarities of individual stars and those assumed in the line masks. For the discrepant hot stars, we computed the longitudinal magnetic field for a mask temperature between that corresponding to the best detection and the derived effective temperature. For EP UMa, we used solar abundance masks in our analysis. The number of lines used in the LSD ranged from 1500 to 3000, and is anticorrelated with the temperature.

#### 2.6. Longitudinal magnetic field

The longitudinal magnetic field was inferred from each of the Stokes *I* and *V* profile sets, using the first-order moment method. According to this method, the longitudinal field  $B_{\ell}$  (in G) is calculated from the Stokes *I* and *V* profiles in velocity units as:

$$B_{\ell} = -2.14 \times 10^{11} \frac{\int v V(v) dv}{\lambda g c \int [I_c - I(v)] dv},\tag{1}$$

(Rees & Semel 1979; Donati et al. 1997; Wade et al. 2000b) where  $\lambda$ , in nm, is the mean wavelength of the LSD profile, *c* is the velocity of light (in the same units as *v*), and *g* is the mean value of the Landé factors of all lines used to construct the LSD profile. Integration ranges used for evaluation of Eq. (1) were computed automatically, beginning and ending 15 km/s before/after the location in the line wings at which the residual flux was equal to 85% of the continuum flux. The accuracy of this technique for determining high-precision longitudinal field measurements has been clearly demonstrated by Wade et al. (2000b), Donati et al. (2001) and Shorlin et al. (2002).

The resultant longitudinal magnetic field measurements, which are reported in Table 3, are remarkably precise (this Table is only available on line). The 282 measurements, with a median  $1\sigma$  uncertainty of 40 G, represent the largest compilation of high-precision stellar magnetic field measurements ever published.

# 2.7. Modeling the longitudinal field variation

To characterise the dipole components of the magnetic fields of our sample stars, we use the oblique rotator model (ORM, Stibbs 1950) as formulated by Preston (1967). This model provides a good first approximation of the large scale magnetic field of Ap stars (e.g. Landstreet 1988). Because of the weakness of the longitudinal magnetic field observed for the stars of our sample, we do not expect to be able to detect departures from a global dipolar configuration.

To begin, we added to our high-precision data set additional good-quality published magnetic field measurements collected by Bychkov et al. (2003). Details of these collected measurements were kindly provided by Dr. Victor Bychkov. Then, we searched the literature for rotational periods for each of our sample stars. For many stars, published rotational periods were available which provided an acceptable folded phase variation  $B_{\ell}(\phi)$ of the magnetic measurements. However, for some stars, the published rotational period or periods did not provide an acceptable folded magnetic field variation, and for others, no published period was available. For these latter stars, we used a modified Lomb-Scargle technique to attempt to infer the rotational period, both directly from the longitudinal field measurements, as well as from the variations of the LSD Stokes I and V profiles. The period searches of LSD profiles were performed by treating each pixel in the Stokes I and V profiles as an independent timeseries (similar to the technique described by Adelman et al., 2002). Individual periodograms were subsequently weighted according to their amplitude of variation and averaged to characterise variability of the whole LSD profile. Acceptable periods were identified by establishing the 99% confidence threshold, and candidate periods were evaluated by phasing the LSD profiles and longitudinal field measurements.

Results of the period searches for individual stars are provided in their appropriate subsections in Sect. 3. Ultimately, acceptable rotational periods were obtained for 24 stars, and these periods are reported in Table 2.

We also searched the literature for published values of the projected rotational velocity ( $v \sin i$ ) of each star, which we compared to the value measured from the LSD Stokes *I* profile by fitting rotationally-broadened synthetic profiles. Sometimes significant discrepancies were found between our values of  $v \sin i$  and those reported in the literature. These discrepacies are discussed in Sect. 3, and the adopted rotational velocities (generally those obtained from the LSD profiles) are shown in Table 2.

Each phased longitudinal field variation  $B_{\ell}(\phi)$  was then fit using a 1<sup>st</sup> order sine function:

$$B_{\ell}(\phi) = B_0 + B_1 \sin 2\pi (\phi + \phi_0). \tag{2}$$

The phased and fit longitudinal field variations are shown in Fig. 1. The reduced  $\chi^2$  of this fit  $(\chi_2^2)$ , along with those of linear fits through  $B_\ell = 0$  (the "null field" model,  $\chi_0^2$ ) and through the weighted mean of the measurements (the "constant field" model,  $\chi_1^2$ ), of each star, are reported in Table 2.  $\chi_{\lim}^2$ , the  $2\sigma$  upper limit for admissible models, computed according to Press et al. (1992), is reported in Table 2 as well . A comparison of these reduced  $\chi^2$  values with each other allows us to evaluate the significance of the detection of the longitudinal magnetic field and its variability. Although variability of the longitudinal field cannot be established for a few stars ( $\chi_1^2 < \chi_{\lim}^2$ ), the only star for which the longitudinal field is not detected with more than  $2\sigma$  confidence is HD 96707 (for which  $\chi_0^2 < \chi_{\lim}^2$ ).

For a tilted, centred magnetic dipole, the surface polar field strength  $B_d$  is derived from the variation of the longitudinal magnetic field  $B_\ell$  with rotational phase  $\phi$  using Preston's (1967) well-known relation:

$$B_d = B_\ell^{\max} \left( \frac{15 + u}{20(3 - u)} (\cos\beta\cos i + \sin\beta\sin i) \right)^{-1},$$
 (3)

**Table 2.** Results of the magnetic field modeling. The contents of the columns are described in sect. 2.7. The uncertainties associated with the derived dipole parameters  $i,\beta$  and  $B_d$  correspond to  $2\sigma$ .

star	Period	v sin i	$\chi^2_0$	$\chi^2_1$	$\chi^2_2$	$\chi^2_{\rm lim}$	i	β	$B_{\rm d}$	$B_{\rm d}^{\rm min}$	$B_{\rm d}^{\rm max}$
	(d)	(km/s)	0		-		(°)	(°)	(10 <sup>3</sup> G)	$(10^3 \text{ G})$	$(10^3 \text{ G})$
8441	69.2	2	13.71	6.69	1.75	3.35	$49 \pm 33$	$73^{+17}_{-61} \\ 42^{+38}_{-41} \\ 80^{+7}_{-12}$	0.683	0.415	2.931
10221	3.15459	24	5.90	1.81	1.56	2.71	$27 \pm 11$	$42^{+38}_{-41}$	0.375	0.195	1.202
15089	1.74033	48	57.83	56.37	1.83	2.14	$45 \pm 11$	$80^{+7}_{-12}$	2.031	1.560	2.999
15144	2.99787	13	1305.83	4.57	0.04	2.71	$24 \pm 8$	$9^{+6}_{-3}$	2.100	2.007	2.281
27309	1.568884	57	157.42	2.43	1.74	2.63	$53 \pm 17$	$5^{+11}_{-5}$	3.673	2.325	8.022
32549	4.6393	47	7.19	8.56	1.75	2.75	$65 \pm 27$	$77_{-74}^{+11}$	0.546	0.312	28.176
32650	2.7347	30	4.48	1.92	1.19	1.72	$37 \pm 12$	$45^{+31}_{-30}$	0.229	0.153	0.477
39317	2.6541	45	4.97	1.84	2.24	3.18	$36 \pm 12$	$\begin{array}{c} 9^{+6}_{-3} \\ 5^{+11}_{-5} \\ 77^{+11}_{-74} \\ 45^{+31}_{-30} \\ 20^{+69}_{-20} \\ 20^{+27}_{-20} \end{array}$	0.560	0.113	2.252
43819	15.02	10	135.66	59.32	3.45	4.18	$63 \pm 66$	$42_{-42}^{+\tilde{4}\tilde{7}}$	2.626	2.488	78.367
68351	4.16	33	7.85	2.17	1.38	2.00	$28 \pm 37$	$46^{+36}_{-41}$	0.649	0.437	71.486
72968	5.6525	16	360.16	4.51	1.22	2.03	$61 \pm 18$	$5^{+7}_{-4}$	2.388	1.451	6.702
90569	1.04404	13	170.38	36.08	1.93	3.07	$9 \pm 4$	$\begin{array}{c} 42^{+47}_{-42} \\ 46^{+36}_{-41} \\ 5^{+7}_{-4} \\ 81^{+5}_{-7} \end{array}$	5.157	2.946	11.284
94427	1.9625	8	37.58	46.61	2.12	3.72	$8 \pm 4$	$89^{+1}_{4}$	8.957	3.806	25.519
96707	3.515	37	0.82	0.91	0.77	1.21	$53 \pm 16$	$90_{-90}^{+0}$	0.100	0.0	0.492
103498	15.830	13	25.43	29.71	6.55	7.44	$75 \pm 68$	$90^{+0}_{-90} \\ 80^{+10}_{-11} \\ 85^{+3}_{-61}$	0.600	0.572	6.751
108945	2.01011	65	5.31	6.00	2.10	2.83	$57 \pm 18$	$85^{+3}_{-61}$	0.735	0.333	1.509
148112	3.04296	44.5	40.67	0.93	0.95	1.73	$56 \pm 16$	$85_{-61}^{+11}$ $3_{-3}^{+11}$	1.042	0.579	2.370
151525	4.1164	35	2.74	2.86	0.97	1.70	$37 \pm 19$	$78_{-43}^{+11} \\ 46_{-40}^{+40}$	0.545	0.208	1.927
171586	2.1308	37	10.86	8.27	2.59	6.60	$48 \pm 19$	$46_{-40}^{+40}$	1.422	0.716	4.413
171782	4.4674	24	6.88	1.12	1.79	3.79	$51 \pm 51$	$5^{+85}_{-5}$	1.651	0.213	22257.276
179527	7.098	33	6.57	7.70	0.30	1.30	$74 \pm 32$	$81_{-34}^{+8}$	0.522	0.409	1.233
183056	2.9919	26	25.02	28.74	1.59	2.32	$74 \pm 8$	$5^{+85}_{-5} \\ 81^{+8}_{-34} \\ 49^{+37}_{-32} \\ 81^{+7}_{-12}$	1.558	1.172	3.938
204411	4.8456	5.4	20.75	5.43	0.57	1.46	$7 \pm 5$	$81_{-12}^{+72}$	0.968	0.416	4.509
220825	1.42539	38	78.54	90.05	2.29	3.18	$35 \pm 54$	$83_{-80}^{+7}$	1.957	1.141	21.045

where  $B_{\ell}^{\max} = |B_0| + B_1$  and *u* denotes the limb darkening parameter (equal to approximately u = 0.5 for our sample). The rotational axis inclination and obliquity angles *i* and  $\beta$  are related by

$$\tan\beta = \frac{1-r}{1+r}\cot i,\tag{4}$$

where  $r = (|B_0| - B_1)/(|B_0| + B_1)$ .

We have determined the inclination *i* for each of our stars assuming rigid rotation, and computing:

$$\sin i = \frac{P_{\rm rot} v \sin i}{50.6R},\tag{5}$$

where  $P_{\text{rot}}$  is the adopted stellar rotational period in days,  $v \sin i$  is the adopted projected rotational velocity in km/s, and *R* is the computed stellar radius in solar units. The magnetic obliquity  $\beta$  was then inferred from Eq. (4) and the polar strength of the dipole  $B_d$  from Eq. (3). Uncertainties associated with all parameters (at  $2\sigma$ , including a max(2 km/s, 10%) uncertainty on  $v \sin i$ ) were propagated through the calculations of *i*,  $\beta$  and  $B_d$ . The resultant dipole magnetic field models are reported in Table 2.

An important and interesting consequence of Eq. (3), independent of all parameters except limb-darkening, is:

$$B_{\rm d} \ge \frac{20(3-u)}{15+u} B_{\ell}^{\rm max},$$
 (6)

which, for typical limb-darkening u, yields:

$$B_{\rm d} \gtrsim 3.3 B_{\ell}^{\rm max}.\tag{7}$$

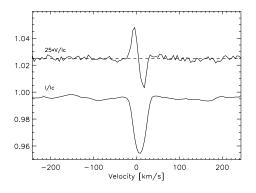
Therefore, exclusive of the model geometry, a lower limit on the surface dipole component of the magnetic field is obtained directly from the maximum measured value of the longitudinal field. The maximum measured longitudinal field is reported in column 11 of Table 1, and the inferred lower limit  $(2\sigma)$  of  $B_d$ ,  $B_d^{\min,3.3}$  is reported in column 13 of Table 1. It is clear from these data that  $B_d$  for most of our sample is larger than a few hundred G at  $2\sigma$ .

# 3. Observational results

# 3.1. Global results as compared to previous work

All of the 28 Ap stars studied were found to exhibit significant circular polarisation in their spectral lines. Table 1 gives our global result. For a majority of the sample, the detection of the magnetic field was obtained during the first observation. For some objects, obtaining a positive detection of the magnetic field required several observations, sometimes spanning several observing seasons. This was due to observations at phases in which the polarisation was especially weak, and due to low S/N ratio resulting from poor meteorological conditions. The number of observations and of Zeeman detections of each star is also indicated in Table 1.

No significant or recent detection of the magnetic field has been reported in the past for essentially all stars of our sample. Shorlin et al. (2002), using MuSiCoS and the same procedure as in this paper, did not detect the magnetic field of 3 Ap stars they observed. For two of these stars, they suggested a misclassification. We re-observed the third star, HD 148112 ( $\omega$  Her), and easily detected its field. Glagolevskij & Chountonov (2002) observed 11 weakly-magnetic Ap stars and detected no magnetic fields in any of them. More recently, Glagolevskij et al. (2005) presented 9 stars in which they detected no longitudinal fields, with  $B_{\ell}$  weaker than 100 G. Five of these stars were observed



**Fig. 2.** LSD profiles of 21 Per (HD 18296) on 01 Sep 05. From bottom to top, Stokes *I* and Stokes *V* are presented. For display purposes, the profiles are shifted vertically, and Stokes *V* profile is expanded by a factor of 25. The dashed line illustrates the zero level for the Stokes *V* profile.

during this work and the magnetic field was detected for all of them. Hubrig et al. (2006) and Kochukhov & Bagnulo (2006) reduced FORS1 observations of about 100 Ap stars, among which were about 50 stars for which they detected the magnetic field for the first time. Four stars of their sample are in common with ours: 9 Tau, 21 Com,  $\omega$  Her and 45 Her. In this study, the magnetic field is detected and measured for each of them, we give details in Sect. 3.2. on the results of the FORS1 investigations.

Our higher detection rate of magnetic field with respect to other techniques is certainly due to in part to the S/N improvement associated with the LSD method. In addition, our magnetic field detection criterion is based on measurement of significant circular polarisation within the velocity-resolved line profile (the Stokes V signature). This signature amplitude is only weakly sensitive to the global magnetic field geometry, and generally varies by only a factor of a few during the stellar rotational cycle, unlike the longitudinal field (which frequently varies by orders of magnitude, and which can vanish completely at some phases). Finally, the fact that we insist on performing multiple observations of each star is also an important factor in our superior magnetic field detection rate.

One set of LSD profiles will be shown for each of the studied stars in the online version of the paper. However, Figs. 2 and 3 illustrate the case of 21 Per (HD 18296) when the field was respectively  $213 \pm 20$  G ( $10\sigma$  longitudinal field detection) and  $-39 \pm 24$  G (insignificant longitudinal field detection). However, both of these observations correspond to highly significant detections of the Stokes V Zeeman signatures. Fig. 4 illustrates the non-detection of magnetic field in HD 32650 with MuSiCoS, and Fig. 5 shows the Zeeman detection of this same star obtained with NARVAL on 12 March 2007.

We now present our Zeeman detection and modeling results for each star of our sample.

# 3.2. Results obtained for each star

# 3.2.1. HN And (HD 8441)

HN And is a well-studied SB1 A2p star (e.g. North et al. 1998, Adelman et al. 1995) for which no clear magnetic field detection has been reported. Babcock (1958) presented measurements of a relatively weak (some hundreds of G) field, and Bychkov et al. (2003) did not present any new significant Zeeman detection. Preston (1971) and Mathys & Lanz (1992) did not succeed in

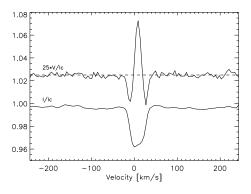
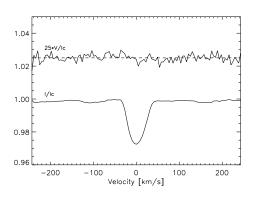
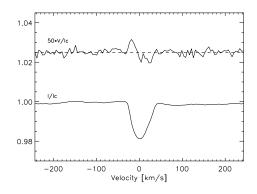


Fig. 3. LSD profiles of 21 Per on 02 sep 05 (same as Fig. 2).



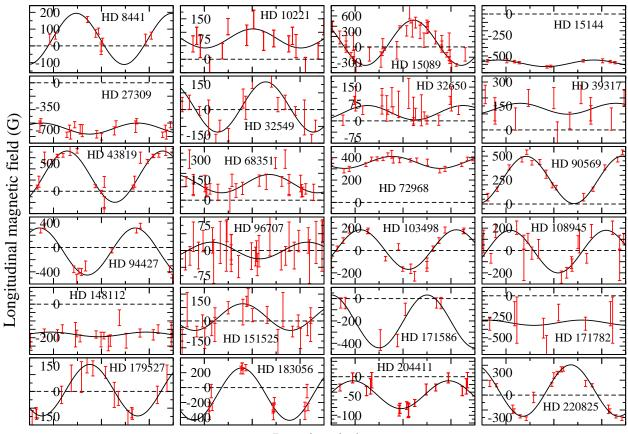
**Fig. 4.** LSD profiles (ND) of HD 32650 on 12 feb 04 observed with MuSiCoS (same as Fig. 2, no Zeeman detection).



**Fig. 5.** LSD profiles (DD) of HD 32650 on 12 Mar 07 as observed with NARVAL (same as Fig. 2 but Stokes *V* profile is expanded by a factor of 50, definite Zeeman detection).

measuring its field. We observed this star 8 times and obtained 8 definite Zeeman detections. Fig. 7 shows the LSD Stokes V and Stokes I profiles when the longitudinal magnetic field was  $B_{\ell} = 155 \pm 18$  G.

In the literature we find periods for HN And of 2.9632 days (Steinitz, 1965) based on magnetic data from Babcock (1958), 106.27 days from radial velocity measurements (Renson, 1965) later shown to be the rotation period of the binary (North et al, 1998), 69.5 days based on Stromgren (Wolff & Morrison, 1973) and Johnson (Rakosch & Fiedler, 1978) photometry, and 1.80889 days (Bychkov et al, 2005) based mostly on the same magnetic data as Steinitz (1965). Examining our periodogram near these periods, we only find a strong  $\chi^2$  minimum near 69.5



Rotational phase

**Fig. 1.** Phased longitudinal field measurements of sample stars. The vertical (longitudinal field) scale differs in each frame, and is indicated in each frame in units of G. The horizontal (phase) axis in each frame runs from -0.25 to 1.25 cycles.

days in both Stokes V and I. The LSD profiles phase in a sensible fashion at this minimum, thus we can be confident that it is the correct period. Based on our analysis we adopt  $P_{\text{rot}} = 69.2^{+0.6}_{-0.5}$  d, where the uncertainties correspond to 99% confidence.

The projected rotational velocity of HN And is very low, and is also not well known. North et al. (1998) report  $v \sin i < 2.35$  km/s. Our R = 35000 spectra do not allow us to improve upon this estimate. Using a high-resolution (R = 110,000) CFHT-Gecko spectrum of this star in our possession, we have attempted to estimate  $v \sin i$  by modeling the 6150 Å region. The best fit is obtained for  $v \sin i \approx 3$  km/s and very weak magnetic field (0 - 500 G). However, acceptable fits are also obtained for moderate fields (1-1.5 kG) and intermediate rotation (1.5-2 km/s). For calculation of the dipole field, we adopt  $v \sin i = 2$  km/s which results (at  $2\sigma$  confidence) in  $i = 49 \pm 33$ ,  $\beta = 73^{+17}_{-61}$  and  $415 \leq B_d \leq 2931$  G (with  $B_d^{\min,3,3} = 399$  G). Larger values of  $v \sin i$  result in an increased value of the inferred  $B_d$ , and assuming  $v \sin i = 1$  km s<sup>-1</sup>(which we believe is the smallest value admissible by the line profiles), the weakest admissible field remains essentially unchanged.

### 3.2.2. 43 Cas, HD 10221

43 Cas is a classical Ap star in which magnetic field has been sought for around 50 years, but neither Babcock (1958), Borra &

Landstreet (1980) nor Glagolevskij & Chountonov (2002) could detect it. Glagolevskij et al. (2005) reported a  $4\sigma$  detection. In this paper, the Stokes *V* Zeeman signal is clearly detected on 8 occasions. Fig. 8 shows the LSD Stokes *V* and Stokes *I* profiles when the longitudinal magnetic field was measured to be  $B_{\ell} = 148 \pm 34$  G. Hildebrandt (1975) found a photometric period of 3.1848 d. for 43 Cas, which was refined to 3.15459 d from Hipparcos data (van Leeuwen et al. 1997). The projected rotational velocity, measured from modeling of the strongly-variable LSD Stokes *I* profiles, is 24 km/s. We derive  $i = 27 \pm 11^{\circ}$ ,  $\beta = 42^{+38\circ}_{-41}$  and  $195 \leq B_{\rm d} \leq 1202$  G (with  $B_{\rm d}^{\rm min,3.3} = 264$  G).

#### 3.2.3. *i* Cas, HD 15089

The magnetic field of  $\iota$  Cas was not detected by Borra & Landstreet (1980), but was by Kuschnig et al. (1998). As shown in Fig. 9 and Table 3, the field is easily detected (12 definite detections), and a rather large longitudinal field is measured ( $B_{\ell} = -348 \pm 28$  G). The rotational period of this star has been recently confirmed by Hipparcos (1.74033 d), and Kuschnig et al. (1998) give  $\nu \sin i = 48$  km/s (consistent with Royer et al. 2002, and somewhat lower than the LSD profiles which give 52 km/s). We adopt  $\nu \sin i = 48$  km/s. We have included 18 additional measurements from Kuschnig et al. (1998), and obtain  $i = 45 \pm 11^{\circ}$ ,  $\beta = 80^{+7}_{-12}$  and 1560  $\leq B_{\rm d} \leq 2999$  (with  $B_{\rm d}^{\rm min,3,3} = 1452$  G).

3.2.4. HD 15144

Only rather old investigations concerning the magnetic field are published for this star. Our observations confirm the existence of a rather strong negative magnetic field at the surface of HD 15144 as already inferred by Babcock (1958) and Bonsack (1981). Fig. 10 shows the LSD Stokes profiles when the longitudinal magnetic field was measured as  $B_{\ell} = -631 \pm 15$  G.

We have employed the 2.99787 d photometric period of van Genderen (1971), and we adopt  $v \sin i = 13$  km/s from the LSD profiles. We obtain  $i = 24 \pm 8^{\circ}$ ,  $\beta = 9^{+6\circ}_{-3}$  and  $2007 \le B_{\rm d} \le 2281$  (with  $B_{\rm d}^{\rm min,3,3} = 1983$  G).

#### 3.2.5. 21 Per, HD 18296

21 Per was not detected significantly by Borra & Landstreet (1980). Its rather weak longitudinal field was measured by Glagolevskij et al. (1995). We detect it easily on two occasions, and our error bars on  $B_{\ell}$  are about 10 times smaller than those of previous measurements. Fig. 2 shows the LSD spectrum when the field was  $213 \pm 20$  G, while Fig. 3 corresponds to a cross-over phase when the longitudinal field is as small as  $-39 \pm 24$  G.

Although some photographic longitudinal field measurements are reported in the catalogue of Bychkov et al. (2003), their uncertainties appear to be seriously underestimated. Given the small number of precise magnetic field measurements of this star, we are unable to derive a dipole field model. However, from the peak value of the longitudinal field obtained here, we can infer that  $B_d > 571$  G with  $2\sigma$  confidence.

#### 3.2.6. 9 Tau, HD 22374

9 Tau appears to have been only observed for magnetic field by Babcock (1958). Our two observations provide an easy Zeeman detection. Fig. 11 shows the LSD Stokes profiles when the longitudinal magnetic field was measured to be  $B_{\ell} = 523 \pm 24$  G. Although we are unable to model the dipole field, we infer that  $B_{\rm d} > 1568$  G with  $2\sigma$  confidence.

#### 3.2.7. 56 Tau, HD 27309

Neither Borra & Landstreet (1980) nor Glagolevskij (as reported in the catalogue of Bychkov et al. 2003) could detect the field of this star. 56 Tau is generously detected in each of our 12 observations and the longitudinal field reaches  $B_{\ell} = -775 \pm 40$  G (Fig. 12).

The rotational period  $P = 1.5688840 \pm 0.00000470$  d is from North & Adelman (1995). Although Royer et al. (2002) report  $v \sin i = 44$  km/s, we find that this value seriously underestimates the width of the LSD profiles, and adopt  $v \sin i = 57$  km/s. Using these values, we derive  $i = 53 \pm 17^{\circ}$ ,  $\beta = 5^{+11}_{-5}$  and  $2325 \le B_{\rm d} \le$ 8022 G (with  $B_{\rm d}^{\min,3,3} = 2323$  G).

#### 3.2.8. 11 Ori, HD 32549

Borra & Landstreet (1980) could not detect the magnetic field of 11 Ori. We detect significant Stokes *V* signatures in 4 of our 11 observations. Our best circular polarisation detection is obtained at a crossover phase, when the longitudinal field is as weak as  $-8 \pm 26$  G (Fig. 13). Using the photometric period of 4.6394 d (van Leeuwen et al. 1997) and the LSD-measured *v* sin *i* of 47 km/s, we obtained  $i = 65 \pm 27^{\circ}$ ,  $\beta = 77^{+11\circ}_{-74}$  and  $312 \le B_d \le 28176$  G (with  $B_d^{\min,3,3} = 356$  G).

#### 3.2.9. HD 32650

This star is classified as B9pSi by Cowley & Cowley (1969) and spectrophotometry was obtained by Adelman (1997, 1980). It was found to be a large amplitude variable (up to 0.1 mag in *U*-band). We did not detect its field with MuSiCoS, although we observed it several times. However the magnetic field of HD 32650 was detected (marginally) during science demonstration observations with NARVAL, and has since been detected definitively and repeatedly with this instrument. Fig. 4 shows our MuSiCoS observation on 12 February 2004. Fig. 5 shows one definite Zeeman detection with NARVAL on 12 March 07 when  $B_{\ell} = 91 \pm 18$  G.

Using the rotational period of HD 32650 from Adelman (1997) and  $v \sin i = 30$  km/s (from the LSD profiles) we modeled the combined MuSiCoS + NARVAL longitudinal field variation, obtaining  $i = 37 \pm 12^{\circ}$ ,  $\beta = 45^{+31\circ}_{-30}$  and  $153 \le B_{\rm d} \le 477$  (with  $B_{\rm d}^{\rm min,3,3} = 237$  G). This is one of the weakest dipole intensities inferred in this study.

#### 3.2.10. HD 37687

This star is located in the direction of the Ori OB1 association. Morrel & Levato (1991) did not find it to be a member. However the Hipparcos parallax and proper motions do not appear conclusive alone, and radial velocity measurements will be necessary to conclude definitively on the membership. Magnetic splitting of the very sharp spectral lines of HD 37687 was not resolved in the investigation of Mathys & Lanz (1992). We detected easily the magnetic field of this star for the very first time (Fig. 14) from only 2 LSD profiles. We find that the longitudinal magnetic field reaches  $B_{\ell} = 766 \pm 119$  G (on 17 Feb 05). From the maximum longitudinal field measured, we infer a lower limit of  $B_d > 1742$  G with  $2\sigma$  confidence.

# 3.2.11. 137 Tau, HD 39317

The magnetic field of this star was not detected by Borra & Landstreet (1980). In this study 137 Tau was observed 8 times and its magnetic field detected 3 times, reaching a peak value  $B_{\ell} = 222 \pm 58$  G on 10 Feb 05 (Fig. 15). Using P = 2.6541 d (Renson & Manfroid 1981) and the LSD-measured  $v \sin i$  of 45 km/s, we obtain  $i = 36 \pm 12^{\circ}$ ,  $\beta = 20^{+69_{\circ}}_{-20}$  and  $113 \le B_{\rm d} \le 2252$  G (with  $B_{\rm d}^{\rm min,3,3} = 323$  G).

# 3.2.12. HD 40711

El'kin et al. (2003) observed this star and obtained a lower limit for the longitudinal magnetic field of more than several hundred G. We obtain three observations of this star, Fig. 16 shows our Stokes V and Stokes I LSD profiles on 13 Feb 04 when the longitudinal magnetic field was  $B_{\ell} = -528 \pm 38$  G. We obtain a  $2\sigma$ lower limit on the dipole intensity of  $B_{\rm d} > 1492$  G.

# 3.2.13. HD 43819

This star is well studied for photometric and abundance properties (Lopez-Garcia & Adelman 1994; Adelman & Young 2005). Adelman & Young (2005) found a period of 15.0313 days, stable over a 30 year time span, which is compatible with the Hipparcos period (van Leeuwen et al, 1997). Gollnow (1971) reported one insignificant longitudinal field measurement, and Bychkov et al. (2003) reported additional observations. Fig. 17 corresponds to a crossover phase when  $B_{\ell}$  was as weak as  $-12 \pm 29$  G.

Using the period of Adelman & Young (2005) and  $v \sin i = 10$  km/s from the LSD profiles, and including the better-quality magnetic field measurements reported by Bychkov et al. (2003), we obtain  $i = 63 \pm 66$ ,  $\beta = 42^{+47\circ}_{-42}$  and  $2626 \le B_{\rm d} \le 78367$  G (with  $B_{\rm d}^{\min,3,3} = 1907$  G).

# 3.2.14. 15 Cnc, HD 68351

This star was previously observed by Babcock (1958) and Bohlender et al. (1993), who did not obtain any significant magnetic field detection. We observed it 16 times and detected the magnetic field 5 times. Fig. 18 presents our Stokes profiles obtained on 07 Feb 03 when the longitudinal magnetic field was  $B_{\ell} = 325 \pm 45$  G.

The period is not very well known, and we adopt that of Stepień (1968; P = 4.116 d). With  $v \sin i = 33$  km/s from the LSD profiles, we obtain  $i = 28 \pm 37^{\circ}$ ,  $\beta = 46^{+36^{\circ}}_{-41}$  and  $437 \le B_{\rm d} \le 71486$  G (with  $B_{\rm d}^{\rm min,3,3} = 762$  G).

# 3.2.15. 3 Hya, HD 72968

This star has been observed by Babcock (1958) and van den Heuvel (1971) who did not obtain a significant detection of its magnetic field. We detected it easily 13 times. Fig. 19 presents our Stokes profiles when the longitudinal magnetic field was  $B_{\ell} = 390 \pm 16$  G.

Adelman (1998) reports a photometric period of 11.305 days, which according to our data appears to be twice the magnetic period. With a period of 5.6525 d and  $v \sin i = 16$  km/s, we obtain  $i = 61 \pm 18^{\circ}$ ,  $\beta = 5^{+7_{\circ}}_{-4}$  and  $1451 \le B_{\rm d} \le 6702$  G (with  $B_{\rm d}^{\rm min,3,3} = 1304$  G).

#### 3.2.16. 45 Leo, HD 90569

This star was observed by Babcock (1958) and Bonsack (1976) who detected the magnetic field. However, their measurements have poor precision. Leroy (1993) measured linear polarisation in the direction of this star, but it is likely at least partly due to interstellar polarisation. We detected the magnetic field of 45 Leo easily 10 times. Fig. 20 presents our Stokes profiles when the longitudinal magnetic field was  $B_{\ell} = 541 \pm 23$  G.

Adopting the period P = 1.04404 d of Adelman (2006) and measuring  $v \sin i = 13$  km/s, we find  $i = 9 \pm 4^{\circ}$ ,  $\beta = 81^{+5_{\circ}}_{-7}$  and 2946  $\leq B_{\rm d} \leq 11284$  G (with  $B_{\rm d}^{\rm min,3,3} = 1634$  G).

# 3.2.17. HD 94427

This star is poorly studied, but we detected its magnetic field clearly on 8 occasions. Fig. 21 presents our Stokes profiles when the longitudinal magnetic field was  $B_{\ell} = 356 \pm 41$  G.

We have determined the rotational period of 1.9625 d from the LSD profile variations. With  $v \sin i = 8$  km/s, we obtain  $i = 8 \pm 4^\circ$ ,  $\beta = 89^{+1\circ}_{-4}$  and  $3806 \le B_d \le 25519$  G (with  $B_d^{\min,3,3} = 904$  G).

# 3.2.18. EP UMa, HD 96707

Several studies of EP UMa measured a rather large magnetic field: van den Heuvel (1971), Bychkov et al. (1997), Leone & Catanzaro (2001). This star was observed previously with

MuSiCoS by Johnson (2004), who obtained 5 detections of Stokes V signatures from 7 observations, but with a longitudinal field never larger than  $119 \pm 58$  G. From the total of 21 LSD Stokes V profiles of EP UMa (the 7 observations of Johnson (1994) plus an additional 14 observations), we have obtained 7 definite Zeeman detections, 7 marginal detections and 7 nondetections, as defined in section 2.2. We confirm the result of Johnson (2004) - the magnetic field of EP UMa is very weak, and the longitudinal component is never larger than about 100 G.

Fig. 22 presents our LSD profiles of EP UMa when the longitudinal magnetic field was  $B_{\ell} = 59 \pm 33$  G. The period of rotation of EP UMa has been subject of debate, with the main uncertainty being whether to choose the 3.516 d photometric period of Adelman et al (1999), or the magnetic period of twice this value (7.0286 d) reported by Leone & Catanzaro (2001). Using our Stokes profiles, we find independently a magnetic period of  $P = 3.515^{+0.009}_{-0.026}$ , consistent with the photometric period. Adopting therefore the photometric period and  $v \sin i = 37$  km/s, we obtain  $i = 53 \pm 16^{\circ}$ ,  $\beta = 90^{+0}_{-90}^{\circ}$ , and  $0 \le B_d \le 492$  G (with  $B_d^{\min,3,3} = 128$  G). EP UMa exhibits one of the weakest dipole fields of any star in the sample, and it is the only star in our sample for which the longitudinal field is not significantly detected (although the presence of a field is confirmed via the Stokes V profiles).

#### 3.2.19. 65 UMa, HD 103498

This star is part of a double system. Its magnetic field has been reported by Bychkov et al. (2003), who indicate that it reaches an extreme value of about -800 G. We observed this star 14 times and detected its magnetic field 13 times. We find that the maximum unsigned longitudinal field is never larger than about 200 G. Fig. 23 presents our LSD profiles when the longitudinal magnetic field was  $B_{\ell} = -166 \pm 20$  G. Using the LSD Stokes *I* and *V* profiles, we have determined a rotational period of 15.830 d and *v* sin *i* = 13 km/s. The magnetic field geometry is described by  $i = 75 \pm 68^{\circ}$ ,  $\beta = 80^{+10^{\circ}}_{-11}$  and  $572 \le B_{\rm d} \le 6751$  G (with  $B_{\rm d}^{\rm min,3,3} = 432$  G).

#### 3.2.20. 21 Com, HD 108945

21 Com is a member of the Mel 111 cluster in Coma Ber (Bounatiro, 1993). This star was observed by Borra & Landstreet (1980) who obtained no detection of its magnetic field. Shorlin et al. (2002) detected it with MuSiCoS. Using FORS1 at VLT, Hubrig et al. (2006) presented one measurement of the longitudinal magnetic field as a new detection,  $B_{\ell} = -347 \pm 51$  G, whereas Kochukhov & Bagnulo (2006), using the same observational data, could not detect the magnetic field, with  $B_{\ell} = 65 \pm 116$  G. We observed 21 Com 13 times with MuSiCoS and detected its magnetic field each time. Fig. 24 presents our LSD profiles when the longitudinal magnetic field was  $B_{\ell} = -238 \pm 55$  G.

We adopt the best magnetic period near that of Kreidl et al. (1990): P = 2.01011 d, and  $v \sin i = 65$  km/s from Shorlin et al. (2002). Our derived magnetic field geometry is  $i = 57 \pm 18^{\circ}$ ,  $\beta = 85^{+3}_{-61}$  and  $333 \le B_{\rm d} \le 1509$  G (with  $B_{\rm d}^{\rm min,3,3} = 416$  G).

#### 3.2.21. *ω* Her, HD 148112

Borra & Landstreet (1980) detected the magnetic field in  $\omega$  Her and report 9 measurements, but with rather large uncertainties ( $\sigma$ between 115 and 285 G). Shorlin et al. (2002) and Bychkov et al. (2005) add one measurement each, the values of which suggest a small amplitude of variation. Kochukhov & Bagnulo (2006) and Hubrig et al. (2006) did not detect the magnetic field. From our 12 observations of  $\omega$  Her we obtained 11 definite detections. Fig. 25 presents our LSD profiles when the longitudinal magnetic field was  $B_{\ell} = -204 \pm 21$  G.

We have adopted the rotational period P = 3.04296 d and  $v \sin i = 44.5$  km/s of Hatzes (1991) (we obtained 46 km/s from the LSD profiles). The derived field geometry is  $i = 56 \pm 16^\circ$ ,  $\beta = 3^{+11\circ}_{-3}$  and  $579 \le B_d \le 2370$  G (with  $B_d^{\min,3,3} = 535$  G).

#### 3.2.22. 45 Her, HD 151525

This star is the one for which detection of the magnetic field required the longest time. Babcock (1958) observed it, and Kochukhov & Bagnulo (2006) and Hubrig et al. (2006) did not detect the magnetic field. We observed it 14 times and obtained 2 definite Zeeman detections and 3 marginal detections. Fig. 26 presents our LSD profiles when the longitudinal magnetic field was  $B_{\ell} = 146 \pm 38$  G.

We used the period P = 4.1164 d and  $v \sin i = 35$  km/s of Hatzes (1991) (we obtained 36 km/s from the LSD profiles) to model the magnetic field geometry, obtaining  $i = 37 \pm 19^{\circ}$ ,  $\beta = 78^{+11\circ}_{-43}$  and  $208 \le B_{\rm d} \le 1927$  G (with  $B_{\rm d}^{\rm min,3,3} = 231$  G).

#### 3.2.23. HD 171586

HD 171586 is a classical Ap star (Babcock 1958), which is located in the direction of the open cluster IC 4756. However, Gray & Corbally (2002) found that HD 171586 is not a cluster member. Only one magnetic observation by Babcock (1958) has been reported (Bychkov et al, 2003). We observed and detected this star 5 times. Fig. 27 shows the LSD profiles when the longitudinal magnetic field was measured as  $B_{\ell} = -375 \pm 56$  G.

We have adopted the period of Winzer (1974) of P = 2.1308 d which produces a reasonable phasing of the data, along with  $v \sin i = 37$  km/s from the LSD profiles. We obtain  $i = 48 \pm 19^{\circ}$ ,  $\beta = 46^{+40^{\circ}}_{-40}$  and  $716 \le B_{\rm d} \le 4413$  G (with  $B_{\rm d}^{\rm min,3,3} = 868$  G).

#### 3.2.24. HD 171782

This star is located in the direction of IC 4556, but Herzog & Sanders (1975) discarded it as a member because of relative proper motion measurements. No magnetic field measurements has been reported for HD 171782. We observed this star 6 times and detected it 3 times. Fig. 28 shows the LSD profiles when the longitudinal magnetic field was measured to be  $B_{\ell} = -133 \pm 78$  G.

Adopting the 4.4674 d period of Adelman & Meadows (2002) and  $v \sin i = 24$  km/s measured from the LSD profiles, we obtain  $i = 51 \pm 51^{\circ}$ ,  $\beta = 5^{+85\circ}_{-5}$  and  $B_{\rm d} \ge 213$  G (with  $B_{\rm d}^{\rm min,3,3} = 584$  G). Note, due to the large uncertainties associated with *i* and  $\beta$ , that the derived  $B_{\rm d}$  upper limit for this star is unrealistically large.

# 3.2.25. 19 Lyr, HD 179527

The magnetic field of 19 Lyr was not detected by Borra & Landstreet (1980). We observed this star 11 times with MuSiCoS and obtained 10 Zeeman detections. Fig. 29 shows the LSD profiles at a cross-over phase, when the longitudinal magnetic field was as weak as  $B_{\ell} = -42 \pm 42$  G.

Using the photometric period P = 7.098 d of Adelman & Rice (1999) and LSD-derived  $v \sin i = 33$  km/s, we obtain  $i = 74 \pm 32$ ,  $\beta = 81^{+8}_{-44}$  and  $409 \le B_{\rm d} \le 1233$  (with  $B_{\rm d}^{\rm min,3,3} = 211$  G).

#### 3.2.26. 4 Cyg, HD 183056

The magnetic field of 4 Cyg was not detected by Borra & Landstreet (1980). We observed the star 13 times with MuSiCoS and obtained a Zeeman detection each time. Fig. 30 shows the LSD profiles when the longitudinal magnetic field was  $B_{\ell} = 330 \pm 83$  G.

Using the LSD profile variations of this star, we obtain a rotational period of 2.9919 d and  $v \sin i = 26$  km/s. The derived magnetic geometry is  $i = 74 \pm 8^{\circ}$ ,  $\beta = 49^{+37_{\circ}}_{-32}$  and  $1172 \le B_{\rm d} \le$  3938 G (with  $B_{\rm d}^{\rm min,3,3} = 680$  G).

#### 3.2.27. HD 204411

The surface magnetic field of HD 204411 was estimated by Preston (1971) to be about 500 G. Johnson (2004) detected the magnetic field with MuSiCoS. Here we have obtained 12 observations of this star with 12 definite Zeeman detections, although the longitudinal field is always smaller than 100 G. Fig. 31 shows the LSD profiles when the longitudinal magnetic field was  $B_{\ell} = -88 \pm 14$  G.

We have derived a rotational period of 4.8456 d from LSD profiles. Fig. 1 shows that  $B_\ell$  presents a clear variation, although HD 204411 has been for a long time considered as a very long-period photometric and/or spectroscopic variable (Preston 1970, Adelman 2003). The spectral lines of this star are sufficiently sharp that  $v \sin i$  cannot be accurate determined from our spectra, and we adopt  $v \sin i = 5.4$  km/s (Ryabchikova et al. 2005b). The derived magnetic geometry is  $i = 7 \pm 5^\circ$ ,  $\beta = 81^{+7}_{-12}^\circ$  and  $416 \le B_d \le 4509$  G (with  $B_d^{\min,3,3} = 198$  G). This range of field intensities is consistent with the estimate of the surface field reported by Ryabchikova et al. (2005b).

#### 3.2.28. K Psc, HD 220825

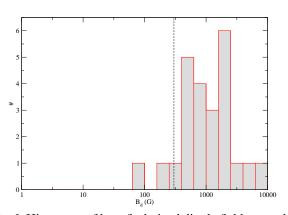
The magnetic field of  $\kappa$  Psc was not detected by Borra & Landstreet (1980). We observed the star 12 times, detecting it each time. Fig. 32 shows the LSD profiles when the longitudinal magnetic field was  $B_{\ell} = 350 \pm 24$  G.

We adopt the 1.420 d period of Kreidl & Schneider (1989; the only published period that fits out measurements) and  $v \sin i = 38$  km/s from the LSD profiles. We derive  $i = 35 \pm 54^{\circ}$ ,  $\beta = 83^{+7}_{-80}$  and  $1141 \le B_{\rm d} \le 21045$  G (with  $B_{\rm d}^{\rm min,3,3} = 865$  G).

# 4. Modeling results

# 4.1. Qualitative summary of the survey

Tables 1 and 3, Figs. 2 to 5 and Figs. 7 to 32 show that for all of the 28 weak-field Ap/Bp sample stars, the magnetic field of every sample star could be detected when sufficient tenacity and precision were employed. Thus our first conclusion is that all magnetic Ap/Bp stars, when confidently identified through spectroscopic and photometric observations, can be shown to host a measurable surface magnetic field. In every case, it was found that the longitudinal field measurements could be modeled assuming an oblique, centred dipole without any significant inconsistencies.



**Fig. 6.** Histogram of best-fit derived dipole field strengths of the stars in our sample.

# 4.2. Distribution of dipole intensities $B_d$ of the weakest-field Ap stars

For 24 of our sample stars, a sufficient number of longitudinal field measurements were obtained to allow modeling of the dipolar magnetic field geometry in the manner described in Sect. 2.7. The results of this modeling are summarised in Table 2.

Fig. 6 shows the histogram of the derived best-fit dipole strengths  $B_d$ . The remarkable characteristic of this diagram is the near-absence of Ap stars in our sample with  $B_d$  below 300 G. Only 2 stars (HD 32650 and HD 96707) are found to have best-fit model dipole field intensities below 300 G. This number increases to only 3 stars if we consider the lower limit of the dipole strength (either  $B_d^{min,3.3}$ , whichever is larger). Moreover, no star is constrained to have  $B_d$  below 300 G (i.e. the maximum-field model for every star has  $B_d$  larger than 300 G).

This result cannot be due to a detection threshold effect, because the magnetic field has been detected for every star in the sample. Nor is it likely that it is due to a selection effect, as our sample was constructed specifically to include the Ap/Bp stars with the weakest magnetic fields.

What is clearly demonstrated is that the number of Ap/Bp stars does not continue to increase monotonically to arbitrarily small field strengths. Instead, it appears to plateau around 1 kG, and to decline rapidly below about 300 G.

That this result is not an artifact of the modeling technique that we have employed is supported by the distribution of peak longitudinal fields measured for the sample, and the minimum dipole strengths derived directly from those measurements (columns 11 and 13 of Table 1). Because these minimum strengths are dependent on essentially no *i*,  $\beta$  or period (dipole field strength and known limb-darkening are the only model assumptions), they provide firm  $2\sigma$  lower limits on the surface field intensity of each star. In addition, those stars for which the data quality is sufficiently good show excellent agreement between the  $2\sigma$  minimum field intensities  $B_d^{min,3.3}$ . The derived surface field intensities  $B_d$  are probably them-

The derived surface field intensities  $B_d$  are probably themselves only lower limits on the true surface field. When sufficient data are available, detailed models of magnetic Ap stars nearly always show evidence of higher-order multipolar contributions to the magnetic field (e.g. Landstreet 1988, Landstreet & Mathys 2000). These higher-order field components contribute only weakly to the longitudinal field variation, although they can have surface intensities comparable to that of the dipole component. Therefore the magnetic field models derived here probably systematically underestimate the true surface field intensity. A straightforward interpretation of the behaviour observed in Fig. 6 is that there exists a minimum magnetic field strength necessary for the generation of the chemical peculiarities of Ap/Bp stars. One possible implication of this hypothesis is that there may exist a potentially large population of A-type stars which host magnetic fields which are not sufficiently strong to generate Ap-type peculiarities (Vauclair & Vauclair 1982). However, large, high precision investigations of non-Ap tepid stars (e.g. Shorlin et al. 2002, Wade et al. 2006b, Bagnulo et al. 2006), which are able to rule out the presence of dipole fields with intensities below 300 G in many stars, suggest that no such population exists, and that the Ap/Bp stars are the only A-type stars with detectable magnetic fields.

#### 5. Interpretation

The 100% Zeeman detection rate obtained in our survey strongly suggests that all Ap/Bp stars host detectable magnetic fields. Moreover, it appears that a threshold magnetic field of about 300 G exists below which fields are very rare, and perhaps altogether absent.

A possible interpretation of this result is that there exists a critical field strength above which stable magnetic configurations exist and below which any large scale field configuration is destroyed by some instability. The instability is expected to result in the presence of opposite polarities at small length scales, thus strongly reducing the magnitude of the integrated longitudinal field through cancellation effects. For a sample of stars containing both stable and unstable field configurations, this scenario would imply a strong jump in the measured values of the longitudinal fields or a lower bound of the magnetic field, depending on the detection limit.

The existence of stable large scale magnetic fields in stars is primarily supported by the observations of the magnetic fields of Ap stars and white dwarfs. Theoretically, although no stable field configuration is known in an analytical form, it has been proposed that the combination of azimuthal and poloidal field might be stable as a recent numerical simulation tends to confirm (Braithwaite & Spruit, 2004). However, when the magnetic field is sufficiently weak to be wound up by differential rotation, the resulting field, predominantly azimuthal with respect to the rotation axis, can be subject to various instabilities. As recently reviewed by Spruit (1999) (see also Spruit, 2004), the most vigorous of these instabilities is a pinch-type instability first considered in a stellar context by Tayler (1973). Here, we estimate the critical magnetic field below which the winding-up process induces an instability and above which the action of magnetic torques on the differential rotation limits the winding-up before the instability sets in. The winding-up time scale is  $t_w = 1/(q\Omega)$ where  $q = r \|\nabla \Omega\| / \Omega = r/\ell$  is a dimensionless measure of the differential rotation. The winding-up of the axisymmetric part of the original poloidal field  $\boldsymbol{B}_{p}^{sym}$  by the differential rotation being governed by  $\partial_t B_{\phi} = r \sin \theta B_p^{\text{sym}} \cdot \nabla \Omega$ , the time scale  $t_w$  corresponds more specifically to the time necessary to produce an azimuthal field component  $B_{\phi}$  of the same amplitude as  $\boldsymbol{B}_{p}^{sym}$ . On the other hand, Lorentz forces will affect the differential rotation after a Alfvén travel time calculated on the shear length scale  $\ell$ , that is  $t_A = \ell (4\pi \varrho)^{1/2} / B$ . Equating both time scales gives a local order of magnitude estimate of the critical magnetic field,  $B_c \simeq (4\pi \rho)^{1/2} r \Omega$ . Its value can be expressed in terms of the equipartition field of a typical Ap star as follows:

$$\frac{B_c}{B_{eq}} \simeq 2 \left(\frac{P_{rot}}{5_{day}}\right)^{-1} \left(\frac{r}{3R_{\odot}}\right) \left(\frac{T}{10^4 K}\right)^{-1/2} \tag{8}$$

As  $B_{eq} = 170$  G at the surface ( $\tau_{5000} = 2/3$ ) of a typical Ap star  $(\log g = 4, T_{eff} = 10^4 K)$  the derived critical field is close to the 300 G observational threshold ( $B_{eq}^2 = 8\pi P$ , P is the pressure). Calculation of the critical field  $B_c^{4}$  for each star in the sample also shows that most stars satisfy  $B_d > B_c$ , and all stars satisfy  $B_d^{max} > B_c$ . Moreover, the magnetic field of the 5 stars with rotational period under 2d (HD 10589, HD 27309, HD 90569, HD 94427, HD 220825) is compatible with the dependence of  $B_c$  on  $P_{rot}$  ( $B_c \propto P_{rot}^{-1}$ ) since their dipolar fields  $B_d = 2 - 9$  kG are substantially greater than the sample median  $B_d \approx 1.4$  kG. It is however important to stress that although the local order of magnitude estimate of  $B_c$  is coherent with the present observational data, a detailed and non-local modeling is required to specify the critical field strength below which differential rotation destabilizes large scale field configurations. Note that the threshold value of the magnetic field is also higher than the magnetic field threshold necessary to trigger the Tayler instability, according to the criterion given by Spruit (1999). The large scale field is then destroyed by the development of the instability. An example of the non-linear evolution of such unstable configurations has been recently considered in a solar context (Brun & Zahn 2006) confirming that the resulting field is structured on small latitudinal length scales.

The above scenario can thus qualitatively explain the existence of an apparent lower bound in the strength of magnetic fields of Ap stars. By extension, such a model could provide a basis to explain why magnetic fields are observed in only a small fraction of intermediate-mass stars. If the initial magnetic field strength probability distribution of intermediate-mass stars increases (say) exponentially toward weak fields, the large majority of A-type stars, after formation, would have fields weaker than the critical field described by Eq. (8). The fields of such stars would be unstable and decay; they would therefore appear at the main sequence showing no evidence of a magnetic field.

Another advantage of the scenario described above is that it may also naturally explain the even greater rarity of magnetic fields detected in massive stars. For a typical main sequence A0p star (with P = 5 d, R = 3  $R_{\odot}$  and  $T_{\text{eff}} = 10000$  K), Eq. (8) yields  $B_c \simeq 2 B_{eq} \sim 300$  G. However, for a main sequence B0p star (with  $T_{\text{eff}} = 31000$  K,  $R = 7.2 R_{\odot}$  and P = 2 d),  $B_c \simeq 7B_{eq} \sim$ 2 kG. With a substantially larger critical field strength, massive stars are substantially less likely to retain their magnetic fields (assuming an initial field probability distribution similar to that of Ap stars, decreasing toward strong fields). Massive stars in which relatively weak magnetic fields have been detected are all quantitatively in agreement with Eq. (8):  $\beta$  Cep (Donati et al. 2001; B0,  $B_c \simeq 361$  G, observed  $B_d = 360$  G),  $\tau$  Sco (Donati et al. 2006b; B0,  $B_c \simeq 70$  G, observed  $B \sim 500$  G),  $\theta^1$  Ori C (Donati et al. 2002; O7,  $B_c \simeq 300$  G, observed  $B_d \simeq 1.1$  kG), HD 191612 (Donati et al. 2006a,  $B_c \simeq 20$  G, estimated minimum  $B_{\rm d} \sim 1.5 \, \rm kG$ ).

# 6. Conclusion

We have investigated a sample of 28 well-known spectroscopically-identified magnetic Ap/Bp stars, obtaining 282 new Stokes V Zeeman signatures and longitudinal magnetic field measurements using the MuSiCoS spectropolarimeter. Magnetic field is detected in all sample stars, and the inferred longitudinal fields are significantly greater than some tens of G. To characterise the surface magnetic field intensities of the sample, we modeled the longitudinal field data to infer the intensity of the dipolar field component. The

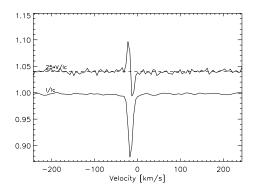
distribution of derived dipole strengths for these stars exhibits a plateau at about 1 kG, falling off to larger and smaller field strengths. Remarkably, in this sample of stars selected for their presumably weak magnetic fields, we find only 2 stars for which the derived dipole strength is weaker than 300 G. Interpreting this "magnetic threshold" as a critical value necessary for the stability of large-scale magnetic fields leads to a natural explanation of the small fraction of intermediate-mass magnetic stars. It may also explain the near-absence of magnetic fields in more massive B and O-type stars.

Acknowledgements. This research has made use of databases operated by CDS, Strasbourg, France, Vienna Atomic Line Database (VALD), Austria, and Observatoire de Genève, Switzerland. GAW and JDL acknowledge Discovery Grant support from the Natural Sciences and Engineering Research Council of Canada (NSERC). We are very grateful to Dr. Victor Bychkov for providing his collected magnetic field measurements and to Dr. Thierry Roudier for providing IDL routines and making the final LSD figures.

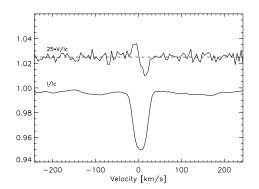
#### References

- Adelman S.J., 1980, A&A 86, 149
- Adelman S.J., 1997, PASP 109, 9
- Adelman S.J., 1998, A&ASS 128, 245
- Adelman S.J., 2003, A&A 401, 357
- Adelman S.J., 2006, PASP 118, 77
- Adelman S.J., Meadows S.A., 2002, A&A 390, 1023
- Adelman S.J., Rice R.H., 1999, A&ASS 136, 111
- Adelman S.J., Young K.J., 2005, A&A 429, 317
- Adelman S.J., Pyper D.M., Lopez-Garcia Z., Caliskan H., 1995, A&A 296, 467
- Adelman S.J., Rayle K.E., Pi C.-L.M., 1999, A&ASS 136, 379
- Adelman S.J., Gulliver A.F., Kochukhov O., Ryabchikova T.A., 2002, ApJ 575, 449
- Aurière M., 2003, in "Magnetism and Activity of the Sun and Stars", Eds J. Arnaud and N. Meunier, EAS Publ. Series 9, 105
- Babcock H.W., 1958, ApJS 3, 141
- Bagnulo S., Landstreet J.D., Mason E. et al., 2006, A&A 450, 777
- Balona L.A., 1994, MNRAS 268, 119
- Baudrand J., Böhm T., 1992, A&A 259, 711
- Bohlender D.A., Landstreet J.D., 1990, MNRAS 247, 606
- Bohlender D.A., Landstreet J.D., Thompson I.B., 1993, A&A 269, 355
- Bonsack W.K., 1976, PASP 88, 19
- Bonsack W.K., 1981, PASP 93, 756
- Borra E.F., Landstreet J.D., 1980, ApJS 42, 421
- Bounatiro L., 1993, A&ASS 100, 531
- Braithwaite J., Spruit H.C., 2004, Nat 431, 14
- Brun A. S., Zahn J-P., 2006, A&A 457, 665
- Bychkov V.D., Kostynchuk L.Y., Shtol' V.G., 1997, in "Stellar Magnetic fields", proceedings, 110
- Bychkov V.D., Bychkova L.V., Madej J., 2003, A&A 407, 631
- Bychkov V.D., Bychkova L.V., Madej J., 2005, A&A 430, 1143
- Cowley A., Cowley C., 1969, AJ 74, 375
- Donati J.-F., 2004, in "Scientific highlights 2004", EDP Sciences, EDS F. Combes et al., 217
- Donati J.-F., Semel M., Carter B.D., Rees D.E., Cameron A.C., 1997, MNRAS 291, 658
- Donati J.-F., Catala C., Wade G.W., et al., 1999, A&AS 134, 149
- Donati J.-F., Wade G.A., Babel J., Henrichs H.F. et al., 2001, MNRAS 326, 1265
- Donati J.-F., Babel J., Harries T.J. et al., 2002, MNRAS 333, 55
- Donati J.-F., Howarth I.D., Bouret J.-C et al., 2006a, MNRAS 365, L6
- Donati J.-F., Howarth I.D., Jardine M.M et al., 2006b, MNRAS 370, 629
- El'kin V.G., Kudryavtsev D.O., Romanyuk I.I., 2003, AstL 29, 400
- van Genderen A.M., 1971, A&A 14, 48
- Glagolevskij Y.V., El'kin V.G., Romanyuk I.I., Shtol V.G., 1995, AstL. 21, 168
- Glagolevskij Y.V., Chountonov G.A., 2002, Astrophysics 45, 408
- Glagolevskij Y.V, Ryabchikova T.A., Chountonov G.A., 2005, AstL 31, 327
- Gollnow H., 1971, Observatory 91, 37
- Gray R.O., Corbally C.J., 2002, AJ 124, 989
- Hatzes A.P., 1991, MNRAS 253, 89
- Hauck B., North P., 1982, A&A 114, 23
- Herzog A.D., Sanders W.L., 1975, A&ASS 19, 211
- van den Heuvel E.P.J., 1971, A&A 11, 461
- Hildebrandt, G., 1975, AN 296, 277
- Hubrig S., North P., Schöller M., Mathys G., 2006, AN 327, 289

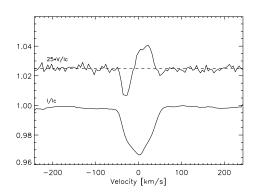
- Johnson N.M., 2004, thesis, Master of Science in Physics, Royal Military
- College of Canada
- Kochukhov O., Bagnulo S., 2006, A&A 450, 763 Kreidl T.J., Schneider H., 1989, IBVS 3282
- Kreidl T.J., Garrido R., Huang L. et al., 1990, MNRAS 245, 642
- Kupka F.G., Piskunov N.E., Ryabchikova T.A et al., 1999, A&AS 138, 119
- Kuschnig R., Wade G.A., Hill G.M., Piskunov N., 1998, CoSka 27, 470
- Landstreet J.D., 1988, ApJ 326, 967
- Landstreet J.D., 1992, A&ARv 4, 35
- Landstreet J.D., Mathys G., 2000, A&A 359, 213
- Landstreet J.D., Bagnulo S., Andretta V. et al., 2007, A&A 470, 685
- van Leeuwen F., Evans D.W., Grenon M et al., 1997, A&A 323, L61
- Leone F., Catanzaro G, 2001, A&A 365, 118
- Leroy J.L., 1995, A&ASS 114, 79
- Lopez-Garcia Z., Adelman S.J., 1994, A&ASS 107, 353
- Mathys G., Lanz T., 1992, A&A 256, 169
- Mermilliod J.-C., Mermilliod M., Hauck B., 1997, A&ASS 124, 349
- Moon T.T., Dworetsky M.M., 1985, MNRAS 217, 305
- Morrell N., Levato H., 1991, ApJS 75, 965
- Moss D., 2001, in "Magnetic fields across the Hertzprung-Russell Diagram", eds G. Mathys, S.K. Solanki, D.T. Wickramasinghe, 305
- North P., Adelman S.J., 1995, A&AS 111, 41
- North P., Carquillat J.-M, Ginestet N. et al., 1998, A&AS 130, 223
- Perryman M.A.C., Lindegren L., Kovalesky J. et al, 1997, A&A 323, L49
- Petit P., Donati J.-F., Aurière M., 2005, A&A 361, 837
- Piskunov N.E., Kupka F., Ryabchikova T.A.et al., 1995, A&A 112, 525
- Press. W.H., Teukolsky S.A., Vetterling W.T., Flannery B.P., 1992, Numerical Recipes in C, Cambridge University Press, 693
- Preston GW., 1967, ApJ 150, 547
- Preston GW., 1970, PASP 82, 878
- Preston GW., 1971, ApJ 164, 309
- Preston GW., 1974, ARA&A 12, 257
- Rakosch, K.D, Fiedler, W., 1978, A&AS 31, 83
- Rees D.E., Semel M.D., 1979, A&A 74, 1
- Renson, P., 1965, Information Bulletin on Variable Stars 108
- Renson P., Manfroid J., 1981, A&ASS 44, 23
- Renson P., Gerbaldi M., Catalano FA., 1991, A&AS 89, 429
- Romanyuk I.I., 2000, in "Magnetic fields of chemically peculiar and related stars", Eds Y.VGlagolevskij & I.IRomanyuk (Moscow), 18
- Royer F., Grenier S., Baylac M.-O. et al., 2002, A&A 393, 897
- Ryabchikova T.A., Piskunov N.E., Kupka F., Weiss W.W., 1997, Baltic Astron 6, 244
- Ryabchikova T.A., Wade G.A., Aurière M. et al., 2005a, A&A 429, L55
- Ryabchikova T.A., Leone F., Kochukhov O., 2005b, A&A 438, 973
- Shorlin S.L.S., Wade G.A., Donati J.-F. et al., 2002, A&A 392, 637
- Spruit H.C., 1999, A&A 349, 189
- Spruit H.C., 2004,in "Stellar rotation", IAU Symp215, A Maeder and P Eenens eds, 356
- Steinitz R., 1965, BAIN 18, 125
- Stepień K., 1968, ApJ 154, 945
- Stibbs D.W.N., 1950, MNRAS 110, 395
- Tayler R.J., 1973, MNRAS 161, 365
- Vauclair S., Vauclair G., 1982, ARA&A 20, 37
- Wade G.A., Donati J.F., Landstreet J.D& Shorlin S.L.S., 2000a, MNRAS 313, 823
- Wade G.A., Donati J.F., Landstreet J.D& Shorlin S.L.S., 2000b, MNRAS 313, 851
- Wade G.A., Fullerton A.W., Donati J.-F et al., 2006a, A&A 451, 195
- Wade G.A., Aurière M., Bagnulo S. et al., 2006b, A&A 451, 293
- Winzer J.E., 1974, AJ 79, 124
- Wolff S.C., Morrison N.D., 1973, PASP 85, 141



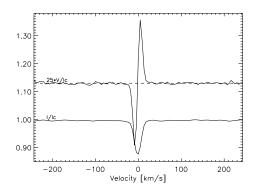
**Fig. 7.** LSD profiles of HN And (HD 8441) on 25 Jan 06. From bottom to top, Stokes *I* and Stokes *V* are presented. For display purposes, the profiles are shifted vertically, and the Stokes *V* profile is expanded by a factor of 25. The dashed line illustrates the zero level for the Stokes *V* profile.



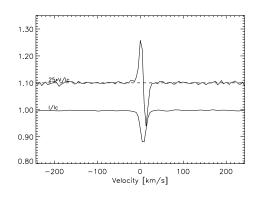
**Fig. 8.** LSD profiles of 43 Cas (HD 10221) on 14 Jan 06 (same as Fig. 7).



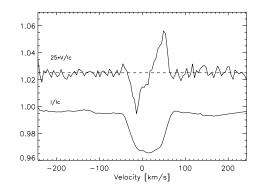
**Fig. 9.** LSD profiles of  $\iota$  Cas (HD 15089) on 24 Aug 04 (same as Fig. 7).



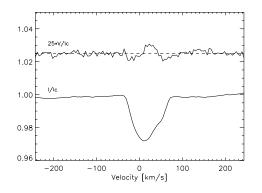
**Fig. 10.** LSD profiles of HD 15144 on 10 Dec 01 (same as Fig. 7).



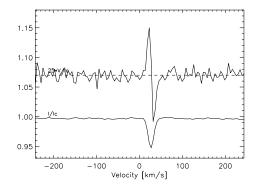
**Fig. 11.** LSD profiles of 9 Tau (HD 22374) on 02 Feb 04 (same as Fig. 7).



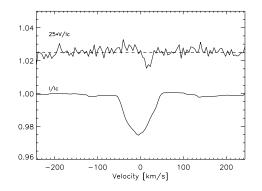
**Fig. 12.** LSD profiles of 56 Tau (HD 27309) on 11 Dec 01 (same as Fig. 7).



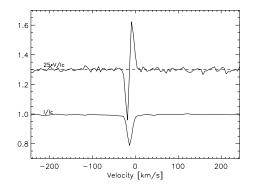
**Fig. 13.** LSD profiles of 11 Ori (HD 32549) on 20 Jan 06 (same as Fig. 7).



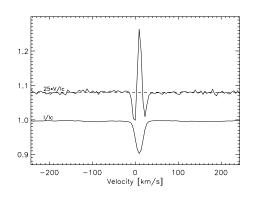
**Fig. 14.** LSD profiles of HD 37687 on 17 Feb 04 (same as Fig. 7).



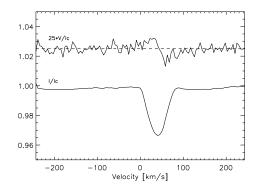
**Fig. 15.** LSD profiles of 137 Tau (HD 39317) on 10 Feb 05 (same as Fig. 7).



**Fig. 16.** LSD profiles of HD 40711 on 13 Feb 04 (same as Fig. 7).



**Fig. 17.** LSD profiles of HD 43819 on 17 Dec 01 (same as Fig. 7).



**Fig. 18.** LSD profiles of 15 Cnc (HD 68351) on 07 Feb 03 (same as Fig. 7).

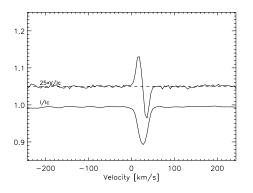
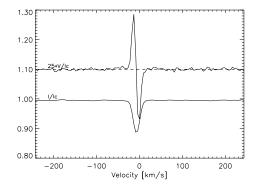
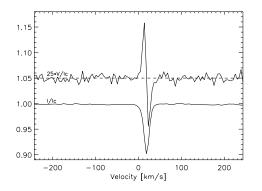


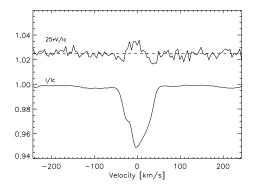
Fig. 19. LSD profiles of 3 Hya (HD 72968) on 18 Dec 01 (same as Fig. 7).



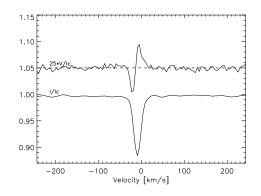
**Fig. 20.** LSD spectrum of 45 Leo (HD 90569) on 17 Dec 01 (same as Fig. 7).



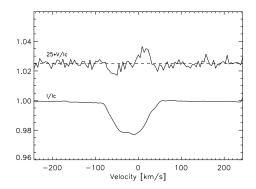
**Fig. 21.** LSD profiles of HD 94427 on 11 Feb 04 (same as Fig. 7).



**Fig. 22.** LSD profiles of EP Uma (HD 96707) on 06 Feb 06 (same as Fig. 7).



**Fig. 23.** LSD profiles of 65 Uma (HD 103498) on 11 Dec 01 (same as Fig. 7).



**Fig. 24.** LSD profiles of 21 Com (HD 108945) on 07 Feb 03 (same as Fig. 7).

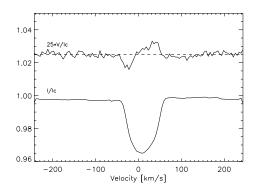
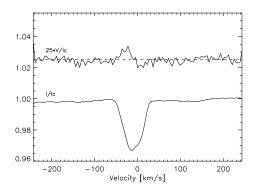
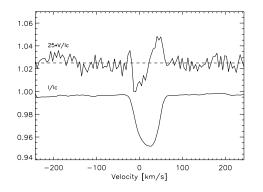


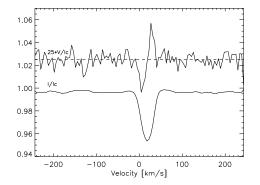
Fig. 25. LSD profiles of  $\omega$  Her (HD 148112) on 03 Jul 01 (same as Fig. 7).



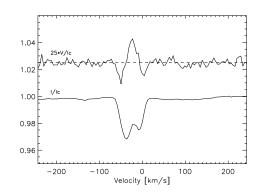
**Fig. 26.** LSD profiles of 45 Her (HD 151525) on 29 Jul 03 (same as Fig. 7).



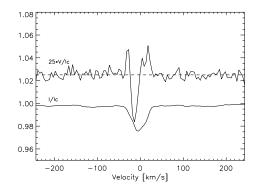
**Fig. 27.** LSD profiles of HD 171586 on 31 Jul 04 (same as Fig. 7).



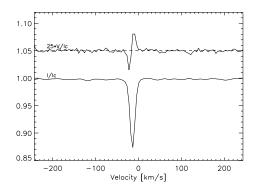
**Fig. 28.** LSD profiles of HD 171782 on 30 Aug 05 (same as Fig. 7).



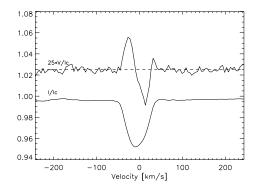
**Fig. 29.** LSD profiles of 19 Lyr (HD 179527) on 13 Aug 05 (same as Fig. 7).



**Fig. 30.** LSD profiles of 4 Cyg (HD 183056) on 24 Jun 03 (same as Fig. 7).



**Fig. 31.** LSD profiles of HD 204411 on 27 May 06 (same as Fig. 7).



**Fig. 32.** LSD profiles of  $\kappa$  Psc (HD 220825)on 14 Jul 04 (same as Fig. 7).

**Table 3.** Dates, magnetic field Detection and Longitudinal magnetic field measurements. Columns give Name and HD numbers, Date, Julian Date, Signal to Noise,  $\chi^2$ , Detection, longitudinal field in G, error in G.

Name     HD     Date     Julian Date     S/N     x'     Dector of the section     b, (G)     o''     o''       HN And     8441     12 Julio     2453288.65     220     3.93     DD     61     21       31 Jan 06     2453761.35     220     7.62     DD     40     30       25 Jan 06     2453767.28     210     4.34     DD     -4     23       02 Feb 06     2453777.28     100     3.53     DD     88     18       43 Cas     10221     01 Dc 01     2452245.40     310     3.05     DD     89     38       11 Dc 01     2452245.47     310     0.52     DD     67     34       12 De 01     2452263.77     420     4.06     DD     87     32       12 De 01     2452245.47     310     0.82     md     30     225       06 Feb 04     2453042.39     310     2.35     DD     143     34       12 Jan 06     2453763.77     420     2.42 </th <th></th> <th>III</th> <th><b>D</b> :</th> <th></th> <th>0./37</th> <th>2</th> <th></th> <th></th> <th></th>		III	<b>D</b> :		0./37	2			
30 Jul 04 2453217.64 180 2.16 DD -20 31 31 Jau 06 2453761.35 220 7.62 DD 157 18 31 Jau 06 2453761.25 210 4.44 DD 74 23 02 Feb 06 2453770.28 210 4.44 DD 74 23 02 Feb 06 2453770.28 190 2.81 DD 4 10 Dec 01 245225.42 310 3.05 DD 89 38 11 Dec 01 245225.42 310 3.05 DD 87 32 16 Dec 01 245225.42 310 3.05 DD 87 32 16 Dec 01 245225.43 710 0.82 nd 30 29 06 Feb 04 245304.29 270 0.85 nd -41 48 10 Jau 06 2453770.37 410 0.82 nd 30 29 06 Feb 04 245304.29 310 2.35 DD 49 43 10 Jau 06 2453770.37 420 2.35 DD 77 38 11 Dec 01 245225.43 100 2.35 DD 49 43 10 Jau 06 2453770.37 320 2.42 DD 148 34 10 Jau 06 2453770.37 320 2.42 DD 148 34 12 Jau 06 2453770.37 320 2.42 DD 148 34 21 Jau 06 2453770.37 320 2.42 DD 148 34 21 Jau 06 2453787.37 450 4.07 DD 77 31 12 Jau 06 2453787.37 450 4.07 DD 77 31 12 Jau 06 2453787.33 450 4.07 DD 77 31 12 Jau 06 2453787.34 480 6.52 DD 448 24 03 Aug 05 245388.54 680 5.41 DD -122 38 06 Feb 04 245304.23 420 6.18 DD -222 38 07 Aug 05 245389.56 600 11.80 DD 389 20 07 Aug 05 245389.55 460 10.74 DD 486 23 11 Aug 05 245389.55 460 10.74 DD 486 23 11 Aug 05 245390.55 630 9.51 JDD 488 22 06 Aug 05 245389.55 460 10.74 DD 486 23 11 Aug 05 245389.55 460 10.74 DD 486 23 11 Aug 05 245361.55 20 8.77 DD 8 29 15144 09 Dec 01 245223.38 200 8.77 DD 8 29 15144 09 Dec 01 245223.38 200 8.77 DD 8 29 15144 09 Dec 01 245225.43 30 0 31.24 DD -558 15 03 Feb 05 245361.55 620 8.77 DD 8 29 15144 09 Dec 01 245225.43 100 3.124 DD -558 15 01 Sep 05 245361.57 60 08.14 DD -558 15 03 Feb 05 245361.55 420 44.51 DD -623 13 03 Sep 05 245361.57 60 30 12.27 DD -538 15 01 Sep 05 245361.57 60 30 31.24 DD -558 15 01 Sep 05 245361.57 60 30 31.24 DD -558 15 01 Sep 05 245361.57 60 30 31.24 DD -558 15 01 Sep 05 245361.57 60 30 12.27 DD -518 15 03 Feb 04 2453038.30 190 18.51 DD -513 72 11 Dec 01 245225.51 310 3.01 DD -663 72 11 Dec 01 245225.51 310 3.01 DD -663 72 11 Dec 01 245225.51 310 3.01 DD -653 72 11 Dec 01 245225.51 310 3.01 DD -658 15 01 Sep 05 245361.55 60 2.80 DD -714 80 03 Sep 05 245361.57 60 30 3.519	Name	HD	Date	Julian Date	S / N	$\chi^2$	Detection	$B_l(G)$	$\sigma(G)$
31 Aug 04     2453249.66     180     1.92     DD     40     30       25 Jano 6     2453761.35     220     7.62     DD     187     18       01 Feb 06     2453767.28     210     4.34     DD     7.4     23       02 Feb 06     2453772.26     240     3.53     DD     28     18       43 Cas     10221     01 Dec 01     2452254.24     310     1.52     DD     67     34       12 Dec 01     2452256.37     420     4.06     DD     87     32       16 Dec 01     245226.37     410     0.82     nd     41     48       12 Dec 04     2453048.29     310     2.35     DD     70     30       12 Jano 6     245376.37     240     2.35     DD     77     31       10 Jan 6     245376.37     420     2.35     DD     77     31       12 Lano 6     245376.33     420     2.35     DD     7.48     28       21 Jano 6     245	HN And	8441							
25 Jan 06     2453761.35     220     7.62     DD     157     18       31 Jan 06     2453767.28     210     4.34     DD     74     23       02 Feb 06     2453769.29     300     3.98     DD     88     18       04 Feb 06     2453771.26     100     3.53     DD     48     18       43 Cas     10221     01 Dec 01     245225.42     310     3.05     DD     87     32       16 Dec 01     245225.637     420     4.06     DD     87     32       16 Dec 01     245226.37     410     0.82     nd     -0     121     30       12 Feb 04     2453042.29     310     2.35     DD     57     30       12 Jan 06     245375.37     320     2.42     D1     148     34       12 Jan 06     2453748.37     420     6.35     DD     -348     28       24 Aug 04     245324.26     450     6.34     DD     182     23       12 Jan									
31 Jan 06     2453767.28     210     4.34     DD     74     23       02 Feb 06     2453771.28     190     2.81     DD     44     27       05 Feb 06     2453771.28     190     2.81     DD     44     27       05 Feb 06     2453771.28     100     1.3.05     DD     67     34       10 Dec 01     2452255.42     310     1.52     DD     67     34       12 Dec 01     2452260.37     410     0.82     nd     30     29       06 Feb 04     2453042.29     270     0.85     nd     -41     48       12 Jan 06     2453750.37     340     2.35     DD     19     43       12 Jan 06     2453750.37     320     2.42     DD     148     34       12 Jan 06     2453757.34     450     4.07     DD     78     14       14 Jan 06     2453247.65     360     6.18     DD     -222     38       24 Aug 05     2453580.56     408									
$\begin{array}{c c c c c c c c c c c c c c c c c c c $									
$ \begin{array}{c c c c c c c c c c c c c c c c c c c $									
$ \begin{array}{c c c c c c c c c c c c c c c c c c c $									
$ \begin{array}{cccccccccccccccccccccccccccccccccccc$									
11 Dec 01     2452255.42     310     1.52     DD     67     34       12 Dec 01     2452256.37     410     0.82     nd     30     29       06 Feb 04     2453042.29     270     0.85     nd     -41     48       12 Feb 04     2453048.29     270     0.85     nd     -41     48       12 Jan 06     2453746.37     440     3.90     DD     121     30       12 Jan 06     2453750.37     320     2.42     DD     148     34       21 Jan 06     2453746.37     450     4.07     DD     77     31       4 Cas     15089     04 Feb 04     2453040.34     180     1.91     DD     182     125       03 Aug 05     2453247.65     560     5.11     DD     -222     38       24 Aug 04     2453247.65     560     61.18     DD     -228     44       04 Aug 05     245389.55     600     11.80     DD     889     20     07     Aug 05									
$ \begin{array}{c c c c c c c c c c c c c c c c c c c $	43 Cas	10221							
16 Dec 01     2452260.37     410     0.82     nd     30     29       06 Feb 04     2453042.29     270     0.85     nd     -41     48       12 Feb 04     2453048.29     270     0.85     nd     -41     48       10 Jan 06     2453748.37     440     3.90     DD     121     30       12 Jan 06     2453750.37     320     2.42     DD     148     34       21 Jan 06     2453748.37     450     4.07     DD     77     31       6 Cas     15089     06 Feb 04     2453040.34     180     1.91     DD     182     125       06 Feb 04     2453040.34     180     1.91     DD     182     125       06 Feb 04     2453040.34     180     1.91     DD     182     125       06 Feb 04     245324.05     60     1.180     DD     332     20       07 Aug 05     245389.05     600     11.80     DD     333     37       02 Sep 05									
$ \begin{array}{c c c c c c c c c c c c c c c c c c c $									
$ \begin{array}{c c c c c c c c c c c c c c c c c c c $				2452260.37			nd	30	
$ \begin{array}{cccccccccccccccccccccccccccccccccccc$			06 Feb 04	2453042.29		0.85	nd		48
$ \begin{array}{c c c c c c c c c c c c c c c c c c c $			12 Feb 04	2453048.29	310	2.35	DD	49	43
$ {}^{\prime} Cas \ 15089 \ 0.4 Feb 04 \ 2453757.37 \ 320 \ 2.42 \ DD \ 148 \ 34 \ 21 \ Jan 06 \ 2453757.34 \ 450 \ 4.07 \ DD \ 77 \ 31 \ 21 \ Jan 06 \ 2453757.34 \ 450 \ 4.07 \ DD \ 77 \ 31 \ 21 \ Jan 06 \ 2453042.33 \ 420 \ 6.18 \ DD \ -222 \ 38 \ 24 \ Aug 04 \ 2453042.60 \ 450 \ 6.35 \ DD \ -348 \ 28 \ 29 \ Aug 04 \ 2453242.60 \ 450 \ 6.35 \ DD \ -348 \ 28 \ 29 \ Aug 04 \ 2453242.60 \ 450 \ 6.35 \ DD \ -348 \ 28 \ 29 \ Aug 04 \ 2453242.60 \ 450 \ 6.35 \ DD \ -348 \ 28 \ 29 \ Aug 04 \ 2453242.60 \ 450 \ 6.35 \ DD \ -422 \ 25 \ 45 \ 03 \ Aug 05 \ 245358.65 \ 400 \ 6.52 \ DD \ 448 \ 26 \ 04 \ Aug 05 \ 245358.65 \ 600 \ 11.80 \ DD \ 389 \ 20 \ 07 \ Aug 05 \ 245358.65 \ 600 \ 11.80 \ DD \ 389 \ 20 \ 07 \ Aug 05 \ 245359.56 \ 600 \ 11.80 \ DD \ 486 \ 23 \ 11 \ Aug 05 \ 245359.55 \ 420 \ 4.1 \ ADD \ -422 \ 27 \ 24 \ Aug 05 \ 245360.55 \ 420 \ 5.14 \ DD \ 433 \ 37 \ 02 \ 26 \ 05 \ 245360.55 \ 420 \ 5.14 \ DD \ 433 \ 37 \ 02 \ 26 \ 05 \ 245360.55 \ 420 \ 5.14 \ DD \ 433 \ 37 \ 02 \ 26 \ 05 \ 245360.55 \ 420 \ 5.14 \ DD \ 433 \ 37 \ 02 \ 26 \ 05 \ 245360.55 \ 420 \ 4.1 \ DD \ -558 \ 15 \ 10 \ De \ 01 \ 2452253.40 \ 340 \ 38.95 \ DD \ -631 \ 15 \ 08 \ Feb 05 \ 245361.55 \ 420 \ 44.51 \ DD \ -558 \ 15 \ 10 \ De \ 52 \ 245361.55 \ 420 \ 44.51 \ DD \ -558 \ 15 \ 10 \ De \ 52 \ 245361.55 \ 420 \ 44.51 \ DD \ -623 \ 13 \ 20 \ 245361.55 \ 420 \ 44.51 \ DD \ -623 \ 13 \ 20 \ 245361.55 \ 420 \ 44.51 \ DD \ -633 \ 13 \ 20 \ 245361.55 \ 420 \ 44.51 \ DD \ -633 \ 13 \ 20 \ 245361.55 \ 420 \ 44.51 \ DD \ -633 \ 13 \ 20 \ 245361.55 \ 420 \ 44.51 \ DD \ -633 \ 13 \ 20 \ 245361.55 \ 420 \ 44.51 \ DD \ -633 \ 13 \ 20 \ 245361.55 \ 420 \ 44.51 \ DD \ -633 \ 13 \ 44 \ 42 \ 420 \ 4253242.66 \ 210 \ 2.52 \ DD \ -658 \ 44 \ 41 \ 42 \ 420 \ 4253242.66 \ 210 \ 2.52 \ DD \ -658 \ 56 \ 44 \ 41 \ 42 \ 420 \ 4253242.66 \ 210 \ 2.52 \ DD \ -658 \ 56 \ 46 \ 46 \ 46 \ 46 \ 46 \ 46 \ 46$			10 Jan 06	2453746.37	440	3.90	DD	121	30
$ \begin{array}{cccccccccccccccccccccccccccccccccccc$			12 Jan 06	2453748.37	420	2.35	DD	57	30
$ \begin{array}{cccccccccccccccccccccccccccccccccccc$			14 Jan 06	2453750.37	320	2.42	DD	148	34
06 Feb 04     2453042.33     420     6.18     DD     -222     38       24 Aug 04     2453242.60     450     6.35     DD     -348     28       29 Aug 04     2453247.65     360     6.52     DD     448     26       03 Aug 05     2453586.54     480     6.52     DD     448     26       04 Aug 05     2453590.56     600     11.80     DD     389     20       07 Aug 05     2453590.56     600     11.80     DD     448     23       11 Aug 05     2453591.59     540     8.24     DD     486     23       11 Aug 05     245360.55     420     5.14     DD     433     37       02 Sep 05     245361.51     620     8.77     DD     8     29       15144     09 Dec 01     245254.40     340     38.95     DD     -568     15       01 Sep 05     2453615.55     420     44.51     DD     -528     24       30 Aug 05     2453615.55 </td <td></td> <td></td> <td>21 Jan 06</td> <td>2453757.34</td> <td>450</td> <td>4.07</td> <td>DD</td> <td>77</td> <td>31</td>			21 Jan 06	2453757.34	450	4.07	DD	77	31
24 Aug 04     2453242.60     450     6.35     DD     -348     28       29 Aug 04     2453247.65     360     5.41     DD     -152     45       03 Aug 05     2453586.54     480     6.52     DD     448     26       04 Aug 05     2453580.55     600     11.80     DD     -82     24       07 Aug 05     245359.55     600     10.74     DD     -142     27       24 Aug 05     245360.55     600     10.74     DD     -142     27       24 Aug 05     245361.51     620     8.77     DD     82     29       15144     09 Dec 01     2452253.38     290     32.23     DD     -568     15       10 Dec 01     2452254.40     340     38.95     DD     -631     15       03 Sep 05     2453615.55     610     81.1     DD     -558     14       01 Sep 05     2453615.56     630     12.27     DD     -532     24       30 Aug 05     24536	ι Cas	15089	04 Feb 04	2453040.34	180	1.91	DD	182	125
$\begin{array}{cccccccccccccccccccccccccccccccccccc$			06 Feb 04	2453042.33	420	6.18	DD	-222	38
$\begin{array}{cccccccccccccccccccccccccccccccccccc$			24 Aug 04	2453242.60	450	6.35	DD	-348	28
$\begin{array}{cccccccccccccccccccccccccccccccccccc$									
$\begin{array}{cccccccccccccccccccccccccccccccccccc$					480		DD	448	
06 Aug 05     2453589.65     600     11.80     DD     389     20       07 Aug 05     2453590.56     630     9.51     DD     -298     24       08 Aug 06     2453591.59     540     8.24     DD     486     23       11 Aug 05     2453594.55     460     10.74     DD     -142     27       24 Aug 05     2453607.55     420     5.14     DD     433     37       02 Sep 05     2453616.51     620     8.77     DD     8     29       15144     09 Dec 01     2452254.40     340     38.95     DD     -631     15       08 Feb 05     245361.55     420     17.71     DD     -558     15       01 Sep 05     245361.55     420     44.51     DD     -623     13       03 Sep 05     245361.54     680     8.01     DD     213     20       02 Sep 05     245361.54     680     8.01     DD     213     20       02 Sep 05     245361.54 </td <td></td> <td></td> <td></td> <td></td> <td></td> <td></td> <td></td> <td></td> <td></td>									
07 Aug 05     2453590.56     630     9.51     DD     -298     24       08 Aug 06     2453591.59     540     8.24     DD     486     23       11 Aug 05     2453590.55     460     10.74     DD     -142     27       24 Aug 05     2453607.55     420     5.14     DD     433     37       02 Sep 05     2453616.51     620     8.77     DD     8     29       15144     09 Dec 01     2452254.40     340     38.95     DD     -631     15       08 Feb 05     2453615.57     420     44.51     DD     -558     15       01 Sep 05     2453615.54     680     8.01     DD     213     20       02 Sep 05     2453615.64     680     8.01     DD     213     20       02 Sep 05     2453615.64     680     8.01     DD     213     20       02 Sep 05     2453615.64     680     8.01     DD     213     20       01 Sep 05     2453616.59									
$ \begin{array}{cccccccccccccccccccccccccccccccccccc$									
$ \begin{array}{cccccccccccccccccccccccccccccccccccc$									
$\begin{array}{cccccccccccccccccccccccccccccccccccc$									
$\begin{array}{cccccccccccccccccccccccccccccccccccc$									
$ \begin{array}{cccccccccccccccccccccccccccccccccccc$									
$\begin{array}{cccccccccccccccccccccccccccccccccccc$		15144							
$\begin{array}{cccccccccccccccccccccccccccccccccccc$		10111							
$\begin{array}{cccccccccccccccccccccccccccccccccccc$									
$\begin{array}{cccccccccccccccccccccccccccccccccccc$									
$\begin{array}{cccccccccccccccccccccccccccccccccccc$									
$\begin{array}{cccccccccccccccccccccccccccccccccccc$									
$\begin{array}{cccccccccccccccccccccccccccccccccccc$	21 Per	18296							
9 Tau   22374   02 Feb 04   2453038.30   190   18.51   DD   523   24     23 Aug 05   2453606.61   250   19.28   DD   -195   18     56 Tau   27309   01 Dec 01   2452245.51   310   3.01   DD   -693   72     11 Dec 01   2452255.51   370   5.19   DD   -615   49     17 Dec 01   2452261.47   400   5.78   DD   -768   56     06 Jan 02   2452281.42   420   4.90   DD   -681   50     12 Jan 03   2452652.41   280   4.41   DD   -717   61     24 Aug 04   2453242.66   210   2.52   DD   -654   86     31 Aug 04   2453549.63   260   2.80   DD   -714   90     16 Jan 03   2452656.40   330   3.58   DD   -625   46     13 Aug 05   2453597.67   530   6.81   DD   -775   40     03 Sep 05   2453617.64   490   5.15   DD   -574 </td <td>21101</td> <td>10270</td> <td></td> <td></td> <td></td> <td></td> <td></td> <td></td> <td></td>	21101	10270							
$\begin{array}{cccccccccccccccccccccccccccccccccccc$	0 Tau	22274	-						
$\begin{array}{cccccccccccccccccccccccccccccccccccc$	9 Iau	22374							
$\begin{array}{cccccccccccccccccccccccccccccccccccc$	56 Tau	27300							
$\begin{array}{cccccccccccccccccccccccccccccccccccc$	50 Iau	27309							
$\begin{array}{cccccccccccccccccccccccccccccccccccc$									
$\begin{array}{cccccccccccccccccccccccccccccccccccc$									
$\begin{array}{cccccccccccccccccccccccccccccccccccc$									
$\begin{array}{cccccccccccccccccccccccccccccccccccc$									
$\begin{array}{cccccccccccccccccccccccccccccccccccc$									
11 Aug 05     2453594.66     460     4.85     DD     -625     46       13 Aug 05     2453596.67     440     7.17     DD     -804     50       14 Aug 05     2453597.67     530     6.81     DD     -775     40       03 Sep 05     2453617.64     490     5.15     DD     -574     39       11 Ori     32549     02 Dec 01     2452246.52     610     1.44     md     172     46       08 Dec 01     2452252.40     520     1.27     nd     30     43       12 Dec 01     2452256.73     630     1.21     nd     171     37       05 Feb 04     2453053.46     440     0.97     nd     11     69       11 Jan 06     2453747.57     200     0.87     nd     -47     104       12 Jan 06     2453748.53     600     1.26     nd     -150     37			-						
$\begin{array}{cccccccccccccccccccccccccccccccccccc$									
$\begin{array}{cccccccccccccccccccccccccccccccccccc$									
11 Ori     32549     03 Sep 05     2453617.64     490     5.15     DD     -574     39       11 Ori     32549     02 Dec 01     2452246.52     610     1.44     md     172     46       08 Dec 01     2452252.40     520     1.27     nd     30     43       12 Dec 01     2452256.73     630     1.21     nd     171     37       05 Feb 04     2453041.45     500     1.37     md     44     42       17 Feb 04     2453053.46     440     0.97     nd     11     69       11 Jan 06     2453747.57     200     0.87     nd     -47     104       12 Jan 06     2453748.53     600     1.26     nd     -150     37									
11 Ori   32549   02 Dec 01   2452246.52   610   1.44   md   172   46     08 Dec 01   2452252.40   520   1.27   nd   30   43     12 Dec 01   2452256.73   630   1.21   nd   171   37     05 Feb 04   2453041.45   500   1.37   md   44   42     17 Feb 04   2453053.46   440   0.97   nd   11   69     11 Jan 06   2453747.57   200   0.87   nd   -47   104     12 Jan 06   2453748.53   600   1.26   nd   -150   37									
08 Dec 012452252.405201.27nd304312 Dec 012452256.736301.21nd1713705 Feb 042453041.455001.37md444217 Feb 042453053.464400.97nd116911 Jan 062453747.572000.87nd-4710412 Jan 062453748.536001.26nd-15037	44.6.3	00510							
12 Dec 012452256.736301.21nd1713705 Feb 042453041.455001.37md444217 Feb 042453053.464400.97nd116911 Jan 062453747.572000.87nd-4710412 Jan 062453748.536001.26nd-15037	11 Ori	32549							
05 Feb 042453041.455001.37md444217 Feb 042453053.464400.97nd116911 Jan 062453747.572000.87nd-4710412 Jan 062453748.536001.26nd-15037									
17 Feb 042453053.464400.97nd116911 Jan 062453747.572000.87nd-4710412 Jan 062453748.536001.26nd-15037									
11 Jan 062453747.572000.87nd-4710412 Jan 062453748.536001.26nd-15037									
12 Jan 06 2453748.53 600 1.26 nd -150 37			17 Feb 04	2453053.46					
			11 Jan 06	2453747.57					
16 Jan 06 2453752.56 550 1.49 md -186 39							nd		
			16 Jan 06	2453752.56	550	1.49	md	-186	<u>3</u> 9

Name	HD	Date	Julian Date	S / N	$\chi^2$	Detection	$B_l(G)$	σ(G)
		20 Jan 06	2453756.41	780	2.39	DD	-8	26
		21 Jan 06	2453757.39	590	1.22	nd	-96	33
		22 Jan 06	2453758.52	520	1.19	nd	66	57
	32650	09 Dec 01	2452253.55	370	1.15	nd	55	57
		10 Dec 01	2452254.54	400	0.84	nd	47	69
		05 Feb 04	2453041.48	390	0.95	nd	73	59
		12 Feb 04	2453048.46	420	0.87	nd	98	54
		10 Jan 06	2453746.56	500	1.00	nd	105	39
		13 Jan 06	2453749.58	510	1.14	nd	105	43
		19 Jan 06	2453755.53	390	1.14	nd	122	67
		21 Jan 06	2453757.50	480	1.07	nd	72	42
		22 Jan 06	2453758.40	430	0.76	nd	-42	63
		27 Nov 06	2454067.48	562	1.12	nd	29	27
		29 Nov 06	2454069.57	734	1.42	md	47	16
		30 Nov 06	2454070.54	866	1.04	nd	4	18
		14 Dec 06	2454084.55	684	0.83	nd	3	23
		11 Mar 07	2454171.34	1188	1.73	DD	0	14
		12 Mar 07	2454172.39	918	2.24	DD	91 20	18
		13 Mar 07	2454173.34	1439	2.37	DD	39 24	10
		14 Mar 07	2454174.38	1070	0.74	nd	24 47	16
	27607	15 Mar 07	2454175.36	862	1.78	md		19
	37687	17 Feb 04 17 Feb 05	2453053.42 2453419.45	130 120	4.57 5.63	DD DD	565 766	108 119
137 Tau	39317	01 Dec 01	2455419.45	330	5.05 1.11	nd	68	70
157 Tau	39317	12 Dec 01	2452245.55	410	1.11	DD	200	53
		12 Dec 01 10 Feb 05	2452250.52	490	1.60	DD	200	58
		23 Jan 06	2453759.39	360	1.16	nd	199	58 66
		23 Jan 06 24 Jan 06	2453760.41	330	1.48	md	129	73
		31 Jan 06	2453767.45	360	0.92	nd	-18	68
		01 Feb 06	2453768.38	390	1.84	DD	94	58
		03 Feb 06	2453770.45	460	1.38	nd	59	52
	40711	13 Feb 04	2453049.44	83	13.38	DD	-528	38
		08 Feb 05	2453410.48	100	1.64	md	-97	71
		09 Feb 05	2453411.50	44	1.29	nd	40	184
	43819	10 Dec 01	2452254.64	230	22.04	DD	631	31
		11 Dec 01	2452255.54	180	16.61	DD	642	34
		13 Dec 01	2452257.75	150	14.66	DD	724	43
		16 Dec 01	2452260.61	230	21.16	DD	93	30
		17 Dec 01	2452261.60	240	15.69	DD	-12	29
		06 Jan 02	2452281.56	200	17.04	DD	74	35
		04 Feb 06	2453771.47	230	21.50	DD	534	36
		05 Feb 06	2453772.46	340	29.00	DD	628	25
15 Cnc	68351	08 Dec 01	2452252.64	350	1.44	md	148	46
		11 Dec 01	2452255.63	370	1.38	md	70	47
		07 Feb 03	2452678.46	340	2.079	DD	276	41
		08 Feb 03	2452679.54	320	0.98	nd	124	62
		29 Jan 04	2453034.59	180	0.92	nd	-16	102
		13 Feb 04	2453049.48	250	1.09	nd	117	75
		14 Feb 04	2453050.54	300	0.86	nd	58	61
		23 Jan 06	2453759.55	350	1.16	nd	88	46
		24 Jan 06	2453760.57	300	1.29	nd	137	57
		25 Jan 06 29 Jan 06	2453761.55 2453765.50	400 210	1.06 1.24	nd nd	80 306	47 69
		29 Jan 06 31 Jan 06	2453765.50	370	1.24	nd	506 72	51
		01 Feb 06	2453767.50	400	1.13	nd	146	42
		01 Feb 06 02 Feb 06	2453768.50	400	1.29	md	140	42 37
		02 Feb 00 03 Feb 06	2453709.47	490	1.33	md	84	39
		03 Feb 06 07 Feb 06	2453770.30	490	1.15	nd	62	35
3 Hya	72968	10 Dec 01	2452254.69	300	7.73	DD	283	19
Jiiju	, 2700	10 Dec 01 13 Dec 01	2452257.60	200	9.34	DD	379	27
		15 Dec 01	2452259.61	200	8.58	DD	359	28
				. •				-

Name	HD	Date	Julian Date	S/N	$\chi^2$	Detection	$B_l$ (G)	σ(G)
		16 Dec 01	2452260.65	240	6.59	DD	300	23
		17 Dec 01	2452261.64	330	15.51	DD	338	17
		18 Dec 01	2452262.65	340	16.24	DD	390	16
		05 Jan 02	2452280.58	280	12.60	DD	375	20
		06 Jan 02	2452281.59	280	12.97	DD	378	19
		12 Jan 06	2453748.58	330	16.49	DD	389	16
		12 Jan 00 13 Jan 06	2453749.54	360	17.12	DD	427	16
		19 Jan 06	2453755.42	150	6.99	DD	430	35
		20 Jan 06	2453756.52	370		DD	376	
					16.84			15
45 I aa	00560	04 Feb 06	2453771.51	310	15.06	DD	390 420	18
45 Leo	90569	07 Dec 01	2452251.65	320	29.78	DD	430	23
		13 Dec 01	2452257.64	150	14.57	DD	311	43
		15 Dec 01	2452259.65	160	10.64	DD	71	40
		16 Dec 01	2452260.68	260	20.29	DD	171	24
		17 Dec 01	2452261.68	260	22.203	DD	541	23
		18 Dec 01	2452262.68	310	25.83	DD	154	22
		05 Jan 02	2452280.65	240	24.13	DD	438	27
		06 Jan 02	2452281.63	300	26.87	DD	382	27
		03 Feb 06	2453770.63	270	22.89	DD	465	27
		05 Feb 06	2453772.53	290	23.29	DD	195	26
	94427	07 Feb 03	2452678.55	120	8.71	DD	277	40
		21 Jan 04	2453026.65	64	3.81	DD	-534	94
		11 Feb 04	2453047.58	110	7.26	DD	356	41
		09 May 06	2453865.36	150	2.75	DD	-56	33
		18 May 06	2453874.39	100	5.79	DD	-358	55
		24 May 06	2453880.38	120	8.02	DD	-386	45
		28 May 06	2453884.36	110	6.76	DD	-403	57
		01 Jun 06	2453888.37	79	4.72	DD	-304	82
EP Uma	96707	10 Dec 01	2452254.74	290	1.51	md	10	38
	70707	10 Dec 01 11 Dec 01	2452255.67	320	1.67	DD	-2	31
		15 Dec 01	2452259.68	180	0.85	nd	50	66
		11 Jan 03						
			2452650.66	240	1.14	nd	41	44
		16 Jan 03	2452655.57	270	1.41	md	3	44
		19 Jan 03	2452658.68	180	1.44	md	24	63
		29 Jan 04	2453034.65	170	0.92	nd	-33	65
		01 Feb 04	2453037.67	160	1.23	nd	145	62
		02 Feb 04	2453038.63	170	1.45	md	13	75
		05 Feb 04	2453041.64	280	1.37	md	30	38
		08 Feb 04	2453044.64	250	1.44	md	-15	40
		13 Feb 04	2453049.63	310	2.16	DD	-48	33
		17 Feb 04	2453053.62	260	1.58	md	-17	40
		23 Jan 06	2453759.59	280	1.64	DD	-23	40
		24 Jan 06	2453760.61	260	0.87	nd	-2	47
		25 Jan 06	2453761.59	350	2.03	DD	-16	28
		31 Jan 06	2453767.58	340	0.97	nd	-42	33
		05 Feb 06	2453772.62	330	1.62	DD	28	32
		06 Feb 06	2453773.50	340	1.81	DD	59	33
		07 Feb 06	2453774.55	400	1.12	nd	-18	28
		08 Feb 06	2453775.49	330	1.73	DD	-29	29
65 Uma	103498	11 Dec 01	2452255.73	200	6.28	DD	-166	20
05 Oniu	105470	13 Dec 01	2452257.69	100	2.97	DD	-231	43
		15 Dec 01 15 Dec 01	2452259.72	100	2.97	DD	-231 -142	43
		15 Dec 01 15 Dec 01	2452259.72	100	2.87	DD DD	-142 -112	44
		15 Dec 01 16 Dec 01		170	2.26 4.44	DD DD	-112 16	43 24
			2452260.72					
		17 Dec 01	2452261.71	150	4.54	DD	88	26
		18 Dec 01	2452262.72	150	5.67	DD	183	27
		06 Jan 02	2452281.67	170	6.41	DD	176	25
		06 Feb 05	2453408.58	57	1.67	MD	388	143
		06 Feb 05	2453408.60	89	1.18	ND	202	153
		08 Feb 05	2453410.62	190	4.54	DD	33	28
		10 Feb 05	2453412.65	150	3.45	DD	-163	42

Name	HD	Date	Julian Date	S / N	$\chi^2$	Detection	$B_l$ (G)	σ(G)
		02 Feb 06	2453769.60	240	9.01	DD	169	19
		05 Feb 06	2453772.57	220	7.72	DD	-73	20
21 Com	108945	13 Dec 01	2452257.73	160	1.46	md	-130	139
		16 Dec 01	2452260.75	320	2.64	DD	-131	55
		17 Dec 01	2452261.75	330	2.73	DD	75	62
		18 Dec 01	2452262.75	340	2.79	DD	-108	53
		06 Jan 02	2452281.70	290	1.67	DD	204	60
		16 Jan 03	2452656.63	380	2.51	DD	-199	48
		07 Feb 03	2452678.63	340	2.29	DD	-238	55
		03 Feb 05	2453405.67	420	2.64	DD	-24	55
		08 Feb 05	2453410.66	440	2.19	DD	75	58
		08 Feb 05	2453410.69	270	1.50	DD	80	102
		16 Jan 06	2453752.66	320	2.14	DD	174 15	59 84
		19 Jan 06	2453755.57	310	1.85	DD		84
. Har	140110	20 Jan 06	2453756.58	440	3.66	DD	-70	43 21
$\omega$ Her	148112	03 Jul 01 28 Jul 01	2452094.40 2452119.41	700 330	3.60 1.75	DD DD	-204 -211	21 44
				620		DD DD		44 22
		16 Jul 03 20 Jul 03	2452837.39 2452841.39	420	2.96 1.58	DD DD	-181 -218	22 44
			2452851.38	420 590	2.07	DD DD	-218	44 31
		04 Aug 03 03 Aug 05	2453586.41	400	2.07	DD DD	-185	31
		05 Aug 05 05 Aug 05	2453588.39	710	3.11	DD DD	-175	20
		05 Aug 05 06 Aug 05	2453589.39	310	1.63	DD	-233	20 45
		00 Aug 05 07 Aug 05	2453590.40	700	2.38	DD	-233	43 24
		07 Aug 05 08 Aug 05	2453591.39	270	1.21	nd	-182	73
		15 Aug 05	2453598.38	670	3.35	DD	-182	20
		04 Sep 05	2453618.36	590	2.42	DD	-149	26
45 Her	151525	07 Jul 01	2452098.41	340	0.85	nd	-199	136
	151525	28 Jun 03	2452819.41	460	1.60	DD	-79	40
		30 Jun 03	2452821.39	180	0.99	nd	66	96
		07 Jul 03	2452828.42	300	0.77	nd	-63	90
		11 Jul 03	2452832.40	450	1.31	nd	-59	51
		21 Jul 03	2452842.38	380	1.25	nd	43	49
		29 Jul 03	2452850.37	470	1.81	DD	146	38
		15 Jan 04	2453020.70	180	0.63	nd	84	128
		08 Feb 04	2453044.72	350	1.21	nd	44	63
		14 Feb 04	2453050.71	370	1.35	md	40	58
		11 Jul 04	2453198.46	260	1.13	nd	-130	75
		12 Jul 04	2453199.47	410	1.37	md	98	46
		15 Jul 04	2453202.48	420	1.23	nd	0	45
		17 Jul 04	2453204.44	300	1.48	md	179	62
	171586	31 Jul 04	2453218.45	200	3.01	DD	-375	56
		06 Aug 04	2453224.46	140	1.59	DD	-371	93
		13 Aug 04	2453231.41	220	3.84	DD	-96	55
		01 Jun 06	2453888.49	200	2.54	DD	-40	51
	101000	03 Jun 06	2453890.52	230	2.98	DD	-39	46
	171782	05 Aug 04	2453223.45	120	1.44	md	-200	99
		12 Aug 04	2453230.44	93	0.86	nd	-290	276
		28 Aug 05	2453611.41	100	1.69	DD	-386	118
		30 Aug 05	2453613.37	160	2.57	DD	-333	78
		01 Jun 06	2453888.53	80	1.28	nd	-668	194
10 J	170507	04 Jun 06	2453891.51	100	1.17	nd	-214	144
19 Lyr	179527	18 Jul 01	2452109.42	250	1.92	DD	78 156	79 46
		06 Jul 03	2452827.49	310	1.75	DD	156	46 75
		08 Jul 03	2452829.51	230	1.46	md DD	-21	75 59
		09 Jul 03	2452830.52	270 240	2.11 1.28	DD nd	-173 85	59 92
		27 Jul 03	2452848.37	240 340		nd md		
		04 Aug 05	2453587.41	340 470	1.52 2.44	md DD	137	45 35
		12 Aug 05 13 Aug 05	2453595.45 2453596.39	470 430	2.44 3.78	DD DD	113 -42	35 42
		13 Aug 05 14 Aug 05	2453590.39	430 490	3.38	DD DD	-42 -127	42 31
		17 Aug 05	27JJJJ71.37	+20	5.50	עע	-12/	51

$\begin{array}{c c c c c c c c c c c c c c c c c c c $	Vame	HD	Date	Julian Date	S / N	$\chi^2$	Detection	$B_l$ (G)	σ(G)
$ \begin{array}{c ccccccccccccccccccccccccccccccccccc$			14 Aug 05	2453597.43		3.22	DD		31
$ \begin{array}{c} 4 \ \ \ \ \ \ \ \ \ \ \ \ \ \ \ \ \ \ $			23 Aug 05	2453606.38	350	2.36	DD	-21	52
$\kappa \operatorname{Psc} \begin{array}{ccccccccccccccccccccccccccccccccccc$	Cyg	183056	24 Jul 01	2452115.49	270	6.34	DD	-46	90
$\kappa \operatorname{Psc} 220825 \begin{array}{cccccccccccccccccccccccccccccccccccc$			24 Jun 03	2452815.53			DD	-341	85
$ \begin{array}{c} 05  {\rm Aug}  05 & 2453588.43 & 490 & 3.48 & {\rm DD} & 237 \\ 06  {\rm Aug}  05 & 2453589.47 & 430 & 8.79 & {\rm DD} & -265 \\ 12  {\rm Aug}  05 & 2453595.42 & 580 & 11.48 & {\rm DD} & -254 \\ 13  {\rm Aug}  05 & 2453596.51 & 520 & 9.14 & {\rm DD} & -259 \\ 14  {\rm Aug}  05 & 2453597.47 & 550 & 3.92 & {\rm DD} & 226 \\ 14  {\rm Aug}  05 & 2453597.47 & 550 & 3.92 & {\rm DD} & 226 \\ 14  {\rm Aug}  05 & 2453598.41 & 470 & 9.26 & {\rm DD} & -291 \\ 30  {\rm Aug}  05 & 2453615.40 & 580 & 3.77 & {\rm DD} & 290 \\ 204411 & 04  {\rm Jul}  03 & 2452825.56 & 340 & 6.026 & {\rm DD} & -37 \\ 07  {\rm Jul}  03 & 2452825.56 & 340 & 6.026 & {\rm DD} & -33 \\ 21  {\rm Jul}  04 & 2453208.57 & 210 & 4.64 & {\rm DD} & -25 \\ 23  {\rm Jul}  04 & 2453208.57 & 210 & 4.64 & {\rm DD} & -25 \\ 23  {\rm Jul}  04 & 2453591.43 & 210 & 4.97 & {\rm DD} & -9 \\ 15  {\rm Aug}  05 & 2453694.65 & 260 & 4.81 & {\rm DD} & -87 \\ 08  {\rm Aug}  05 & 2453694.65 & 260 & 4.81 & {\rm DD} & -87 \\ 10  {\rm May}  06 & 2453880.56 & 480 & 13.57 & {\rm DD} & -28 \\ 27  {\rm May}  06 & 2453893.63 & 420 & 7.58 & {\rm DD} & -75 \\ 10  {\rm May}  06 & 2453893.63 & 420 & 7.58 & {\rm DD} & -75 \\ 44  {\rm Jul}  03 & 2452815.62 & 280 & 9.19 & {\rm DD} & 156 \\ 14  {\rm Jul}  04 & 2453201.53 & 410 & 7.23 & {\rm DD} & 350 \\ 21  {\rm Jul}  04 & 2453209.61 & 160 & 4.64 & {\rm DD} & -31 \\ 02  {\rm Aug}  05 & 2453591.61 & 160 & 4.64 & {\rm DD} & -31 \\ 02  {\rm Aug}  05 & 2453893.62 & 480 & 8.11 & {\rm DD} & -207 \\ \end{array}$			02 Aug 05	2453585.47	530	3.93	DD	281	47
$\kappa  Psc \qquad 220825 \begin{array}{cccccccccccccccccccccccccccccccccccc$			04 Aug 05	2453587.44					60
$\kappa \operatorname{Psc} 220825 0 5 2453595.42 580 11.48 DD -254 13 Aug 05 2453596.51 520 9.14 DD -259 14 Aug 05 2453597.47 550 3.92 DD 226 14 Aug 05 2453597.47 550 3.92 DD 226 14 Aug 05 2453597.56 580 4.68 DD 268 15 Aug 05 2453613.41 470 9.26 DD -291 30 Aug 05 2453615.40 580 3.77 DD 290 204411 04 Jul 03 2452825.56 340 6.026 DD -37 07 Jul 03 2452825.56 340 6.026 DD -37 07 Jul 03 2452825.56 340 6.026 DD -33 21 Jul 04 2453208.57 210 4.64 DD -25 23 Jul 04 2453210.48 210 4.00 DD -87 08 Aug 05 2453591.43 210 4.97 DD -9 15 Aug 05 2453607.39 320 6.95 DD -82 08 May 06 2453864.65 260 4.81 DD -87 10 May 06 2453864.65 260 4.81 DD -87 10 May 06 2453883.55 280 6.16 DD -33 24 May 06 2453893.63 420 7.58 DD -75 NA 24 May 06 2453893.63 420 7.58 DD -75 NA 24 May 06 2453893.63 420 7.58 DD -75 NA 24 May 06 2453893.63 420 7.58 DD -75 NA 24 May 06 2453893.63 420 7.58 DD -75 NA 24 May 06 2453893.63 420 7.58 DD -75 NA 24 May 06 2453893.63 420 7.58 DD -191 24 Jun 03 2452815.62 280 9.19 DD 156 14 Jul 04 2453201.53 410 7.23 DD 350 21 Jul 04 2453208.60 290 5.61 DD 345 22 Jul 04 2453209.61 160 4.64 DD -31 02 Aug 05 2453585.62 480 8.11 DD -31 02 Aug 05 2453585.62 480 8.11 DD -207$			05 Aug 05	2453588.43	490		DD	237	52
$\kappa \operatorname{Psc} \begin{array}{ccccccccccccccccccccccccccccccccccc$			06 Aug 05	2453589.47	430	8.79	DD	-265	61
$\kappa \operatorname{Psc} \begin{array}{ccccccccccccccccccccccccccccccccccc$			12 Aug 05	2453595.42	580	11.48	DD	-254	46
$\kappa \operatorname{Psc} \begin{array}{ccccccccccccccccccccccccccccccccccc$			13 Aug 05	2453596.51	520	9.14	DD	-259	49
$\kappa \operatorname{Psc} \begin{array}{ccccccccccccccccccccccccccccccccccc$			14 Aug 05	2453597.47	550	3.92	DD	226	43
$\kappa \operatorname{Psc} \begin{array}{ccccccccccccccccccccccccccccccccccc$			14 Aug 05	2453597.56	580	4.68	DD	268	43
$\kappa \operatorname{Psc} \begin{array}{ccccccccccccccccccccccccccccccccccc$			15 Aug 05	2453598.41	470	9.26	DD	-291	55
$\kappa \operatorname{Psc} 220825 \begin{array}{cccccccccccccccccccccccccccccccccccc$			30 Aug 05	2453613.41	540	9.34	DD	-177	45
$\kappa \operatorname{Psc} 220825 \begin{array}{cccccccccccccccccccccccccccccccccccc$			01 Sep 05	2453615.40	580	3.77	DD	290	42
$\kappa \operatorname{Psc} 220825 \begin{array}{cccccccccccccccccccccccccccccccccccc$		204411	04 Jul 03	2452825.56	340	6.026	DD	-37	12
$\kappa \operatorname{Psc} \begin{array}{ccccccccccccccccccccccccccccccccccc$			07 Jul 03	2452828.58	370	9.37	DD	-33	14
$\kappa \operatorname{Psc} \begin{array}{ccccccccccccccccccccccccccccccccccc$			21 Jul 04	2453208.57	210	4.64	DD	-25	20
$\kappa \operatorname{Psc} \begin{array}{ccccccccccccccccccccccccccccccccccc$			23 Jul 04	2453210.48	210	4.00	DD	-87	19
$\kappa \operatorname{Psc} \begin{array}{ccccccccccccccccccccccccccccccccccc$			08 Aug 05	2453591.43	210	4.97	DD	-9	20
$\kappa \operatorname{Psc} \begin{array}{ccccccccccccccccccccccccccccccccccc$			15 Aug 05	2453598.45	450	9.86	DD	-68	9
$\kappa \operatorname{Psc} \begin{array}{ccccccccccccccccccccccccccccccccccc$			24 Aug 05	2453607.39	320	6.95	DD	-82	13
$ \begin{array}{c ccccccccccccccccccccccccccccccccccc$			08 May 06	2453864.65	260	4.81	DD	-87	16
$\kappa \operatorname{Psc} 220825 \begin{array}{cccccccccccccccccccccccccccccccccccc$			10 May 06	2453866.66	310	3.13	DD	-3	13
$\begin{array}{c ccccccccccccccccccccccccccccccccccc$			24 May 06	2453880.56	480	13.57	DD	-28	9
$\begin{array}{c ccccccccccccccccccccccccccccccccccc$			27 May 06	2453883.55	280	6.16	DD	-88	14
24 Jun 032452815.622809.19DD15614 Jul 042453201.534107.23DD35021 Jul 042453208.602905.61DD34522 Jul 042453209.611604.64DD-3102 Aug 052453585.624808.11DD-207			06 Jun 06	2453893.63	420	7.58	DD	-75	10
14 Jul 042453201.534107.23DD35021 Jul 042453208.602905.61DD34522 Jul 042453209.611604.64DD-3102 Aug 052453585.624808.11DD-207	Psc	220825	03 Jul 01	2452094.60	220	4.85	DD	-191	57
21 Jul 042453208.602905.61DD34522 Jul 042453209.611604.64DD-3102 Aug 052453585.624808.11DD-207			24 Jun 03	2452815.62	280	9.19	DD	156	42
22 Jul 04 2453209.61 160 4.64 DD -31 02 Aug 05 2453585.62 480 8.11 DD -207			14 Jul 04		410	7.23	DD	350	29
02 Aug 05 2453585.62 480 8.11 DD -207			21 Jul 04	2453208.60	290	5.61	DD	345	35
			22 Jul 04	2453209.61	160	4.64	DD	-31	70
			02 Aug 05	2453585.62	480	8.11	DD	-207	23
04 Aug 05 2453587.60 450 15.50 DD 141			04 Aug 05	2453587.60	450	15.50	DD	141	25
05 Aug 05 2453588.55 520 5.36 DD -285				2453588.55		5.36			22
06 Aug 05 2453589.62 590 18.08 DD 133				2453589.62	590	18.08	DD	133	21
07 Aug 05 2453590.52 550 14.61 DD 299				2453590.52	550	14.61	DD	299	20
15 Aug 05 2453598.58 450 6.01 DD -317			15 Aug 05	2453598.58	450	6.01	DD	-317	25
24 Aug 05 2453607.51 300 7.93 DD 263			24 Aug 05	2453607.51	300	7.93	DD	263	38