

# Theory of Lubrication due to Poly-Electrolyte Polymer Brushes

J. B. Sokoloff

Department of Physics and  
Center for Interdisciplinary Research on Complex Systems  
Northeastern University, Boston, Massachusetts 02115, U.S.A.,  
E-mail address: j.sokoloff@neu.edu

November 30, 2018

## Abstract

It is shown using the mean field theory of Miklavic Marcelja that it should be possible for osmotic pressure due to the counterions associated with the two polyelectrolyte polymer brush coated surfaces (in the absence of excess salt) to support a reasonable load (i.e., about  $10^5 Pa$ ) with the brushes held sufficiently far apart to prevent entanglement of polymers belonging to the two brushes, thus avoiding large static and dry friction due to this entanglement.

# 1 Introduction

Polymer brush coatings on solid surfaces provide very effective lubrication, in the sense that they are able to support significant load (pushing the surfaces together), but have exceedingly low friction coefficients[1]. Human and animal joints are known to exhibit very low friction and wear. The outer surface of the cartilage coating these joints have polymeric molecules protruding from them[2, 3, 4, 5, 6, 7, 8, 9, 10, 11, 12, 13, 14]. This suggests the strong possibility that their very effective lubrication is a result of polymer brush lubrication. It has been shown that at sufficiently small loads, polymer brush coated surfaces can slide relative to each other with the bulk of the brushes not in contact[15]. If the surfaces are far enough apart under such loads, the load will be supported almost entirely by osmotic pressure in the thin interface region separating the brushes, which possesses only a monomer concentration in the dilute concentration regime. As a consequence, there will be little entanglement of the polymers belonging to the two brushes (i.e., penetration of polymers belonging to one brush into the second brush). It was argued in Ref. [15] that it is entanglement of polymers brushes that

likely leads to static and slow sliding speed limit kinetic friction that saturates at a nonzero value in the limit of zero sliding velocity (i.e., dry friction) of polymer brush coated surfaces. It is reasonable to expect that there should be little wear as well when there is little entanglement. One may speculate that if the cartilage's surface were lubricated by the polymer brush mechanism described above, osteoarthritis, that occurs when the cartilage in a joint wears away, would not occur if the cartilage's polymeric coating were to remain intact.

In this article, Ref. [15] will be extended to poly-electrolyte brushes. The discussion in Ref. [15] deals with static and slow speed kinetic friction, and not the purely viscous kinetic friction that occurs at high sliding speeds. Since the polymers hyaluronan or lubricin, which coat the cartilage in human and animal joints, are charged, it is necessary to consider polyelectrolyte brushes, whose equilibrium properties have been studied using mean field theory by Zhulina, et. al.[16], Misra[17] and Miklavic[18], and Pincus and Tamashiro, et. al.[19]. Polyelectrolyte polymer brushes should be even more effective lubricants than neutral polymer brushes discussed above because there will

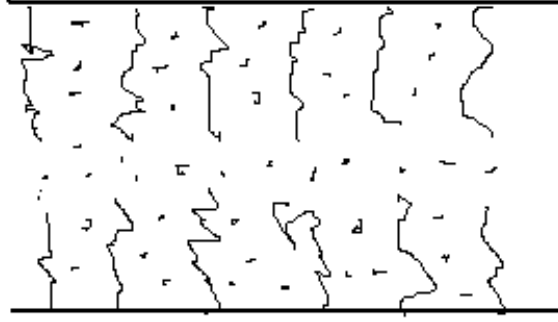


Figure 1: The geometry of two polyelectrolyte polymer brush coated surfaces with the load pushing the surfaces together supported by osmotic pressure due to counterions in the interface regions separating the tops of the brushes is illustrated schematically. The dots located among the polymer chains and in the interface region between the two brushes represent the counterions.

be additional osmotic pressure produced by the counter ions always present in polyelectrolyte solutions to support the load. In this article, the possibility that counterions present in a thin interface region separating two polymer brushes might be able to support all of the load, without the tops of the brushes being in contact, as illustrated in Fig. 1.

The height of a neutral polymer brush is determined by a competition between the polymer's elasticity (of entropic origin) and the mutual repulsion

that occurs in a good solvent between the monomers making up the polymers of the brush. In contrast, for polyelectrolyte brushes, the brush height can be dominated by a competition between the polymer elasticity and the counterion entropy[19]. As discussed by Pincus[19], in the absence of excess salt, the presence of counterions between two charged plates, as well as plates coated by charged polymers, will provide osmotic pressure to support the load which falls off only as a low power of the plate separation. In this article, the possibility that osmotic pressure due to counterions might be able to support a reasonably large load, with the brushes held far enough apart to prevent static friction due to entanglement of the polymers belonging to the two brushes of the type discussed in Ref. [15].

The present treatment of lubrication due to polyelectrolyte polymer brushes is based on the theory of Miklavic and Marcelja[18], which is an extension of the analytic mean field theory due to Milner, et. al.[21]. As has been shown in several treatments of the subject[20], using numerical treatments of mean field theory and molecular dynamics, the analytic treatment of mean field theory[21] is only accurate for relatively stiff polymer brushes, for which the

brush height is large compared to the single polymer radius of gyration  $N^{1/2}a$ , where  $a$  is the monomer length. Since for good solvents this is a useful limit to consider, a treatment based on analytic mean field theory is expected to give accurate results in the important case of relatively dense polymer brushes with relatively strong repulsions between their monomers. Ref. [15] pointed out that the analytic mean field theory may also break down for the highly compressed polymer brushes in many experimental studies. Nevertheless, it is still useful to study the consequences of this theory. First of all, analytic mean field theory is valid for brushes which are not so highly compressed. Furthermore, analytic mean field theory is still expected to show important trends as the brushes are compressed[15], which are consistent with experiment. Therefore, a theoretical study of lubrication by polymer brushes based on mean field theory is expected to be a good starting point in an effort to understand lubricating properties of polymer brushes. In section 2, the mean distance that a polymer belonging to one of the brushes is able to extend into the interface region separating the two brushes is estimated. If the plates are sufficiently far apart so that the interface region separating the tops of the

brushes is wider than this distance, polymers from one brush will be unlikely to penetrate into the second. In section 3, the question of how much load can be supported by osmotic pressure due to counterions (i.e., with no excess salt present) is studied. A solution containing only counterions in the interface region is shown to lead to osmotic pressure which can supports loads as high as  $10^5 Pa$ .

## **2 Estimate of the Brush spacing for which Static Friction due to Brush Entanglement will Not Occur**

The most important advantage of polyelectrolyte brushes as lubricants is that the osmotic pressure due to counterions might, under the right conditions be able to support the load, allowing the brush coated surfaces to slide without the bulk of the brushes being in actual contact, and hence, with negligible friction. In order to calculate the separation of the two brushes at which friction due to entanglement of polymers belonging to one brush in the other brush occurs and to calculate the contribution to the repulsion of two polyelectrolyte brushes due to osmotic pressure due to the counterions at

this separation, we will use the analytic mean field theory of a polyelectrolyte brush problem due to Miklavic and Marcelja[18]. In their treatment of the problem, they write Poisson's equation

$$\frac{d^2\psi}{dz^2} = 4\pi\rho(z) - (4\pi f e/\epsilon)\phi(z), \quad (1)$$

in the Debye-Huckel approximation for the electrostatic potential due to the charged polymers making up the brush, screened by the counterions,  $\psi$ , where  $\rho(z)$  is the ionic charge density,  $z$  is the distance from the lower surface,  $\phi(z)$  is the monomer density profile of the brush (or brushes, if there are two of them in contact or nearly in contact) and  $f$  is the charge in units of the electron charge  $e$  per monomer. The charge per monomer  $f$  has a maximum value because of Manning condensation[22]. If the charge spacing on the polymer is less than the Bjerrum length, there will be Manning condensation[22], which means that some of the counterions will condense onto the polymer, until its charge density is reduced to the point that the charge spacing becomes equal to a Bjerrum length for monovalent counterions. Then, since the Bjerrum length,  $e^2/(\epsilon k_B T)$  in water is 7.02 Angstroms for a solvent with a dielectric constant comparable to that of water, the largest possible value of  $f$  is the

ratio of a monomer spacing to a Bjerrum length, or 0.712, if we assume the value for the monomer spacing from Ref. [24] of  $5A^\circ$ . Since we want the polymer brushes to behave as polymer brushes in a good solvent, we want the charge per monomer to be sufficiently small so that there are not too many counterions condensed on the polymers, in order to prevent possible collapse of the brushes due to interaction of dipole moments resulting from counterions condensed on the charged monomers[23]. Milner, et. al. [21] and Miklavic and Marcelja[18] show that in mean field theory the height of the  $n^{th}$  monomer on a polymer in a brush,  $z_n$  satisfies the differential equation

$$d^2 z_n / dn^2 = (a^2 / k_B T) (\partial V(z_n) / \partial z_n), \quad (2)$$

where for polyelectrolyte brushes  $V(z_n)$  is the potential acting on the  $n^{th}$  monomer, due in the present case to both hard core intermonomer forces and electrostatic forces. A discussion of the application of Miklavic and Marcelja's theory in the Debye-Huckel approximation to the calculation of the load supported by polyelectrolyte polymer brushes, when there is excess salt in solution is given in the appendix.

If  $j_1$  monomers belonging to a polymer are either pulled out or thermally

fluctuate out of a brush, the solution for  $z_n$  as a function of  $n$  [i.e., Eq. (8A)] becomes

$$z_n = (h/\cos(\omega j_1))\cos(\omega n), \quad (3)$$

where  $j_1$  is the value of  $n$  such that for  $n < j_1$ ,  $z_n > h$ [15]. For  $z_n > h$  the "force" in the "equation of motion" is no longer determined by  $-(A - Bz^2)$ , but by the electrostatic potential  $\psi(z)$  outside of the brush, which is a smooth function of  $z$ . Then for  $n < j_1$ ,  $z_n$  is given by  $z_n = f(n)$ , where  $f(n)$  represents the solution to the "equation of motion" with the potential given by  $-\psi(z)$  instead of  $-(A - Bz^2)$ . If  $j_1 \ll N$  (a condition for the validity of mean field theory), we may expand  $f(n)$  to lowest order in  $n$  for  $n < j_1$ . Hence,

$$h = z_{j_1} = f(j_1) \approx f(0) + f'(0)j_1 = z_0 + f'(0)j_1,$$

or

$$z_0 = h - f'(0)j_1. \quad (4)$$

We must require that  $z_n$  and  $dz_n/dn$  be continuous at  $n = j_1$ . It follows from Eq. (3) that

$$\left. \frac{dz_n}{dn} \right|_{n=0} \approx f'(0) = -h\omega \tan(\omega j_1) \approx -h\omega^2 j_1. \quad (5)$$

This implies that  $z_0 \approx h + h\omega^2 j_1^2$ , and hence,  $dz_0 = 2h\omega^2 j_1 dj_1$ . As in Ref. [15], we use the fact that  $(k_B T/a^2)(dz_n/dn)|_{n=0}$  is the tension that must be applied to the free end of the polymer in order to pull it out of the brush to calculate the work needed to pull  $j_1$  monomers of this polymer out of the brush,

$$\Delta F = ((k_B T/a^2) \int_h^{z_0} (dz_n/dn)|_{n=0} dz_0 = (2/3)k_B T(h\omega^2/a)^2 j_1^3. \quad (6)$$

From Eq. (5) we obtain the probability that  $j_1$  monomers stick out of the polymer into the interface region.

$$P = \exp(-(2/3)(h\omega^2/a)^2 j_1^3) \quad (7)$$

or using the fact that  $h\omega^2 j_1^2 = z_0 - h$  [which is given under Eq. (5)], we find that

$$P = \exp[-(\frac{z_0 - h}{\xi})^{3/2}], \quad (8)$$

where  $\xi/h = (3/\pi)^{2/3}(N^{1/2}a/h)^{4/3}$ . We expect that we will get extremely low friction, only if the polymers that fluctuate out of one brush do not extend so far that they get entangled in the second polyelectrolyte brush, because that will result in static friction and relatively large kinetic (i.e., nonviscous)

friction. For  $D - 2h = z_0 - h \gg \xi$ , there will be no static friction due to entanglement of polymers belonging to one brush in the second. Using the parameters  $N=1300$ ,  $a = 5A^o$  and  $h = 500A^o$  in the formula for  $\xi$  under Eq. (8), we find that we must have  $z_0 - h \geq 125A^o$ . In fact, numerical work on neutral polymer brushes[20, 25] shows that the monomer density is generally quite small in the tails on the monomer density distribution of length  $\xi$ , implied by Eq. (8), and there is every reason to assume that the same will be true for charged polymers as well, making it likely that it is not necessary for  $z_0 - h$  to be much larger than  $\xi$  in order for the monomer density in the tails to be in the dilute regime[15].

### **3 Load Carrying Ability of Polyelectrolyte Brushes in the Absence of Excess Salt**

Since in the absence of excess salt, the counterion contribution to the osmotic pressure falls off quite slowly with plate separation[19], the possibility will be explored here that a reasonably large load can be supported by osmotic pressure while the plates are sufficiently far apart to prevent entanglement of the polymers belonging to the two brushes. Therefore, let us now consider

the situation in which there is no excess salt. In this situation, we must use exact solutions of the Poisson-Boltzmann equation because Debye-Huckel theory does not accurately describe the problem, even in the weak potential limit[19, 26]. In the interface region (i.e.,  $h < z < D - h$ ), the electrostatic potential must be a solution of the Poisson-Boltzmann equation

$$d^2\psi/dz^2 = -4\pi n_0 \ell_B e^{\ell_B \psi}, \quad (9)$$

where  $n_0$  is the counter-ion density midway between the plates, i.e., at  $z=D/2$ [26]. The exact solution to Eq. (9) for this geometry in the interface region between the two polymer brushes may be used to estimate the counterion contribution to the osmotic pressure supporting the load. The two polymer brushes may be formally replaced by two equally charged flat plates a distance  $D-2h$  apart may be applied to this problem if we impose the boundary condition that  $-d\psi/dz|_{z=h} = \sigma_e$  as required by Gauss's law), where  $\sigma_e$  is the total charge (polymer charge plus counterion charge) contained within the brush (i.e., in the region  $0 < z < h$ ). This solution is[26]

$$\psi = \ell_B^{-1} \log(\cos^2 k_0(z - D/2)), \quad (10)$$

where  $k_0^2 = 2\pi n_0 \ell_B$ , and the counterion density is given by

$$n = n_0 e^{-\ell_B \psi} = \frac{n_0}{\cos^2 k_0 (z - D/2)}. \quad (11)$$

Since

$$\int_h^{D-h} dz n(z) = n_0 \int_h^{D-h} \frac{dz}{\cos^2 k_0 (z - D/2)} = (2n_0/k_0) \tan k_0 (D/2 - h) = 2\sigma_e, \quad (12)$$

$$\tan k_0 (D/2 - h) = 2\pi \sigma_e \ell_B / k_0, \quad (13)$$

for  $k_0 \sigma_e / n_0 \gg 1$ , we get the maximum possible value of  $k_0$ , which gives the maximum value of  $n_0$ , namely,  $k_0 = [\pi / (D - 2h)]$ . From the definition of  $k_0$  below Eq. (10), it follows that the largest possible value of

$$n_0 = (\pi/2) \frac{1}{\ell_B (D - 2h)^2}, \quad (14)$$

which gives for the counterion contribution to the osmotic pressure

$$P_{osm} = k_B T n_i = (\pi/2) \frac{k_B T}{\ell_B (D - 2h)^2}. \quad (15)$$

For a reasonable value of the parameter  $(1/2)D-h$ , such as  $50A^0$ , we find that  $P_{osm} = 0.9 \times 10^5 N/m^2$ , and it is inversely proportional to the square of the spacing between the brushes.

Since we cannot be assured that the right hand side of Eq. (15) will be much greater than one, we must exactly integrate Eq. (1) to determine  $k_0$ . The Poisson-Boltzmann equation for the case of no excess salt can be written as[19]

$$\frac{d^2\bar{\phi}}{dz^2} = -4\pi\ell_B[n_0e^{-\bar{\phi}} - f\phi(z)], \quad (16)$$

where  $\bar{\phi} = e^2\psi/(\epsilon k_B T)$ . In order to make it possible to integrate Eq. (16), we will approximate  $\phi(z)$  by the step function  $\phi(z) = (N/h)\sigma\theta(h-z)$ , where  $\theta(x) = 1$  for  $x > 0$  and 0 for  $x < 0$ . This is a reasonable approximation because we are considering polymer brushes which are compressed because they are supporting a load, and it is well known that under such circumstances, the parabolic density profile of the uncompressed brush gets flattened into a form that is not too different from the step function form given above[15, 21].

Partially integrating Eq. (16) we get

$$\begin{aligned} \left(\frac{d\bar{\phi}}{dz}\right)^2 &= \left(\frac{d\bar{\phi}}{dz}\Big|_{z=h}\right)^2 + 8\pi\ell_B n_0(e^{-\bar{\phi}(z)} - e^{-\bar{\phi}(h)}) + (8\pi\ell_B N\sigma f/h)[\bar{\phi}(z) - \bar{\phi}(h)] = \\ &8\pi\ell_B n_0(e^{-\bar{\phi}(z)} - 1) + 8\pi\ell_B N\sigma f/h[\bar{\phi}(z) - \bar{\phi}(h)]. \end{aligned} \quad (17)$$

for  $z$  between  $h$  and  $D-h$ , using Eqs. (10-13) to simplify this expression. For  $z > h$ ,  $\bar{\phi}(z) = \ln(\cos^2 k_0(z - D/2))$  the solution described in Eqs. (10-13)[26].

Thus, by doing the integral

$$\int_{\bar{\phi}(h)}^{\bar{\phi}(z)} \frac{d\bar{\phi}}{[(e^{-\bar{\phi}} - 1) + \phi_0(\bar{\phi} - \bar{\phi}(h))]^{1/2}} = 2k_0(z - h) \quad (18)$$

for  $z < h$ , where  $\phi_0 = K_0^2/k_0^2$ , where  $K_0^2 = 2\pi\ell_B fN\sigma/h$ , we can obtain the functional form of  $\bar{\phi}(z)$ . Since we are considering the case of no excess salt, the only ions present between the plates to screen the polyelectrolyte charge are the counterions. Hence the total charge between the plates, which consists of the sum of the charge on the polyelectrolyte brushes and the counterion charge, is zero. Applying Gauss's law, using the fact that symmetry demands that the electric fields at both plates are equal in magnitude and opposite in direction, we find that the electric field at the plates is zero. Then we must demand that at the location of the lower plate,  $z=0$ ,  $d\bar{\phi}(z)/dz = 0$ . We can find  $\bar{\phi}(z=0)$  by setting  $z=0$  in Eq. (17), and setting  $d\bar{\phi}(z)/dz|_{z=0} = 0$ . We may then determine  $\bar{\phi}(z)$  by integrating Eq. (18). Because the charge density of a polyelectrolyte brush is quite large, we may assume that  $(K_0/k_0)^2 \gg 1$ , since from the definitions of  $k_0$  and  $K_0$  under Eqs. (10) and (18), respectively, this ratio is equal to the ratio unscreened charge density,  $fN\sigma/h$ , of the polymer brush to the counterion charge density at the point midway between

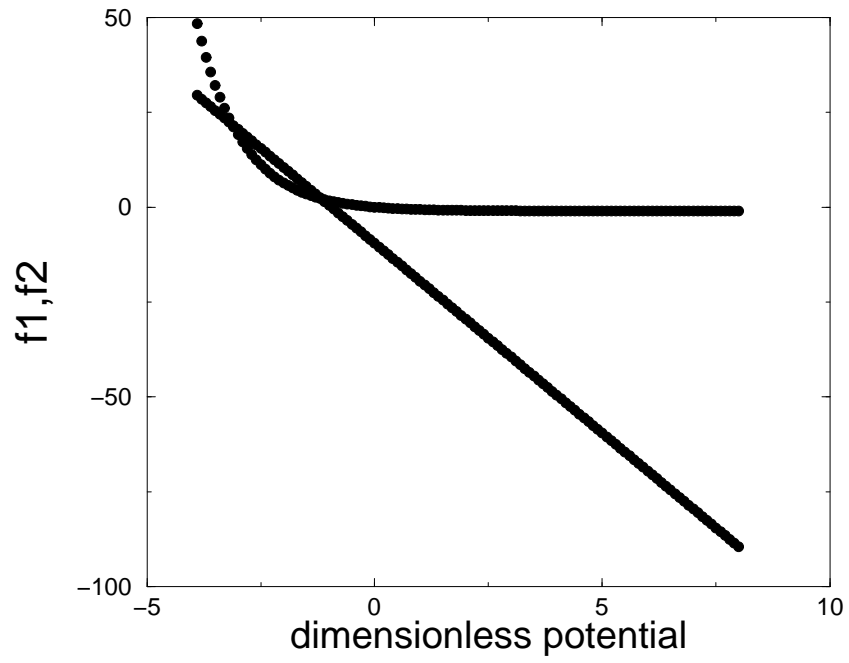


Figure 2: The functions  $f1 = e^{-\bar{\phi}} - 1$  and  $f2 = \phi_0(\bar{\phi}(D/2 - h) - \bar{\phi})$  are plotted versus the dimensionless potential  $\bar{\phi}$  for  $k_0 D/2 = 1$ ,  $h/(D/2) = 0.9$  and  $\phi_0 = 53.3$ . All quantities are dimensionless.

the plates (i.e., at  $z=D/2$ ),  $n_0$ . A graphical solution for  $\bar{\phi}(0)$  is illustrated in Fig. (2) for a reasonably large value of  $\phi_0 = (K_0/k_0)^2$  is shown in Fig. (2). We see that there exist two solutions for  $\bar{\phi}(0)$ , one with  $\bar{\phi}(0)$  close to  $\bar{\phi}(h)$  and one with  $|\bar{\phi}(0)| \gg |\bar{\phi}(h)|$ . Since in the large  $\phi_0$  limit, we expect the charge residing on the polymers within the polymer brushes to be highly screened, we do not expect  $\bar{\phi}(0)$  and  $\bar{\phi}(h)$  to differ by very much. Therefore, the latter solution is the physically correct solution and the solution with  $|\bar{\phi}(0)| \gg |\bar{\phi}(h)|$  rejected as being an unphysical solution of the Poisson-Boltzmann equation. Setting  $z=0$  in Eq. (17), since  $d\bar{\phi}(z)/dz|_{z=0} = 0$ , we obtain

$$\bar{\phi}(h) - \bar{\phi}(0) \approx (e^{-\bar{\phi}(h)} - 1)/(\phi_0 - e^{-\bar{\phi}(h)}), \quad (19)$$

by linearizing the right hand side of Eq. (17) in  $\bar{\phi}(h) - \bar{\phi}(0)$  since  $\phi_0 \gg 1, (e^{-\bar{\phi}(h)} - 1)$ , Then, making the change of variables  $\bar{\phi} = \bar{\phi}(h) - \phi'$ , and assuming that  $\phi' \ll 1, (e^{-\bar{\phi}(h)} - 1)$ , and hence, expanding to first order in  $\phi'$ , Eq. (18) becomes

$$\int_0^{[\bar{\phi}(h) - \bar{\phi}(z)]} \frac{d\phi'}{[C - F\phi']^{1/2}} = 2k_0(h - z), \quad (20)$$

where  $C = (e^{-\bar{\phi}(h)} - 1)$  and  $F = \phi_0 - e^{-\bar{\phi}(h)}$ . Performing the integral in Eq.

(20), using Eq. (19), we obtain

$$\left[\frac{\bar{\phi}(z) - \bar{\phi}(0)}{\bar{\phi}(h) - \bar{\phi}(0)}\right]^{1/2} = 1 - \frac{Fk_0(h - z)}{C^{1/2}}. \quad (21)$$

Setting  $z=0$  in Eq. (21), we obtain  $C^{1/2}/F = k_0h$ . substituting this in Eq.

(21), we obtain

$$\bar{\phi}(z) = \bar{\phi}(0) + [\bar{\phi}(h) - \bar{\phi}(0)](z/h)^2 \quad (22)$$

which gives  $d\bar{\phi}(z)/dz|_{z=0} = 0$ , as it must.

Then, the value of  $k_0$  can be determined from the expression  $C^{1/2}/F = k_0h$  under Eq. (21), which can also be written, using the definitions of  $C$  and  $F$  given above, as

$$\frac{\tan k_0(D/2 - h)}{K_0^2/k_0^2 - 1 - \tan^2 k_0(D/2 - h)} = 2k_0h, \quad (23)$$

since  $e^{-\bar{\phi}(h)} = \sec^2[k_0(D/2 - h)] = 1 + \tan^2(k_0(D/2 - h))$ . When the quadratic equation for  $\tan k_0(D/2 - h)$  in Eq. (32) is solved in the large  $K_0/k_0$  limit, we obtain

$$\tan k_0(D/2 - h) = [(K_0/k_0)^2 - 1 + (1/2k_0h)^2]^{1/2} - (1/2k_0h) \quad (24)$$

which in the large  $K_0/k_0$  limit gives  $k_0 \approx \pi/(D - 2h)$ , the value of  $k_0$  given under Eq. (13). As pointed out earlier,  $(K_0/k_0)^2 = fN\sigma\ell_B/hn_0$ , which is

the ratio of the charge density of the polyelectrolyte brush to the counterion density midway between the two polymer brush coated solid surfaces. Since the counterions will always tend to move in to screen out the charge of the brushes, it is clearly impossible for the counterion charge density at the midpoint between the plates to exceed the charge density of the brushes. Therefore, we must have  $K_0/k_0 \geq 1$ . This is also evident from the fact that for  $K_0/k_0 < 1$  we cannot find a solution for  $\bar{\phi}(0)$  from Eq. (17) by setting  $d\bar{\phi}(z)/dz|_{z=0} = 0$ . Hence, from Eq. (24),  $k_0$  must be of order  $(D - 2h)^{-1}$ , and therefore, the estimate for the load that can be supported by counterions given under Eq. (24) is a reasonable estimate in all reasonable situations. For the sample parameters  $N=1300$ ,  $f=.7$ ,  $\sigma = (84A^\circ)^{-2}$  and  $h = 500A^\circ$ [24], we find that  $K_0h = 53.3$ . Let us now solve Eq. (24) numerically for this value of  $K_0h$ . Using  $h/(D/2) = 0.9$ , if we solve Eq. (24) by plotting the right and left hand sides of this equation versus  $k_0$  and looking for points of intersection, we find that the smallest solution for  $k_0$  is  $k_0 = 1.33/(D/2 - h)$ , which is comparable in magnitude to the value of  $k_0$  under Eq. (15). This procedure is illustrated in Fig. 3. In addition to the solution that we have considered,

there also exist solutions for  $k_0$  which are larger than  $2\pi/(D/2 - h)$ . These solutions are unphysical solutions to the Poisson-Boltzmann equation because they give a counterion charge density which oscillates as one moves across the interface region between the two brushes. Such unphysical solutions also occur for the two charged plate problem illustrated in Eqs. (12) and (13), and are well known. The value of  $\bar{\phi}(h) - \bar{\phi}(0)$  corresponding to this value of  $k_0$  is 0.210, and the value of  $|\bar{\phi}(h)|$  is 1.72, which shows that it was a reasonable approximation to linearize in  $\bar{\phi}(h) - \bar{\phi}(0)$ . For the value of  $D - 2h = 100A^o$  quoted earlier in this section,  $K_0/k_0$  is only equal to 5.22, but virtually any value of  $K_0/k_0$  greater than 1, will give a value of  $k_0$  of the order of a number of order unity divided by  $D-2h$ , and hence, from Eq. (24) a value of  $P_{osm}$  or the order of  $10^5 Pa$ . As pointed out in section 2, in order for such load carrying ability to occur, the temperature must be sufficiently high and/or the polymer charge density must be sufficiently low so that there is not significant attraction of polymers due to counterion condensation[23].

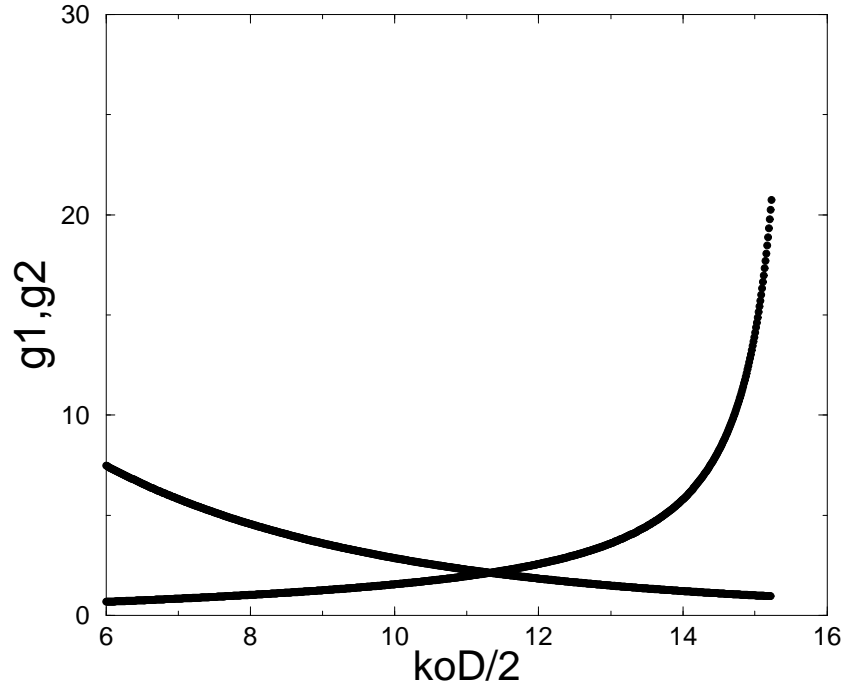


Figure 3: The left hand side of Eq. (33)  $g1 = \tan(k_0(D/2 - h))$  and the right hand side  $g2 = [(K_0/k_0)^2 - 1 + (1/2k_0h)^2]^{1/2} - (1/2k_0h)$  are plotted versus  $k_0D/2$  for  $K_0h = 53.3$  and  $h/(D/2) = 0.9$ . All quantities are dimensionless.

## 4 Conclusions

It has been shown that the use of the Debye-Huckel approximation to the Poisson-Boltzmann equation in the mean field theory of Miklavic Marcelja[18] for polyelectrolyte polymer brushes, is justified because the condition for the validity of Debye-Huckel theory is also the condition for the existence of polymer brushes. This theory predicts that, at least in the case in which there are only counterions presence, but no excess salt, it should be possible for osmotic pressure due to the counterions to support a reasonably large load (about  $10^5 Pa$ ) with the brushes held sufficiently far apart to prevent entanglement of polymers belonging to the two brushes, which has been argued to lead to large friction. For the reasons discussed above, adding salt ions actually reduces, rather than increasing the load carrying ability of polyelectrolyte brushes. Using counterions of higher valency will also not improve the load carrying because it will actually reduce the net charge on the polymers, by causing more counterions to condense[22]. This will in turn reduce the counterion concentration in solution. The load carying ability of the brushes could be improved by using a solvent with a higher dielectric

constant, which would reduce the value of the Bjerrum length, which appears in the expression for the counterion osmotic pressure [Eq. (15)]. Using denser brushes or better solvents, which increase the ratio of brush height to polymer radius of gyration would improve the load carrying ability, since the minimum thickness of the interface region between the polymer brushes which avoids entanglements that lead to static friction, is given approximately by the quantity  $\xi$  under Eq. (8) is proportional to  $h^{-1/3}$ . Making this region less thick increases the counterion osmotic, as Eq. (15) shows that it is inversely proportional to the square of the interface region thickness.

## 5 Appendix A: Osmotic Pressure due to Salt Ions for excess Salt

Partially integrating Eq. (2) we obtain

$$(1/2)[(dz_n/dn|_{n=n_1})^2 - (dz_n/dn|_{n=n_2})^2] = (a^2/k_B T)[V(z_{n_1}) - V(z_{n_2})], \quad (1A)$$

where  $n_1$  and  $n_2$  denote any two monomers within the brush. We see from Eq. (1A) that a solution to these equations which describes a polymer brush, in which the polymers exhibit the typical self-avoiding random walk configuration for which  $|dz_n/dn|$  is considerably less than  $a$ , is only possible if the

right hand side of Eq. (1A) is much less than  $a^2$  in magnitude. Since it is reasonable to expect that the main contribution to  $V$  is the electrostatic potential contribution, this condition implies that the condition for validity of the Debye-Huckel approximation to the Poisson-Boltzmann equation describing the electrostatic potential (namely that the maximum variation of the electrostatic potential energy is much less than  $k_B T$ ) is always satisfied, whenever there exist polymer brush-like solutions. When the right hand side of Eq. (1A) is not much less than  $a^2$  in magnitude, it is quite likely the electrostatic forces will dominate over the configurational entropy of the polymers, resulting in a configuration in which the polymers are completely extended, or close to it.

Following Miklavic and Marcelja[18], for  $z < h$ , where  $h$  is the height of the brush, the total potential acting on a monomer is given by

$$V(z) = w\phi(z) + fe\psi = A - Bz^2, \quad (2A)$$

where  $A$  and  $B$  are constants, and substituting this expression onto Eq. (1), using the Debye-Huckel approximation for the ionic charge density in a situation in which there is excess salt,  $\rho(z) = n_0 \ell_B \psi(z)$  expression, Eq. (1)

becomes

$$\frac{d^2\psi}{dz^2} = K'^2\psi - [4\pi(fe)/(w\epsilon)](A - Bz^2), \quad (3A)$$

where  $K'^2 = K^2 + (4\pi(fe)^2/(w\epsilon))$ , where  $K$  is the inverse Debye-Huckel screening length, given by  $K = [8\pi\ell_B n_i]^{1/2}$ , where  $\ell_B = e^2/(\epsilon k_B T)$ , the Bjerrum length and  $n_i$  is the salt ion number density. Here  $w$  represents the monomer hard core interaction parameter. As pointed out in Ref. [21], the total self-consistent potential, which is the solution of the mean field theory "equations of motion," must have the parabolic form given in Eq. (2A). The brush height is defined to be the value of  $z$  above which  $\phi(z)$  is zero. Since  $\phi(z)$  is zero for larger values of  $z$ , it follows from Eq. (1) that for  $z > h$ ,  $\psi$  satisfies

$$\frac{d^2\psi}{dz^2} - K^2\psi = 0 \quad (4A)$$

in place of Eq. (4). Marcelja and Miklavic [18] considered the case of Debye-Huckel screening length smaller than brush height. The brush height was found to be larger than what it would be if the polymers in the brush were not charged. The resulting expression for  $\psi(z)$  can then be used to find the repulsive force between the brushes, both in the case in which they are in contact and the case in which they are not in contact. In the latter case, the

load must be supported entirely by osmotic pressure, due to the monomers and counterions that are present between the brushes.

In recent work on friction between neutral polymer brushes[15], it was shown that there is a force of static friction between electrically neutral polymer brushes which were either in contact or separated by a thin fluid region (i.e., the load is supported only by osmotic pressure due to the dilute regime monomer concentration in the interface region due to fluctuations from mean field theory). It was determined by calculating the force needed to disentangle polymers from one brush which get entangled in the second brush (because of fluctuations from the mean field picture of polymer brushes which do not overlap). Miklavic and Marcelja[18]’s work implies that a modified version of Milner, et. al.’s treatment of neutral polymer brushes, based on the ”equations of motion” method, applies to polyelectrolyte brushes as well. We stated above that the self-consistent potential felt by the monomers in the a polyelectrolyte brush must have the form  $-(A - Bz^2)$ , with B given by the value given in Ref. [21], namely

$$B = \pi^2 k_B T / (8a^2 N^2). \quad (5A)$$

Configurations which give a local minimum of the single polymer free energy are solutions of

$$(k_B T/a^2) \frac{d^2 z_n}{dn^2} = w \left[ \frac{dV(z_n)}{dz_n} + \frac{dV(D - z_n)}{dz_n} \right], \quad (6A)$$

which looks like Newton's second law in classical mechanics with the parameter  $n$  playing the role of time, and  $dx_n/dn = dy_n/dn$  are constant[21]. The solutions of Eq. (7) are subject to the condition that the  $n=N$  monomer lies on the surface to which the polymer under consideration is attached. This means that the solution for  $z_n$  for a polymer attached to the surface at  $z=0$  satisfies the condition  $z_N = 0$ . For  $z < h$ , Eq. (2) is

$$(k_B T/a^2) \frac{d^2 z}{dn^2} = w \frac{d\phi(z)}{dz} = -2Bz, \quad (7A)$$

which has the form of Newton's second law for a simple harmonic oscillator. The solution to this equation for  $z_0 < h$ , subject to the condition that  $z_N = 0$  is

$$z_n = c \cos(\omega n), \quad (8A)$$

where  $c$  is a constant, the choice of "frequency"  $\omega = (2Ba^2/k_B T)^{1/2} = \pi/(2N)$  guarantees that  $z_N = 0$  for all polymers in this brush, and  $c=z_0 < h$ .

These are the mean field theory equilibrium solutions for a polymer belonging to the brush attached to the surface at  $z=0$ .

In the presence of excess salt, the salt ions will only support a significant portion of the load if  $z_0 - h$  is smaller than  $K^{-1}$  (in order for there to be a sufficient concentration of salt ions in the interface region to provide enough osmotic pressure). We showed in section 2 that  $z_0 - h \approx 100A^o$ . Hence, length  $K^{-1}$  must be greater than  $100A^o$ . If  $K^{-1} \gg z_0 - h$ , the maximum possible value of the osmotic pressure contribution from the counter-ions is given by

$$P_{osm} \approx (f\sigma Nk_B T)/(z_0 - h) \approx 1.02 \times 10^7 N/m^2, \quad (9A)$$

where  $\sigma$  is the density of the ends of the polymers belonging to a brush which are attached to a surface per unit area, using the parameters from Ref. [24]. In fact,  $K^{-1}$  is generally much smaller than  $100A^o$ . In the limit  $K(z_0 - h) \gg 1$ , the pressure contribution from the counterions will be negligible, and polyelectrolyte brush will not support any more load than a neutral brush.

The arguments used in Eqs. (4-6) are based on the assumption that

$dz_n/dn$  is a slowly varying function of  $n$  in the vicinity of  $n = j_1$ . In order to examine the conditions under which this condition is satisfied, let us apply the approach of Milner, et. al.[21] to monomers that have fluctuated into the region outside of the bulk of the polymer brushes (i.e., into the region  $h < z < D - h$ ), as was done in Ref. [15]. The Milner "equation of motion for the  $n^{th}$  monomer (more accurately the condition for a local minimum of the free energy) in this region is

$$\frac{k_B T}{a^2} \frac{d^2 z_n}{dn^2} = fe d\psi(\mathbf{r}_n)/dz_n, \quad (10A)$$

where  $\psi$  is the electrostatic potential in this interface region. Eq. (10A) when partially integrated yields

$$\left(\frac{dz_n}{dn}\right)^2 - \left(\frac{dz_n}{dn}\right)^2|_{n=j_1} = (a^2/k_B T) fe [\psi(z_n) - \psi(h)] \quad (11A)$$

Using an argument used earlier for monomers within one of the polymer brushes, it is clear that unless the difference in the electrostatic potential energy  $fe\psi$  between the point at which a polymer first extends from the mean field theory monomer density profile of one of the polymer brushes and the end of that polymer is small compared to  $k_B T$ , Eq. (10A) will be

unphysical because it would imply that  $|dz_n/dn| > a$ . As was pointed out earlier, this would imply that we had a polymer configuration in which the polymers are complete stretched out rather than exhibiting the self-avoiding random walk configuration typical of a polymer brush. This is also the condition for the validity of the Debye-Huckel approximation to the Poisson-Boltzmann equation. This implies that the Miklavic Marcelja theory[18], which is based on Debye-Huckel theory, should be an accurate description of polymer brushes when there is excess salt present.

Since we showed above that the differences in the potential that occur in the mean field theory of polyelectrolyte polymer brushes must always be smaller than  $k_B T$ , we are justified in using the Debye-Huckel approximation. Then, in the interface region, between the two polymer brushes, the electrostatic potential satisfies Poisson's equation[18, 26],

$$\left(\frac{d^2}{dz^2} - K_D^2\right)\psi = 0, \quad (12A)$$

where  $K_D^2 = 8\pi\ell_B n_s$ , where  $n_s$  is the concentration of salt ions outside of the region between the plates. The Green's function for Poisson's equation

in the Debye-Huckel approximation is  $K^{-1}e^{-K|z-z'|}$ . Then,

$$\sigma_e = -\frac{d\psi}{dz}\bigg|_{z=h} = K^{-1} \int_0^h dz' e^{-K|z-z'|} f\phi(z') \quad (13A)$$

For a parabolic monomer density profile,

$$\phi(z) = N\sigma \frac{[h^2 - (z+h)^2]}{\int_{-h}^0 dz' [h^2 - (z'+h)^2]}. \quad (14A)$$

From Eqs. (13A) and (14A), we find

$$\sigma_e = 3fN\sigma/(Kh)^2. \quad (15A)$$

Using Eq. (13A) to solve Eq. (12A) in the interface region between the two brushes, we obtain for a square monomer density profile

$$\psi(z) = \frac{12\pi fN\sigma}{K^2h} \frac{\cosh[K(z-D/2)]}{\sinh(KD/2)}, \quad (16A)$$

and hence, the charge density  $\rho$  at  $z=D/2$  is given by

$$\rho = K^2\psi/(4\pi) = \frac{fN\sigma}{h\sinh(KD/2)}, \quad (17A)$$

which can be very small if  $KD \gg 1$ . For a parabolic monomer density profile we obtain Eq. (17A) multiplied by a factor  $3/Kh$ .

## 6 Acknowledgment

I wish to thank the Department of Energy (Grant DE-FG02-96ER45585). I would also like to thank R. Tadmor for many discussions of his work and P. L. Hansen of MEMPHYS for insightful discussions.

## References

- [1] Klein, J.; Annual Reviews of Material Science **1996**, 26, 581-612; Taunton, H.; Toprakcioglu, C.; Fetters, L. J.; and Klein, J.; Macromolecules **1990**, 23,571-580; Klein, J.; Kumacheva, E.; Mahalu, D.; Perahia, D.;Fetters, L. J.; Nature **1994**, 370, 634; Klein, J.; Perahia, D.; Warburg, S.; Fetters, L. J.; Nature **1991**, 352, 143;Klein, J.; Colloids Surf. A **1994** 86, 63; Klein, J.; Kumacheva, E.; Perahia, D.; Mahalu, D.; Warburg, S.; Faraday Discussions **1994**, 98, 173; Granick, S.; Demirel, A. L.; Cai, L. L.; Peanasky, J.; Israel Journal of Chemistry **1995**, 35, 75; Raviv, U.; Glasson, S.; Kampf, N.; Gohy, J. F.; Jerome, R.; Klein, J.; Nature **2003**, 425, 163, Klein, J.; Shear, Friction, and Lubrication forces between Polymer-bearing Surfaces. Annu. Rev. Mater. Sci. **1996**

- 26, 581-612; Klein, J.; "Molecular mechanisms of synovial joint lubrication," Proc. Inst. Mech. Eng.: Part J: J. Engineering Tribology, Special Issue on Biolubrication **2006** 220, 691-710.
- [2] McCutchen, C. W.; Wear **1962** 5, 1-17; Dowson, D.; Wright, V. and Longfeld, M. D.; Biomedical Engineering **1969** 4, 160-165.
- [3] Schartz, I. M. and Hills, B. A.; British Journal of Rheumatology **1998** 37, 21-26.
- [4] Dowson, D.; Modes of lubrication of human joints. Symposium on Lubrication and wear in living and artificial joints, Inst. Mech, Eng., London 45-54 (1967).
- [5] McCutchen, C. W. ; Sponge, hydrostatic and weeping bearings. Nature **1959** 184, 1284-6.
- [6] Maroudas, A.; Hyaluronic acid films. Lubrication and wear in living and artificial human joints, Proc. Inst. Mech. Eng. **1967** , pp. 122-124.
- [7] Mow, V. C. and Lai, W. M.; Recent developments in synovial joint biomechanics. SIAM Rev. **1980** 22, 275-317

- [8] Murukami, T. The lubrication in natural synovial joints and joint prostheses. (JSME Int. J., Series).
- [9] G. A. Ateshian, A theoretical formulation for boundary lubrication in articular cartilage. J. Biomech. Eng. **1997** 119, 81-86.
- [10] Kirk, T. B.; Wilson, A. S. and Stachowiak, G. W.; The morphology and composition of the superficial zone of mammalian articular cartilage. J. Orthop. Rheum. **1993** 6, 21-28.
- [11] C. W. McCutchen, Boundary lubrication of synovial fluid: Demonstration and possible osmotic explanation. Fed. Proc. **1996** 25, 1061-1068.
- [12] D. Swann, H. S. Slayter, and F. H. Silver, The molecular structure of lubricating glycoprotein-I, the boundary lubricant for articular cartilage. J. Biological Chemistry **1981** 256, 5921-5925.
- [13] Jay, G. D.; Characterization of a bovine synovial fluid lubricating factor: I. Chemical surface activity and lubricating properties. Conn. Tiss. Res. **1992** 28, 71-78.

- [14] Schumacher, B. L.; Block, J. A.; Schmidt, T. A.; Aydelotte, M. B. and Kuettner, K.E.; A novel proteoglycan synthesized and secreted by chondrocytes of the superficial zone of articular cartilage. Arch. Biochem. Biophys. **1994** 311, 144- 152.
- [15] Sokoloff, J. B.; Macromolecules **2007** 40, 4053-4058.
- [16] Zulina, E. B.; Borisov, O. V. and Birshtein, T. M. ; J. Phys. II France **1992** 2, 63-74.
- [17] Misra, Sanjay; Varanasi, Sasidhar and P. P. Varanasi, P. P.; Macromolecules **1989** 22, 4173-4179.
- [18] S. J. Miklavic, S. J. and Marcelja, S.; Journal of Physical Chemistry **1988** 92, 6718-6722.
- [19] Pincus, P.; Macromolecules **1991** 24, 2912; Tamashiro, M. N.; Hernandez-Zapata, E.; Schorr, P. A.; Balastre, M.; Tirrell, M. and Pincus, P.; J. Chem. Phys. **2001** 115, 1960 .
- [20] Kim, J. U.; Matsen, M. W.; unpublished; Matsen, M. W.; J. Chem. Phys. **2004**, 121, 1939-1948; Matsen, M. W.; J. Chem. Phys. **2002**, 117,

2351; Milner, S. T.; Witten, T. A.; *Macromolecules* **1992**, 25, 5495-5503;  
 Netz, R. R. and Schick, M.; *Macromolecules* **1998**, 31, 5105-5122; Kreer,  
 T.; Metzger, S.; Muller, M.; Binder, K.; Baschnagel, J.; *J. Chem. Phys.*  
**2004**, 120, 4012-4022.

[21] Milner, S. T.; Witten, T. A. and Cates, M. E.; *Macromolecules* **21**,  
 2610-2619 (1988); T. A. Witten, T. A.; Leibler, L. and Pincus, P.A.;  
*Macromolecules* **23**, 824-829 (1990); Zulina, E. B.; Priamitsyn, V. A.,  
 Borisov, O. V.; *Vysokomol Soedin* **1989**, Ser. A 30, 1615; Semenov, Sov.  
*Phys. JETP* **1985**, 61, 733; Milner, S. T. *Polymer Brushes. Science* **1991**,  
 251, 905-914; de Gennes, P. G.; *Advances in Colloid and Interface Science*  
**1987**, 27, 189-209; Alexander, S.; *J. Physique* **1977**, 38, 983; Klein, J.;  
*J. Phys.: Condens. Matter* **2000**, 12, A19 - A27; Milner, S. T.; *Polymer*  
*Brushes. Science* **1991**, 251, 905-914; Wijmans, C. M.; Zhulina, E. B.;  
 and Fleer, G. J.; *Macromolecules* **1994**, 27, 3238-3248; Klein, J., and  
 Pincus, P.; *Macromolecules* **1982**, 15(4), 1129-1135.

[22] Gerald S. Manning, *Journal of Chemical Physics* **1969** 51, 924-933, 934-  
 938; Fumio, Oosawa **1971**, "Polyelectrolytes," (Marcel Dekker, inc., New

- York); Ioulia Rouzina and Victor A. Bloomfeld, *Biophysical Chemistry* **1997** 64, 139-155.
- [23] Schiessel, H. **1999** *Macromolecules* 32, 5673-5680; Schiessel, H. and Pincus, P.; **1998** 31, 7953-7959.
- [24] Tadmor, R.; Janik, J.; Klein, J.; and Fetters, L. J.; *Physical Review letters* **2003**, 91, 115503.
- [25] Grest, G. S.; *Advances in Polymer Science* **1999**, 138, 149; Murat, M.; Grest, G. S.; *Macromolecules* **1989**, 22, 4054-4059; Grest, G. S.; *J. Chem. Phys.* **1996**, 105, 5532; Grest, G. S.; *Current Opinion Colloid Interface Science* **1997**, 2, 271; Grest, G. S.; in "Dynamics in Small Confined Systems III (Materials Research Society, Pittsburg, **1997**), ed. Drake, J. M.; Klafter, J.; Kopelman, R.; vol. 464, 71; Grest, G. S.; *Phys. Rev. Lett.* **1996**, 76, 4979.
- [26] S. A. Safran **1994**, "Statistical Thermodynamics of Surfaces, Interfaces and Membranes," (Addison-Wesley, Reading, MA), pp. 158-159.