Cosmic structures via Bose Einstein condensation and its collapse

Takeshi Fukuyama[†], Masahiro Morikawa^{*} and Takayuki Tatekawa $^{\circ}$

[†]Department of Physics, Ritsumeikan University, Kusatsu, Shiga, 525-8577 Japan Department of Physics, Yonsei University, Seoul 120-749, Korea

* Department of Physics, Ochanomizu University, 2-1-1 Otsuka, Bunkyo, Tokyo, 112-8610 Japan

^o The center for Continuing Professional Development, Kogakuin University, 1-24-2 Nishi-shinjuku, Shinjuku, Tokyo 163-8677 Japan

Advanced Research Institute for Science and Engineering, Waseda University, 3-4-1 Okubo, Shinjuku, Tokyo 169-8555 Japan

We develop our novel model of cosmology based on the Bose-Einstein condensation. This model unifies the Dark Energy and the Dark Matter, and predicts multiple collapse of condensation, followed by the final acceleration regime of cosmic expansion. We first explore the generality of this model, especially the constraints on the boson mass and condensation conditions. We further argue the robustness of this model over the wide range of parameters of mass, self coupling constant and the condensation rate. Then the dynamics of BEC collapse and the preferred scale of the collapse are studied. Finally, we describe possible observational tests of our model, especially, the periodicity of the collapses and the gravitational wave associated with them.

§1. Introduction

After WMAP, fundamental parameters in astrophysics, H_0 , q, Ω_M , Ω_A , etc. have became more accurate and mutually consistent. Although the standard ΛCDM model can explain most of the observations, consistently with these parameters, it still remains as a phenomenological model. In our previous paper,¹⁾ in order to improve this model, we discussed a cosmological model in the framework of relativistic Bose Einstein Condensate (BEC) and gave a partial solution of "why now problem". There, the quantitative study has been limited within spatially uniform development of condensates. In the present paper, we develop this cosmological model to include spatially inhomogeneous modes to describe the instability of BEC and to clarify the preferred scales of the collapsed objects. Furthermore, we establish the robustness of this model, especially showing a generality of the condensation strength.

In general, BEC proceeds in bose gas of mass m and number density n, when the thermal de Broglie wave length $\lambda_{dB} \equiv \sqrt{2\pi\hbar^2/(mkT)}$ exceeds the mean interparticle distance $n^{1/3}$, and the wavepacket percolates in space,

$$kT < \frac{2\pi\hbar^2 n^{2/3}}{m}.$$
 (1.1)

On the other hand, cosmic evolution has the same temperature dependence since the matter dominant universe behaves, in an adiabatic process, as

$$\rho \propto T^{3/2}.\tag{1.2}$$

typeset using $\mathcal{PTPTFX.cls}$ (Ver.0.9)

Hence if the boson temperature is equal to radiation temperature at z = 1000, for example, we have the critical temperature at present $T_{critical} = 0.0027$ K, since $T_m \propto a^{-2}$ and therefore, $T_{\gamma}/T_m \propto a$ in an adiabatic evolution. Using the present energy density of the universe $\rho = 9.44 \times 10^{-30}$ g/cm³, BEC takes place provided that the boson mass satisfies

$$m < 1.87 \text{eV.}^{*}$$
 (1.3)

Conventional BEC is described in terms of the mean field which obeys the Gross-Pitaevskii (GP) equation

$$i\hbar\frac{\partial\psi}{\partial t} = -\frac{\hbar^2}{2m}\Delta\psi + V\psi + g\left|\psi\right|^2\psi.$$
(1.4)

Here $\psi(\vec{x}, t)$ is the condensate mean field, and $V(\vec{x})$ is the potential. The coupling strength g is related with the s-wave scattering length a as

$$g = 4\pi\hbar^2 a/m,\tag{1.5}$$

and therefore implies attractive interaction for a < 0. Originally, only positive value for a (and therefore g) has been considered for BEC, since negative value for a necessarily yields imaginary terms in the ground state energy and chemical potential.²⁾ However, the appearance of the imaginary part in the energy simply implies that the ground state is unstable but BEC itself takes place, as a transient state, even in negative g.³⁾ This instability of BEC turns out to be crucial in the context of cosmology.

The above GP equation is apparently non-relativistic. In the context of cosmology, we need a relativistic GP equation. The relativistic GP equation has a form of the Klein-Gordon equation with self-interaction and the Lagrangian is given by

$$L = \sqrt{-g} \left(g^{\mu\nu} \partial_{\mu} \phi^{\dagger} \partial_{\nu} \phi - m^2 \phi^{\dagger} \phi - \frac{\lambda}{2} (\phi^{\dagger} \phi)^2 \right).$$
(1.6)

We discuss the metric tensor given by

$$ds^{2} = (1+2\Phi)dt^{2} - a^{2}(1-2\Phi)d\mathbf{x}^{2}, \qquad (1.7)$$

where $\Phi = \Phi(t, \vec{x})$ represents the gravitational potential. The instability of this field has already been studied in⁴⁾ disregarding the cosmic expansion. We consider normal mass signature but the self-coupling is negative. The instability analysis is applicable for either signatures for m^2 and λ . We will discuss about the difference of our formalism from the usual Higgs mechanism later.

In section 2, the essence of the BEC cosmology is briefly summarized. Scalar dark matter plays an essential role in our scenario. We show in section 3 that BEC model is quite robust, especially the final accelerated-expansion regime is always realized in wide range of parameters. In section 4, extending the phenomenological scenario

 $^{^{*)}}$ This constraint will be somewhat reduced later. See Eq.(32)

reviewed in section 2, we argue the inhomogeneous modes and the instability of BEC based on the microscopic Lagrangian Eq.(1.6) with the metric Eq.(1.7). Section 5 is devoted to the miscellaneous observational problems to probe the remnants of this BEC cosmological model.

§2. Basics of BEC cosmology

We briefly describe the basic scenario of the BEC cosmology developed in.^{1),5)} The backbones of this model are 1. relativistic GP equation, 2. steady slow process of BEC, and 3. BEC instability which leads to the Dark Energy collapse.

2.1. Relativistic Gross-Pitaevski equation

From Eq.(1.6), the relativistic version of the GP equation^{*)}, in the Minkowsky space, becomes

$$\frac{\partial^2 \phi}{\partial t^2} - \Delta \phi + m^2 \phi + \lambda(\phi^* \phi) \phi = 0, \qquad (2.1)$$

with the potential

$$V \equiv m^2 \phi^* \phi + \frac{\lambda}{2} (\phi^* \phi)^2.$$
(2.2)

Substituting the decomposition of the classical mean field $\phi = Ae^{iS}$ and defining the momentum $p_{\mu} = -\partial_{\mu}S = (\epsilon, -\vec{p})$, where $\vec{p} = m\gamma\vec{v}$, $\gamma = (1 - \vec{v}^2)^{-1/2}$, the relativistic GP equation reduces to the Euler equation for fluid:

$$\epsilon \frac{\partial \vec{v}}{\partial t} + \vec{\nabla} \left(\frac{\gamma v^2}{2} + \frac{\lambda}{12m} A^2 + \frac{\hbar^2}{2Am} \partial^2_{\mu} A \right) = 0$$
 (2.3)

The energy-momentum tensor associated with Eq.(1.6) becomes

$$T_{\mu\nu} \equiv \frac{2}{\sqrt{-g}} \frac{\delta L}{\delta g^{\mu\nu}} = 2\partial_{\mu}\phi^*\partial_{\nu}\phi - g_{\mu\nu}(\partial\phi^*\partial\phi - m^2\phi^*\phi - \frac{1}{2}(\phi^*\phi)^2).$$
(2.4)

For the isotropic relativistic fluid, it reduces to

$$T^{\mu\nu} = \mathbf{diag}(\rho, p, p, p), \qquad (2.5)$$

in the local rest frame. Here, the condensate part of ρ and p are given by

$$\rho = T^{00} = \dot{\phi}^* \dot{\phi} + m^2 \phi^* \phi + \frac{\lambda}{2} (\phi^* \phi)^2 = \dot{\phi}^* \dot{\phi} + V, \qquad (2.6)$$

and

$$p = T^{11} = T^{22} = T^{33} = \dot{\phi}^* \dot{\phi} - m^2 \phi^* \phi - \frac{\lambda}{2} (\phi^* \phi)^2 = \dot{\phi}^* \dot{\phi} - V.$$
(2.7)

^{*)} We set c = 1, $\hbar = 1$ hereafter.

2.2. Steady slow process of BEC

We consider the cosmic evolution of various energy densities on average in our model, leaving aside the dynamics of inhomogeneous modes, derived from the microscopic Lagrangian (1.6) to section 4. Further, here we discuss the BEC cosmology phenomenologically, leaving aside the generality of the parameters to section 3. The whole evolution is given by the following set of equations.¹⁾

$$H^{2} = \left(\frac{\dot{a}}{a}\right)^{2} = \frac{8\pi G}{3c^{2}} \left(\rho_{g} + \rho_{\phi} + \rho_{l}\right),$$

$$\dot{\rho}_{g} = -3H\rho_{g} - \Gamma\rho_{g},$$

$$\dot{\rho}_{\phi} = -6H \left(\rho_{\phi} - V\right) + \Gamma\rho_{g} - \Gamma'\rho_{\phi},$$

$$\dot{\rho}_{l} = -3H\rho_{l} + \Gamma'\rho_{\phi}.$$
(2.8)

Here Γ is the decay rate of the boson gas (i. e. uniform DM) into BEC, and Γ' is the decay rate of BEC into collapsed BEC (i. e. localized DM)). The former Γ is a constant, but the latter Γ' appears only when the BEC satisfies the instability condition. These rates are transport coefficients which characterize the BEC phase transition although they should be, in principle, calculated from the Lagrangian Eq.(1.6) and the environmental informations. Here we fix these values phenomenologically in the present stage of our model^{*}). As is easily seen from Eq.(2.8), DE(ρ_{ϕ}) and DM($\rho_g + \rho_l$) are intimately related with each other in our model; original uniform DM(ρ_g) condensates into DE(ρ_{ϕ}), and it collapses into localized DM(ρ_l), which eventually becomes a dominant component in the total DM ($\rho_q + \rho_l$).

There are two relevant regimes of solutions to Eq. $(2\cdot8)$. One is (a) the over-hill regime, and the other is (b) the inflationary regime. The former appears when the condensation speed is high and the condensation overshoot the potential barrier, and the latter when it is low. A general evolution is a mixture of them; several regimes of (a) finally followed by the regime (b). Let us now examine these regimes.

(a) Over-hill regime: This regime generally appears when the condensation strength is faster than the potential force and the condensation overshoot the potential barrier, especially in the earlier stage of the cosmic evolution. Actually, this regime is a fixed point of the first three equations in Eq.($2\cdot 8$):

$$\phi \to \infty, \rho_{\phi} \to 0, \rho_{q} \to 0, H \to 0, a \to a_{*}$$

$$(2.9)$$

The field goes over the hill of the potential, as in Fig.1(a).

The condensation speed Γ is fast at the first stage, and the bose gas density is simply reduced $\rho_g \propto e^{-\Gamma t}$ and the cosmic friction term becomes negligible. Then, Eq.(2.8c) yield $\ddot{\phi} \approx V'$, and ϕ reaches singularity within a finite time. Since $\dot{\phi}$ increases rapidly in the last stage of the fall, the BEC reduction rate $-6H (\rho_{\phi} - V) \propto$ $H\dot{\phi}^2$ dominates the BEC increase rate $\Gamma \rho_g$. Thus, we have eventually $\rho_{\phi} \rightarrow 0$, and $H \rightarrow 0$. However, actually, this virtual singularity is avoided by invoking the last equation in Eq.(2.8).

^{*)} This is somewhat generalized later in section 3.2.

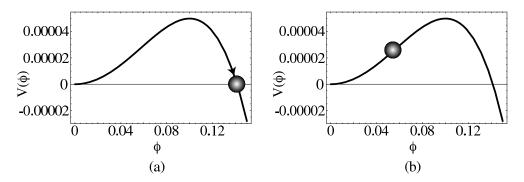


Fig. 1. Schematic diagram of the evolution of BEC. (a) over-hill regime and (b) inflationary regime are depicted. The inflation appears as a result of the balance between the condensation and the potential force, $V' = \Gamma \rho_g / \dot{\phi}$.

(b) Inflationary regime: This regime appears when the condensation strength is weaker than the potential force, especially in the later stage of the cosmic evolution. This regime turns out to be a stable fixed point of Eq. $(2\cdot8)$:

$$\phi \to \phi_*, H \to H_*, \rho \to 0, \phi \to 0.$$
 (2.10)

The BEC condensed field stops and stays at an intermediate position of the potential hill for ever, as in Fig.1(b). This mechanism is a novel type of inflation, which is supported by the balance of the condensation speed $(\Gamma \rho_g)$, and the potential force $(\dot{\phi}V')$:

$$\dot{V} = \Gamma \rho_q. \tag{2.11}$$

Though both sides of Eq.(2.11) exponentially decay to zero, the balance itself is automatically maintained^{*)}.

In the actual universe, the above two kinds of regimes are realized successively. First, the over-hill regime repeats multiple times in general until the bose gas density is consumed and the condensation speed decreases. Eventually the condensation force balances with the potential force, and the final inflationary regime follows.

In Fig.2(a), numerical results for the evolution of the cosmic energy densities are plotted. Black, dark gray, and light gray curves represent, respectively in this order, the cosmic energy densities of the bose gas (ρ_g) , BEC (ρ_{ϕ}) , and the localized objects (ρ_l) . In this example, four over-hill regimes are finally followed by the inflationary regime.

Further, in Fig. 2(b), the evolution of the corresponding EOS parameter $w \equiv p/\rho$ is shown. It is clear that the BEC (ρ_{ϕ}) acquires the genuine DE property (i.e. $w \approx -1$), only recently z < 3. For z > 3, ρ_{ϕ} behaves as ideal gas (i.e. $w \approx 1$). This is because the field ϕ is in the stage of condensation and moving. Therefore it possesses kinetic energy and positive pressure. Thus, a genuine DE with $w \approx -1$ only appears for z > 3 despite we often call ρ_{ϕ} as DE and $\rho_g + \rho_l$ as DM in this

^{*)} This exponentially decreasing amplitude of the balance may lead to the instability of the inflationary regime and the autonomous termination of this regime, given some small external perturbations.

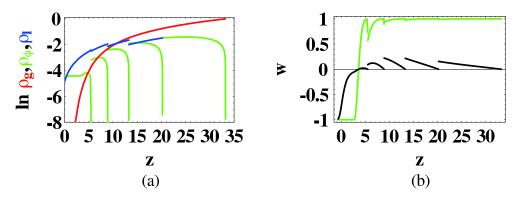


Fig. 2. (a) Time evolution of various cosmic densities as a function of red shift z. This is a numerical solution of Eq.(2.8). The red line is ρ_g , the green line is ρ_{ϕ} , and the blue line is ρ_l . Here we have set $\tilde{m}^2 \simeq 0.01$, $\lambda = -0.1$, $\tilde{\Gamma} = 0.4$. The variables with tilde are dimensionless ones defined in the text. Several BEC collapses take place, which finally followed by a phase with constant energy density (accelerating expansion). (b) Time evolutions of the w parameters. The green line represents $w_{\phi} \equiv p_{\phi}/\rho_{\phi}$ as a function of z. It is apparent that BEC behaves as ideal gas in the early stage and as cosmological constant in the later stage. Black solid line represents w of the whole system.

paper. Thus, our model cannot be distinguished from the standard model with a cosmological constant, as far as we observe the cosmic evolution a(t).

Now we explain the detail of our numerical calculations above and how to obtain physical scales from them. In Eq.(2.8) we simultaneously use parameters of quite different orders of magnitudes, as a result of bridging microphysics to the macrophysics, such as the plank mass m_{Pl} , cosmic expansion rate H, and the boson mass m etc. First we normalize dimensional observables by two mass scales; m_* for space-time, and m_0 for energy, whose orders are fixed later:

$$\tau = m_* t, \quad \tilde{H} = \frac{H}{m_*}, \quad \tilde{\rho} = \frac{\rho}{m_0^4}, \quad \tilde{m} = \frac{m}{m_0}, \quad \tilde{\phi} = \frac{\phi}{m_0}, \quad \tilde{\Gamma} = \frac{\Gamma}{m_*}, \quad \tilde{\Gamma}' = \frac{\Gamma'}{m_*}, \quad (2.12)$$

where m_* and m_0 are related through the gravitational constant G or plank mass m_{Pl} :

$$\frac{8\pi G}{3c^2 m_*^2} = \frac{1}{m_0^4} \text{ or } m_0^2 = m_{pl} m_* \tag{2.13}$$

Then Eq. $(2\cdot 8)$ is rewritten as

$$\begin{split} \tilde{H}^2 &= \tilde{\rho_g} + \tilde{\rho_\phi} + \tilde{\rho_l} \\ \tilde{\rho_g}' &= -3\tilde{H}\tilde{\rho_g} - \tilde{\Gamma}\tilde{\rho_g} \\ \tilde{\rho_\phi}' &= -3\tilde{H}\left(\frac{m_*}{m_0}\right)^2 \tilde{\phi}'^* \tilde{\phi}' + \tilde{\Gamma}\tilde{\rho_g} - \tilde{\Gamma}'\tilde{\rho_\phi} \\ \tilde{\rho_l}' &= -3\tilde{H}\tilde{\rho_l} + \tilde{\Gamma}'\tilde{\rho_\phi}, \end{split}$$
(2.14)

where the prime means the derivative w.r.t. τ . The ratio of the mass scales m_*/m_0 appears only in the first term on the RHS of the third equation of Eq.(2.14), and this term does not contribute since this factor is extremely small, $m_*/m_0 = m_0/m_{pl} \ll 1$.

The scales m_0 and therefore m_* can be fixed, from our numerical calculation, as follows. The energy density of BEC is normalized as

$$\tilde{\rho}_{\phi} = \left(\frac{m_*}{m_0}\right)^2 \tilde{\phi}^{\prime *} \tilde{\phi}^{\prime} + \tilde{m}^2 \tilde{\phi}^* \tilde{\phi} + \frac{\lambda}{2} (\tilde{\phi}^* \tilde{\phi})^2.$$
(2.15)

We have started our calculation, in the above example of Fig.(2), with $\tilde{m} = 0.1$ and obtained the numerical value for $\tilde{\rho}_{\phi}$ at present, $\tilde{\rho}_{\phi 0} = 0.000015$. We identify $\rho_{\phi 0} = 0.73\rho_{cr0}$ with $\rho_{cr0} = 9.44 \times 10^{-30}$ g/cm³, from which it follows that

$$m_0 \simeq 0.030 \text{eV}, \quad m = \tilde{m} m_0 = 0.0030 \text{eV}, \quad \text{and} \quad m_* = 2.09 \times 10^{-31} \text{eV}.$$
 (2.16)

As we have mentioned after Eq.(2.8), $DE(\rho_{\phi})$ and $DM(\rho_g + \rho_l)$ are intimately related with each other in our model; $DM(\rho_g)$ condensates into $DE(\rho_{\phi})$, and it collapses into localized $DM(\rho_l)$. Therefore, it is natural to expect that the amounts of DM and DE are almost the same. This is a kind of self-organized criticality⁷ (SOC). Finally dominant $DM(\rho_l)$ is composed from the quantity which had been $DE(\rho_{\phi})$ before.

2.3. BEC collapse

There is no degenerate pressure for bosons unlike fermions. Therefore, only the quantum pressure, expressed in the last term on the left-hand side of Eq.(2.3), induced from the Heisenberg uncertainty principle can prevent the BEC to collapse. However, there is a maximum mass for this mechanism to work. The Compton wavelength of the object $\lambda_{compton} = 2\pi\hbar/(mc)$ must be larger than the Schwarzschild black hole radius or its inner-most stable radius 3 ($2GM/c^2$). This condition defines a characteristic mass scale

$$M_{critical} \approx m_{pl}^2 / m \equiv M_{KAUP}$$
 (2.17)

only below which a stable configuration is possible for BEC. This structure is well known as a boson star.⁸⁾ For example, the boson mass $m = 10^{-3}$ eV gives $M_{critical} = 10^{-7} M_{\odot}$, which is almost the mass of Mercury. If the object mass exceeds this critical value, black holes are inevitably produced. There is no limit for the black hole mass. Thus, DE black holes of any size are naturally produced in our model. However actually, shock waves would also be naturally produced in the collapse process of BEC. They convert the potential energy to heat and yields huge pressure, which may prevent the collapse to black holes. We will study the initial linear instability of BEC in the following sections. In any case, it will be true that many compact clumps (boson stars, black holes, hot clusters) are rapidly formed after the collapse of BEC. This fascinating scenario, early-formation of black holes and clumps, has been extensively discussed in⁶ in other context.

Fukuyama, Morikawa, Tatekawa

§3. Robustness of the BEC Cosmology

After a brief introduction of BEC cosmology in the above, we would like to argue first the robustness and generality of the BEC model. In particular, we would like to clarify the condition under which the BEC phase is possible in the universe. This argument is deeply related with the basic parameters of the model: mass m of the boson and the condensation rate Γ .

3.1. Mass constraints and the BEC condition

Let us now consider how BEC is possible in the expanding Universe. In general, the charge density n of the boson gas is expressed as the sum of two contributions; the particle with positive signature and the anti-particle with negative signature:

$$n = \int \frac{dp^3}{(2\pi)^3} \left[\frac{1}{e^{\beta(\omega-\mu)} - 1} - \frac{1}{e^{\beta(\omega+\mu)} - 1}\right],\tag{3.1}$$

which is a function of temperature $1/\beta$ and the chemical potential μ , and energy $\omega = \sqrt{p^2 + m^2}$, in units of $\hbar = k_B = c = 1$. BEC takes place when $\mu = m$ and the critical temperature T_c or the critical density n_c is determined by setting so in the above.

In the non-relativistic regime, i.e. $p^2 \ll m^2$, the above form yields,

$$n_c = \zeta \left(3/2\right) \left(\frac{mT}{2\pi}\right)^{3/2} \tag{3.2}$$

or $T_c = (2\pi/m) (n/\zeta (3/2))^{2/3}$. Below T_c or above n_c , the wave functions of individual particles begin to overlap with each other, i.e. the thermal de Broglie length exceeds the mean separation of particles,

$$\lambda_{dB} \equiv \left(\frac{2\pi}{mkT}\right)^{1/2} > r \equiv n^{-1/3} \tag{3.3}$$

In this regime, the cosmic energy density of the non-relativistic matter has the same dependence on the temperature:

$$n = n_0 \left(\frac{T}{T_0}\right)^{3/2},\tag{3.4}$$

if we assume the entropy is conserved during the expansion and therefore $\rho \propto a^{-3} \propto T^{3/2}$. Thus, provided that the cosmic temperature had been once under the critical temperature at some moment in the non-relativistic regime, the universe would be always under the critical temperature and BEC can initiate all the time.

The above fact sets the upper limit on the boson mass, for BEC to take place at the present universe. Let us suppose the boson gas was in thermal equilibrium with radiation in the far past. Suppose the boson had transformed from relativistic to non-relativistic at time t_* with the scale factor $a_* = a(t_*)$. The boson temperature $T_B(t)$

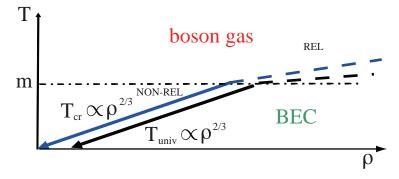


Fig. 3. Schematic diagram of the critical temperature T_{cr} and the cosmic temperature $T_{universe}$. In the non-relativistic regime (m < T), $T_{cr} \propto \rho^{2/3}$, $T_{univ} \propto \rho^{2/3}$. In the relativistic regime (m > T), $T_{cr} \propto \rho^{1/2}$, $T_{univ} \propto \rho^{1/4}$. The temperature evolution line for the universe is the same as the adiabatic expansion.

at this time t_* will be $T_B(t_*) = m = T_{\gamma}(t_*)$. After that time, the boson temperature reduces as $\propto a^{-2}$, and the photon temperature $T_{\gamma}(t)$ as $\propto a^{-1}$. Therefore, for $t > t_*$,

$$T_B(t) = \left(\frac{a_*}{a(t)}\right)^2 m, \quad T_{\gamma}(t) = \left(\frac{a_0}{a(t)}\right) T_{\gamma 0}. \tag{3.5}$$

Putting the present value of radiation temperature $T_{\gamma 0} = 2.73K$ into the above equation, we can estimate the present temperature of the boson gas $T_B(t_0) = T_{B0}$ as

$$T_{B0} = \left(\frac{T_{\gamma 0}}{m}\right) T_{\gamma 0}.$$
(3.6)

The present value of the critical temperature can be estimated from the present energy density $\rho_0 = 9.44 \times 10^{-30} g/cm^3$. The ratio of them is

$$\frac{T_{B0}}{T_{c0}} = \frac{\zeta \left(3/2\right)^{2/3} T_{\gamma 0}^2 m^{2/3}}{2\pi \rho_0^{2/3}}.$$
(3.7)

The requirement that this ratio is smaller than 1 yields the upper limit of the boson mass:

$$m < \frac{(2\pi)^{3/2} \rho_0}{T_{\gamma 0}^3 \zeta(3/2)} \approx 19 \text{eV}.$$
 (3.8)

It must be noted that this upper limit does not apply to the boson which has not been in thermal equilibrium with radiation in the past, or the boson composed from the pair of fermions.

On the other hand in the ultra-relativistic regime, i.e. $p^2 \gg m^2$, the critical density becomes

$$n_c = \frac{mT^2}{3},\tag{3.9}$$

and the cosmic energy density of the ultra-relativistic matter behaves as

$$n = n_0 \left(\frac{T}{T_0}\right)^4. \tag{3.10}$$

Therefore, contrary to the nonrelativistic regime, even if the cosmic temperature had been once under the critical temperature at some moment in the ultra-relativistic regime, the boson temperature in the universe would eventually goes over the critical temperature and BEC would melt into thermal boson gas at that time. This trend is depicted in Fig.3.

3.2. Time dependent Γ and the robustness of the BEC model

In the previous calculations,^{1),5)} we assumed the condensation speed Γ is a constant parameter. However, this quantity Γ is not a simple term appearing in a Lagrangian, but a transport coefficient, which includes all the information of the many-body environment, e.g. temperature, density, fluctuations, etc. It should be calculated from the quantum field theory of finite temperature and density in the expanding universe, though such theory does not exist at present. Therefore we take the second best method, i.e. we try all possible time-dependent Γ . Although this does not specify Γ , we may establish some robustness of the BEC cosmological model.

General transport coefficients would depend on the temperature and the density of the environment. Time dependence of such global parameters can be represented by a scale factor in the uniformly expanding universe. Therefore, possible time dependences of the parameter Γ will be exhausted by the inclusion of the scale factor, which normally depends in the form of power. Thus we assume

$$\Gamma = \bar{\Gamma}a\left(t\right)^{\alpha} \tag{3.11}$$

where $\overline{\Gamma}$ and α are constants. Even in this case, the basic mechanism of the BEC cosmology does not change. Actually, the insertion of the expression Eq.(3.11) in Eq.(2.8) is equivalent to recast the behavior of boson gas density, which is the source of condensation, as

$$\rho_g \propto a\left(t\right)^{-3} \to \rho_g \propto a\left(t\right)^{\alpha-3} \tag{3.12}$$

while $\Gamma \to \overline{\Gamma}$ is still a constant. Intuition tells us that such change of the source gas density does not alter the scenario in essence.

In order to check this intuition, we have performed several demonstrations in numerical methods. Results are in Fig. 4.

In general, the reaction rate reduces when the temperature decreases. Therefore it will be natural to choose negative values for the parameter α . In all calculations with $\alpha = -1, -2, -3$, the qualitative behavior of the model, i.e. multiple BEC collapses followed by an inflation, does not change. Quantitative changes are the total number of BEC collapse and the identification of the present time. These results could be easily foreseen from the fact that the change Eq.(3.12) is equivalent to Eq.(3.11). We have also performed positive values for α which may be less relevant in the actual universe. In this case, only $\alpha = 1$ yields the qualitatively similar behavior, but the cases for $\alpha > 1$ are not clear within our calculations probably due to numerical error.

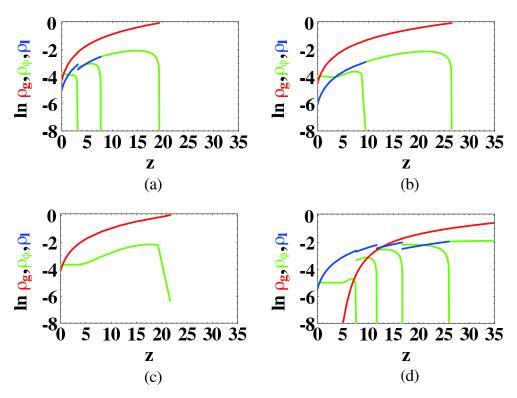


Fig. 4. Time evolution of various cosmic densities as a function of red shift z. Same as Fig 2(a), but with time dependent condensation rate $\tilde{\Gamma} = 0.1a(t)^{\alpha}$ where $\alpha = -1, -2, -3$, and +1, respectively for (a), (b), (c), (d). Other parameters are set as $\tilde{m}^2 \simeq 0.01$, $\lambda = -0.1$.

3.3. Numerical Γ and m -robustness of BEC

Here we show the robustness of BEC on the relatively wide range of numerical values of condensation rate Γ and boson mass m, etc.

The boson mass turns out to be 0.0024eV, 0.0030eV, 0.0041eV, 0.0033eV, 0.0019eV, 0.0024eV, respectively for the parameters (a)-(f) in Fig.5. The condensation rate Γ turns out to be 1.411×10^{-32} eV, 8.37×10^{-32} eV, 4.050×10^{-32} eV, 1.0521×10^{-31} eV, 8.593×10^{-33} eV, 2.272×10^{-31} eV in the same order. The qualitative feature of our model did not change under the above variations of parameters. Further variation will be possible in principle, but our numerical code at present does not yield reliable results. This applies especially the late stage of the accelerating expansion, due to the exponentially reducing energy density.

From the above results, we notice that the physical quantities m and Γ are not simply related with parameters \tilde{m} and $\tilde{\Gamma}$. Actually, the boson mass m only changes about factor 2 while the parameter mass \tilde{m} changes about factor 16. On the other hand, the condensation rate Γ changes about factor 20 while the parameter $\tilde{\Gamma}$ only changes about factor 4.

Robustness of the boson mass value $0.003 \text{eV} \pm 0.001 \text{eV}$ may be somewhat interesting. However, we have not yet resolved the origin of this robustness; it may be due to the intrinsic nature of our model, or it may simply represent that our numerical

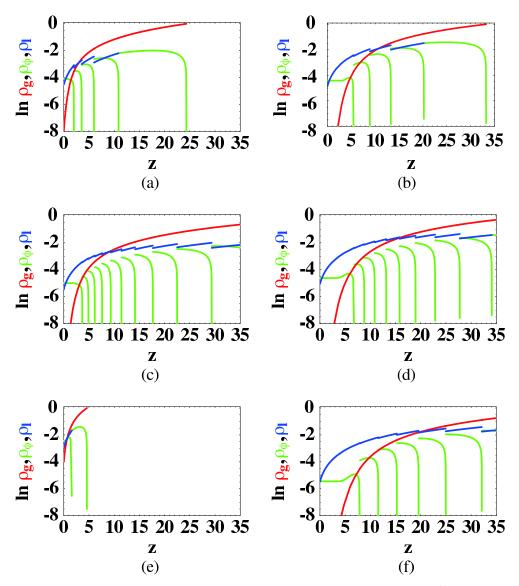


Fig. 5. The robustness of BEC on the wide range of numerical values of \tilde{m} , $\tilde{\Gamma}$, and λ . (a) $\tilde{m}^2 = 0.01$, $\tilde{\Gamma} = 0.1$, $\lambda = -0.1$. (b) $\tilde{m}^2 = 0.01$, $\tilde{\Gamma} = 0.4$, $\lambda = -0.1$. (c) $\tilde{m}^2 = 0.01$, $\tilde{\Gamma} = 0.1$, $\lambda = -1$. (d) $\tilde{m}^2 = 0.01$, $\tilde{\Gamma} = 0.4$, $\lambda = -1$. (e) $\tilde{m}^2 = 0.04$, $\tilde{\Gamma} = 0.4$, $\lambda = -0.1$. (f) $\tilde{m}^2 = 0.0025$, $\tilde{\Gamma} = 0.4$, $\lambda = -0.1$.

range is too limited. Therefore, we will not specify the boson mass in the following arguments, but leave some possible rage of mass values open for further discussions.

3.4. BEC instability and the collapse

BEC collapse is a very complicated process. During the collapse of BEC, gravitational potential energy, GM^2/R , is released, where M and R are typical mass and scale of the collapsing region. If this collapse were free from shock waves, the collapse were spherical symmetric and the collapsing BEC exceeded the critical mass, then most of the collapsing BEC would turn into black holes. However, such ideal conditions would never be fulfilled.

If the BEC collapse takes place smoothly, and the process is adiabatic, then the temperature of BEC is given by

$$T \approx R^{3(1-\gamma)} \approx M^{1-\gamma} \rho^{\gamma-1}, \qquad (3.13)$$

which is the same, if $\gamma = 5/3$, as the behavior of the adiabatic universe in Fig.(3), but the opposite time direction. The boson temperature is always below the critical temperature, $T \propto \rho^{2/3}$, and BEC is maintained.

If the BEC collapse takes place violently, and the gravitational energy always turns into uniform thermal energy, then the process is in virtual equilibrium, and the temperature of boson is given by

$$T \approx \frac{GMm}{R} \approx GM^{2/3} m \rho^{1/3}, \qquad (3.14)$$

which becomes $T \approx GMm/R \rightarrow m$, in the limit that the system size approaches to the Schwarzschild radius $R \approx 2GM$. This means that the boson becomes relativistic. Even in this case, the boson temperature is always below the critical temperature, and BEC is maintained. See Fig.3.

However in the real universe, shock waves are inevitably produced and fluctuations associated with the collapse would be enormous. As a result, some small portion of collapsed BEC terns into black holes and the rest portion would become normal boson gas. In any case, the universe becomes very clumpy at small scales.

The collapsed BEC will gravitationally attract baryons to form a cluster, as in the standard CDM model. By contrast, at large scales, the potential is not affected and is the same as that in the standard Λ CDM model. This point is further clarified below.

We would like to restrict our study in the linear instability analysis in this paper. This is the subject in the next section.

§4. Instability of BEC and large scale structure

After examining robustness of the BEC cosmological model in the above, we will now argue how the instability of BEC, which is extending on the entire universe, can manifest to form localized structures.

The BEC collapse inevitably takes place in the over-hill regime in our model. These collapsed components form localized objects and become direct seeds of the structures in the universe. Our special interest is the preferred scale of these structures. Though the full dynamics of the BEC collapse would require involved numerical calculations, linear instability analysis is always tractable,,⁴⁾ within semi-analytical calculations, to which we devote in this paper.

The metric is chosen as

$$ds^{2} = (1+2\Phi)dt^{2} - a^{2}(1-2\Phi)d\mathbf{x}^{2}, \qquad (4.1)$$

where $\Phi = \Phi(t, \vec{x})$ represents the gravitational potential and a = a(t) the cosmic scale factor. The Lagrangian for the BEC condensate mean field ϕ becomes, on this metric without a source term,

$$L = a(t)^{3}(1 - 2\Phi) \left((1 + 2\Phi)^{-1} |\dot{\phi}|^{2} - a(t)^{-2}(1 - 2\Phi)^{-1}(\nabla\phi) \cdot (\nabla\phi^{\dagger}) - m^{2} |\phi|^{2} - \frac{\lambda}{2} |\phi|^{4} + L_{g} \right)$$

$$\simeq a(t)^{3}(1 - 4\Phi)\dot{\phi}^{2} - a(t)(\nabla\phi)^{2} - m^{2}a(t)^{3}(1 - 2\Phi)\phi^{2} - \frac{\lambda}{2}a(t)^{3}(1 - 2\Phi)\phi^{4} + (1 - 2\Phi)a(t)^{3}L_{g}, \qquad (4.2)$$

where the last line is the linearized form. The source term can be negligible in our

analysis, since the BEC collapse takes place very rapidly compared to the slow steady condensation time scale. The equation of motion for the condensate becomes, up to the first order in Φ ,

$$\ddot{\phi} + 3\frac{\dot{a}}{a}\dot{\phi} - \frac{1}{a^2}\nabla^2\phi + m^2(1+2\Phi)\phi + \lambda(1+2\Phi)|\phi|^2\phi = 0.$$
(4.3)

The factor $1 + 2\Phi$ in the last term, which was not in,⁴) plays an essential role. The associated Poisson equation becomes

$$\nabla^2 \Phi = 4\pi G a^2 \left\{ \dot{\phi}^{\dagger} \dot{\phi} + \frac{\nabla}{a} \phi \cdot \frac{\nabla}{a} \phi^{\dagger} + m^2 |\phi|^2 + \frac{\lambda}{2} |\phi|^4 - \rho_0 \right\},\tag{4.4}$$

where ρ_0 is the uniform background energy density.

We now decompose the variables into the background component, with suffices 0, and the linearly perturbed component, with suffices 1, as

$$\phi = \phi_0 + \phi_1 \,, \tag{4.5}$$

$$\Phi = 0 + \Phi_1 \,. \tag{4.6}$$

The background is spatially uniform and only depends on time, while the perturbation is time and space-dependent. The background solution satisfies, from Eqs. $(4\cdot3)$, $(4\cdot4)$,

$$\ddot{\phi}_0 + 3\frac{\dot{a}}{a}\dot{\phi}_0 + \left(m^2 + \lambda|\phi_0|^2\right)\phi_0 = 0, \qquad (4.7)$$

$$\dot{\phi}_0^{\dagger} \dot{\phi}_0 + \left(m^2 + \frac{\lambda}{4} |\phi_0|^2 \right) |\phi_0|^2 - \rho_0 = 0.$$
(4.8)

In these Eqs.(4.7), (4.8), the variable ϕ_0 can be assumed to be real without generality since all the coefficients are real. The equations of motion for the perturbations are

$$0 = \ddot{\phi}_1 + 3\frac{\dot{a}}{a}\dot{\phi}_1 - \frac{1}{a^2}\nabla^2\phi_1 + m^2(\phi_1 + 2\Phi_1\phi_0) + \lambda\left(\phi_0^2\phi_1^{\dagger} + 2\phi_0^2\phi_1 + 2\Phi_1\phi_0^3\right), \frac{1}{4\pi Ga^2}\nabla^2\Phi_1 = \dot{\phi}_0(\dot{\phi}_1 + \dot{\phi}_1^{\dagger}) + (m^2 + \lambda|\phi_0|^2)\phi_0(\phi_1 + \phi_1^{\dagger}).$$
(4.9)

The variable ϕ_1 is complex and Φ_1 is real. Therefore we replace them by three real functions:

$$\phi_1 = x + iy \,, \tag{4.10}$$

$$\Phi_1 = z \,, \tag{4.11}$$

where $x = x(t, \vec{r}), y = y(t, \vec{r})$, and $z = z(t, \vec{r})$. These new functions x, y, z are decomposed into Fourier modes

$$x = \bar{x} \exp\left(\Omega t + i\vec{k}\cdot\vec{r}\right), \qquad (4.12)$$

$$y = \bar{y} \exp\left(\Omega t + i\vec{k}\cdot\vec{r}\right), \qquad (4.13)$$

$$z = \bar{z} \exp\left(\Omega t + i\vec{k} \cdot \vec{r}\right) \,, \tag{4.14}$$

where $\bar{x}, \bar{y}, \bar{z}, \Omega, \vec{k}$ are constants. Putting these into Eqs.(4.9), we have

$$\left(\Omega^2 + 3\frac{\dot{a}}{a}\Omega + \frac{\mathbf{k}^2}{a^2} + m^2 + 3\lambda\phi_0^2\right)\bar{x} + 2(m^2 + \lambda\phi_0^2)\phi_0\bar{z} = 0, \qquad (4.15)$$

$$\left(\Omega^2 + 3\frac{\dot{a}}{a}\Omega + \frac{\mathbf{k}^2}{a^2} + m^2 + \lambda\phi_0^2\right)\bar{y} = 0, \qquad (4.16)$$

$$\left(2\dot{\phi}_{0}\Omega + 2(m^{2} + \lambda\phi_{0}^{2})\phi_{0}\right)\bar{x} + \frac{\mathbf{k}^{2}}{4\pi Ga^{2}}\bar{z} = 0.$$
 (4.17)

Existence of a non-trivial solutions $\bar{x}, \bar{y}, \bar{z}$ requires that the above set of linear equations are dependent with each other. Thus we have the condition

$$\left[\left(\Omega^2 + 3\frac{\dot{a}}{a}\Omega + \frac{\mathbf{k}^2}{a^2} + m^2 + 3\lambda\phi_0^2 \right) \frac{\mathbf{k}^2}{4\pi G} - 2(m^2 + \lambda\phi_0^2)\phi_0 \left(2\dot{\phi}_0\Omega + 2(m^2 + \lambda\phi_0^2)\phi_0 \right) \right] \times \left(\Omega^2 + 3\frac{\dot{a}}{a}\Omega + \frac{\mathbf{k}^2}{a^2} + m^2 + \lambda\phi_0^2 \right) = 0, \qquad (4.18)$$

which determines the instability parameter Ω as a function of the wave number \vec{k} . If one of the solution Ω in this equation becomes positive for some \vec{k} , such mode becomes unstable with the time scale Ω^{-1*} . Since the shortest time scale for the structure of scale $l \equiv a/k$ to form is l/c from causality, such structure formation would be actually possible only if $\Omega^{-1} > l$. Thus the structure of linear scale l is possible only if the condition $k/a > \Omega$ is satisfied. More precisely, the first structure formation takes place at the shortest time scale. This condition, by setting α as a positive constant smaller than unity,

$$\alpha \frac{k}{a} = \Omega \text{ with } 0 < \alpha < 1, \tag{4.19}$$

^{*)} It should be remarked that even in the simple case $a = a_0 = 1$, $\phi_0 = \text{const}$, Ω^2 has positive real roots and is unstable for the case of $m^2 < 0$, $\lambda > 0$ unlike the statement in.⁴⁾

uniquely determines the preferred linear scale a/k_* of the structure formed after the BEC collapse.

The expression for $\alpha k/a = \Omega$ is solved for k, choosing the value associated with the most unstable mode among four solutions of Ω for Eq.(4.18), as

$$\frac{k_*}{a} = \left(\frac{-m_{eff}^2 + \sqrt{m_{eff}^4 + 64\pi G(1+\alpha^2)\left(m^4\phi_0^2 - 2\kappa m^2\phi_0^4 + \kappa^2\phi_0^6\right)}}{2(1+\alpha^2)}\right)^{1/2} \quad (4.20)$$

where adiabatic approximation H = 0, $\dot{\phi}_0 = 0$ is utilized since the collapse time scale is much smaller than cosmic and condensation time scales. In Eq.(4.20), we consider the regime so that $m_{eff}^2 \equiv m^2 - 3\kappa\phi_0^2 > 0$, i.e. ϕ_0 smaller than the value at the inflection point of the potential $V(\phi)$. This regime is first realized in the BEC condensation process. The above expression Eq.(4.20) can be further reduced to

$$\frac{k_*}{a} \approx \frac{8m^2\phi_0}{m_{eff}} \sqrt{\pi G\left(1 - 2\kappa \left(\frac{\phi_0}{m}\right)^2 + \kappa^2 \left(\frac{\phi_0}{m}\right)^4\right)},\tag{4.21}$$

since in general, the present mass scales, i.e. of order eV, are negligibly small in comparison with the Plank mass $10^{28}eV$: $m_{eff}^2 \approx \kappa \phi_0^2 \approx m^2 \ll m_{pl}^2 \approx G^{-1}$. A rough estimate of Eq.(4·21) and of the preferred scale is possible. Setting

 $m_{eff}^2 \approx \phi_0^2 \approx m^2$, Eq.(4·21) yields the linear scale $l_* \equiv a/k_*$

$$l_* \approx \left(\frac{m_{pl}}{m}\right) \frac{1}{m} \approx 10^{23} \text{cm} \approx 30 \left(\frac{\text{eV}}{m}\right)^2 \text{kpc.}$$
 (4.22)

The resultant mass scale associated with the BEC collapse, which took place at redshift z, would be

$$M_* = \rho_0 z^3 \frac{4\pi}{3} l_*^3 \approx 1.6 \times 10^{11} \left(\frac{z}{20}\right)^3 \left(\frac{m}{\text{eV}}\right)^{-6} M_{\odot}, \qquad (4.23)$$

in which strong mass dependence is apparent. Actually there are several different scenarios for the formation of localized structures, depending on the mass m of the boson. We suppose the first BEC collapses at about redshift $z \approx 20$.

(a) If the boson mass is about 1eV, then, the typical mass of the structure will be

$$M_* \approx 1.6 \times 10^{11} M_{\odot} \tag{4.24}$$

which is of order of a galaxy. Some fraction of this mass turns into a black hole and the remaining boson becomes a hot gas surrounding the black hole. This is the typical structure expected from the BEC collapse in the present cosmological model for this boson mass. The detail of the mass of such black holes necessitates elaborate numerical calculations, on which we will report in a separate report in the future.

(b) If the boson mass is about 10^{-3} eV, then the typical scale well exceeds the size of the horizon, as easily observed from the power in Eq.(4.23). Thus, a structure is not formed in the early stage of the BEC condensation while the condition $m_{eff}^2 \equiv$

 $m^2 - 3\kappa\phi_0^2 > 0$ holds. In this case, BEC condensation further proceeds and crosses over the inflection point, beyond there m_{eff}^2 becomes negative and we can no longer use the approximation $m_{eff}^2 \approx \phi_0^2 \approx m^2$. Then, we have to go back to Eq.(4·20), which yields the solution

$$\frac{k_*}{a} \approx \frac{|m_{eff}|}{\sqrt{1+\alpha^2}}.\tag{4.25}$$

It means that the strong instability initiates immediately after the mean field crosses over the inflection point. Thus we define the time τ as the elapsed time after crossing the inflection point. A structure of scale a/k is formed at around $\tau = a/(\alpha k)$. Since the BEC is very unstable and the time scale is short, we can expand $\phi(\tau) = \phi_{\inf} + \dot{\phi}_{\inf}\tau + O(\tau^2)$, where ϕ_{\inf} is the value of the condensation at the inflection point: i.e. $m^2 = 3\kappa\phi_{\inf}^2$. Utilizing the relations, $(k_*/a)^2 \approx |m^2 - 3\kappa\phi^2|/(1 + \alpha^2) = 6\kappa\phi_{\inf}\dot{\phi}_{\inf}\dot{\phi}_{\inf}\tau/(1 + \alpha^2)$, we have $\tau^{-1} = (6\kappa\dot{\phi}_{\inf}\phi_{\inf}\alpha^2/(1 + \alpha^2))^{1/3}$, and therefore $k/a = (\alpha\tau)^{-1} = (6\kappa\dot{\phi}_{\inf}\phi_{\inf}/(\alpha + \alpha^3))^{1/3}$. Putting approximate values $\dot{\rho}_{\phi} = -6H(\rho_{\phi} - V) + \Gamma\rho_g \approx \Gamma\rho_g$, and $\rho_g \approx \rho_{\phi} \approx m^2\phi^2$, we have

$$\frac{k_*}{a} \approx (6\kappa\phi^2\Gamma/(\alpha+\alpha^3))^{1/3} \approx (m^2\Gamma)^{1/3} \approx ((10^{-3}\text{eV})^210^{-32}\text{eV})^{1/3} \approx 10^{-13}\text{eV},$$
(4·26)

which corresponds to the size $l_* \approx 10^3$ km and $M_* \approx 10^{-1}$ g. Therefore, BEC collapse cannot form macroscopic cosmological structures. These clumps would work as the ordinary DM and the scenario of large structure formation reduces to the standard model.

Thus the above situations can be summarized as follows. We have two Jeans wave numbers: one is m^2/m_{pl} , which appears for the condensation ϕ_0 smaller than the inflection point, and $(m^2\Gamma)^{1/3}$, which appears for ϕ_0 larger than the inflection point. For the case (a) $m \approx 1 \text{eV}$, the former instability takes place and the latter has no chance to appears. For the case (b) $m \approx 10^{-3} \text{eV}$, the former instability is not sufficient and the latter strong instability sets in to make the BEC collapse.

(c) If the boson mass is far below 10^{-3} eV, then we can estimate the preferred mass scale utilizing the above scaling relation $M \propto m^{-2}$. For example, the boson of mass 10^{-22} eV would yield an object of the galaxy size, and 10^{-24} eV a cluster size. Because the mass is ultra-low, the boson would always be in the condensed phase. Therefore the BEC has a chance to form DM directly. This consideration naturally brings us to a popular idea that the DM around a galaxy or a cluster is formed from scalar field with ultra-low mass.⁹⁾⁻¹¹ We will leave this possibility open in this paper, and proceed to the next subject; radiation of gravitational wave.

§5. Observational remnants of the BEC cosmology

We now turn our attention to possible observational remnants of the BEC cosmological history, especially in the context of BEC collapses. Most prominent effect would be the emission of gravitational wave, which may be remaining as a fossil in our present universe.

5.1. Gravitational wave associated with the BEC decay

In our model, universe repeats violent decay of BEC to localized objects in general. Associated with this process, gravitational wave is expected to be produced. The energy emission rate of the gravitational wave from the moving body can be calculated from the formula

$$\frac{dE}{dt} = \frac{G}{45c^5} \left(\frac{d^3 D_{\alpha\beta}}{dt^3}\right)^2 \tag{5.1}$$

where

$$D_{\alpha\beta} = \int \rho \left(3x_{\alpha}x_{\beta} - r^2 \delta_{\alpha\beta} \right) dV$$
(5.2)

is the quadrupole of the whole mass distribution. Suppose the object of linear size R collapses with the typical speed v. Then the total energy emitted would be the integration of the above formula during the collapsing time scale,

$$E \approx \frac{dE}{dt} \Delta t \approx \left(\frac{GM^2}{R^2} \frac{v^6}{c^5}\right) \left(\frac{R}{v}\right) = \frac{GM^2}{R} \left(\frac{v}{c}\right)^5.$$
(5.3)

This is roughly the gravitational potential energy of the extended object multiplied by the 'efficiency' $(v/c)^5$. We now estimate possible remnant gravitational wave in the present background sky, for several cases below.

(a) If we adopt the mass of the boson is about 1eV, then from Eq.(4·24), the preferred scale is $R = 10^{23}$ cm, $M = 1.6 \times 10^{11} M_{\odot}$. If we tentatively assume v = c/10, then

$$E \approx 10^{53} \mathrm{erg}$$
 (5.4)

which should be compared with the total rest energy of a star: $M_{\odot} = 10^{54}$ erg. If we further assume that the first BEC collapse took place at redshift $z \approx 20$, then the present energy density of the gravitational wave becomes

$$\rho_{gr,z=0} = \rho_{gr,z=20} \left(20\right)^{-4} = \frac{E}{R^3} \left(20\right)^{-4} = 10^{-21} \frac{\text{erg}}{\text{cm}^3}$$
(5.5)

which should be compared with the total energy density at present, $\rho_{cr} = 10^{-29}$ g/cm³ = 10^{-8} erg/cm³, thus

$$\Omega_{gr,z=0} = 10^{-13}.$$
 (5.6)

Since the strain h associated with the gravitational wave is related with

$$\Omega_{gw} = \frac{\omega^2 h^2}{12H_0^2},$$
(5.7)

where ω is the frequency of the wave, we have

$$h \approx 10^{-11} \text{ for } \omega \approx (30 \text{kpc})^{-1} = 10^{-12} \text{Hz},$$
 (5.8)

$$h \approx 10^{-26} \text{ for } \omega \approx 10^3 \text{Hz},$$
 (5.9)

where the frequency is estimated by naive extrapolation. This should be compared with the present limit of the gravitational wave $h \approx 10^{-21}$ for $\omega \approx 10^3$ Hz.

The gravitational background formed during the inflation is estimated¹⁴) as

$$\Omega_{gw} = (H/m_{pl})^2 \,\Omega_r \approx \left(10^{-5}\right)^2 10^{-4} = 10^{-14},\tag{5.10}$$

and the associated strain is

$$h \approx 10^{-27}$$
 for $\omega \approx 10^3$ Hz. (5.11)

The gravitational background formed during the oscillation of the cosmic string¹⁴) is

$$\Omega_{gw} = 100 \left(G\mu/c^2 \right) \Omega_r \approx 100 \cdot 10^{-5} \cdot 10^{-4} = 10^{-7}.$$
 (5.12)

(b) If we adopt the mass of the boson is about 10^{-3} eV, then from Eq.(4·26), the preferred scale is $R = 10^8$ cm, $M = 10^{-1}$ g. Then the present energy density of the gravitational wave becomes

$$\rho_{gr,z=0} = 10^{-51} \frac{\text{erg}}{\text{cm}^3}, \ \Omega_{gr,z=0} = 10^{-43},$$
(5.13)

mainly at frequency $\omega \approx (10^8 \text{cm})^{-1} \approx 10^3 \text{Hz}$, which is totally small and would be never be detected.

The overall amount of energy density, as estimated in Eq.(5.6), will not affect the present standard cosmology. However, the strain, as estimated in Eq.(5.8), may have a chance to be detected as well as the case of gravitational wave formed in the inflationary stage.

5.2. log-z periodicity

The BEC collapses do not take place randomly but they are periodical events in the logarithm of cosmic time. As argued in section 2, the bose gas density is simply reduced as $\rho_g \propto e^{-\Gamma t}$ in the over-hill regime since the condensation speed Γ is faster than the cosmic dilution time scale. Therefore ρ_g is simply transformed into ρ_{ϕ} . Just after each collapse, new BE-condensation always begins from $\phi = 0$ until it reaches some critical value $\rho_{\phi}^{cr} = O(1) V_{\text{max}} \approx m^4/(-\lambda)$. Therefore the condensation energy density behaves $[\rho_g(t_0) - \rho_g(t)]$ modulo ρ_{ϕ}^{cr} and

$$\rho_{\phi}\left(t\right) \approx \left[\rho_{g}\left(t_{0}\right) - \rho_{g}\left(t\right)\right]_{\text{mod }\rho_{\phi}^{cr}} \approx \left[\rho_{g}\left(t_{0}\right)\left(1 - e^{-\Gamma t}\right)\right]_{\text{mod }\rho_{\phi}^{cr}},\tag{5.14}$$

where t_0 is the time when the first condensation begins.

Accordingly, we expect that each BEC collapse takes place after the time interval Δt from the preceding collapse at time t, where Δt is determined by the condition

$$\rho_{\phi}^{cr} = \rho_g \left(t_0 \right) \left(e^{-\Gamma t} - e^{-\Gamma \left(t + \Delta t \right)} \right)$$
(5.15)

This implies that the occurrence of the BEC collapse is periodic in the logarithm of time, $\log(t)$. If the cosmic expansion is power law in time, i.e. $a(t) \propto t^{\text{const}}$, then

 $\log(t)$ - periodicity directly implies $\log(a)$ and $\log(z)$ -periodicities. For example, in the typical numerical calculation in Fig.(2), BEC collapse takes place at $z = \{33.2, 20.2, 13.3, 8.89, 5.50\}$, which is almost log-periodic.

This $\log(z)$ -periodicity is a general consequence of our model, provided that the over-hill regime and BEC repeats several times. Furthermore, this periodic BEC collapse may leave its trace in the non-linear regime in forms such as the discrete scale invariance or the hierarchical structure in the universe, provided the scale is appropriately chosen.

As was discussed in the previous section, the preferred scale of BEC collapse only depends on the basic parameters of the model; $l_* \approx m_{pl}/m^2$ for m > 1eV and $l_* \approx (m^2 \Gamma)^{1/3}$ for $m < 10^{-3}$ eV. Then the sequence of the cluster produced through BEC collapses has the series of mass proportional to z^3 , where z is the redshift of the collapse. Thus, the cluster mass also has the log-periodicity, and the largest cluster is formed at the first BEC collapse. The most interesting case would be when the boson mass is about 1eV. Then the hierarchy of galaxies are formed, for example in Fig.(2), $M/M_{\odot} = \{1.6 \times 10^{11}, 3.6 \times 10^{10}, 1.0 \times 10^{10}, 3.1 \times 10^9, 7.2 \times 10^8\}$. Detail of the arguments on the observational size is a future problem. If the boson mass is about 10^{-3} eV, then the hierarchy would yield no interesting scales with respect to the large scale structure formation.

§6. Summary

We have developed the cosmological model based on the Bose-Einstein Condensation (BEC) from various points of view. This BEC cosmology is characterized by (1) the unification of DE and DM, (2) their mutual conversion, (3) quantum mechanical condensation as a novel phase of DE, (4) violent collapse of DE, (5) log-z periodicity of the DE collapses, (6) black hole formation from DE, (7) formation of localized objects in high redshift regime, (8) inevitable final phase of accelerated expansion, etc. These have been briefly explained in section 2. We have examined this model in detail especially with respect to its robustness and instability in this paper.

We have first examined the robustness of the model in section 3. By assuming thermal equilibrium of the boson field and the radiation in the early universe, we set the upper limit of the mass for the boson, which turned out to be about eV. Thus we have showed that BEC takes place very naturally in the universe. Moreover, if the boson has not been in equilibrium with radiation in the past, then even any value of mass is allowed. Next we demonstrated that the BEC takes place in the wide range of microscopic parameters of boson mass m, self coupling λ , and the condensation rate Γ . Furthermore, we have revealed that the time dependence of Γ does not qualitatively affect the BEC model. Thus we have been able to show the robustness and the naturalness of the cosmological BEC model.

Then we have examined the *instability* of BEC in section 4. We have calculated a preferred scale of the structure formed after the BEC collapse associated with this instability. This scale turns out to be quite sensitive to the mass of the boson. If the boson mass is about 1eV, the preferred scale is $l_* \approx m_{pl}/m^2$ and it is about a galaxy size. If the boson mass is about 10^{-3} eV, the scale is $l_* \approx (m^2 \Gamma)^{1/3}$ and it is about a gram. If the boson mass is far much smaller, there is a possibility that DM is formed as BEC, and the preferred scale can be of galaxy or cluster size. We have also estimated the amount of the remnant gravitational wave associated with the BEC collapse. It turns out to be marginally observable in the near future if the parameters of our model is most optimized, otherwise it is simply too small.

The present results as a whole, suggest that the boson mass is probably of order 10^{-3} eV to 1eV. These mass scales are so tiny that no empirical evidence for such boson has been found yet. However, it is potentially interesting that these mass scales are the same order as the neutrino masses. Therefore it would be natural to consider that the boson particle is a composite of neutrino-neutrino(or neutrino antineutrino) pair^{12),13)} though this requires further investigations including the problem of how Fermi surface can be stable in such tiny mass. We would like to further extend the cosmological BEC model in our next paper.

Acknowledgements

The work of T.F is supported by Grant-in-Aid for Scientific Research from the Ministry of Education, Science and Culture of Japan (#16540269). He is also grateful to C.S.Kim for his hospitality at Yonsei University and to BK21 of Korean Government for support of stay at Yonsei University.

References

- T.Fukuyama and M. Morikawa, Prog. Theor. Phys. 115 (2006), 1047, Proceedings of "The Third 21COE Symposium: Astrophysics as Interdisciplinary Science' 31 of Journal of Physics (2006) [astro-ph/0509789]
- 2) E.M. Lifshitz and L.P.Pitaevskii, Statistical Physics Part 2 (Pergamon Press 1977)
- 3) C.A.Sackett, H.T.C.Stoofl, and F.G.Hulet, Phys. Rev. Lett. 80 (1998), 2031.
- 4) M.Yu.Khlopov, B.A.Malomed, and Ya.B.Zeldovich, Mon. Not. R. astr. Soc. **215** (1985), 575.
- M.Nishiyama, M.Morita, and M.Morikawa, in Proceedings of the XXXIXth Rencontres de Moriond 143 (2004) [astro-ph/0403571]
- 6) M.Yu. Khlopov, S.G. Rubin (COSMION, Moscow & Moscow Phys. Eng. Inst.), A.S. Sakharov (CERN & Zurich, ETH). CERN-TH-2002-033, Feb 2002.14pp. Grav.&Cosmol. 8, Suppl. 2002, pp.57-65 [astro-ph/0202505]; Maxim.Yu. Khlopov, Sergei.G. Rubin, Alexander. S. Sakharov [astro-ph/0401532]
- 7) H.J. Jensen, Self-Organized Criticality (Cambridge, Cambridge University Press, 1998)
- 8) D.J. Kaup, Phys. Rev. 172 (1968), 1331.
- 9) E. W. Mielke, B. Fuchs, and F. E. Schunck. [astro-ph/0608526]
- 10) F. S. Guzman, and L. A. Urena-Lopez.[astro-ph/0603613]
- M. P. Silverman and R. L. Mallett, General Relativity and Gravitation, 34, (2002); M. P. Silverman and R. L. Mallett, Class. Quantum Grav. 18 (2001), L103.
- 12) K.Nawa, E.Nakano, and H.Yabu, Phys. Rev. D 74 (2006), 034017.
- 13) A.Capolupo, S.Capozziello, and G.Vitiello, [astro-ph/0602467] (2006).
- 14) J. A. Peacock, Cosmological Physics, Cambridge University Press (2003).