Formation of Hydrogen Impurity States in Silicon and Insulators at Low Implantation Energies

T. Prokscha,^{1, *} E. Morenzoni,¹ D.G. Eshchenko,^{2, 1} N. Garifianov,^{3, 1} H. Glückler,^{1, †} R. Khasanov,^{1, 2} H. Luetkens,¹ and A. Suter¹

¹Paul Scherrer Institut, Labor für Myon-Spin Spektroskopie, CH-5232 Villigen PSI, Switzerland

²Physik Institut der Universität Zürich, CH-8057 Zürich, Switzerland

³Kazan Physicotechnical Institute, RAS, Kazan 420029, Russia

(Dated: August 11, 2021)

The formation of hydrogen-like muonium (Mu) has been studied as a function of implantation energy in intrinsic Si, thin films of condensed van der Waals gases (N₂, Ne, Ar, Xe), fused and crystalline quartz and sapphire. By varying the initial energy of positive muons (μ^+) between 1 and 30 keV the number of electron-hole pairs generated in the ionization track of the μ^+ can be tuned between a few and several thousand. The results show the strong suppression of the formation of those Mu states that depend on the availability of excess electrons. This indicates, that the role of H-impurity states in determining electric properties of semiconductors and insulators depends on the way how atomic H is introduced into the material.

PACS numbers: 78.70.-g, 76.75.+i, 36.10.Dr

The implantation of energetic (MeV) positive muons (μ^+) in insulators or semiconductors commonly leads to the formation of the hydrogen-like bound state muonium $[Mu = (\mu^+ e^-)]$ with a final charge state which can be either positive (Mu^+) , neutral (Mu^0) , or negative (Mu^-) . In semiconductors Mu is used to identify and investigate the electronic properties and the behavior of *isolated* hydrogen-like states [1, 2, 3], and hydrogen-related impurities which are of fundamental and technological interest due to their influence on the electrical and optical properties. Isolated H atoms in materials are difficult to detect by other spectroscopic means, which mostly require high H concentrations (see [4, 5] and references therein for examples of vibrational spectroscopy studies of Si). In contrast, Mu – which behaves like a light H isotope $(m_{\mu} \simeq m_p/9)$ – can be easily detected and characterized by the muon spin rotation (μSR) technique due to its high sensitivity per spin. Muonium states, formed after implantation of energetic μ^+ , remain isolated during the observational time window of the order of the μ^+ life time $(2.2 \,\mu s)$. Therefore, a large amount of experimental information on the formation, structure and electrical activity of isolated H states in semiconductors has been obtained from μ SR, which has played a pioneering role in the identification and characterization of hydrogen-like states. In Si, Ge and semiconductors of the III-V family two Mu states lying deep in the band gap have been identified at low temperatures (< 50 K)[1]: normal Mu_T in the tetrahedral interstitial site with a large isotropic hyperfine interaction (hfi), and *anomalous* Mu_{BC} at a bond-center between two host atoms with a smaller, anisotropic hfi. In covalent semiconductors, Mu_T acts as an acceptor and Mu_{BC} as a donor. Recently, novel, very weakly bound Mu states (shallow Mu, binding energies 15 - 60 meV) with very low hfi have been established in a number of II-VI and III-V (nitrides) compounds [6, 7, 8]. Theoretical work has shown an universal alignment of hydrogen levels in semiconductors and insulators [9], from which the electronic properties of hydrogen impurities can be derived. The predicted shallow donor hydrogen states in InN and ZnO have been confirmed experimentally by $\mu SR [7, 8].$

However, it has to be kept in mind that by the techniques used so far the spectroscopically investigated Hisotopes are energetically inserted in the solid. This results in a large number N_{eh} of electron-hole pairs generated during slowing down of the incident particle. For instance, all μ SR experiments performed up to now used MeV- μ^+ beams that generate $10^5 - 10^6$ electron-hole pairs per implanted μ^+ in the ionization track [10]. Similar or higher numbers of excess e^- are created by the implantation of H or D ions used in the case of vibrational spectroscopy or channeling experiments. A sizable fraction of these electron-hole pairs escapes prompt recombination and is still present around the thermalized impurity as shown in μ SR experiments with applied electric field **E** of both polarities. The **E**-field clearly changes the Mu formation probability by pushing track e^- and μ^+ apart or together [11, 12, 13, 14], demonstrating that a significant fraction of Mu in semiconductors and insulators is generated by the capture of a track e^- after the μ^+ has stopped at an interstitial or bond site. In semiconductors it appears that this so-called *delayed* Mu formation (in contrast to *prompt* Mu, where Mu forms during slowing down in charge-exchange cycles, followed by thermalization of Mu due to elastic collisions [14]) is the origin of Mu_{BC} and for the recently discovered shallow Mu centers in III-V and II-VI semiconductors [12, 13, 15]. The question therefore arises, whether and how the final states are influenced by the formation process, which is essential for studies on technologically important semiconductors and insulators. This can be studied by using

the polarized low-energy μ^+ (LE- μ^+) beam at the Paul Scherrer Insitute (PSI, Villigen, Switzerland) [16, 17] with variable implantation energy between 1 and 30 keV. It allows to investigate the formation of hydrogen-like Mu impurity states as a function of energy, *i.e.* as a function of N_{eh} . By varying the energy, N_{eh} can be tuned between a few and several thousand. This is up to five orders of magnitude less than for conventional MeV-muon beams. Below 1 keV nearly no track products are generated, thus approximating the case where H impurities are thermally introduced, which is the way, how trace atoms are incorporated in the lattice in the course of wafer growth and fabrication processes.

In this Letter we investigate for the first time the formation of thermal Mu as a prototype for isolated H impurities as a function of implantation energy. In addition to intrinsic Si and sapphire (Al_2O_3) with more than one type of Mu we investigated thin films of van der Waals solids (s-Ne, s-Ar, s-Xe, s-N₂) and fused and crystalline quartz (SiO_2) due to their simplicity concerning the final charge states: only one type of Mu⁰ exists with an isotropic hfi close to vacuum Mu^0 . We find that *delayed* Mu formation is energy dependent in the keV range in all the investigated samples. Below ~ 10 keV the formation of those H impurity states that require a sizeable amount of excess e^- is strongly suppressed. The data on Si and Al_2O_3 support the interpretations that Mu_{BC}^0 in Si [12] and Mu^- in Al₂O₃ [18] are formed by *delayed* capture of a track e^- .

The μ SR technique allows to differentiate between paramagnetic (Mu⁰) and μ^+ in diamagnetic environment (free μ^+ , Mu⁺ or Mu⁻). Due to the hyperfine coupling between the μ^+ and the e^- spin the observable Larmor precession frequency of isotropic Mu⁰ is about 103 times larger than for the free μ^+ . It splits into two intra-triplet lines that merge to one line at low fields (< 2 mT) where 50% of the muon polarization is not observed due to unresolved hyperfine oscillations between the triplet and singlet state. The diamagnetic and paramagnetic decay asymmetries A_D and A_{Mu} were determined by measuring the amplitudes of the μ^+ and Mu precession signals in transverse (perpendicular to the μ^+ spin) magnetic field, applied parallel to the sample normal. A_D and A_{Mu} are proportional to the fraction of muons in that particular states.

The 0.5-mm thick Si sample with 50 mm diameter (undoped, resistivity 10 k Ω cm, capped by a 2-nm thick oxide layer) was oriented with the $\langle 100 \rangle$ direction parallel to the sample normal. The quartz disc samples had thicknesses of 1 and 2 mm [SiO₂ crystal and fused quartz (Suprasil), respectively] and 50 mm diameter. The Al₂O₃ sample was a 0.5 mm-thick single crystal with 60 mm diameter. The solid gas films were grown at partial pressures between 10^{-6} and 5×10^{-5} hPa. Film thicknesses were about 1000 nm which is sufficient to stop all LE- μ^+ in the layer. At these deposition pressures grain sizes of order

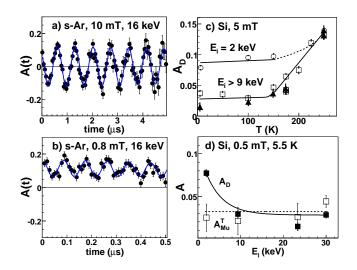


FIG. 1: a) Typical μ SR asymmetry spectrum A(t) for the diamagnetic signal in s-Ar, and b) corresponding signal at low fields showing the 103-times faster Mu precession superposed to the slow diamagnetic signal. c) Undoped Si, diamagnetic asymmetry A_D as a function of temperature T. Solid triangles: implantation energy $E_i > 20$ keV, open squares: $E_i = 9.3$ keV, open circles: $E_i = 2.0$ keV. d) A_D and Mu_T asymmetry A_{Mu}^{T} as a function of E_i . The lines in a) and b) are fits, and in c) and d) guides to the eye.

100 nm are obtained [19]. For details on the experimental setup we refer to ref. [20].

Figure 1 shows typical μ SR asymmetry spectra, and displays the results for Si. In Si, at 5 mT only the precession of the diamagnetic signal is observed. Due to limited statistics and time resolution Mu precession frequencies > 30 MHz are too high to be resolved with our present setup. In a field of 5 mT, the Mu_T^0 intra-triplet lines are at about 70 MHz, whereas the Mu_{BC}^{0} transitions are between 35 and 50 MHz, depending on the orientation of the **B**-field with respect to the $\langle 111 \rangle$ crystal axis. At 0.5 mT the Mu_{BC}^0 frequencies are nearly unchanged and therefore not observable with our setup, whereas the 7-MHz signal of Mu_T^0 becomes visible. The 0.5-mT data are fitted with two components, a μ^+ precession signal and the Mu_T^0 signal with exponential relaxation, whereas the 5-mT data are fitted with the μ^+ precession signal only. The temperature dependence of A_D at different implantation energies E_i is shown in Fig. 1a). Above 9 keV corresponding to a mean implantation depth $\langle d \rangle$ of 65 nm and $N_{eh} \simeq 2400 [10]$ - A_D exhibits the same temperature behavior as in bulk μ SR experiments [12]. The increase of A_D above ~ 150 K reflects the thermally induced ionization of Mu⁰_{BC}. At $E_i = 2$ keV ($\langle d \rangle \sim 18$ nm) and $T < 150 \text{ K} A_D$ is significantly larger than at higher energies. As Fig. 1b) shows the behavior of A_D is not related to a change of the Mu_T^0 fraction, which contrary to A_D does not depend on E_i . It rather reflects the unobserved Mu_{BC}^0 fraction which decreases with decreasing energy

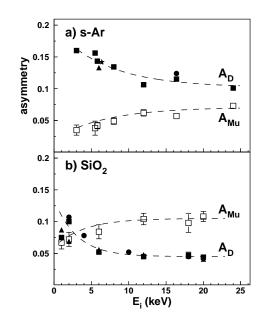


FIG. 2: Muon and Mu asymmetries A_D and A_{Mu} as a function of implantation energy E_i for a) s-Ar grown at 6.5×10^{-6} hPa, and b) SiO₂ crystal and glass (**Suprasil**), T = 20 K. The magnetic fields are 10 mT (circles), 5 mT (triangles), 2 mT (stars) and 0.8 mT (squares). The lines are guides to the eye.

and number of available track e^- . This is also supported by the convergence of the two curves in Fig. 1a) at high T where Mu⁰_{BC} is ionized. The ~ 2-nm thick oxide layer present on the Si surface is too thin to explain the observed reduction of the Mu formation. Moreover, in a SiO₂ layer at low energy a higher Mu fraction should be observed, see Fig. 2b). The different dependence on the availability of excess e^- indicate that the main fraction of Mu⁰_{BC} is due to *delayed* formation, whereas Mu⁰_T is a consequence of charge-exchange processes at epithermal energies – in agreement with bulk μ SR studies, where an applied **E**-field was used to vary the average distance between μ^+ and excess e^- , and therefore the relative formation probability of these two states [12].

Figure 2 shows the energy dependence of A_D and $A_{\rm Mu}$ for s-Ar (a) and SiO₂ (b). Only isotropic Mu is present, and A_D and A_{Mu} represent a direct measure of the μ^+ and Mu fraction in the sample. The sum A_{tot} $= A_D + 2A_{Mu} = 0.263(1)$ is the total observable asymmetry, and there is within the experimental errors no missing fraction. Qualitatively, the s-Ar and SiO_2 data display the same behavior: with increasing energy A_D is decreasing while A_{Mu} is increasing correspondingly. The energy-dependent diamagnetic fractions $F_D = A_D/A_{tot}$ for various insulators are summarized in Fig. 3. With the exception of s-Ne all samples show a decreasing diamagnetic fraction with increasing energy. For SiO_2 and s-Xe bulk Mu fractions $F_{Mu} = (1 - F_D)$ of 85% and ~ 100%, respectively, are obtained at 20 keV [corresponding to $\langle d \rangle = 155 \text{ nm (SiO}_2), \langle d \rangle = 185 \text{ nm (s-Xe)}.$ At this

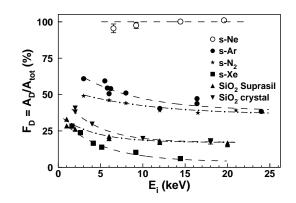


FIG. 3: Comparison of the diamagnetic fraction F_D as a function of implantation energy E_i for different samples, B = 10 mT. Deposition pressures were: 7×10^{-6} hPa for s-Ne, 6.5×10^{-6} hPa for s-Ar, 2.2×10^{-5} hPa for s-N₂, and 1.5×10^{-5} hPa for s-Xe. The lines are guides to the eye.

energy the number of electron-hole pairs created in the ionization track is about 1000 [10]. In the s-Ar and s-N₂ films even at the highest energy the observed Mu fractions ($F_{\rm Mu} \sim 60\%$) are lower than the bulk results obtained with 4-MeV μ^+ [$F_{\rm Mu} \sim 100\%$ (s-Ar), $F_{\rm Mu} \sim 80\%$ (s-N₂ at T < 30 K)]. The discrepancy is even more drastic for s-Ne where the film data are consistent with $F_{\rm Mu} = 0$ in contrast to the bulk data with $F_{\rm Mu} = 90\%$ [14]. This disagreement can be explained by the suppression of Mu formation in granular s-Ne, s-Ar and s-N₂ thin films, as we discuss below.

The decrease of F_D with increasing E_i reflects the onset of *delayed* Mu formation with increasing availability of excess e^- . From the flattening of F_D at ~ 20 keV we estimate the number of excess e^- necessary to saturate the *delayed* Mu yield to be of the order of thousand. The e^- may escape recombination with the μ^+ by several processes: recombination with a cation from the ion track, trapping at grain boundaries, voids, and surfaces or escape from the surface (e^- escape depth ~ 100 nm in s-Ar and s-Xe [21], e^- mean free path in Si is ~ 20 nm at 300 K, increasing to > 100 nm at lower T). An additional obstacle for electron-muon recombination is also the large escape depth of 20 - 100 nm of *epithermal* μ^+ in wide band gap insulators such as $s-N_2$, s-Ar and s-Ne [22]: after leaving the charge-exchange cycles where the last e^{-} are released the μ^+ may move such a distance away from its ionization track, further losing energy inefficiently by elastic collisions. This large $e^- - \mu^+$ separation and the trapping of e^- combine all together to suppress the delayed Mu formation channel in s-Ne, s-Ar and s- N_2 . The total suppression of Mu formation in s-Ne is probably a consequence of a μ^+ escape depth larger than the typical grain size, making the formation of a delayed $e^- - \mu^+$ bound state unlikely.

The energy dependence at T < 100 K of A_D in sapphire (Fig. 4) shows an interesting anomaly compared to

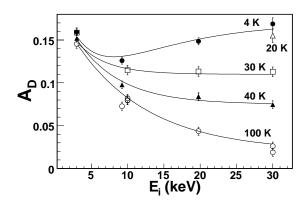


FIG. 4: Diamagnetic asymmetry A_D as function of implantation energy E_i for sapphire, measured at B = 10 mT at different temperatures. The lines are guides to the eye.

the data presented so far. At 100 K A_D decreases with increasing energy and reaches its smallest value of 0.025 at 30 keV. This behavior correlates with the onset of *delayed* formation of Mu⁰ as seen in other insulators. The energy dependence of A_D becomes less pronounced on reducing the temperature. At 4 K A_D exhibits a minimum at 10 keV and starts to increase again when further increasing the energy. This may reflect the *delayed* formation of diamagnetic Mu⁻, as suggested in a previous **E**-field μ SR experiment where the disappearence of Mu⁻ with increasing T is interpreted as thermal ioniziation of Mu⁻ with an activation temperature of 130 K [18]. A recent theoretical work shows that H⁻ could be the stable charge state in Al₂O₃ [23]. Our data support this idea, and that Mu⁻ is formed by *delayed* e^- capture.

In conclusion, the measured energy dependence of Mu formation in intrinsic Si and insulators shows as a general behavior that the formation of *delayed* Mu states requires the presence of the order of thousand excess e^{-} in the ionization track. With LE- μ^+ H-impurity states can be studied without the generation of a non-equilibrium electron track. From the implantation energies involved we infer that the length scale of that part of the track that is involved in *delayed* Mu formation is of the order of 100 nm. At energies < 3 keV delayed Mu formation is nearly absent. This indicates that the formation of those H-impurity states which heavily depend on the availability of excess e^- is strongly suppressed in cases where the H-isotope is inserted in the solid without the concomitant presence of a sizeable number of excess e^- . This implies, that the role of H-impurity states in determining electric properties of semiconductors and insulators depends on the way how atomic H is incorporated into the material. The question of the relative importance of different possible H-states and their occurrence as native impurity states in semiconductors and insulators is generally not addressed and we hope that our results will foster new

theoretical and experimental studies in this area.

We are extending this kind of experiments to the investigation of shallow Mu states: Preliminary data in ZnO show also a decreasing shallow Mu fraction with decreasing implantation energy, which further supports the general trend found in other materials.

This work was fully performed at the Swiss Muon Source S μ S, Paul Scherrer Institute, Villigen, Switzerland. We are grateful to S.F.J. Cox for valuable discussions. We thank C. David from LMN at PSI for providing the Si sample. We thank M. Birke, Ch. Niedermayer and M. Pleines for their help in the initial phase of the experiment. The technical support by H.P. Weber is gratefully acknowledged.

- * E-Mail:thomas.prokscha@psi.ch
- [†] Present address:Zentralabteilung Technologie, FZ Jülich GmbH, D-52425 Jülich, Germany
- [1] B. D. Patterson, Rev. Mod. Phys. 60, 69 (1988).
- [2] K. H. Chow, B. Hitti, and R. F. Kiefl, in *Semiconductors and Semimetals Vol. 51A*, edited by M. Stavola (Academic Press, San Diego and London, 1998).
- [3] S. F. J. Cox, J. Phys.: Cond. Matt. 15, R1727 (2003).
- [4] R. N. Pereira *et al.*, Phys. Rev. **B** 72, 115212 (2005).
- [5] G. Lüpke et al., Phys. Rev. Lett. 88, 135501 (2002).
- [6] J. M. Gil *et al.*, Phys. Rev. **B 64**, 075205 (2001).
- [7] S. F. J. Cox et al., Phys. Rev. Lett. 86, 2601 (2001).
- [8] E. A. Davis, S. F. J. Cox, R. L. Lichti, and C. G. V. de Walle, Appl. Phys. Lett. 82, 592 (2003).
- [9] C. G. Van de Walle and J. Neugebauer, Nature 423, 626 (2003).
- [10] For the investigated insulators the mean energy E_{eh} for electron-hole pair creation ranges from 18 eV (SiO₂) to 40 eV for Ne (p. 1136 Vol 2 of [19]). For Si, $E_{eh} \simeq 3.7$ eV [F. E. Emery and T. A. Rabson, Phys. Rev. **140**, A2089 (1965)].
- [11] E. Krasnoperov et al., Phys. Rev. Lett. 69, 1560 (1992).
- [12] V. Storchak *et al.*, Phys. Rev. Lett. **78**, 2835 (1997).
- [13] D. G. Eshchenko, V. Storchak, and G. D. Morris, Phys. Lett. A 264, 226 (1999).
- [14] D. G. Eshchenko et al., Phys. Rev. B 66, 035105 (2002).
- [15] D. G. Eshchenko, V. G. Storchak, S. P. Cottrell, and S. F. J. Cox, Phys. Rev. B 68, 073201 (2003).
- [16] E. Morenzoni et al., Phys. Rev. Lett. 72, 2793 (1994).
- [17] E. Morenzoni *et al.*, Physica B **326**, 196 (2003).
- [18] J. D. Brewer et al., Physica B 289-290, 428 (2000).
- [19] Rare gas solids, Vol.I and II, edited by M. L. Klein and J. A. Venables (Academic, New York, 1975).
- [20] T. Prokscha et al., Physica B **326**, 52 (2003).
- [21] R. A. Baragiola, M. Shi, R. A. Vidal, and C. A. Dukes, Phys. Rev. B 58, 13212 (1998).
- [22] E. Morenzoni *et al.*, J. Phys.: Cond. Matt. **16**, S4583 (2004).
- [23] P. W. Peakcock and J. Robertson, Appl. Phys. Lett. 83, 2025 (2003).