Quantum Measurements and Gates by Code Deformation

H. Bombin and M.A. Martin-Delgado

Departamento de Física Teórica I, Universidad Complutense, 28040. Madrid, Spain.

The usual scenario in fault tolerant quantum computation involves certain amount of qubits encoded in each code block, transversal operations between them and destructive measurements of ancillary code blocks. We propose to complement this techniques with code deformation, in which a given code is progressively changed in such a way that encoded qubits can be created, manipulated and non-destructively measured. We apply this approach to surface codes, where the computation is performed in a single code layer which is deformed using 'cut and paste' operations. All the interactions between qubits remain purely local in a two-dimensional setting.

I. INTRODUCTION

Quantum computing is the art of controlling quantum coherence at will. It is no surprise then that the main obstacle towards this enormous achievement is the decoherence that any real-life quantum system will suffer unavoidably. The quest to overcome this difficulty, first believed to be insurmountable, led to the creation of quantum error correcting codes [1], [2]. These codes revolve around the idea of storing a small amount of quantum information in a large number of quantum degrees of freedom, so that the redundancy makes the information more resilient to errors. Among the most fruitful ones are stabilizer quantum error correcting codes [3], [4], which are particularly easy to analyze. Some of them even allow to implement interesting sets of gates transversally, that is, in such a way that localized errors do not spread uncontrolledly over the code block.

Transversal gates have proved themselves very useful, but sometimes they are not enough. In this paper we consider the concept of code deformation, which enlarges the amount of fault tolerant gates naturally implementable in a given code. The idea is that a quantum error correcting code can be slightly changed to give a new one, and that such changes can be applied one after the other to produce quantum gates on encoded qubits. The amount of encoded qubits can change due to deformations, giving rise to initialization and measurement operations. As we will see such ideas are natural in the context of topological codes, but they could be applied in other kinds of quantum error correcting codes.

An important practical problem regarding many theoretical proposals involving quantum error correction and fault tolerant computation is the non-locality of the elementary gates between the physical qubits that make up the codes. In some practical devices, elementary gates have a local nature, a severe restriction when errors are to be taken into account. Here dimensionality is another important issue, since it is not the same thing to have local gates in a 1D, 2D or 3D system.

Surface codes, introduced by Kitaev [5], are stabilizer codes with the interesting feature of being local in a 2D setup. In particular, the qubits can be arranged in a 2D lattice in such a way that the necessary measurements to control the errors only involve as few as four neighboring qubits. Then one can envision a quantum computer as a stack of layers. Each layer is a surface code encoding a single qubit, and CNot gates are performed transversally in pairs of layers. The problem with surface codes is that no other gate can be transversally implemented. To overcome this difficulty color codes were developed [6], which are also local in 2D, but allow the transversal implementation of the whole Clifford group, which is enough for quantum distillation and many other quantum information tasks, such as quantum teleportation. Extensions of color codes to 3D with nice transversal properties for universal quantum computation are also possible [7].

However, working with a 2D setup is a rather typical scenario in technological applications such as lithographic techniques and the like. In that case, the above setting with several stacks of planar codes becomes useless. Then one can wonder wether it is possible to implement non-trivial gates by means of some different scheme. In this paper we answer this question in the positive. In particular, we show how non-destructive measurements and CNot gates can be obtained by deforming a single-layered surface code. This is in sharp contrast with the standard approach to surface codes.

The idea of inserting and removing physical qubits from a surface code was introduced in [8] as a way to correct transversal Hadamard gates. This insertion an removal gives rise to a progressive reshaping of the lattice or, what is the same, a deformation of the code. We want to stress that indeed there is a fixed underlying lattice of qubits. When we say that a site is added to or removed from the surface code, we do not mean a change in the underlying physical system but just on the stabilizers that define our code. In a sense, what we are reshaping is a 'software' lattice, whereas the underlying 'hardware' lattice remains intact.

Similar ideas have already been discussed in the context of cluster states [9]. Our approach differs in several aspects. First, our discussion is based solely on the properties of 2D topological codes with no additional structure, which makes it clearer. It is natural for us to consider not only surfaces with holes, but really any kind of topologies, including those in which two types of boundaries appear next to each other. The way in which we propose to perform deformations fits naturally in the error correction scheme discussed in [8], and we show how the gates discussed in that work can be applied in our context. Moreover, we discuss code deformation in such a way that it can be inmediately applied to other codes, for example those in [6], [7].

Regarding approaches to surface codes for topological quantum computation processing, we want to stress that throughout this paper we are considering the scenario of active quantum error correction introduced in [1, 2] but applied to codes based on topological properties of a quantum system. The benefits that we want to explore in this approach come from the nice locality properties of surface codes and the metods for code deformation that we introduce. This is sometimes referred as quantum protection at the software level. Yet, there is another approach to topological quantum computation also envisioned by Kitaev [5] that considers the possibility of achieving the protection of quantum states at the hardware level. The underlying idea in this alternative proposal is that the quantum topological properties of the system may yield a self-protecting scenario in which, when an error pops up in the code, then the system is so well-protected topologically that it can correct those errors internally by itself, without resorting to external means as in the active error correction scenario. The initial reasons to believe that surface codes could lead to this type of self-protecting robustness were based on both the resistance to local errors versus global encoding along with the existence of a protecting energy gap. This gap is allegedly the physical mechanism for the topological protection since the quantum code is represented by the degenerate ground state of a quantum lattice Hamiltonian and the excited states amount to errors in the quantum topological code. However, Kitaev Hamiltonians are not stable with respect to thermal noise. This fact was already noticed in [8], and more recently, a final rigorous proof has been given in [10]. The only known model which shows thermal stability is the 4D Kitaev model [11].

In summary, we want to stress that in this paper our approach is that of active quantum error correction. In particular, this means that we are not considering any Kitaev Hamiltonian associated to our quantum codes. Instead, we perform external operations to achieve quantum error corrections on systems where the encoding of information is done at the topological level.

II. CODE DEFORMATION

An error correcting code is a subspace of the space of states of a given quantum system. The error correcting capabilities are related to the fact that certain operators or errors, those that the code can detect, do not connect orthogonal encoded states. We want to consider small changes that progressively deform one stabilizer code into another. The motivation is that such deformations can be used to initialize, transform and measure encoded qubits.

A. Stabilizer codes

Given a certain number of qubits, its group of Pauli operators \mathcal{P} is defined as that generated by tensor products of the usual X and Z single-qubit Pauli operators. For example, if we have five qubits, a generator would be $X \otimes 1 \otimes Y \otimes Z \otimes X$. A stabilizer code [3], [4] of length n is a subspace of the quantum system of n qubits. It is described as the subspace \mathcal{C} stabilized by an Abelian subgroup $\mathcal{S} \subset \mathcal{P}$. The stabilizer group \mathcal{S} must not contain -1as an element, and if it has n - k independent generators S_i , the encoded subspace \mathcal{C} has dimension 2^k and thus we say that it encodes k qubits. The encoded states $|\psi\rangle \in \mathcal{C}$ are characterized by the conditions $S_i |\psi\rangle = |\psi\rangle$, $i = 1, \ldots, n - k$.

An important tool in the understanding of stabilizer codes is the normalizer \mathcal{N} of \mathcal{S} . This is the subgroup of Pauli operators that commute with all the elements of \mathcal{S} . Define the weight of a Pauli operator as the number of non-trivial terms in its tensor product expression. Then, the minimum of the weights of the elements of $\mathcal{N} - \mathcal{S}$ gives the so called distance of the code. This is the minimum number of qubits that we have to manipulate in order to change one encoded state into another. Thus, the bigger this distance, the bigger the noise resilience of the code. From the normalizer one can always choose elements X_i , Z_i , $i = 1, \ldots, k$ such that

$$[X_i, X_j] = 0, \qquad [Z_i, Z_j] = 0, \qquad X_i Z_j = (-1)^{\delta_{i,j}} X_j Z_i. \tag{1}$$

These generate the group of encoded Pauli operators, that is, the Pauli operators of the encoded qubits.

B. Code transformations

Consider two codes \mathcal{C} , \mathcal{C}' with stabilizers \mathcal{S} , \mathcal{S}' , both with the same number of physical qubits n and encoded qubits k. Let us denote the generators of the stabilizers as S_i , S'_i , and the elements of the basis of encoded Pauli operators as X_i , Z_i and X'_i , Z'_i , respectively. The Clifford group [12] consists of those unitary operators U in our system of n qubits such that for any element $T \in \mathcal{P}$ we have $UTU^{\dagger} \in \mathcal{P}$. Consider the subset of Clifford operators Uwith $U\mathcal{S}U^{\dagger} = \mathcal{S}'$, that is, those that transform \mathcal{C} into \mathcal{C}' . Such operators are very general. For example, they include transversal operations [13], [3], in which $\mathcal{C}' = \mathcal{C}$ and $\mathcal{U} = u^{\otimes n}$ with u some unitary single-qubit operator. Transversal operations have a great importance in fault-tolerant quantum computation [14], [15], but it is interesting to look for alternatives that can widen the applicability of fault-tolerant codes. Here we explore the idea of code deformations, in which only some of the generators of the stabilizer change. Then, if r of them change we can write $S'_i = US_iU^{\dagger} = S_i$ for $i = r + 1, \ldots, n - k$. If this r is somehow small, it makes sense to talk about code deformations. We will see how in surface codes deformations have indeed a geometrical meaning, because they take the form of localized changes in the shape of a given surface. Because these changes do not alter the topology of the surfaces, we call them smooth deformations.

When $\mathcal{C} = \mathcal{C}'$, we have

$$UX_i U^{\dagger} \sim_{\mathcal{S}} \prod_j X_j^{a_{ij}} Z_j^{b_{ij}}, \qquad UZ_i U^{\dagger} \sim_{\mathcal{S}} \prod_j X_j^{c_{ij}} Z_j^{d_{ij}}, \tag{2}$$

where $a_{ij}, b_{ij}, c_{ij}, d_{ij} \in \mathbb{Z}_2$ and $A \sim_S B$ if A = BS for some $S \in S$. The evolution of the encoded Pauli operators (2) determines, up to a phase, the unitary evolution of the encoded qubits under U. In the case of code deformations, which change the code only partially, we can successively apply several operators U_i so that $U = U_t \dots U_1$ takes the code into itself. Thus, we can use deformations to perform Clifford gates, as we will see in particular in surface codes.

We have said that both codes, the initial and the final, have the same number of physical qubits. However, it should be noted that we can use the previous description also in a case in which the numbers differ. This is so because we can always enlarge any code with additional qubits. We simply add one stabilizer generator per new qubit, each one, for example, a Z on the corresponding qubit. This way, extra qubits are in a fixed state for encoded states and thus do not affect the code.

Indeed, it was the need to enlarge an existing code qubit by qubit which motivated the introduction of code deformations in [8] for surface codes. In the mentioned work the operator U, which amounts to several local CNot gates, is applied explicitly to the code in order to deform it. Alternatively, one can perform the deformation by measuring the new stabilizers S'_i , $i = 1, \ldots, r$. Some of the measurements can give an undesired value, so that the obtained code has stabilizers $m_i S_i$ with $m_i = \pm 1$. This could then be corrected applying a suitable Pauli operator, as we will see in specific examples. In practice, however, this correction is unnecessary, at least when error correction reduces to monitor errors in the system, as in [8]. In that case, one performs round after round of measurements. In each round, all the generators S_i are measured. These measurements are used to calculate with high confidence which errors occurred. When some measurement is done on encoded qubits, it must be interpreted taking these errors into account, which are never really corrected in any other way. Performing deformations by measuring the stabilizers fits nicely in this error correction scheme, because we can change the stabilizers to be measured from one round to another in order to get the desired deformations. However, for this deformation procedure to work it must be possible to correct errors successfully with high probability. In other case, one has to apply directly a suitable unitary operator. In the case of surface codes, deformations can be done through measurements as long as we keep them local when compared to the support of encoded Pauli operators, except for encoded operators which are being initialized or measured, as we discuss in the next section.

C. Initialization and measurement

The code transformations discussed in the previous section cannot change the number of encoded qubits. They can be done without introducing stabilizer violations, simply by implementing U suitably. But we can consider more general Clifford operators U, in particular such that the initial code C and the final code C' have a different number of encoded qubits. The condition $USU^{\dagger} = S'$ can no longer be imposed. In the case of deformations in surface codes, as will see, these correspond to changes in the topology of the surface, and thus we call them non-smooth deformations.

Suppose first that C encodes k qubits and C' encodes k + 1 qubits. Then C' has one stabilizer generator less. We consider those Clifford operators U with $S' \subsetneq U^{\dagger}SU$, that is, those which transform encoded states into encoded states. Then USU^{\dagger} is a subset of \mathcal{N}' generated by $\{S_i\}_{i=1}^{n-k} \cup \{T\}$ where T is a nontrivial encoded Pauli operator, $T \in \mathcal{N}' - S'$. This T has eigenvalue one after U has been applied. Thus, U not only adds one qubit but also initializes it in a definite way. We can consider in a similar way the introduction of several new qubits and their initialization. In the particular case of surface code deformations, such operators U will introduce changes in the topology which increase the number of nontrivial cycles.

Now consider the reverse case, so that C encodes k qubits and C' encodes k-1 qubits. Then C' has one stabilizer generator more. We consider those Clifford operators U with $USU^{\dagger} \subsetneq S'$, that is, those which are inverses of the transformations just considered. Then, $U^{\dagger}S'U$ is a subset of \mathcal{N} generated by $\{S_i\}_{i=1}^{n-k} \cup \{T\}$ where T is a nontrivial encoded Pauli operator, $T \in \mathcal{N} - S$. This T is mapped onto an element of S' through U, and in this sense gets measured. Thus, U removes one qubit and the corresponding degrees of freedom map onto possible violations of the stabilizer in the new code. Again, we can consider the removal and measurement of several qubits at the same time. For surface codes, such operators Uwill introduce changes in the topology which decrease the number of nontrivial cycles.

It should be noted that after initializing T or before measuring it we do not care if the code suffers a T error. In the first case because the encoded state satisfies T = 1, so that the action of T is trivial. In the second case, because the error will create decoherence between states with T = 1 and T = -1, which is irrelevant since we intend to measure T. This discussion is pertinent for surface codes, since changes in the topology will expose the code to errors, but these errors will always correspond to the operators being measured or initialized. In a surface code, the protection of quantum information is obtained by storing it in non-local degrees of freedom. Thus, it is unavoidable that when we perform an abrupt change in the topology of the surface some degrees of freedom become local. Fortunately, this causes no harm, because to initialize or measure an encoded operator T we only make T local.

III. SURFACE CODES

In order to construct surface codes one starts considering any two-dimensional lattice in which four links meet at each site and plaquettes can be two-colored. For our purposes and to fix ideas, a 'chessboard' lattice in the plane will mostly suffice, see Fig. 1. This lattice will have borders, which can be best understood as big missing faces. Since there are two kinds of plaquettes, dark and light, borders have also this labeling. In the interface between a dark and a light border there are missing edges that would separate the missing plaquettes.

To construct the quantum error correcting code from the lattice, a physical qubit must be placed at each site. The stabilizer S is generated by plaquette operators. Given a plaquette p we define the plaquette operator $X_p(Z_p)$ as the tensor product of X(Z) Pauli operators acting on those qubits lying on the plaquette. Then we attach X_p operators to dark plaquettes and Z_p operators to light plaquettes. All these operators commute due to

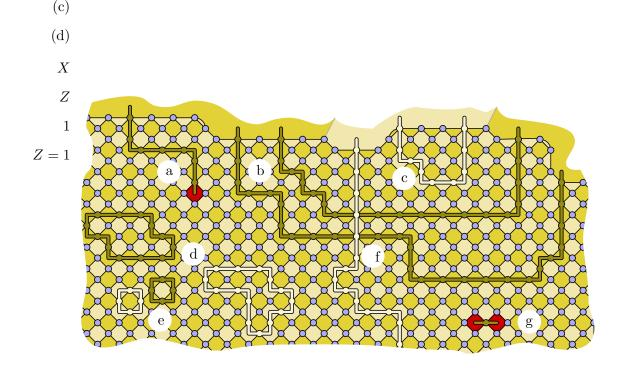


FIG. 1: A piece of a surface code with an irregular dark-light-dark border on the top part. There is a qubit at each site of the lattice. Dark (light) strings represent products of Z(X) operators. (e) Plaquette operators as strings. (c, d) Products of plaquette operators are boundary strings. (a, g) If a string operator has an endpoint at a plaquette, it will not commute with the plaquette operator. (b) If two strings operators are equal up to deformation, their action on encoded states is the same. (f) Crossing X and Z string operators anticommute.

the properties of the lattice, and thus the stabilizer is well defined.

Any operator which is just a tensor product of Z(X) operators acting on certain qubits can be visualized as a string that goes through the corresponding sites and lives on dark (light) plaquettes, see Fig. 1. So given a dark (light) strings s, i.e. a geometric object, we attach to it the operator $Z_s(X_s)$. If a light (dark) plaquette p is considered as a small closed dark (light) string, this definition agrees with the previous one, see Fig. 1 (e). For a closed string we mean a string with no endpoints. Given a dark (light) string operator sand a dark (light) plaquette p, $[Z_s, X_p] = 0$ ($[X_s, Z_p] = 0$) iff p is not an endpoint of s, see Fig. 1(a,g). Thus, if s is dark (light) closed string then $Z_s \in \mathcal{N}$ ($X_s \in \mathcal{N}$). As borders are indeed missing plaquettes, a dark (light) string s with its endpoints at dark (light) borders should be considered a closed string because $Z_s \in \mathcal{N}$ ($X_s \in \mathcal{N}$). In terms of homology, the homology of dark (light) strings is a homology relative to dark (light) borders [16], [17].

The previous observations imply that closed string operators generate the normalizer \mathcal{N} of the stabilizer \mathcal{S} . Moreover, \mathcal{S} is generated by boundary string operators. A dark (light)

boundary string is a string which encloses some portion of the surface, which can include dark (light) borders but not light (dark) ones. Then the elements of $\mathcal{N} - \mathcal{S}$ take the form $X_s Z_{s'}$, with s, s' closed and at least one of them not a boundary. The elements of the basis of encoded Pauli operators, $X_i, Z_i \in \mathcal{N} - \mathcal{S}$, can be chosen graphically. To this end, two points must be taken into account. First, when two dark (light) strings s, s' of the same type differ only by a boundary, see Fig. 1(b), the corresponding operators are equivalent up to products with stabilizer elements, $Z_s \sim_{\mathcal{S}} Z_{s'}$ ($X_s \sim_{\mathcal{S}} X_{s'}$). When we say that s and s'differ only by a boundary we mean that they can be deformed one into the other or, more exactly, that they are equivalent up to \mathbb{Z}_2 homology, $s \sim_H s'$. Secondly, if s is a dark string and s' a light string, $\{X_s, Z_s\} = 0$ iff s and s' have an odd number of sites in common or, what is the same, they cross an odd number of times, see Fig. 1(f).

All this is best illustrated with an example. Consider the surface code depicted in Fig. 2(a). It encodes a single qubit. Let s be the dark string and s' the light one. These strings are closed but not boundaries, and any other homologycally non-trivial string is equivalent to one of them. The Pauli operator basis is given by $Z_1 = Z_s$ and $X_1 = X_{s'}$. The bigger the width and height of the rectangular surface are (in terms of qubits), the more resilient the code will be to Z and X errors, respectively.

IV. SURFACE CODE DEFORMATION

We are now in position to discuss deformations in surface codes. As we have already mentioned, these take the form of geometrical changes in the shape of the surface. As qubits enter and exit the code, the dark and light borders of the surface change. We can move the borders, glue them together or create new ones cutting the surface. Although we talk about introducing and removing qubits from the surface, there is a fixed underlying square lattice of physical qubits. We change the stabilizers that define the code, not the physical system.

The basic mechanism is exemplified in Fig. 2(b), where a qubit in a light border is erased, causing the removal of a light plaquette operator and the change of two dark plaquette operators. To perform the deformation of the code, the new two-sited plaquette operators must be measured. In the absence of errors, their eigenvalues must agree. If they are negative, we can apply Z operators on those qubits marked in red. In practice, errors may appear and we just perform the measurements, which will then be interpreted at the error

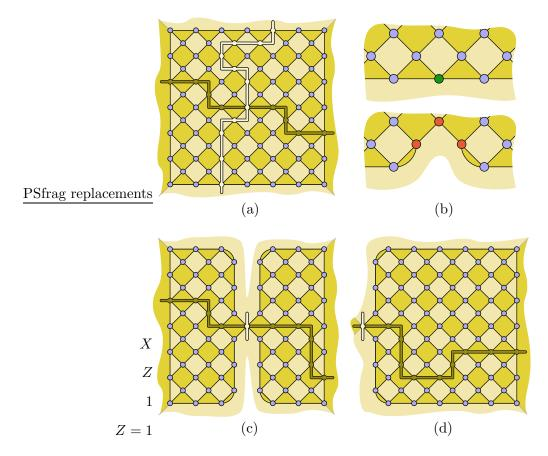


FIG. 2: (a) A surface code with a dark-light-dark-light border structure. It encodes a single qubit. Nontrivial strings that correspond to the encoded X and Z operators are displayed. (b) An elementary deformation. In case that after the removal of the green qubit the new two-sited plaquette operators have negative eigenvalue, Z operators are applied at red qubits. (c) The previous code after being deformed so that the encoded X becomes exposed to local measurements. (d) A dark border was reduced to expose the encoded X.

correction stage [8]. If the inverse deformation of that of Fig. 2(b) is performed, corrections have to be made on the qubit marked in green.

A. Smooth deformations

First we want to consider smooth deformations, in which the topology of the surface is not altered. Such transformations cannot change the number of encoded qubits, but can perform unitary gates on them. So suppose that we deform a surface in an arbitrary way, taking it finally back to its original form. The total deformation gives a continuous mapping

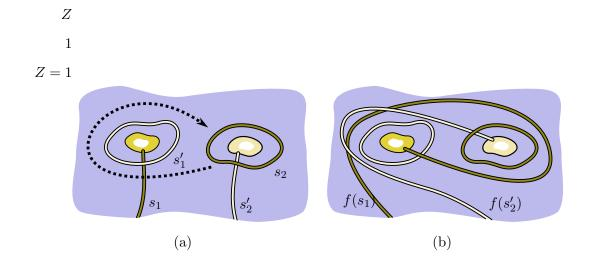


FIG. 3: A deformation that takes a light hole around a dark one gives rise to a CNot gate. (a)A piece of a surface code with a dark and a light hole and the nontrivial closed strings of interest.(b) After the deformation, two of the strings are mapped to different ones.

f of the original surface onto itself. In particular, this mapping takes strings s to f(s). Recall that encoded Pauli operators can be chosen to be string operators. Moreover, we can find light strings s_i and dark strings s'_i so that $X_i := X_{s_i}$ and $Z_i := Z_{s'_i}$ satisfy (1). Then, if U is the Clifford operator that performs the desired deformation on the surface code, we have

$$UX_i U^{\dagger} = X_{f(s_i)} \sim_{\mathcal{S}} \prod_j X_j^{a_{ij}}, \qquad UZ_i U^{\dagger} = Z_{f(s_i')} \sim_{\mathcal{S}} \prod_j Z_j^{d_{ij}}, \tag{3}$$

where $a_{ij}, d_{ij} \in \mathbb{Z}_2$ and $f(s_i) \sim_H \sum a_{ij}s_j$, $f(s'_i) \sim_H \sum d_{ij}s'_j$. The equations (3) give the evolution of encoded Pauli operators under U in terms of the continuous map f produced by the deformation related to U. It should be noted that (3) is very restrictive when compared to the general (2), so that many Clifford operations cannot be implemented using deformations. In particular, Hadamard gates H are out of reach because $H^{\dagger}XH = Z$ and deformations do not mix X and Z operators.

An example is displayed in Fig. 3, where the effect of moving a light hole around a dark one is analized. There are two encoded qubits involved in this operation. The deformation maps the strings s'_1 , s_2 to themselves and changes the strings s_1 , s'_2 giving $f(s_1) \sim_H s_1 + s_2$ and $f(s'_2) \sim_H s'_1 + s'_2$. Taking $X_i := X_{s_i}$ and $Z_i := Z_{s'_i}$, i = 1, 2, as the relevant encoded operators, the result of the deformation is

$$UX_1U^{\dagger} \sim_{\mathcal{S}} X_1, \qquad UZ_1U^{\dagger} \sim_{\mathcal{S}} Z_1Z_2, \qquad UX_2U^{\dagger} \sim_{\mathcal{S}} X_1X_2, \qquad UZ_2U^{\dagger} \sim_{\mathcal{S}} Z_2, \quad (4)$$

which corresponds to a CNot gate with the first qubit as source.

B. Non-smooth deformations

What happens when a surface code is drastically deformed? Let us return to the example code of Fig. 2(a) and deform it till there exists a nontrivial string of length one, see Fig. 2(c). Observe that at this point our code is absolutely exposed to X errors, but not to Z errors. The point then is that not only the environment can measure the encoded X_1 , but we also can. Since Z errors are still unlikely, the measurement is protected by the code. Although the measurement seems local, in practice we have to take error correction into account. For now, we will just concentrate on the effects of deformations in the absence of errors, and leave the discussion of their correction for later. The deformation can be undone, with the net result that the encoded state has been projected. Thus, we have succeeded in performing a non-destructive quantum measurement by code deformation. Visually, the measurement amounts to temporarily shrink one of the dimensions of the surface. We could have also employed a similar procedure to measure in the border, as shown in Fig. 2(d). In this case one of the dark borders is contracted.

The procedures that we have just described involve only smooth deformations, because we did not change the topology of the surface. However, in Fig. 2(c,d) the removal of a single qubit would have changed the topology. Because of the topological nature of the codes and their error correction procedures, it is more natural to consider non-smooth deformations. For example, let C be the surface code of Fig. 2(c) and let q be the qubit that maintains both pieces of the surface connected. Suppose that we remove q to obtain a new surface code C'. The dark square plaquettes that contained q in C are triangular after its removal. We call these new plaquettes p, p'. Because we want C' to include q, we need also an extra stabilizer to fix it. We choose X_q , the X Pauli operator on q. Removing q amounts to cut the surface, and C' encodes no qubits, so that we know that the deformation maps some encoded Pauli operator of the original code to a stabilizer of the new one. In fact, we can take U = 1 as the deformation operator. Let $|\psi\rangle \in C$. Then, if $X_1|\psi\rangle = X_q|\psi\rangle = |\psi\rangle$, we have $|\psi\rangle \in C'$. On the contrary, if $X_1|\psi\rangle = X_q|\psi\rangle = -|\psi\rangle$ then $|\psi\rangle \notin C'$. In particular, $|\psi\rangle$ violates the stabilizer conditions for the generators X_q , X_p and $X_{p'}$. In this sense, in going from C to C' we are measuring X_1 .

More generally, cutting a surface along a light string s that connects two different light borders amounts to measuring X_s . For cutting the surface along s we mean removing all

PSfrag replacements

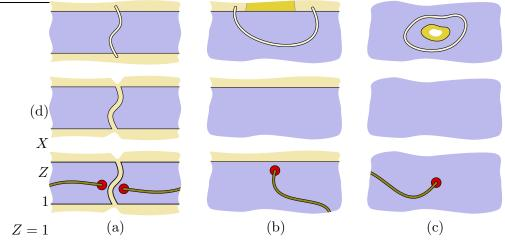


FIG. 4: The effect of non-smooth deformations. The pictures at the top part represent the initial situation. The X string operator to be measured is displayed as a light string. The two pictures below represent the situation afterwards, depending on the measurement outcome. The figures in the bottom correspond to the situation in which X = -1. The stabilizer violations appearing in this case correspond to nonlocal Z-strings, as displayed. These discontinuous deformations can be read off bottom-up. In that case, they represent the introduction of a new encoded qubit, together with the initialization X = 1. (a) A cut from border to border. (b) The contraction of a border. (c) The contraction of a hole.

the qubits along it, and we suppose that the operator U that performs the cut acts locally, in a neighborhood of the string. To check the previous statement, consider a light string s_d which is a slight deformation of s lying out of the support of U. Then $UX_{s_d}U^{\dagger} = X_{s_d}$ and $X_s \sim_S X_{s_d}$. In addition, $X_{s_d} \in \mathcal{C}'$ because s_d is a boundary in the new surface. Moreover, if $|\psi\rangle$ is an eigenstate of the stabilizers of \mathcal{S}' , then $X_{s_d}|\psi\rangle = -|\psi\rangle$ iff the number of violations in dark plaquettes in an area with boundary s_d is odd. Thus, the cut maps the eigenvalue of X_s to the parity of the number of violations that appear at each side of the cut. In the case of cuts along dark strings s, the measured operator is of course Z_s . We can consider also inverse processes, using similar arguments: If we paste two borders of the lattice together, the new string operator that runs along the junction is left with definite eigenvalue 1. Other non-smooth deformations such as puncturing and border removal are summarized in Fig. 4.

C. Error correction

Error correction in surface codes was analyzed in great detail in [8]. Thus, here we only intend to show how code deformation can be integrated into the picture given there, which we summarize now. First, error correction amounts really to keep track of errors as they show up. To this end, the local generators of the stabilizer are measured time after time. The results of each round of measurements gives a time slice, or indeed two, one for violations of X-type generators and one for violations of Z-type generators. For each type, the slices are arranged in a (2+1)-D fashion, where the extra dimension is time. Then, if violations at a given time are considered as particles, in the (2+1)-D picture we have their wordlines. In fact, from the measurements we do not get the actual wordlines. Rather, they have to be inferred, which can be done correctly with high probability using certain algorithm[8] as long as errors are below a threshold. For the procedure to succeed, the actual wordlines and the inferred ones must be homologically equivalent.

When deformations enter the picture, the error correction procedure that we have just described is left basically unchanged. When deformations involve a measurement, that is, the lost of an encoded qubit, the value of the measurement must be recovered taking into account the corrections. That is, the relevant stabilizer violations must be checked after errors have been canceled out. This is consistent with the fact that only the homology of the wordlines is relevant.

D. A particular implementation

There are many ways to encode qubits and to manipulate them through deformations in a surface code. Here we have chosen an implementation that is closely connected to the one in [8]. However, many other implementations could be given. For example, a disk with a dark external border and n dark holes encodes n qubits: X_i operators correspond to strings that enclose the holes and Z_i operators correspond to strings that connect holes to the external border.

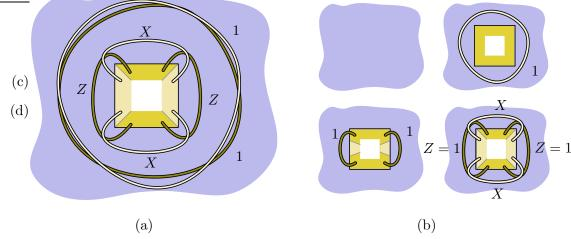


FIG. 5: (a) Each qubit is associated to a hole with a dark-light-dark-light border structure. Nontrivial operators are labeled with their value. (b) The deformation procedure to initialize a qubit in the state $|1\rangle$, as explained in the text.

1. Encoded qubits and initialization

Our starting point is a surface code with an arbitrary shape. As long as cut and paste operations are performed far enough from the borders, they are unimportant. The encoded qubits are holes in this surface, with the particular dark-light-dark-light border structure depicted in Fig. 5(a). We impose the condition that any string operator that surrounds such a hole must have eigenvalue 1, something that will be preserved by the gates proposed below. The encoded Z and X operators can be measured by shortening a suitable border. As for the initialization procedure for these encoded qubits in $|1\rangle$ ($|+\rangle$) states, it comprises two steps. First a dark (light) hole is created by puncturing the code. Then a pair of light (dark) borders are grown along the border of the hole. See Fig. 5(b) for a picture. The non-smooth operations involved in the procedure are the inverses of the ones shown in Fig. 4(b,c).

2. CNot gate

The deformation procedure to obtain a CNot gate is explained in Fig. 6. It has three steps. First the shape of the source and target qubits must be altered pasting respectively their dark and light borders, see Fig. 6(b). This operation introduces two new encoded

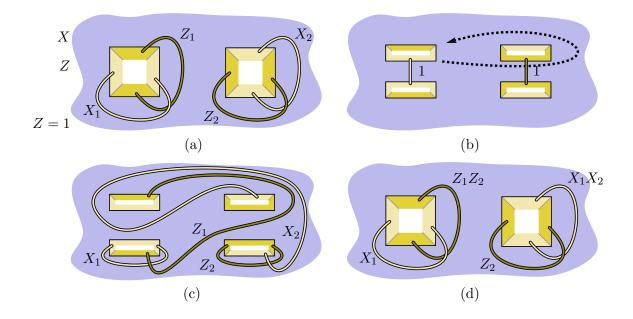


FIG. 6: The code deformation procedure to obtain a CNot gate. To improve readability, only some of the nontrivial strings are shown. (a) The qubits prior to the gate: the left one is the source qubit while the right one is the target. (b) A pair of paste operations are performed to obtain two-holed qubits. The hole movement which is about to be performed is displayed dashed. (c) The hole on the top of the first qubit winds around one of the holes of the second qubit and the string operators deform accordingly. (d) Finally a pair of cut operations are performed to recover the initial configuration. Encoded operators have evolved according to the intended CNot.

qubits because now new nontrivial strings exist. Next, one of the holes on the source qubit winds around one of the holes of the target qubit, as shown in Figs. 6(b,c). This step is where the CNot gate really takes place. Finally, both qubits must recover their original shape. This step involves cutting along strings, so that the two qubits that where created in the first step are measured. Comparing Fig. 6(a) and Fig. 6(d) we see that encoded operators evolve as in (4), so that a CNOT is obtained.

3. Qubit disconnection and reconnection

It is useful to disconnect a qubit from the rest of the surface code. This can be done in several ways, but we choose the one shown in Fig. 7. Observe that the isolated qubit lives in a lattice equivalent, up to smooth deformations, to the one in Fig. 2. These were precisely the qubits considered in [8], and thus we can apply all the single layer processes

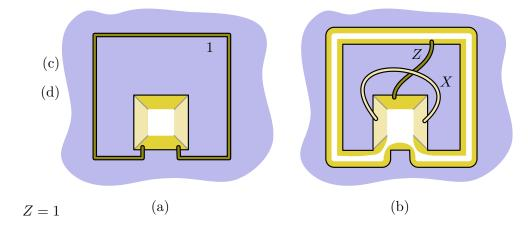


FIG. 7: The code deformation procedure to disconnect a qubit from the rest of the surface code. It can be inverted to reconnect a qubit. (a) The string operator along which the cut is done has eigenvalue 1. (b) After the cut is done, the resulting isolated qubit lives in the inner lattice, which is identical up to deformations to the one in Fig. 2(a).

considered there, such as transversal initialization of $|0\rangle$ and $|+\rangle$ states, X and Z destructive measurements and encoded Hadamard gates.

V. CONCLUSIONS

We have introduced code deformation as a tool to perform gates, initializations and measurements in stabilizer codes. The approach has been demonstrated in surface codes, where in conjunction with the techniques discussed in [8] allows to perform initialization in $|+\rangle$ or $|1\rangle$ states, measurements in Z or X basis, CNot gates and Hadamard gates without exposing any encoded qubit to errors. It is possible to use these operations to distill noisy states obtained through progressive 'growth' [8]. In particular, magic states [18] can be distilled in order to perform universal quantum computation.

Acknowledgements We acknowledge financial support from a PFI fellowship of the EJ-GV (H.B.), DGS grant under contract BFM 2003-05316-C02-01 (M.A.MD.), and CAM-UCM grant under ref. 910758.

- [1] P. Shor, 1995 Phys. Rev. A 52, 2493, 1995.
- [2] A. M. Steane, Phys. Rev. Lett. 77 793, 1996.

- [3] D. Gottesman, Phys. Rev. A 54, 1862 (1996).
- [4] A. R. Calderbank, E. M. Rains, P. W. Shor, N. J. A. Sloane, Phys. Rev. Lett. 78, 405, (1997).
- [5] A. Yu. Kitaev, Annals of Physics 303 no. 1, 2–30 (2003), quant-ph/9707021.
- [6] H. Bombin, M.A. Martin-Delgado; Phys. Rev. Lett. 97, 180501 (2006); quant-ph/0605138.
- [7] H. Bombin, M.A. Martin-Delgado; Phys. Rev. Lett. 98, 160502 (2007); quant-ph/0610024.
- [8] E. Dennis, A. Kitaev, A. Landahl, J. Preskill; J. Math. Phys. 43, 4452-4505 (2002).
- [9] R. Raussendorf, J. Harrington, K. Goyal; New J. Phys. 9 199 (2007); arXiv:quant-ph/0703143.
- [10] R. Alicki, M. Fannes, M. Horodecki; arXiv:0810.4584
- [11] R. Alicki, M. Horodecki, P. Horodecki, R. Horodecki; arXiv:0811.0033.
- [12] M. A. Nielsen and I. L. Chuang. "Quantum Computation and Quantum Information", Cambridge University Press, Cambridge, United Kingdom, 2000.
- [13] P.W. Shor in Proc. Symp. on the Found. Comp. Sci. (IEEE press, Los Alamitos, California), 56-65, (1996).
- [14] E. Knill, R. Laflamme, and W. H. Zurek, Philos. Trans. R. Soc. London, Ser. A 454, 365 (1998); arXiv:quant-ph/9702058.
- [15] B. Zeng, A. Cross, I. L. Chuang; arXiv:0706.1382.
- [16] S. B. Bravyi, A. Yu. Kitaev; arXiv:quant-ph/9811052.
- [17] H. Bombin, M.A. Martin-Delgado, J. Math. Phys. 48, 052105 (2007); arXiv:quant-ph/0605094.
- [18] S. Bravyi, A. Kitaev. Phys. Rev. A 71, 022316 (2005)