Symplectic algorithm for constant-pressure molecular dynamics using a

<page-header><page-header><text><text><text><text><text><text><text>

$$\mathcal{H}_{NA} = V^{-2/3} \sum \frac{p_i^2}{2m_i s^2} + U(V^{1/3} \mathbf{q}) + \frac{\pi_V^2}{2Q_V} + \frac{\pi_s^2}{2Q_s} + gkT \ln s + P_{ext}V , \qquad (1)$$

where p_i is the conjugate momentum to the scaled position $q_i = V^{-1/3}r_i$, P_{ext} is the external pressure and g is given by $N_f + 1$ where N_f is number of degrees of freedom of the original system. The quantities Q_V and Q_s are the masses of the Andersen "piston" and the Nosé thermostat variable, respectively.

The equations of motion for this system are

$$\dot{p}_i = -V^{1/3} \nabla_i U(V^{1/3} \mathbf{q})$$
 (2a)

$$\dot{q_i} = \frac{p_i}{s^2 m_i V^{2/3}}$$
 (2b)

$$\pi_V = \mathcal{P} - P_{ext} \tag{2c}$$

$$V = \pi_v / Q_V \tag{2d}$$

$$\dot{\pi_s} = V^{-2/3} s^{-3} \sum \frac{p_i^2}{m_i} - \frac{gkT}{s}$$
 (2e)

$$\dot{s} = \pi_s / Q_s , \qquad (2f)$$

where the instantaneous pressure \mathcal{P} is given by

$$\mathcal{P} = \frac{2}{3V} \sum_{i} \frac{p_i^2}{2m_i V^{2/3} s^2} - \frac{1}{3V} \sum_{i} \frac{\partial U}{\partial q_i} q_i \tag{3}$$

There are two major drawbacks to this approach: First, because of the time rescaling, the time variable in Nosé dynamics is not "real" time, so any discretized trajectory generated by numerically integrating the Nosé equations of motion must be transformed back into "real" time, leading to the configurations that are spaced at unequal "real"-time intervals. This is inconvenient for the construction of equilibrium averages, especially of dynamical quantities. Second, the Hamiltonian is not *separable*[8] (that is, the kinetic and potential terms in the Hamiltonian are not functions only of momenta and position variables, respectively), making standard Verlet/leapfrog approaches inapplicable.

By a change of variables and a time rescaling of the equations of motion, Hoover[9] derived new equations of motion that generate the same trajectories (for the exact solution) as the original Nosé Hamiltonian, but in real time. This Nosé-Hoover dynamics has become a standard method in molecular simulation. However, the change of variables that links the Nosé Hamiltonian to the Nosé-Hoover equations of motion is a non-canonical transformation - the total energy function of the system is still conserved, but it is no longer a Hamiltonian, since the equations of motion cannot be derived from it. Although a variety of very good time-reversible methods have been put forward,[10, 11] the lack of Hamiltonian structure precludes the use of symplectic integration schemes, which have been shown to have superior stability over non-symplectic methods[8].

2 The Nosé-Poincaré-Andersen (NPA) Hamiltonian

Recently, Bond, Leimkuhler and Laird[12] have developed a new formulation of Nosé constant-temperature dynamics in which a Poincaré time transformation is applied directly to the Nosé Hamiltonian, instead of applying a time transformation to the equations of motion as in Nosé-Hoover. The result of this is a method that runs in "real" time, but is also Hamiltonian in structure. In this work we combine this new thermostat with the Andersen method for constant pressure to give an algorithm for isothermal-isobaric molecular dynamics. For a system with an Andersen piston, the new Nosé-Poincaré-Andersen (NPA) Hamiltonian is given by

$$\mathcal{H}_{NPA} = [\mathcal{H}_{NA} - \mathcal{H}_{NA}(t=0)]s , \qquad (4)$$

where \mathcal{H}_{NA} is given in Eq. 1. As discussed in Ref. 12, the above form of the Hamiltonian (a specific case of a Poincaré time transformation) will generate the same trajectories as the original Nosé-Andersen Hamiltonian, except with time rescaled by s (which puts the trajectories back into real time), The resulting equations of motion (except for π_s) for this constant pressure and temperature Nosé-Poincaré Hamiltonian are the as those given above for the Nosé-Andersen system (Eqs. 2a-2f), except that the right-hand side is multiplied by the thermostat variable s. For π_s we have

$$\dot{\pi_s} = -s\frac{\partial\mathcal{H}}{\partial s} - \Delta H = V^{-2/3}\sum \frac{p_i^2}{m_i s^2} - gkT - \Delta H \tag{5}$$

where $\Delta \mathcal{H} \equiv \mathcal{H}_{NA} - \mathcal{H}_{NA}(t=0)$.

3 Integrating the NPA Equations of motion

The NPA Hamiltonian is nonseperable since the kinetic energy contains the extended "position" variables s and V. The equations of motion for a general time-independent, non-seperable Hamiltonian can be written (for general

positions Q and conjugate momenta P)

where $G(P,Q) = \frac{\partial \mathcal{H}}{\partial P}$ and $F(P,Q) = -\frac{\partial \mathcal{H}}{\partial Q}$. (For a separable Hamiltonian G is only a function of P and F is only a function of Q.) For such a nonseparable system, standard symplectic splitting methods, such as the Verlet/leapfrog algorithm, are not directly applicable. However, symplectic methods specifically for nonseparable systems have been developed[8]. One simple example that is second-order and time-reversible is the Generalized Leapfrog Algorithm (GLA)

$$P_{n+1/2} = P_n + hF(P_{n+1/2}, Q_n)/2$$

$$Q_{n+1} = Q_n + h[G(P_{n+1/2}, Q_n) + G(P_{n+1/2}, Q_{n+1})]/2$$

$$P_{n+1} = P_{n+1/2} + hF(P_{n+1/2}, Q_{n+1})/2,$$
(7)

where h is the time step and P_n and Q_n are the approximations to P(t) and Q(t) at $t = t_n = nh$. (This method can be obtained as the concatenation of the Symplectic Euler method,

$$P_{n+1} = P_n + hF(P_{n+1}, Q_n)$$

$$Q_{n+1} = Q_n + hG(P_{n+1}, Q_n),$$
(8)

with its *adjoint*[8]. The concatenation of a integrator with its adjoint guarantees a time-reversible method.) This method is a simple example of a class of symplectic integrators for nonseperable Hamiltonians[13, 14, 15, 16].

Applying the GLA to the NPA equations of motion gives

$$p_{i,n+1/2} = p_{i,n} - \frac{h}{2} s_n V_n^{1/3} \nabla_i U(V^{1/3} \mathbf{q})$$
 (9a)

$$\pi_{v,n+1/2} = \pi_{v,n} + \frac{h}{2} s_n [\mathcal{P}(\mathbf{q}_n, \mathbf{p}_{n+1/2}, V_n, s_n) - P_{ext}]$$
(9b)

$$\pi_{s,n+1/2} = \pi_{s,n} + \frac{h}{2} \left(\sum_{i=1}^{N} \frac{p_{i,n+1/2}^{2}}{m_{i} V_{n}^{2/3} s_{n}^{2}} - g k_{B} T \right) - \frac{h}{2} \Delta \mathcal{H}(\mathbf{q}_{n}, \mathbf{p}_{n+1/2}, V_{n}, \pi_{v,n+1/2}, s_{n}, \pi_{s,n+1/2})$$
(9c)

$$s_{n+1} = s_n + \frac{h}{2}(s_n + s_{n+1})\frac{\pi_{s,n+1/2}}{Q_s}$$
(9d)

$$V_{n+1} = V_n + \frac{h}{2}(s_n + s_{n+1})\frac{\pi_{v,n+1/2}}{Q_v}$$
(9e)

$$q_{i,n+1} = q_{i,n} + \frac{h}{2} \left(\frac{1}{s_n V_n^{2/3}} + \frac{1}{s_{n+1} V_{n+1}^{2/3}} \right) \frac{p_{i,n+1/2}}{m_i}$$
(9f)

$$\pi_{s,n+1} = \pi_{s,n+1/2} + \frac{h}{2} \left(\sum_{i=1}^{N} \frac{p_{i,n+1/2}^2}{m_i V_{n+1}^{2/3} s_{n+1}^2} - g k_B T \right) - \frac{h}{2} \Delta \mathcal{H}(\mathbf{q}_{n+1}, \mathbf{p}_{n+1/2}, V_{n+1}, \pi_{v,n+1/2}, s_{n+1}, \pi_{s,n+1/2})$$
(9g)

$$\pi_{v,n+1} = \pi_{v,n+1/2} + \frac{h}{2} s_{n+1} [\mathcal{P}(\mathbf{q}_{n+1}, \mathbf{p}_{n+1/2}, V_{n+1}, s_{n+1}) - P_{ext}]$$
(9h)

$$p_{i,n+1} = p_{i,n+1/2} + \frac{h}{2} s_{n+1} V_{n+1}^{1/3} \nabla_i U(V_{n+1}^{1/3} \mathbf{q_{n+1}})$$
(9i)

As in the case of the constant volume Nosé-Poincare algorithm, the GLA for the NPA is explicit - this is not necessarily the case for a general nonseperable Hamiltonian. Note that Eq. 9c requires the solution of a scalar quadratic equation for $\pi_{s,n+1/2}$. Details of how to solve this equation without involving subtractive cancellation can be found in Ref. 12.

4 Test Simulation Results and Summary

In order to evaluate this method, simulations were performed using an embedded atom potential for aluminum[17]. We report test simulations on a system of 256 particles with periodic boundary conditions for an aluminum melt at T = 1000K and P = 0. For this model mass is measured in amu, distance in Å and energy in eV, the natural time unit of the simulation is then 10.181fs, that is, a simulation time step of 0.1 corresponds to an acutal time step of 1.0181fs.

First the stability of the method was tested. Fig. 1(a) shows the value of the NPA Hamiltonian (a conserved quantity) as a function of time in a long run. The trajectory shown here was begun after initial equilibration at 1000K for 2×10^6 time steps (2.03ns). In this simulation, the values of Q_v and Q_s (in reduced units) were 10^{-4} and 2.5, respectively. The stability of the method is excellent, giving no noticeable drift in \mathcal{H}_{NPA} over the course of a long trajectory. The pressure and temperature trajectories for this run are also shown in Figs. 1(b) and 1(c), respectively.

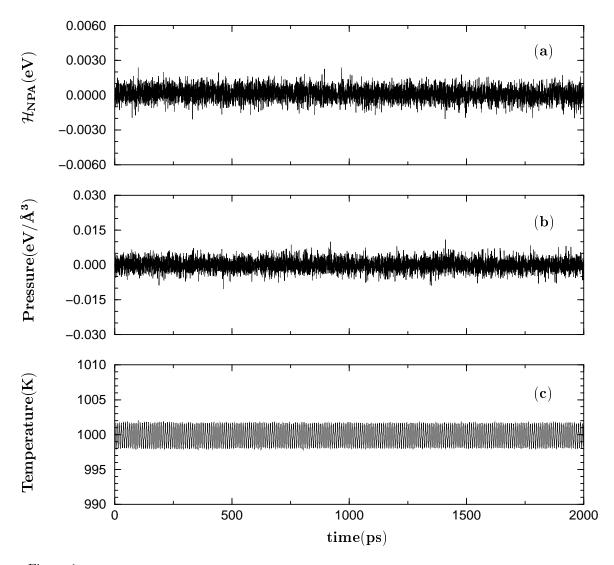


Figure 1: (a) The value of the NPA Hamiltonian as a function of time for a long run (over 2ns) on a 256 particle aluminum system. The starting configuration had been equilibrated at T = 1000K and P = 0. The values of Q_v and Q_s (in reduced units) are 0.4 and 10^{-4} , respectively. The pressure and temperature trajectories for this run are given in (b) and (c), respectively.

In Fig. 2(a)-(c), we show the ability of the method to regulate the pressure, temperature and density, respectively, for three sets of extended variable masses. (The values for Q_s were larger here than that used in Figure 1 because

small values of that variable lead to instabilities when the initial temperature is far from the target temperature.) The system was initialized to an fcc lattice of initial density 0.06021\AA^{-3} with the individual velocity components chosen from a Maxwell-Boltzmann distribution at 100K. The simulation was then run with the NPA with T = 1000K and P = 0. In all cases, the instantaneous pressure, temperature and density evolve quickly and stabilize about their desired values.

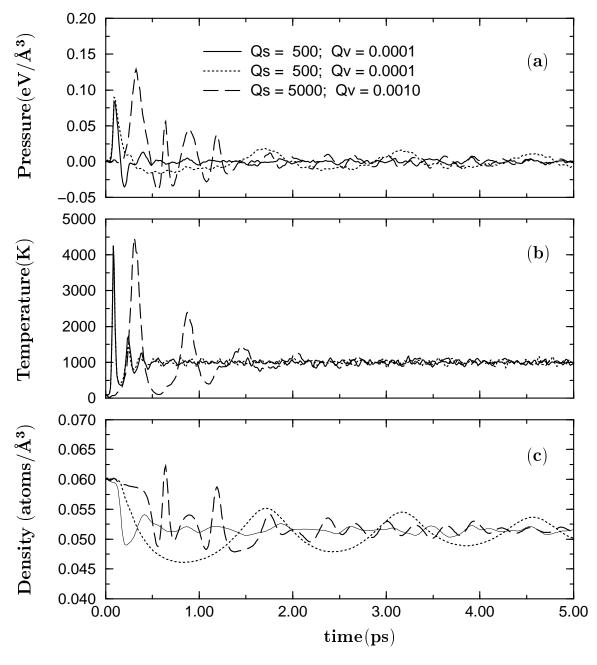


Figure 2: Pressure (a), temperature (b) and density (c)trajectories for the 256 particle aluminum system using the NPA algorithm with T = 1000K and P = 0 starting from an initial configuration in an fcc lattice with density $\rho = 0.06021 \text{\AA}^{-3}$ and initial velocities chosen from a Maxwell-Boltzmann distribution at 100K.

The GLA has a global error that is second-order in the time step. To demonstrate that this also is true in our results, a series of simulations were performed using various values for the time step. The system was initialized in an identical manner to that described in the last paragraph and then run for a total time of 2.0362 ps. Figure [3] shows, for several combinations of extended variable masses, a log-log plot of the energy error, as estimated by the

standard deviation of \mathcal{H}_{NPA} (Eq. 3), versus the time step. One notes that here smaller values of Q_v lead to smaller fluctuations in \mathcal{H}_{NPA} .

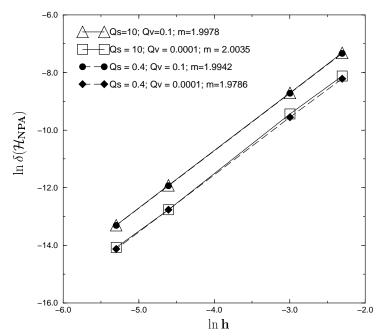


Figure 3: Log-log plot of the energy error $\delta \mathcal{H}_{NPA}$ versus the time step for a variety of piston and thermostat masses. The order of the error is given by the slope of lines and is labeled as m in the legend.

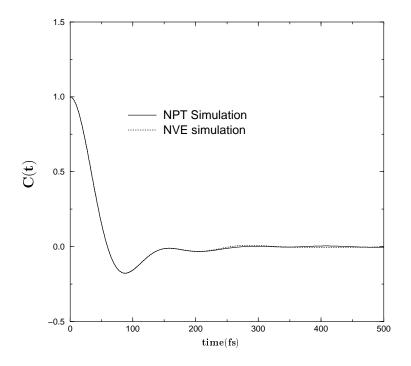


Figure 4: The normalized velocity autocorrelation function, C(t), for the embedded-atom model for aluminum calculated for a 256 particle system at T=1000K and P=0. The solid line is calculated using the NPA algorithm described herein. The dotted line is a constant NVE simulation under similar conditions.

Finally, to demonstrate that the method yields relevant dynamical quantities, the normalized velocity autocorrelation function, $C(t) = \langle \mathbf{v}(t) \cdot \mathbf{v}(0) \rangle / \langle \mathbf{v}(0) \cdot \mathbf{v}(0) \rangle$, was calculated using our constant NPT algorithm (with Q_v and

 Q_s as in Fig. 1) and compared to the same quantity calculated using standard constant NVE molecular dynamics (with a velocity-Verlet integrator[18]). The NVE simulations were run at an energy and density corresponding to the average energy and density for the constant NPT simulations. This comparison is shown in Figure [4]. Both systems were first equilibrated at 1000K for 200,000 steps (203.6 ps) and run for 20,000 steps (20.36 ps) to collect averages. C(t) for the Nosé-Poincaré-Andersen method for constant NPT molecular dynamics is indistinguishable in this figure from that of the NVE simulation.

5 Acknowledgements

We gratefully acknowledge Steve Bond and Ben Leimkuhler for helpful conversations and invaluable advice, as well as the Kansas Center for Advanced Scientific Computing for the use of their computer facilities. We also would like to thank the National Science Foundation (under grants CHE-9500211 and DMS-9627330) as well as the University of Kansas General Research Fund for their generous support of this research.

References

- [1] [*] Author to whom correspondence should be addressed.
- [2] M.A. Allen and D.J. Tildesley, Computer Simulation of Liquids, (Oxford Science Press, Oxford, 1987).
- [3] D. Frenkel and B. Smit, Understanding Molecular Simulation, (Academic Press, New York, 1996).
- [4] D. Brown and J. H. R. Clarke, Mol. Phys. 51, 1243–1252 (1984).
- [5] H.C. Andersen, J. Chem. Phys **72**, 2384–2393 (1980).
- [6] S. Nose, Mol. Phys. **52**, 255 (1984).
- [7] S. Nose, J. Chem. Phys. 81, 511 (1984).
- [8] J.M. Sanz-Serna and M.P Calvo, Numerical Hamiltonian Problems, (Chapman and Hall, New York, 1995).
- [9] W.G. Hoover, Phys. Rev. A **31**, 1695 (1985).
- [10] D.J. Tobias G.J. Martyna and M.L. Klein, J. Chem. Phys. 101, 4177–4189 (1994).
- [11] D.J. Tobias G.J. Martyna, M.E. Tuckerman and Michael L. Klein, Mol. Phys. 87, 1117–1157 (1996).
- [12] S.D. Bond, B.J. Leimkuhler, and B.B. Laird, J. Comp. Phys. 151, xxxx (1999).
- [13] J.M. Sanz-Serna, BIT **28**, 877–883 (1991).
- [14] F. Lasagni, ZAMP **39**, 952–953 (1988).
- [15] Y.B. Suris, U.S.S.R. Comput. Maths. Math. Phys. 29, 138–144 (1989).
- [16] J.M. Sanz-Serna, Acta Numer. 1, 243–286 (1991).
- [17] J. Mei and J.W. Davenport, Phys. Rev. B 46, 21–27 (1992).
- [18] W.C. Swope, H.C. Andersen, P.H. Berens, and K.R. Wilson, J. Chem. Phys. 76, 637 (1982).