# Modularity and community structure in networks

M. E. J. Newman

Department of Physics and Center for the Study of Complex Systems, Randall Laboratory, University of Michigan, Ann Arbor, MI 48109–1040

Many networks of interest in the sciences, including a variety of social and biological networks, are found to divide naturally into communities or modules. The problem of detecting and characterizing this community structure has attracted considerable recent attention. One of the most sensitive detection methods is optimization of the quality function known as "modularity" over the possible divisions of a network, but direct application of this method using, for instance, simulated annealing is computationally costly. Here we show that the modularity can be reformulated in terms of the eigenvectors of a new characteristic matrix for the network, which we call the modularity matrix, and that this reformulation leads to a spectral algorithm for community detection that returns results of better quality than competing methods in noticeably shorter running times. We demonstrate the algorithm with applications to several network data sets.

#### Introduction

Many systems of scientific interest can be represented as networks—sets of nodes or *vertices* joined in pairs by lines or *edges*. Examples include the Internet and the worldwide web, metabolic networks, food webs, neural networks, communication and distribution networks, and social networks. The study of networked systems has a history stretching back several centuries, but it has experienced a particular surge of interest in the last decade, especially in the mathematical sciences, partly as a result of the increasing availability of large-scale accurate data describing the topology of networks in the real world. Statistical analyses of these data have revealed some unexpected structural features, such as high network transitivity [1], power-law degree distributions [2], and the existence of repeated local motifs [3]; see [4, 5, 6] for reviews.

One issue that has received a considerable amount of attention is the detection and characterization of *com*munity structure in networks [7, 8], meaning the appearance of densely connected groups of vertices, with only sparser connections between groups (Fig. 1). The ability to detect such groups could be of significant practical importance. For instance, groups within the worldwide web might correspond to sets of web pages on related topics [9]; groups within social networks might correspond to social units or communities [10]. Merely the finding that a network contains tightly-knit groups at all can convey useful information: if a metabolic network were divided into such groups, for instance, it could provide evidence for a modular view of the network's dynamics, with different groups of nodes performing different functions with some degree of independence [11, 12].

Past work on methods for discovering groups in networks divides into two principal lines of research, both with long histories. The first, which goes by the name of *graph partitioning*, has been pursued particularly in computer science and related fields, with applications in parallel computing and VLSI design, among other areas [13, 14]. The second, identified by names such as *block* 

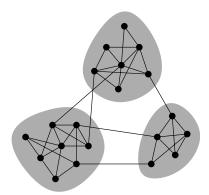


FIG. 1: The vertices in many networks fall naturally into groups or communities, sets of vertices (shaded) within which there are many edges, with only a smaller number of edges between vertices of different groups.

modeling, hierarchical clustering, or community structure detection, has been pursued by sociologists and more recently also by physicists and applied mathematicians, with applications especially to social and biological networks [7, 15, 16].

It is tempting to suggest that these two lines of research are really addressing the same question, albeit by somewhat different means. There are, however, important differences between the goals of the two camps that make quite different technical approaches desirable. A typical problem in graph partitioning is the division of a set of tasks between the processors of a parallel computer so as to minimize the necessary amount of interprocessor communication. In such an application the number of processors is usually known in advance and at least an approximate figure for the number of tasks that each processor can handle. Thus we know the number and size of the groups into which the network is to be split. Also, the goal is usually to find the best division of the network regardless of whether a good division even exists—there is little point in an algorithm or method that fails to divide the network in some cases.

Community structure detection, by contrast, is per-

haps best thought of as a data analysis technique used to shed light on the structure of large-scale network datasets, such as social networks, Internet and web data, or biochemical networks. Community structure methods normally assume that the network of interest divides naturally into subgroups and the experimenter's job is to find those groups. The number and size of the groups is thus determined by the network itself and not by the experimenter. Moreover, community structure methods may explicitly admit the possibility that no good division of the network exists, an outcome that is itself considered to be of interest for the light it sheds on the topology of the network.

In this paper our focus is on community structure detection in network datasets representing real-world systems of interest. However, both the similarities and differences between community structure methods and graph partitioning will motivate many of the developments that follow.

## The method of optimal modularity

Suppose then that we are given, or discover, the structure of some network and that we wish to determine whether there exists any natural division of its vertices into nonoverlapping groups or communities, where these communities may be of any size.

Let us approach this question in stages and focus initially on the problem of whether any good division of the network exists into just two communities. Perhaps the most obvious way to tackle this problem is to look for divisions of the vertices into two groups so as to minimize the number of edges running between the groups. This "minimum cut" approach is the approach adopted, virtually without exception, in the algorithms studied in the graph partitioning literature. However, as discussed above, the community structure problem differs crucially from graph partitioning in that the sizes of the communities are not normally known in advance. If community sizes are unconstrained then we are, for instance, at liberty to select the trivial division of the network that puts all the vertices in one of our two groups and none in the other, which guarantees we will have zero intergroup edges. This division is, in a sense, optimal, but clearly it does not tell us anything of any worth. We can, if we wish, artificially forbid this solution, but then a division that puts just one vertex in one group and the rest in the other will often be optimal, and so forth.

The problem is that simply counting edges is not a good way to quantify the intuitive concept of community structure. A good division of a network into communities is not merely one in which there are few edges between communities; it is one in which there are *fewer* than expected edges between communities. If the number of edges between two groups is only what one would expect on the basis of random chance, then few thoughtful observers would claim this constitutes evidence of meaningful community structure. On the other hand, if the number of edges between groups is significantly less than we expect by chance—or equivalently if the number within groups is significantly more—then it is reasonable to conclude that something interesting is going on.

This idea, that true community structure in a network corresponds to a statistically surprising arrangement of edges, can be quantified using the measure known as *modularity* [17]. The modularity is, up to a multiplicative constant, the number of edges falling within groups minus the expected number in an equivalent network with edges placed at random. (A precise mathematical formulation is given below.)

The modularity can be either positive or negative, with positive values indicating the possible presence of community structure. Thus, one can search for community structure precisely by looking for the divisions of a network that have positive, and preferably large, values of the modularity [18].

The evidence so far suggests that this is a highly effective way to tackle the problem. For instance, Guimerà and Amaral [12] and later Danon *et al.* [8] optimized modularity over possible partitions of computergenerated test networks using simulated annealing. In direct comparisons using standard measures, Danon *et al.* found that this method outperformed all other methods for community detection of which they were aware, in most cases by an impressive margin. On the basis of considerations such as these we consider maximization of the modularity to be perhaps the definitive current method of community detection, being at the same time based on sensible statistical principles and highly effective in practice.

Unfortunately, optimization by simulated annealing is not a workable approach for the large network problems facing today's scientists, because it demands too much computational effort. A number of alternative heuristic methods have been investigated, such as greedy algorithms [18] and extremal optimization [19]. Here we take a different approach based on a reformulation of the modularity in terms of the spectral properties of the network of interest.

Suppose our network contains n vertices. For a particular division of the network into two groups let  $s_i = 1$ if vertex i belongs to group 1 and  $s_i = -1$  if it belongs to group 2. And let the number of edges between vertices i and j be  $A_{ij}$ , which will normally be 0 or 1, although larger values are possible in networks where multiple edges are allowed. (The quantities  $A_{ij}$  are the elements of the so-called *adjacency matrix*.) At the same time, the *expected* number of edges between vertices iand j if edges are placed at random is  $k_i k_j / 2m$ , where  $k_i$ and  $k_j$  are the degrees of the vertices and  $m = \frac{1}{2} \sum_i k_i$ is the total number of edges in the network. Thus the modularity can be written

$$Q = \frac{1}{4m} \sum_{ij} \left( A_{ij} - \frac{k_i k_j}{2m} \right) s_i s_j = \frac{1}{4m} \mathbf{s}^T \mathbf{B} \mathbf{s}, \quad (1)$$

where **s** is the vector whose elements are the  $s_i$ . The leading factor of 1/4m is merely conventional: it is included for compatibility with the previous definition of modularity [17].

We have here defined a new real symmetric matrix  ${\bf B}$  with elements

$$B_{ij} = A_{ij} - \frac{k_i k_j}{2m},\tag{2}$$

which we call the *modularity matrix*. Much of our attention in this paper will be devoted to the properties of this matrix. For the moment, note that the elements of each of its rows and columns sum to zero, so that it always has an eigenvector (1, 1, 1, ...) with eigenvalue zero. This observation is reminiscent of the matrix known as the graph Laplacian [20], which is the basis for one of the best-known methods of graph partitioning, spectral partitioning [21, 22], and has the same property. And indeed, the methods presented in this paper have many similarities to spectral partitioning, although there are some crucial differences as well, as we will see.

Given Eq. (1), we proceed by writing **s** as a linear combination of the normalized eigenvectors  $\mathbf{u}_i$  of **B** so that  $\mathbf{s} = \sum_{i=1}^{n} a_i \mathbf{u}_i$  with  $a_i = \mathbf{u}_i^T \cdot \mathbf{s}$ . Then we find

$$Q = \sum_{i} a_{i} \mathbf{u}_{i}^{T} \mathbf{B} \sum_{j} a_{j} \mathbf{u}_{j} = \sum_{i=1}^{n} (\mathbf{u}_{i}^{T} \cdot \mathbf{s})^{2} \beta_{i}, \qquad (3)$$

where  $\beta_i$  is the eigenvalue of **B** corresponding to eigenvector  $\mathbf{u}_i$ . Here, and henceforth, we drop the leading factor of 1/4m for the sake of brevity.

Let us assume that the eigenvalues are labeled in decreasing order,  $\beta_1 \geq \beta_2 \geq \ldots \geq \beta_n$ . We wish to maximize the modularity by choosing an appropriate division of the network, or equivalently by choosing the value of the index vector **s**. This means choosing **s** so as to concentrate as much weight as possible in the terms of the sum involving the largest (most positive) eigenvalues. If there were no other constraints on our choice of **s** (apart from normalization), this would be an easy task: we would simply chose **s** proportional to the eigenvector **u**<sub>1</sub>. This places all of the weight in the term involving the largest eigenvalue  $\beta_1$ , the other terms being automatically zero, since the eigenvectors are orthogonal.

Unfortunately, there is another constraint on the problem imposed by the restriction of the elements of  $\mathbf{s}$  to the values  $\pm 1$ , which means  $\mathbf{s}$  cannot normally be chosen proportional to  $\mathbf{u}_1$ . This makes the optimization problem much more difficult. Indeed, it seems likely that the problem is NP-hard computationally, since it is formally equivalent to an instance of the NP-hard MAX-CUT problem. This makes it improbable that a simple procedure exists for finding the optimal  $\mathbf{s}$ , so we turn instead to approximate methods.

An optimization problem similar to this one appears in the development of the spectral partitioning method and in that case a very simple approximation is found to be effective, namely maximizing the term involving the leading eigenvalue and completely ignoring all the others. As we now show, the same approach turns out to be effective here too: we simply ignore the inconvenient fact that it is not possible to make **s** perfectly parallel to  $\mathbf{u}_1$  and go ahead and maximize the term in  $\beta_1$  anyway.

Given that we are free to choose the sizes of our two groups of vertices, the greatest value of the coefficient  $(\mathbf{u}_1^T \cdot \mathbf{s})^2$  in this term is achieved by dividing the vertices according to the signs of the elements in  $\mathbf{u}_1$ —all vertices whose corresponding elements in  $\mathbf{u}_1$  are positive go in one group and all the rest in the other group. So this is our algorithm: we compute the leading eigenvector of the modularity matrix and divide the vertices into two groups according to the signs of the corresponding elements in this vector.

We immediately notice some satisfying features of this method. First, as we have made clear, it works even though the sizes of the communities are not specified. Unlike conventional partitioning methods that minimize the number of between-group edges, there is no need to constrain the group sizes or to artificially forbid the trivial solution with all vertices in a single group. There is an eigenvector (1, 1, 1, ...) corresponding to such a trivial solution, but its eigenvalue is zero. All other eigenvectors are orthogonal to this one and hence must possess both positive and negative elements. Thus, so long as there is any positive eigenvalue our method will not put all vertices in the same group.

It is however possible for there to be no positive eigenvalues of the modularity matrix. In this case the leading eigenvector is the vector (1, 1, 1, ...) corresponding to all vertices in a single group together. But this is precisely the correct result: the algorithm is in this case telling us that there is no division of the network that results in positive modularity, as can immediately be seen from Eq. (3), since all terms in the sum will be zero or negative. The modularity of the undivided network is zero, which is the best that can be achieved. This is an important feature of our algorithm. The algorithm has the ability not only to divide networks effectively, but also to refuse to divide them when no good division exists. We will call the networks in this latter case *indivisible*. That is, a network is indivisible if the modularity matrix has no positive eigenvalues. This idea will play a crucial role in later developments.

Our algorithm as we have described it makes use only of the signs of the elements of the leading eigenvector, but the magnitudes convey information too. Vertices corresponding to elements of large magnitude make large contributions to the modularity, Eq. (3), and conversely for small ones. This means that moving a vertex corresponding to an element of small magnitude from one group to the other makes little difference to Q. In other words, the magnitudes of the elements are a measure of how "strongly" a vertex belongs to one community or the other, and vertices with elements close to zero are, in a sense, on the borderline between communities. Thus our algorithm allows us not merely to divide the vertices into

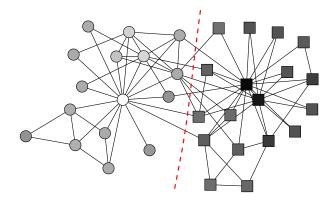


FIG. 2: Application of our eigenvector-based method to the "karate club" network of Ref. [23]. Shapes of vertices indicate the membership of the corresponding individuals in the two known factions of the network while the dotted line indicates the split found by the algorithm, which matches the factions exactly. The shades of the vertices indicate the strength of their membership, as measured by the value of the corresponding element of the eigenvector.

groups, but to place them on a continuous scale of "how much" they belong to one group or the other.

As an example of this algorithm we show in Fig. 2 the result of its application to a famous network from the social science literature, which has become something of a standard test for community detection algorithms. The network is the "karate club" network of Zachary [23], which shows the pattern of friendships between the members of a karate club at a US university in the 1970s. This example is of particular interest because, shortly after the observation and construction of the network, the club in question split in two as a result of an internal dispute. Applying our eigenvector-based algorithm to the network, we find the division indicated by the dotted line in the figure, which coincides exactly with the known division of the club in real life.

The vertices in Fig. 2 are shaded according to the values of the elements in the leading eigenvector of the modularity matrix, and these values seem also to accord well with known social structure within the club. In particular, the three vertices with the heaviest weights, either positive or negative (black and white vertices in the figure), correspond to the known ringleaders of the two factions.

#### Dividing networks into more than two communities

In the preceding section we have given a simple matrixbased method for finding a good division of a network into two parts. Many networks, however, contain more than two communities, so we would like to extend our method to find good divisions of networks into larger numbers of parts. The standard approach to this problem, and the one adopted here, is repeated division into two: we use the algorithm of the previous section first to divide the network into two parts, then divide those parts, and so forth.

In doing this it is crucial to note that it is not correct, after first dividing a network in two, to simply delete the edges falling between the two parts and then apply the algorithm again to each subgraph. This is because the degrees appearing in the definition, Eq. (1), of the modularity will change if edges are deleted, and any subsequent maximization of modularity would thus maximize the wrong quantity. Instead, the correct approach is to define for each subgraph g a new  $n_g \times n_g$  modularity matrix  $\mathbf{B}^{(g)}$ , where  $n_g$  is the number of vertices in the subgraph. The correct definition of the element of this matrix for vertices i, j is

$$B_{ij}^{(g)} = A_{ij} - \frac{k_i k_j}{2m} - \delta_{ij} \left[ k_i^{(g)} - k_i \frac{d_g}{2m} \right], \qquad (4)$$

where  $k_i^{(g)}$  is the degree of vertex *i* within subgraph *g* and  $d_g$  is the sum of the (total) degrees  $k_i$  of the vertices in the subgraph. Then the subgraph modularity  $Q_g = \mathbf{s}^T \mathbf{B}^{(g)} \mathbf{s}$  correctly gives the additional contribution to the total modularity made by the division of this subgraph. In particular, note that if the subgraph is undivided,  $Q_g$  is correctly zero. Note also that for a complete network Eq. (4) reduces to the previous definition for the modularity matrix, Eq. (2), since  $k_i^{(g)} \to k_i$  and  $d_g \to 2m$  in that case.

In repeatedly subdividing our network, an important question we need to address is at what point to halt the subdivision process. A nice feature of our method is that it provides a clear answer to this question: if there exists no division of a subgraph that will increase the modularity of the network, or equivalently that gives a positive value for  $Q_g$ , then there is nothing to be gained by dividing the subgraph and it should be left alone; it is indivisible in the sense of the previous section. This happens when there are no positive eigenvalues to the matrix  $\mathbf{B}^{(g)}$ , and thus our leading eigenvalue provides a simple check for the termination of the subdivision process: if the leading eigenvalue is zero, which is the smallest value it can take, then the subgraph is indivisible.

Note, however, that while the absence of positive eigenvalues is a sufficient condition for indivisibility, it is not a necessary one. In particular, if there are only small positive eigenvalues and large negative ones, the terms in Eq. (3) for negative  $\beta_i$  may outweigh those for positive. It is straightforward to guard against this possibility, however: we simply calculate the modularity contribution for each proposed split directly and confirm that it is greater than zero.

Thus our algorithm is as follows. We construct the modularity matrix for our network and find its leading (most positive) eigenvalue and eigenvector. We divide the network into two parts according to the signs of the elements of this vector, and then repeat for each of the parts. If at any stage we find that the proposed split makes a zero or negative contribution to the total modularity, we leave the corresponding subgraph undivided. When the entire network has been decomposed into indivisible subgraphs in this way, the algorithm ends.

One immediate corollary of this approach is that all "communities" in the network are, by definition, indivisible subgraphs. A number of authors have in the past proposed formal definitions of what a community is [9, 16, 24]. The present method provides an alternative, first-principles definition of a community as an indivisible subgraph.

### Further techniques for modularity maximization

In this section we describe briefly another method we have investigated for dividing networks in two by modularity optimization, which is entirely different from our spectral method. Although not of especial interest on its own, this second method is, as we will shortly show, very effective when *combined* with the spectral method.

Let us start with some initial division of our vertices into two groups: the most obvious choice is simply to place all vertices in one of the groups and no vertices in the other. Then we proceed as follows. We find among the vertices the one that, when moved to the other group, will give the biggest increase in the modularity of the complete network, or the smallest decrease if no increase is possible. We make such moves repeatedly, with the constraint that each vertex is moved only once. When all n vertices have been moved, we search the set of intermediate states occupied by the network during the operation of the algorithm to find the state that has the greatest modularity. Starting again from this state, we repeat the entire process iteratively until no further improvement in the modularity results. Those familiar with the literature on graph partitioning may find this algorithm reminiscent of the Kernighan–Lin algorithm [25], and indeed the Kernighan-Lin algorithm provided the inspiration for our method.

Despite its simplicity, we find that this method works moderately well. It is not competitive with the best previous methods, but it gives respectable modularity values in the trial applications we have made. However, the method really comes into its own when it is used in combination with the spectral method introduced earlier. It is a common approach in standard graph partitioning problems to use spectral partitioning based on the graph Laplacian to give an initial broad division of a network into two parts, and then refine that division using the Kernighan–Lin algorithm. For community structure problems we find that the equivalent joint strategy works very well. Our spectral approach based on the leading eigenvector of the modularity matrix gives an excellent guide to the general form that the communities should take and this general form can then be fine-tuned by our vertex moving method, to reach the best possible modularity value. The whole procedure is repeated to subdivide the network until every remaining subgraph is indivisible, and no further improvement in the modularity is possible.

Typically, the fine-tuning stages of the algorithm add only a few percent to the final value of the modularity, but those few percent are enough to make the difference between a method that is merely good and one that is, as we will see, exceptional.

### Example applications

In practice, the algorithm developed here gives excellent results. For a quantitative comparison between our algorithm and others we follow Duch and Arenas [19] and compare values of the modularity for a variety of networks drawn from the literature. Results are shown in Table I for six different networks—the exact same six as used by Duch and Arenas. We compare modularity figures against three previously published algorithms: the betweenness-based algorithm of Girvan and Newman [10], which is widely used and has been incorporated into some of the more popular network analysis programs (denoted GN in the table); the fast algorithm of Clauset et al. [26] (CNM), which optimizes modularity using a greedy algorithm; and the extremal optimization algorithm of Duch and Arenas [19] (DA), which is arguably the best previously existing method, by standard measures, if one discounts methods impractical for large networks, such as exhaustive enumeration of all partitions or simulated annealing.

The table reveals some interesting patterns. Our algorithm clearly outperforms the methods of Girvan and Newman and of Clauset *et al.* for all the networks in the task of optimizing the modularity. The extremal optimization method on the other hand is more competitive. For the smaller networks, up to around a thousand vertices, there is essentially no difference in performance between our method and extremal optimization; the modularity values for the divisions found by the two algorithms differ by no more than a few parts in a thousand for any given network. For larger networks, however, our algorithm does better than extremal optimization, and furthermore the gap widens as network size increases. to a maximum modularity difference of about a 6% for the largest network studied. For the very large networks that have been of particular interest in the last few years, therefore, it appears that our method for detecting community structure may be the most effective of the methods considered here.

The modularity values given in Table I provide a useful quantitative measure of the success of our algorithm when applied to real-world problems. It is worthwhile, however, also to confirm that it returns sensible divisions of networks in practice. We have given one example demonstrating such a division in Fig. 2. We have also checked our method against many of the example networks used in previous studies [10, 17]. Here we give two more examples, both involving network representations

		modularity $Q$			
network	size $n$	GN	CNM	DA	this paper
karate	34	0.401	0.381	0.419	0.419
jazz musicians	198	0.405	0.439	0.445	0.442
metabolic	453	0.403	0.402	0.434	0.435
email	1133	0.532	0.494	0.574	0.572
key signing	10680	0.816	0.733	0.846	0.855
physicists	27519	—	0.668	0.679	0.723

TABLE I: Comparison of modularities for the network divisions found by the algorithm described here and three other previously published methods as described in the text, for six networks of varying sizes. The networks are, in order, the karate club network of Zachary [23], the network of collaborations between early jazz musicians of Gleiser and Danon [27], a metabolic network for the nematode *C. elegans* [28], a network of email contacts between students [29], a trust network of mutual signing of cryptography keys [30], and a coauthorship network of scientists working on condensed matter physics [31]. No modularity figure is given for the last network with the GN algorithm because the slow  $O(n^3)$  operation of the algorithm prevents its application to such large systems.

# of US politics.

The first example is a network of books on politics, compiled by V. Krebs (unpublished, but see www.orgnet.com). In this network the vertices represent 105 recent books on American politics bought from the on-line bookseller Amazon.com, and edges join pairs of books that are frequently purchased by the same buyer. Books were divided (by the present author) according to their stated or apparent political alignment—liberal or conservative—except for a small number of books that were explicitly bipartisan or centrist, or had no clear affiliation.

Figure 3 shows the result of feeding this network through our algorithm. The algorithm finds four communities of vertices, denoted by the dotted lines in the figure. As we can see, one of these communities consists almost entirely of liberal books and one almost entirely of conservative books. Most of the centrist books fall in the two remaining communities. Thus these books appear to form "communities" of copurchasing that align closely with political views, a result that encourages us to believe that our algorithm is capable of extracting meaningful results from raw network data. It is particularly interesting to note that the centrist books belong to their own communities and are not, in most cases, merely lumped in with the liberals or conservatives; this may indicate that political moderates form their own community of purchasing.

For our second example, we consider a network of political commentary web sites, also called "weblogs" or "blogs," compiled from on-line directories by Adamic and Glance [32], who also assigned a political alignment, conservative or liberal, to each blog based on content. The 1225 vertices in the network studied here correspond to the 1225 blogs in the largest component of Adamic and Glance's network, and undirected edges connect vertices

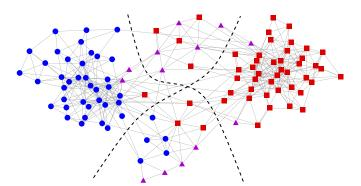


FIG. 3: Krebs' network of books on American politics. Vertices represent books and edges join books frequently purchased by the same readers. Dotted lines divide the four communities found by our algorithm and shapes represent the political alignment of the books: circles (blue) are liberal, squares (red) are conservative, triangles (purple) are centrist or unaligned.

if either of the corresponding blogs contained a hyperlink to the other on its front page. On feeding this network through our algorithm we discover that the network divides cleanly into conservative and liberal communities and, remarkably, the optimal modularity found is for a division into just two communities. One community has 638 vertices of which 620 (97%) represent conservative blogs. The other has 587 vertices of which 548 (93%)represent liberal blogs. The algorithm found no division of either of these two groups that gives any positive contribution to the modularity; these groups are "indivisible" in the sense defined in this paper. This behavior is unique in our experience among networks of this size and is perhaps a testament not only to the widely noted polarization of the current political landscape in the United States but also to the strong cohesion of the two factions.

Finally, we mention that as well as being accurate our method is also fast. It can be shown that the running time of the algorithm scales with system size as  $O(n^2 \log n)$  for the typical case of a sparse graph. This is considerably better than the  $O(n^3)$  running time of the betweenness algorithm [10], and slightly better than the  $O(n^2 \log^2 n)$  of the extremal optimization algorithm [19]. It is not as good as the  $O(n \log^2 n)$  for the greedy algorithm of [26], but our results are of far better quality than those for the greedy algorithm. In practice, running times are reasonable for networks up to about 100 000 vertices with current computers. For the largest of the networks studied here, the collaboration network, which has about 27 000 vertices, the algorithm takes around 20 minutes to run on a standard personal computer.

### Conclusions

In this paper we have examined the problem of detecting community structure in networks, which we frame as an optimization task in which one searches for the maximal value of the quantity known as modularity over possible divisions of a network. We have shown that this problem can be rewritten in terms of the eigenvalues and eigenvectors of a matrix we call the modularity matrix, and by exploiting this transformation we have created a new computer algorithm for community detection that demonstrably outperforms the best previous general-purpose algorithms in terms of both quality of results and speed of execution. We have applied our algorithm to a variety of real-world network data sets, including social and biological examples, showing it to give both intuitively reasonable divisions of networks and quantitatively better results as measured by the modu-

- D. J. Watts and S. H. Strogatz, Collective dynamics of 'small-world' networks. *Nature* **393**, 440–442 (1998).
- [2] A.-L. Barabási and R. Albert, Emergence of scaling in random networks. *Science* 286, 509–512 (1999).
- [3] R. Milo, S. Shen-Orr, S. Itzkovitz, N. Kashtan, D. Chklovskii, and U. Alon, Network motifs: Simple building blocks of complex networks. *Science* 298, 824– 827 (2002).
- [4] R. Albert and A.-L. Barabási, Statistical mechanics of complex networks. *Rev. Mod. Phys.* 74, 47–97 (2002).
- [5] S. N. Dorogovtsev and J. F. F. Mendes, Evolution of networks. Advances in Physics 51, 1079–1187 (2002).
- [6] M. E. J. Newman, The structure and function of complex networks. SIAM Review 45, 167–256 (2003).
- [7] M. E. J. Newman, Detecting community structure in networks. *Eur. Phys. J. B* 38, 321–330 (2004).
- [8] L. Danon, J. Duch, A. Diaz-Guilera, and A. Arenas, Comparing community structure identification. J. Stat. Mech. p. P09008 (2005).
- [9] G. W. Flake, S. R. Lawrence, C. L. Giles, and F. M. Coetzee, Self-organization and identification of Web communities. *IEEE Computer* 35, 66–71 (2002).
- [10] M. Girvan and M. E. J. Newman, Community structure in social and biological networks. *Proc. Natl. Acad. Sci.* USA 99, 7821–7826 (2002).
- [11] P. Holme, M. Huss, and H. Jeong, Subnetwork hierarchies of biochemical pathways. *Bioinformatics* 19, 532– 538 (2003).
- [12] R. Guimerà and L. A. N. Amaral, Functional cartography of complex metabolic networks. *Nature* 433, 895–900 (2005).
- [13] U. Elsner, Graph partitioning—a survey. Technical Report 97-27, Technische Universität Chemnitz (1997).
- [14] P.-O. Fjällström, Algorithms for graph partitioning: A survey. Linköping Electronic Articles in Computer and Information Science 3(10) (1998).
- [15] H. C. White, S. A. Boorman, and R. L. Breiger, Social structure from multiple networks: I. Blockmodels of roles and positions. Am. J. Sociol. 81, 730–779 (1976).
- [16] S. Wasserman and K. Faust, Social Network Analysis. Cambridge University Press, Cambridge (1994).
- [17] M. E. J. Newman and M. Girvan, Finding and evaluating community structure in networks. *Phys. Rev. E* 69, 026113 (2004).
- [18] M. E. J. Newman, Fast algorithm for detecting com-

larity.

The author would like to thank Lada Adamic, Alex Arenas, and Valdis Krebs for providing network data and for useful comments and suggestions. This work was funded in part by the National Science Foundation under grant number DMS–0234188 and by the James S. McDonnell Foundation.

Acknowledgments

munity structure in networks. *Phys. Rev. E* **69**, 066133 (2004).

- [19] J. Duch and A. Arenas, Community detection in complex networks using extremal optimization. *Phys. Rev. E* 72, 027104 (2005).
- [20] F. R. K. Chung, Spectral Graph Theory. Number 92 in CBMS Regional Conference Series in Mathematics, American Mathematical Society, Providence, RI (1997).
- [21] M. Fiedler, Algebraic connectivity of graphs. Czech. Math. J. 23, 298–305 (1973).
- [22] A. Pothen, H. Simon, and K.-P. Liou, Partitioning sparse matrices with eigenvectors of graphs. *SIAM J. Matrix Anal. Appl.* **11**, 430–452 (1990).
- [23] W. W. Zachary, An information flow model for conflict and fission in small groups. *Journal of Anthropological Research* 33, 452–473 (1977).
- [24] F. Radicchi, C. Castellano, F. Cecconi, V. Loreto, and D. Parisi, Defining and identifying communities in networks. *Proc. Natl. Acad. Sci. USA* **101**, 2658–2663 (2004).
- [25] B. W. Kernighan and S. Lin, An efficient heuristic procedure for partitioning graphs. *Bell System Technical Journal* **49**, 291–307 (1970).
- [26] A. Clauset, M. E. J. Newman, and C. Moore, Finding community structure in very large networks. *Phys. Rev.* E 70, 066111 (2004).
- [27] P. Gleiser and L. Danon, Community structure in jazz. Advances in Complex Systems 6, 565–573 (2003).
- [28] H. Jeong, B. Tombor, R. Albert, Z. N. Oltvai, and A.-L. Barabási, The large-scale organization of metabolic networks. *Nature* 407, 651–654 (2000).
- [29] H. Ebel, L.-I. Mielsch, and S. Bornholdt, Scale-free topology of e-mail networks. *Phys. Rev. E* 66, 035103 (2002).
- [30] X. Guardiola, R. Guimerà, A. Arenas, A. Diaz-Guilera, D. Streib, and L. A. N. Amaral, Macro- and microstructure of trust networks. Preprint cond-mat/0206240 (2002).
- [31] M. E. J. Newman, The structure of scientific collaboration networks. Proc. Natl. Acad. Sci. USA 98, 404–409 (2001).
- [32] L. A. Adamic and N. Glance, The political blogosphere and the 2004 us election. In *Proceedings of the WWW-*2005 Workshop on the Weblogging Ecosystem (2005).