# Neutral and ionic dopants in helium clusters: interaction forces for the

 ${\rm Li}_2(a^3\Sigma_u^+)-{\rm He}$  and  ${\rm Li}_2^+(X^2\Sigma_g^+)-{\rm He}$  complexes.

E. Bodo,<sup>1</sup> F. A. Gianturco,<sup>1,\*</sup> E. Yurtsever,<sup>2</sup> and M. Yurtsever<sup>3</sup>

<sup>1</sup>Dept. of Chemistry and INFM, University of Rome "La Sapienza", Italy <sup>2</sup>Dept. of Chemistry, Ko University, Istanbul, Turkey

<sup>3</sup>Dept. of Chemistry, Technical University of Istanbul, Turkey

# Abstract

The potential energy surface (PES) describing the interactions between  $\text{Li}_2(^{1}\Sigma_u^+)$  and  $^{4}\text{He}$  and an extensive study of the energies and structures of a set of small clusters,  $\text{Li}_2(\text{He})_n$ , have been presented by us in a previous series of publications [1, 2, 3]. In the present work we want to extend the same analysis to the case of the excited  $\text{Li}_2(a^3\Sigma_u^+)$  and of the ionized  $\text{Li}_2^+(X^2\Sigma_g^+)$  moiety. We thus show here calculated interaction potentials for the two title systems and the corresponding fitting of the computed points. For both surfaces the MP4 method with cc-pV5Z basis sets has been used to generate an extensive range of radial/angular coordinates of the two dimensional PES's which describe rigid rotor molecular dopants interacting with one He partner.

<sup>\*</sup>Corresponding author: Dep. of Chemistry, University of Rome "La Sapienza", P. A. Moro 5, 00185, Rome, Italy. Fax: +39-06-49913305. ; Electronic address: fa.gianturco@caspur.it

## I. INTRODUCTION

The accurate evaluation of the interaction potential between a dopant molecule or ion and a single He atom is an important step in the study of small-size doped helium clusters because it can be used to set up the total potential acting within them, an essential first step in determining their structure and dynamics. Nano-sized helium droplets in which a molecular or an atomic impurity has been added by means of picking up techniques provide, indeed, a unique environment for high precision spectroscopic studies of the molecular solute [4] especially for weakly bound molecular species [5, 6, 7] that are otherwise difficult to analyze. Among the many dopants that have been experimentally and theoretically analyzed, the alkali metal atoms and dimers have many interesting properties: from experimental [5, 7, 8] and theoretical [1, 3, 9] evidence it turns out that they normally reside on the surface of an <sup>4</sup>He droplet, usually forming a slight "dimple" on that surface. When two or more alkali atoms are attached to the droplet they eventually meet on its surface forming a singlet or a triplet molecule. Spectroscopic identification of the molecules shows [6] that dimers in the triplet state outnumber the singlet molecules by a factor up to  $10^5$ . This is probably due to the differences in stability between the triplet dimers and the singlet molecules [6] whereby the energy release due to the formation of a singlet molecule is more likely to lead to the detachment of the molecule and to the almost complete disappearance of this kind of dopant. A similar behaviour, i.e. one in which high spin states are preferred, has been noticed also in the formation of small clusters of alkali atoms grown on helium droplet surfaces [10]: the very small binding energies to the surface allows for a spontaneous "selection" of the cluster in higher spin states (it is worth pointing out that, in these experiments, lithium atoms were shown to form only dimers while heavier alkalis produced also larger structures). Very recently experiments have been also performed on alkali atoms in <sup>3</sup>He droplets [11] where both theoretical predictions and experiments [12] have shown a very similar behavior to that of the bosonic moieties. The possible formation of cold heteronuclear molecules has attracted the attention of researchers in the last few years (see for example the special volume edition in which Ref. [13] can be found) because of the possibility of studying the effects of polar interactions in cold or even quantum degenerate molecular samples: helium droplets may therefore allow the spectroscopic study of weakly bound (triplet) heteronuclear dimers.

In all the experiments mentioned above, the helium droplet is used as a convenient, but inert matrix in which weakly bound molecular species are accumulated and studied. Helium droplets, however, can also be used as microscopic cryo-reactors which actively initiate series of chemical reactions. Very recently, in fact, it has been shown possible to follow chemical reactions inside a helium droplet [14] using, among others, simple diatomic dopants. The chain of reactions is usually initiated by the ionization of one of the helium atoms [14] with an ensuing charge transfer [15, 16, 17] process that moves the charge onto the impurity because its ionization potential is usually lower than He. The impurity gives rise, in turn, to a variety of further, secondary chemical reactions: the excess energy due to any exothermic reaction is rapidly thermalized within the droplet itself by helium atom evaporation. The rapid quenching of the internal degrees of freedom of the partner species afforded by the superfluid environment of the droplets has a profound effect on the various branching reactions and, in some cases, can ultimately stabilize different intermediate complexes which would instead only remain as transient species in the gas phase. The latter condition therefore becomes an interesting feature of such nanoscopic cryostats in the sense that any further step initiated by ionization of the cluster can follow specific pathways which are likely to be different from those under the corresponding gas phase conditions.

Concerning the experiments involving neutral dopants, we believe that the microscopic structure of the helium surface-dimer complex is a key piece of information for the full understanding of the experimental data. In this work we continue the analysis of the lithium-He system by presenting an accurate Potential Energy Surface (PES) for the dimer in the triplet state  $\text{Li}_2({}^3\Sigma_u^+)$  and one Helium atom.

When moving to the problem of ionic dopants, and therefore to the fascinating possibility of conducting ionic reactions at low temperatures in the droplet, the study of the microscopic structure of the solvation site around the ionic molecule may also help the understanding of the possible reactive pathways which are eventually followed. This is the reason why, together with the previously mentioned PES, we also want to present here similar calculations on the  $\text{Li}_2^+(^2\Sigma_g^+)$  – He system. These two PES's may be considered as the building blocks of the complex interactions at play in the He droplets or in smaller helium clusters: they describe two rather extreme situations of either a weak, dispersion-type interaction or of a much stronger, markedly orientational ionic PES. Although the forces at play in the large systems may be extremely difficult to compute, a simplified approach where the total potential is obtained as a sum of two-body potentials represents a realistic route because the three-body forces and the higher order terms, especially for the neutral system, provide fairly negligible contributions to the total energies. For their possible relevance in ionic systems see e.g. Refs. [18] and [19] for further details.

# II. THE AB-INITIO CALCULATIONS

Both surfaces have been calculated using the MP4(SDTQ) method (without freezing the lithium core) with the cc-pV5Z basis set employed within Gaussian03 [20]. All energies have been corrected for BSSE using the Counterpoise procedure [21]. Since, in either case, the distortion due to the helium atom over the electronic structure of the molecule is rather weak, we have decided to keep the molecule at its equilibrium geometry. The optimal geometry of the molecular species was determined by a separate MP4 optimization on both the triplet Li<sub>2</sub> and ionic Li<sub>2</sub><sup>+</sup>. The internuclear distances that we have used are r = 4.175 Å and r = 3.11 Å for Li<sub>2</sub> and Li<sub>2</sub><sup>+</sup> respectively. For both surfaces we have used a grid of Jacobi coordinates with different radial geometries and 19 angles from 0 to 90. For the Li<sub>2</sub><sup>+</sup>—He case we have calculated for each angle a number of points between 50 and 64 ( $2.5 \le R \le 12.0$  Å) for a total number of 1,135. For the Li<sub>2</sub>—He system the number of radial points for each angle varied from 30 to 80 ( $2.0 \le R \le 14.0$  Å) for a total of 847 points.

#### **III. THE FITTING PROCEDURE**

In order to make it easier to employ the two potential energy surfaces in further studies, we have decided to obtain a suitable analytical fitting of the raw points using a non-linear fitting procedure based on the minimization of the square deviation, as obtained by means of the efficient Levenberg-Marquadt method [22].

The full interaction can be written as

$$V_{tot} = V(R_a, \theta_a) + V(R_b, \theta_b) + V_{LR}(R, \theta)$$
(1)

where the coordinates are those reported for clarity in Figure 1. The first two contributions represent the anisotropic interactions at short range and are written in terms of Legendre polynomials

$$V(R_a, \theta_a) = \sum_{n=0}^{nmax} \sum_{l=0}^{nmax} R_a^n \exp(-\beta R_a) \cdot P_l(\cos\vartheta_a) \cdot C_{nl}^a$$
(2)

where, given the symmetry of the homonuclear molecule  $C_{nl}^a = C_{nl}^b$ . The long-range contribution is instead expressed in Jacobi coordinates and given by

$$V_{LR}(R,\theta) = \sum_{N} \sum_{L=0}^{N-4} \frac{f_N(\beta R)}{R^N} \cdot P_L(\cos\vartheta) \cdot C_{NL}^{LR}$$
(3)

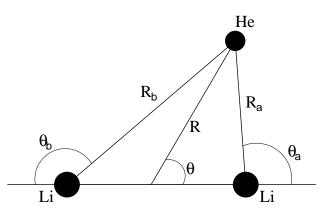


FIG. 1: Coordinates used in the fitting formula

where the  $f_N$  damping functions are those defined within the well-known Tang-Toennies empirical potential modeling [23].

For the neutral system (Li<sub>2</sub>-He) we have employed nmax = 4 and lmax = 6 and we have limited the long range expression to the value N = 6, i.e. the latter was simply given by two terms

$$V_{LR} = f_6(\beta R) \cdot R^{-6} \cdot [P_0(\cos\theta)C_{60}^{LR} + P_2(\cos\theta)C_{62}^{LR}].$$

This very simple analytical representation of the entire set of unweighted 847 ab-initio points yielded a standard deviation of 0.0046 cm<sup>-1</sup>. For the ionic system (Li<sub>2</sub><sup>+</sup>-He) we have employed a more flexible representation given by nmax = 8 and lmax = 4 and two long range anisotropic terms:  $C_4$  and  $C_6$ . The latter terms were employed in order to represent correctly the long range multipolar expansion of a neutral, polarizable atom interacting with a point-like charge ion. The long range expansion therefore becomes:

$$V_{LR} = f_4(\beta R) \cdot R^{-4} \cdot [P_0(\cos\theta)C_{40}^{LR}] + f_6(\beta R) \cdot R^{-6} \cdot [P_0(\cos\theta)C_{60}^{LR} + P_2(\cos\theta)C_{62}^{LR}].$$

The total number of 1,135 points was reduced to 1,065 by excluding the repulsive energies with values above 5,000 cm<sup>-1</sup>. A simple weight function W(E) was used in order to obtain a better representation of the interaction region and to reduce the importance of the repulsive geometries. Hence we drop the weight of the points in the less important highly repulsive regions of the interaction

$$W(E) = \begin{cases} 1 & \text{for } E \le 1,000 \\ |E|^{-1} & \text{for } 1,000 \le E \le 5,000 \end{cases}$$

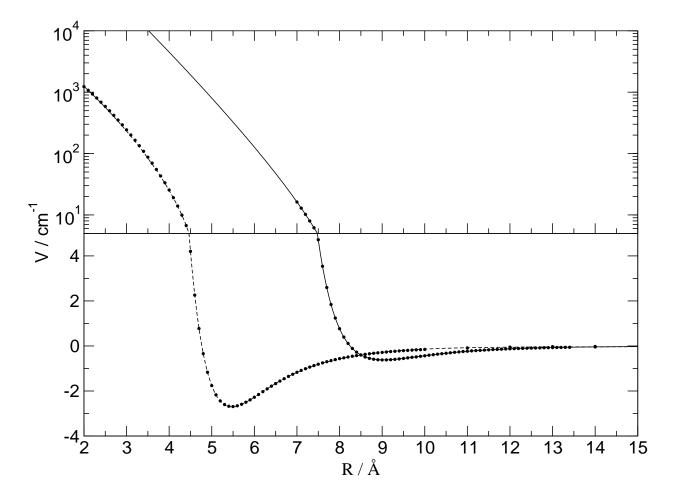


FIG. 2: Potential energy curves for  $\text{Li}_2(^{3}\Sigma)$ -He at  $\theta = 0$  (solid line) and  $\theta = 90$ (dashed line) as obtained from our fitting. Filled-in circles are ab-initio energies.

The final standard deviation was  $0.073 \text{ cm}^{-1}$ . As an example of the accuracy of the two fittings we report in Figure 2 (neutral system) and Figure 3 (ionic system) two selected cuts through the PES's at  $\theta$ =0 and  $\theta$ =90 and compare them with the ab-initio points. As is evident from the figures, we are able to describe with good accuracy both the attractive region and the lowest section of the repulsive wall. In either case, however, we were not able to provide reliable fitting values for  $R \leq 1.0 \text{ Å}$ . All the coefficients are reported in Table I and Table II. Fortran77 subroutines are available on request from the authors.

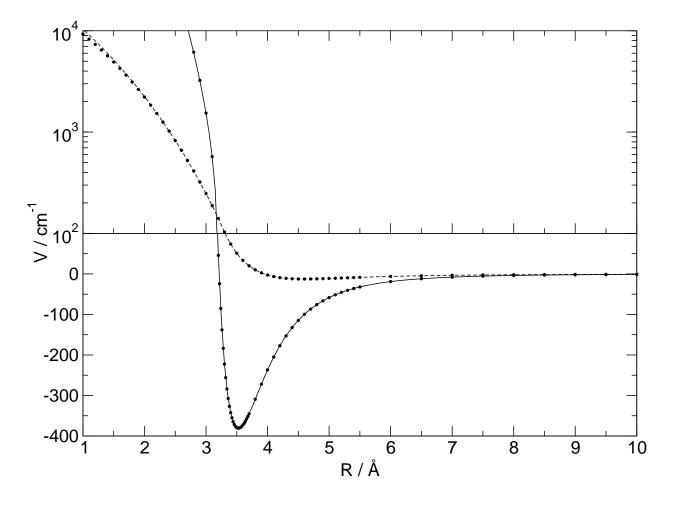


FIG. 3: Potential energy curves for  $\text{Li}_2^+$ -He at  $\theta = 0$  (solid line) and  $\theta = 90$ (dashed line) as obtained from our fitting. Filled-in circles are ab-initio energies.

## IV. RESULTS AND DISCUSSION

### A. The Potential energy surfaces

A 3D representation of the two PES's is presented in Figure 4 as isoenergetic contour plots. As can be seen from the figure, the two PES's are completely different in shape and in strength, as one could easily have expected. The triplet interaction is very weak (very similar to the one we have already calculated for the singlet molecule in Ref. [1, 3]) and has its absolute minimum at  $\theta$ =90 with an interaction energy of ~ -2.4 cm<sup>-1</sup>. This is a very different anisotropy with respect to that exhibited by the singlet dimer [1, 3], where the collinear configuration provided the global PES minimum energy and it also exhibits deeper well values than those of the former case. The extreme weakness of the interaction of Li<sub>2</sub> with He is indirectly supported by the experimental

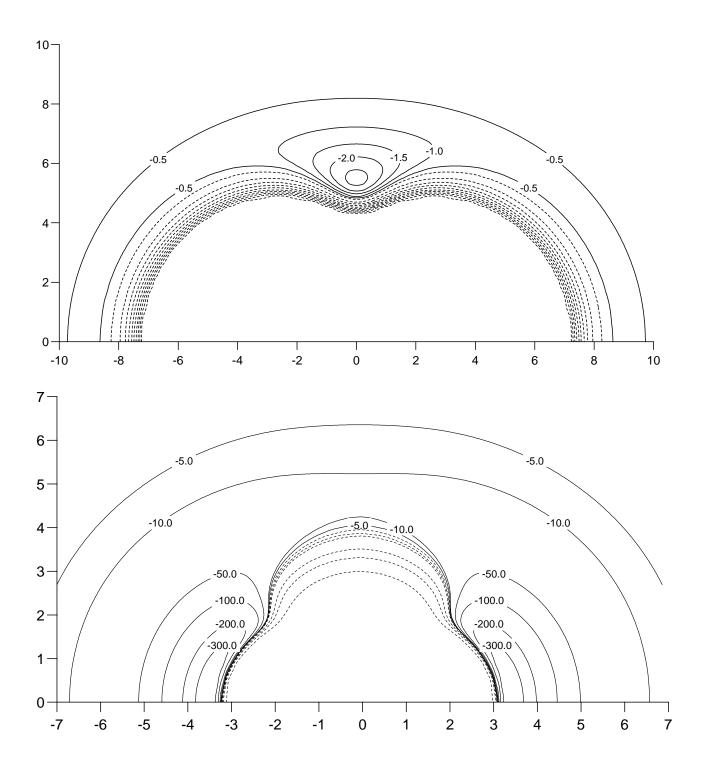


FIG. 4: Contour plots of the PES's for  $\text{Li}_2(^{3}\Sigma_u^{+})$ -He (upper panel) and  $\text{Li}_2^{+}(^{2}\Sigma_g^{+})$  – He (lower panel). Dashed contours are positive energy isolines.

n l	$C_{nl}$	n l	$C_{nl}$	n l	$C_{nl}$	n l	$C_{nl}$
0 0	22763.19	13	-122598.06	26	-825.49	42	1291.90
01	167466.30	14	57319.62	30	-2718.38	43	-513.93
02	-171109.44	15	-11157.70	31	1618.93	44	69.19
03	116907.07	16	567.34	32	672.89	45	16.31
04	-44321.81	20	-5532.20	33	-2363.22	46	-7.15
05	-675.99	21	31713.40	34	2099.82	N L	$C_{NL}^{LR}$
06	3002.69	22	-43241.69	35	-816.34	60	-560011.07
10	5967.45	23	37506.82	36	157.05	62	105854.86
11	-143899.90	24	-20326.82	40	648.35	-	$\beta$
12	162737.35	25	5713.51	41	-1524.99	-	1.09998326

TABLE I: Coefficients for the Fitting of  $\text{Li}_2(^3\Sigma)$ -He

findings [7] which indicate that triplet molecules also reside on the surface of the droplet and are not efficiently solvated by the helium atoms.

Given the weakness of the calculated interaction it would be also be interesting to provide a modification of it that makes use of semi-empirical guesses for the two-body contribution due to the Li-He interactions. We can, in fact, modify the calculated interaction energies by employing 2-body semiempirical potentials along the lines which we have already followed for the singlet molecule in Ref. [3]. It is, in fact, possible to produce rather simply a semi-empirical potential  $V'(R, \theta)$  by using the formula

$$V'(R,\theta) = V(R,\theta) - V^{ab}(R_a) - V^{ab}(R_b) + V^{sm}(R_a) + V^{sm}(R_b)$$

where  $V^{sm}(R_{a,b})$  is the semi-empirical potential proposed by Toennies and coworkers [23] for the dimer Li-He,  $V^{ab}(R_{a,b})$  is a simple fitting of the ab-initio points calculated by us at the same level of accuracy (MP4/cc-pV5Z) for the Li-He diatomic curve and  $R_a$ ,  $R_b$  are the two Li-He distances within the trimer. Our ab-initio data, the fitting curve and the model potential of Ref. [23] for the Li-He pair are reported in Figure 5. The resulting full potential energy surface  $V'(R, \theta)$  calculated with the model potential is stronger than the one from purely ab-initio data, although the increase in well depth is still not sufficient to allow for possible solvation of the molecular impurity inside

n 1	$C_{nl}$	n l	$C_{nl}$	n l	$C_{nl}$	n l	$C_{nl}$
0 0	1794639.56	23	-26905991.00	51	7206051.75	74	-4773.84
01	-4891313.47	24	-5708309.41	52	-7598549.02	80	4440.63
02	9692348.34	30	-7120382.44	53	4029614.92	81	-12773.88
03	-6003108.42	31	33556992.50	54	440943.65	82	12647.36
04	-991282.46	32	-41302351.90	60	529353.73	83	-7220.96
10	-3645612.91	33	21971925.50	61	-1650913.80	84	760.89
11	20414626.80	34	4504104.73	62	1675760.54	N L	$C_{NL}^{LR}$
12	-33068152.00	40	5071552.76	63	-909621.15	40	-10627.48
13	19171419.60	41	-19611375.40	64	-32113.64	60	+43087.50
14	3756985.86	42	22000474.60	70	-73683.34	62	-212414.50
20	6019745.96	43	-11557831.20	71	217607.26	-	eta
21	-35226804.20	44	-1959452.27	72	-216505.97	-	3.01084652
22	48899465.50	50	-2124762.77	73	120820.53	-	-

TABLE II: Coefficients for the Fitting of  $\text{Li}_2(^3\Sigma)\text{-He}$ 

the helium clusters (see also our similar conclusions for the singlet  $Li_2$  in Ref. [3]).

The ionic interaction reported in Figures 3 and 4, on the other hand, is much stronger and presents its minimum at  $\theta$ =0. Here the situation is completely different and, although no calculations have been carried out as yet for the cluster structures, it is not difficult to see that the Li<sub>2</sub><sup>+</sup> impurity would be strongly solvated in liquid helium droplets and therefore it is likely to get localized at the droplet center with a solvation shell strongly bound to it (for analogous situations one should look at the existing results on the ionic Li or Na impurities described in Refs. [18, 24]).

#### B. Estimating the 3-body effects in the ionic system

As we have pointed out in the introduction, in order to treat small and medium sized clusters with 2-50 helium atoms, one should be able to rapidly evaluate the total potential energy acting within them. One of the most used and successful approaches consists in approximating the total interaction as a sum of 2-body terms, initially neglecting any non-separable 3-body contribution.

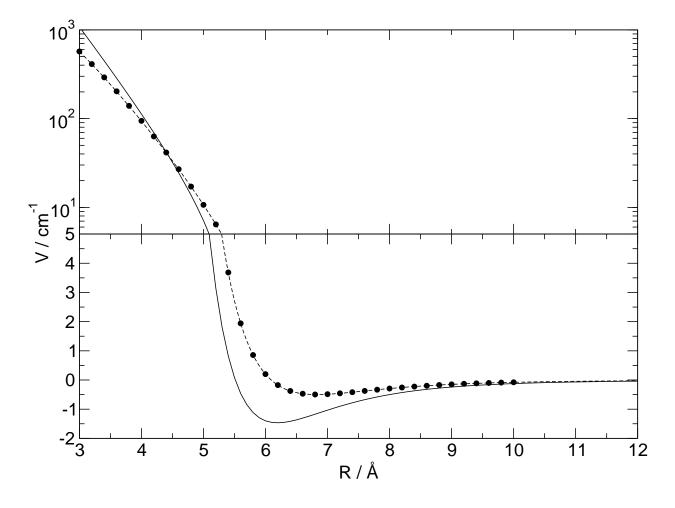


FIG. 5: Potential energy curves for Li-He pair. Filled in circles: present ab initio data; solid line: model potential of Ref. [23]; dotted line: fitting of calculated ab-initio data using the following formula: $V(R) = \sum_{n=0}^{2} a_n R^n e^{-bR} - f_6(bR)C_6R^{-6}$  with these parameters:  $a_0=271476$ ,  $a_1=-33951.3$ ,  $a_2=-1.11528\cdot10^6$ , b=1.76229 and  $C_6=77803.7$ 

While this has been proved to be a very accurate procedure for doped helium clusters with a neutral impurity, it may represent a source of error in ionic clusters where non-separable interactions among the induced multipoles in the first solvation shell may be important. However, it has been recently shown in various works on ionic dopants in rare-gas clusters including helium that these effects are small and should not, when included, alter substantially the geometries or the energies of the clusters (for a general discussion with anionic dopants see refs. [19] and [25, 26], for positive ions see Refs. [18, 27]).

In order to verify the applicability of the sum-of-potentials approximation we have carried out at a consistent level (cc-pV5Z/MP4) a series of ab-initio calculation on the  $Li_2^+He_2$  system for

which such 3-body effects may arise. The analysis carried out here is analogous to what we have already reported in Ref. [27] for the LiH<sup>+</sup> dopant. The 3-body forces should mainly originate from the induced multipoles (attractive and repulsive contributions) and by the weaker Axilrod-Teller effects [19]. For our preliminary study, we have therefore chosen four different geometries of the complex where the two helium atoms are close enough to the ion molecule in order to contribute significantly to 3-body forces. The first geometry (geometry A) is weakly repulsive ( $\sim 70 \text{ cm}^{-1}$ ) with the two helium atoms at 3.11 Å and is the upper one reported in the inset of Table 3. The second (B) and the third (C) geometries are similar in shape to the second one sketched in the same table, but they differ for the values of the distances between the atoms. The last one (geometry opt) is also similar in shape to the latter, but it comes instead from a full minimization at the MP2/ccpv5Z level of the entire complex: all the relevant distances are reported in Table 3. The analysis of 3-body forces is done in the following way: for each geometry we calculate the interaction energy of the entire Li<sub>2</sub><sup>+</sup>He<sub>2</sub> complex, of one of its 2-body fragments (there are two identical ones in symmetrical geometries) Li<sub>2</sub><sup>+</sup>He and of the remaining He<sub>2</sub> dimer by using the following formulae where the geometry is fixed, it is the same in each fragment and the counterpoise correction is used for each interaction energy:

$$V[\text{Li}_{2}^{+}\text{He}_{2}] = E[\text{Li}_{2}^{+}\text{He}_{2}] - E[\text{Li}_{2}^{+}] - 2E[\text{He}]$$
$$V[\text{Li}_{2}^{+}\text{He}] = E[\text{Li}_{2}^{+}\text{He}] - E[\text{Li}_{2}^{+}] - E[\text{He}]$$
$$V[\text{He}_{2}] = E[\text{He}_{2}] - 2E[\text{He}]$$
(4)

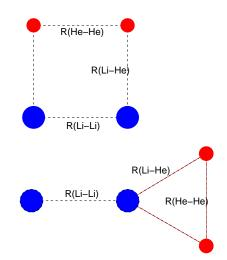
the residual 3-body interaction is simply calculated by using the expression

$$V[\text{Li}_{2}^{+}\text{He}_{2}] - 2V[\text{Li}_{2}^{+}\text{He}] - V[\text{He}_{2}].$$
 (5)

As can be seen from Table 3, the 3-body interaction is always a small percentage of the total interaction in the various geometries except for geometry A where it represents more than 10% of the total interaction. It is however important to note that the geometry A corresponds to a repulsive geometry for the  $Li_2^+$ -He fragment and therefore it is not relevant for optimization purposes.

## V. CONCLUSIONS

We have computed two accurate Potential Energy Surfaces for two different systems that are of interest for the experimental and theoretical study of helium droplets doped with alkali metal TABLE III: Distances (Å) and energies  $(cm^{-1})$  of the test geometries used to estimate the importance of 3-body effects in the ionic system. Energies have been corrected for BSSE.



Quantity	Geom A	Geom B	Geom C	Geom opt
R(Li-Li)	3.11	3.11	3.11	3.04382
R(Li-He)	3.00	3.00	3.60	1.91530
R(He-He)	3.11	3.00	1.25	2.52866
$V[\mathrm{Li}_2^+\mathrm{He}_2]$	66.113	-223.547	11376.770	-811.745
$V[\text{Li}_2^+\text{He}]$	38.745	-110.088	-52.863	-404.729
V[He <sub>2</sub> ]	-3.436	-2.9471	11367.744	22.8860
V(3B)	-7.941 (12%)	-0.424 (0.2%)	114.752 (1%)	-25.173 (3.1%)

molecules. The two molecules considered here are the triplet state of  $Li_2$  and the ground state ionic  $Li_2^+$ . As should be expected, we found the two PES's to be markedly different:

- the interaction of the neutral moiety is similar to the one we have already studied for ground state singlet Li<sub>2</sub> [1, 2]: a very weak interaction that confirms once more the tendency of high spin compounds of alkali metals to reside on the surface of helium droplets. A modified version of the same interaction that gives rise to slightly deeper potentials can be obtained following our earlier proposal in Ref. [3] and also found to yield weaker interaction potentials than those between He partners.
- the triplet dimer interaction with helium is showing here a markedly different anisotropy

from that found earlier on for the singlet state of  $Li_2$ : the minimum energy configuration is, in fact, given by T-shaped structures as opposed to the linear structures obtained for the singlet interaction.

- the ionic interaction, instead, is much stronger and more orientation-dependent: it should therefore lead to full solvation of the molecular moiety inside the droplets.
- a preliminary analysis of the three-body effects on the interactions with more He atoms indicates that such effects are relatively small and should therefore allow the use of an approximate description of the full potential energy landscapes in Li<sub>2</sub><sup>+</sup>He<sub>n</sub> clusters in terms of two-body potentials.

Both surfaces have been fitted using rather simple analytical expression reported in the present paper and which therefore provide working quality interactions potentials for the title systems. We believe that such potentials are an important step in the modelling of the larger clusters behavior because they may be used to set up the total interaction for much larger systems whenever using the sum-of-potential approach is found to be a realistic alternative: our present study and preliminary analysis do seem to suggest that this may be the case for both the present system. We shall verify such a possibility via our ongoing calculations for the doped <sup>4</sup>He clusters.

#### Acknowledgments

We acknowledge financial support from Rome "La Sapienza" Scientific Committee, the CASPUR supercomputing Center, the MUIR National Projects FIRB and PRIN. We also acknowledge support from the INTAS grant 03-51-6170.

- [3] E. Bodo, F. A. Gianturco, and E. Yurtsever, J. Low. Temp. Phys. 138, 259 (2005).
- [4] J. P. Toennies and A. F. Vilesov, Angew. Chem. Int. Ed. 43, 2622 (2004).

E. Bodo, F. Sebastianelli, F. A. Gianturco, E. Yurtsever, and M. Yurtsever, J. Chem. Phys. 120, 9160 (2004).

<sup>[2]</sup> E. Bodo, F. A. Gianturco, F. Sebastianelli, E. Yurtsever, and M. Yurtsever, Theor. Chem. Acc. 113, 132 (2004).

- [5] F. Stienkenmeier, J. Higgins, C. Callegari, S. Kanorsky, W. E. Ernst, and G. Scoles, Z. Phys. D: At., Mol. Clusters 38, 253 (1996).
- [6] J. Higgins, C. Callegari, J. Reho, F. Stienkenmeier, W. E. Ernst, M. Gutowsky, and G. Scoles, J. Phys. Chem. A 102, 4952 (1998).
- [7] F. Stienkemeier and A. F. Vilesov, J. Chem. Phys. 115, 10119 (2001).
- [8] F. Stienkenmeier, J. Higgins, C. Callegari, S. I. Kanorsky, W. E. Ernst, and G. Scoles, Zeit. Phys. D 38, 253 (1996).
- [9] F. Dalfovo, Z. Phys. D: At., Mol. Clusters 29, 61 (1994).
- [10] C. P. Schulz, P. Claas, D. Schumacher, and F. Stienkenmeier, Phys. Rev. Lett. 92, 013401 (2004).
- [11] R. Mayol, F. Ancilotto, M. Barranco, O. Bunermann, M. Pi, and F. Stienkenmeier, J. Low. Temp. Phys. p. in press (2004).
- [12] F. Stienkenmeier, O. Bunermann, R. Mayol, F. Ancilotto, M. Barranco, and M. Pi, Phys. Rev. B 70, 214509 (2004).
- [13] M. Mudrich, O. Bunermann, F. Stienkenmeier, O. Dulieu, and M. Weidenmuller, Eur. Phys. J. D 31, 291 (2004).
- [14] M. Farnik and J. P. Toennies, J. Chem. Phys. 122, 014307 (2005).
- [15] J. Xie, B. Poirier, and G. I. Gellene, J. Chem. Phys. 119, 10678 (2003).
- [16] E. Scifoni, E. Bodo, and F. A. Gianturco., Eur. Phys. J. D 30, 363 (2004).
- [17] E. Scifoni, G. Dellepiane, and F. A. Gianturco, Eur. Phys. J. D 30, 353 (2004).
- [18] F. Sebastianelli, I. Baccarelli, E. Bodo, C. di Paola, F. A. Gianturco, and M. Yurtsever, Comp. Mater. Sci. p. accepted (2004).
- [19] T. Lenzer, I. Yourshaw, M. R. Furlanetto, N. L. Pivonka, and D. M. Neumark, J. Chem. Phys. 115, 3578 (2001).
- [20] H. B. S. M. J. Frisch, G. W. Trucks, G. E. Scuseria, M. A. Robb, J. R. Cheeseman, V. G. Zakrzewski, J. A. Montgomery, Jr., R. E. Stratmann, J. C. Burant, S. Dapprich, et al., *Gaussian 98, revision a.7*, Gaussian, Inc., Pittsburgh PA (1998).
- [21] S. F. Boys and F. Bernardi, Mol. Phys. 19, 553 (1970).
- [22] W. Press, B. Flannery, S. Teukolsky, and W. Vetterling, *Numerical Recipes* (Cambridge University Press, 1986).
- [23] K. T. T. U. Kleinekathfer, J. P. Toennies, and C. L. Yiu, Chem. Phys. Lett. 249, 257 (1996).
- [24] D. E. Galli, M. Buzzacchi, and L. Reatto, J. Chem. Phys. p. 10239 (2001).

- [25] F. Sebastianelli, C. D. Paola, I. Baccarelli, and F. A. Gianturco, J. Chem. Phys. 119, 8276 (2003).
- [26] F. Sebastianelli, C. D. Paola, I. Baccarelli, and F. Gianturco, J. Chem. Phys. 119, 5570 (2003).
- [27] E. Bodo, F. Sebastianelli, F. A. Gianturco, and I. Pino, J. Phys. Chem. A p. 109, 4252 (2004).