Solution of a Model for the Oceanic Pycnocline Depth: Scaling of Overturning Strength and Meridional Pressure Difference

A. Levermann and A. Griesel

Climate System Department, Potsdam Institute for Climate Impact Research, Potsdam, Germany

We present an analysis of the model by Gnanadesikan [1999] for the pycnocline depth in the ocean. An analytic solution for the overturning strength as a function of the meridional pressure difference is derived and used to discuss their mutual scaling. We show that scaling occurs only in two unphysical regimes of the model. In the absence of the Southern Ocean (SO) processes, i.e. for a northern overturning cell, the volume transport is proportional to the square root of the pressure difference. Linear scaling is seen when the overturning is restricted entirely to the SO, i.e. when no northern downwelling exists. For comparison, we present simulations with the coupled climate model CLIMBER- 3α which show linear scaling over a large regime of pressure differences in the North Atlantic (NA). We conclude that the pycnocline model is not able to reproduce the linear scaling between its two central variables, pressure and volume transport.

1. Introduction

The meridional overturning circulation in the Atlantic is a central challenge to our understanding of global climate dynamics. Gnanadesikan [1999] (G99 hereafter) presented a model for the deep meridional circulation in terms of the pycnocline depth (PD). This idealised model has been under intense investigation as a possible paradigm for the meridional overturning circulation [Gnanadesikan and Hallberg, 2000; Saenko and Weaver, 2002; Gnanadesikan et al., 2002]. Furthermore it has been used to investigate the qualitative importance of different physical feedbacks on the oceanic circulation [Klinger et al., 2003, Gnanadesikan et al., 2003; Kamenkovich and Sarachik, 2004]. A qualitative feature of the deep meridional overturning circulation is the scaling relation between the volume transport and the meridional density difference in the Atlantic [Bryan 1987]. Picking up Bryan's scaling arguments but assuming a constant PD in the Atlantic Rahmstorf [1996] proposed a linear relation which he demonstrated in the oceanic general circulation model (GCM) MOM-2. Park [1999] and Scott et al. [1999] derived the same scaling in a Stommel-type box model. GCM simulations of the ocean suggest that this linear relation carries over from the density to the pressure difference [Hughes and Weaver, 1994; Thorpe et al., 2001]. The linear scaling relation between pressure difference and maximum overturning strength has since been demonstrated to be a robust feature in oceanic GCM simulations (Griesel, pers. comm., 2004). In sec. 4 we present simulations with the coupled climate model CLIMBER- 3α further supporting these findings.

Copyright 2018 by the American Geophysical Union. 0094-8276/18/\$5.00 The G99 model contains four physical processes which influence the PD in the ocean. The balance of the pressure gradient in the North Atlantic and the frictional forces within the boundary currents leads to an equation for the northward volume transport

$$T_n = \frac{CD}{\beta L_y^{(n)}} \cdot \frac{\Delta p}{\rho} = \frac{Cg\Delta\rho}{\rho\beta L_y^{(n)}} \cdot D^2 \equiv \gamma_n g\Delta\rho \cdot D^2 \qquad (1)$$

The pressure gradient is parameterised through the density difference in the NA $\Delta \rho$, the north-south distance $L_y^{(n)}$ over which the gradient occurs and the PD D.

$$\Delta p = g D \Delta \rho \tag{2}$$

The constant γ_n combines $L_y^{(n)}$ with β , ρ and C (the meridional derivative of the Coriolis parameter f, the density and a proportionality constant of order one). g is the gravity constant. The quadratic dependence on D occurs due to the vertical integration in order to obtain a volume transport. In the SO the model includes the Drake passage effect through a wind-driven upwelling which does not explicitly depend on the PD $T_s^{(e)} = (L_x \tau)/(\rho f) \equiv 2\gamma_e$. τ and L_x are the wind stress in the SO and the circumference around Earth at the latitude of Drake Passage. Additionally G99 includes an eddy induced return flow

$$T_s^{(gm)} = L_x v_{ed} \cdot D \equiv \gamma_{gm} \cdot D \tag{3}$$

where v_{ed} is the transport velocity which G99 parameterised following *Gent and McWilliams* [1990] while we focus here on its dependence on the PD. The fourth term in the model is associated with low-latitudinal upwelling described by an advection-diffusion balance $w\partial_z \rho = K_v \partial_{zz} \rho$ in the tropics which yields

$$T_u = \frac{K_v A_u}{D} \equiv \frac{\gamma_u}{D} \tag{4}$$

where K_v and A_u are the diapycnal diffusivity and the horizontal area of upwelling, respectively. All non-negative constants γ_x have been introduced for convenience. Note that the underlying assumption of the model is that these four process can be described using the same value D for the PD throughout the Atlantic. Equ. (1) requires furthermore that the vertical extension of the northward volume flow is also given by D. Accepting these assumptions, the conservation of volume then results in the governing equation of the model

$$0 = \gamma_n g \Delta \rho \cdot D^3 + \gamma_{gm} \cdot D^2 - 2\gamma_e \cdot D - \gamma_u \tag{5}$$

It can be shown that for all parameter settings the model has at most one solution with non-negative PD. In sec. 2 we give this solution analytically in terms of the volume transport T_n as a function of the pressure difference Δp and discuss, in sec. 3, its scaling with Δp . In sec. 4 we compare the results with simulations with the coupled climate model CLIMBER- 3α .

2. Solution for the Volume Transport T_n

In order to obtain an analytic solution of the model we rewrite equ. (1) to get an expression of the PD as a function of volume transport T_n and pressure difference Δp

$$D = T_n / (\gamma_n \Delta p) \tag{6}$$

In the most interesting case of non-zero volume transport, $T_n \neq 0$, we can insert the equality (6) into the volume conservation equ. (5) to get

$$0 = T_n + \frac{\gamma_{gm}}{\gamma_n} \frac{T_n}{\Delta p} - 2\gamma_e - \gamma_u \gamma_n \frac{\Delta p}{T_n}$$
(7)

Multiplying by T_n yields a quadratic equation in T_n with two solutions of which only one is non-negative

$$T_n = \frac{\gamma_n \Delta p}{\gamma_n \Delta p + \gamma_{gm}} \left(\gamma_e + \sqrt{\gamma_e^2 + \gamma_u \left(\gamma_n \Delta p + \gamma_{gm} \right)} \right)$$
(8)

Note that despite the fact that the governing equ. (5) is cubic in D, the model does have at most one physical solution given by equ. (8). The model does therefore not bear the possibility of multiple stable modes of the deep meridional overturning circulation as suggested by simulations with climate models of different complexity [Stommel, 1961; Manabe and Stouffer, 1988; Rahmstorf, 1995, 1996; Ganopolski et.al., 2001; Prange et al., 2003]. This is to be expected given that the model does not include a salt-advection feedback as proposed by Stommel [1961]. Fig. 1 shows the solution for different diapycnal mixing coefficients K_v . The results were obtained using the numerical values given by G99. Note that the solution (8) depends continuously on the diapycnal mixing coefficient $K_v \propto \gamma_u$. No change in the quality of the solution (8) occurs in the absence of the low-latitudinal

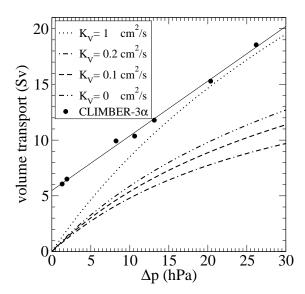


Figure 1. The analytic solution of the conceptual model for the volume transport T_n as a function of the meridional pressure difference Δp for different values of the diapycnal diffusivity K_v . The dots represent simulations with the coupled model CLIMBER-3 α which contains an oceanic GCM. The simulations exhibit a linear scaling in contrast to the conceptual model.

upwelling, where

$$T_n^{(K_v=0)} = \frac{2\gamma_e \gamma_n \Delta p}{\gamma_n \Delta p + \gamma_{gm}} = \frac{\gamma_n \Delta p}{\gamma_n \Delta p + \gamma_{gm}} \cdot T_s^{(e)}$$
(9)

In contrast to the behaviour for vanishing K_v , the elimination of the SO processes changes the quality of the solution as can be seen from equ. (8) and will be discussed in the next section.

3. Scaling of the Volume Transport T_n

Next, let us discuss the scaling of the volume transport T_n with the meridional pressure difference Δp . First, consider the situation without the SO processes, i.e. $T_s^{(e)} = T_s^{(gm)} = 0$. The scaling can be obtained from the general solution in equ. (8) with $\gamma_e = \gamma_{gm} = 0$. More illustrative is the derivation from the original equations for the volume transport (1) and (4). The fact that the northern downwelling has to be balanced by the low-latitude upwelling $T_n = \gamma_n D \cdot \Delta p = T_u = \gamma_u / D$ implies that

$$D^{(noSO)} = \sqrt{\frac{\gamma_u}{\gamma_n \Delta p}} \sim (\Delta p)^{-1/2}, \qquad (10)$$

i.e. the PD decreases with increasing pressure difference in the NA. Using this expression to replace D in the parameterisation of T_n in equ. (1) yields

$$T_n^{(noSO)} = \sqrt{\gamma_u \gamma_n \cdot \Delta p} \sim \sqrt{\Delta p} \tag{11}$$

In connection with equ. (2) we get the scaling $T_n^{(noSO)} \sim (\Delta \rho)^{1/3}$ which was derived first by *Bryan* [1987].

Next let us add the SO winds, but neglect the eddy-induced return flow, i.e. $\gamma_{gm} = 0$. The solution (8) then becomes $T_n = \gamma_e + \sqrt{\gamma_e^2 + \gamma_u \gamma_n \Delta p}$, which goes to a constant

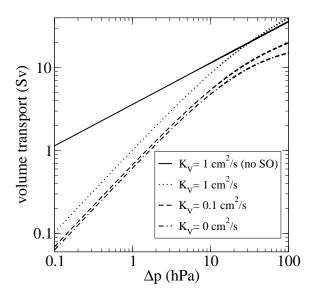


Figure 2. The same curves as in fig. 1 in double logarithmic scale. The dashed line corresponds to the solution without the SO processes and shows a one-half scaling $T_n \sim \sqrt{\Delta p}$. In contrast to this the solutions which include the SO processes show a linear relationship $T_n \sim \Delta p$.

 $T_n \to 2\gamma_e = T_s^{(e)} = const.$ in the wind-driven limit, i.e. for small vertical diffusivity $\gamma_u \ll \gamma_e^2/(\gamma_n \Delta p)$. As expected no scaling between pressure difference and volume transport is observed in this case.

In order to discuss the scaling behaviour in the presence of both SO processes in the model, we plot the solutions shown in fig. 1 in double logarithmic scale in fig. 2. For small Δp all solutions which include the SO processes have slope one which corresponds to a linear scaling of the volume transport with the pressure difference. For comparison the solution without the SO processes from equ. (11) has been included as the solid curve in fig. 2 showing the onehalf slope. This result can be understood from the general solution in equation (8) which also sets the scale Δp_s for which the linear relation holds. For $\Delta p \ll \Delta p_s \equiv \gamma_{gm}/\gamma_n$ the solution (8) becomes

$$T_n = \frac{\gamma_n \gamma_e}{\gamma_{gm}} \left(1 + \sqrt{1 + \frac{\gamma_u \gamma_{gm}}{\gamma_e}} \right) \cdot \Delta p \sim \Delta p, \quad (12)$$

i.e. T_n is linear in the meridional pressure difference Δp . Using the numerical values given by G99, we obtain an estimate for the pressure scale $\Delta p_s = 31.25 \ hPa$ which is consistent with the scaling seen in fig. 2. Simulations with the oceanic general circulation model MOM-3 show a linear scaling of T_n with Δp for a variety of parameter settings, including the case of zero diapycnal mixing (*Griesel*, (pers. comm., 2004). The pressure scale in these simulations is of the order of $\Delta p_s \approx 50 hPa$ which is in good agreement with the above estimate.

The physical meaning of the scaling regime is seen when multiplying Δp_s with D which gives $T_n \ll T_s^{(gm)}$. which means that the scaling occurs only when the circulation is completely dominated by the SO processes, i.e. when the eddy-induced return flow in the Southern Ocean is much stronger than the downwelling in the NA. This situation is not consistent with the underlying physical assumption of the model of an interhemispheric meridional overturning circulation and it does not describe the observed circulation in the ocean. From equ. (6) and (12) we can see that in the linear scaling regime the pycnocline depth does not vary with the pressure difference, in contrast to the situation without SO processes (equ. (10)) where D decreases with Δp . From equ. (2) we see that for constant D the pressure difference scales in the same way as the density difference $\Delta \rho \sim \Delta p$ making the linear scaling a simple consequence of the initial assumption that $T_n \propto \Delta \rho$ (equ. 1).

4. Comparison with simulations

The linear relationship between the maximum overturning strength and the density difference $\Delta \rho$ which was observed by Rahmstorf [1996] in a oceanic GCM is reflected in the parameterization of the northern downwelling in equ. (1). In the conceptual model, however, it does not carry over to the pressure difference, as was shown in the previous section. In order to check this scaling we carried out simulations with the coupled climate model CLIMBER- 3α . The model contains an atmosphere and a sea-ice module as well as the oceanic general circulation model MOM-3. The effect of baroclinic eddies was included through a parameterization following Gent and McWilliams [1990] with a coefficient of $\kappa_{gm} = 2.5 \cdot 10^6 cm^2 s^{-1}$. For a full description of the model see *Montoya et al.* [2004]. Starting from the present day equilibrium simulation with a maximum overturning strength of 12 Sv, we apply a negative salinity forcing of different strength to the NA convection

sites (between $50^{\circ}N$ and $80^{\circ}N$) as described in Levermann et al. [2004]. This leads to a decrease in the meridional pressure difference in the NA and therefore a weakening of the meridional overturning. A positive salinity forcing strengthens the overturning and increases the pressure difference. Fig. 1 shows the simulations as black dots. The pressure was taken at a depth of 1500 m corresponding to the center of the overturning cell in the simulations. The differences were taken between the zonal average between 50° N and 80° N and the zonal average between 20° N and 30° N. This corresponds with the meridional pressure difference in the NA that enters equ. (1). As seen in fig. 1 the maximum meridional overturning in the Atlantic scales linearly with the pressure difference in the NA in the simulations. The vertical diffusivity in coupled model was kept constant at $\kappa_v = 0.1 \ cm^2 s^{-1}$. Thus the simulations correspond to the dashed solution curve in fig. 1. Simulations and conceptual model do neither agree quantitatively using the values suggested by G99 nor is the qualitative behaviour of the two main quantities (pressure and volume transport) reproduced in the conceptual model. These results are supported by recent findings by *Griesel* (pers. comm., 2004) with an oceanic GCM. Their work shows that the linear scaling between pressure and overturning strength is a robust feature. It is independent of changes to various parameters including the Gent and McWilliams diffusivity coefficients. In order to emphasize that fact that the linear scaling $T_n \sim \Delta p$ corresponds to constant D we plot in fig. 3 the PD as defined in G99 for our simulations. In contrast to G99 in an OGCM we find in our coupled model no significant variation of the PD for varying pressure difference.

5. Conclusions

By giving an analytic expression for the meridional overturning strength T_n as a function of the meridional pressure difference Δp , we discuss the scaling of the two main quantities of the conceptual model introduced by *G99*. The model exhibits two scaling regimes which both correspond

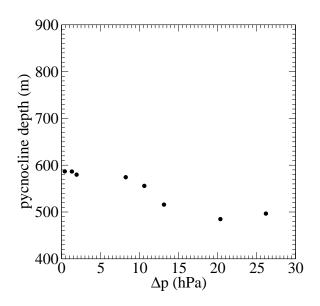


Figure 3. Pycnocline depth for the simulations shown in fig. 1 as a function of the meridional pressure difference Δp in the NA. Definition and displayed depth range were taken as in *G99*.

to unphysical situations. Linear scaling occurs in a situation where the eddy-induced return flow is much stronger than the northern downwelling. This corresponds to a circulation which is localized entirely in the SO and in which all downward volume transport is due to the eddy-induced return flow. This situation is inconsistent with the physical assumption of an interhemispheric overturning cell underlying the model and the isopycnal nature of the return flow.

The second scaling regime corresponds to a purely northern cell where the upwelling takes place entirely in low latitudes, described by an advection-diffusion balance. In this case the overturning is proportional to the square root of the pressure as reported by *Bryan* [1987]. The scaling was checked using the coupled climate model CLIMBER- 3α with a parameter setup comparable to the conceptual model, i.e. including effects of baroclinic eddies following *Gent and McWilliams* [1990] and a vertical diffusivity of $\kappa_h = 0.1 cm^2 s^{-1}$. The simulations exhibit a linear scaling and therefore support previous studies [*Hughes and Weaver*, 1994; *Rahmstorf*, 1996; *Thorpe et al.*, 2001] with comprehensive climate models. The PD does not vary significantly as a function of the pressure difference in our simulations.

We conclude that the conceptual model of the PD can not reproduce the scaling between its central variables, the pressure and the volume transport. Besides possible criticism regarding the specific parameterizations of the four physical processes contained in the model, the assumption of a universal D for all these processes seems questionable.

Acknowledgments. A.L. was funded by the Gary Comer foundation. A.G. were funded through the James S. McDonnell Foundation Centennial Fellowship. The authors are grateful to two anonoumous referees for enriching comments.

References

- Bryan, F., On the parameter sensitivity of primitive equation Ocean General Circulation Models. J. Phys. Oceanogr., 17:970, 1987.
- Ganopolski, A., C. Kubatzki, M. Claussen, V. Brovkin, and V. Petoukhov, The Influence of Vegetation-Atmosphere-Ocean Interaction on Climate During the Mid-Holocene. *Clim. Dyn.*, 280:1916, 2001.
- Gent, P.R., and J.C. McWilliams, Isopycnal Mixing in Ocean Circulation Models. J. Phys. Oceanogr., 20:150, 1990.
- Gnanadesikan, A., A simple predictive model for the structure of the oceanic pycnocline. *Science*, 283:2077, 1999.
- Gnanadesikan, A., and R.W. Hallberg, On the relationship of the Circumpolar Current to Southern Hemisphere winds in coarse-resolution ocean models. J. Phys. Oceanogr., 30:2013, 2000.
- Gnanadesikan, A., R.D. Slater, N. Gruber, and J.L. Sarmiento, Oceanic vertical exchange and new production: a comparison between models and observations. *Deep-Sea Research II*, 49:363, 2002.

- Gnanadesikan, A., R.D. Slater, and B.L. Samuels, Sensitivity of water mass transformation and heat transport to subgridscale mixing in coarse-resolution ocean models. *Geophys. Res. Lett.*, 30:1967, 2003.
- Hughes, T.M.C., and A.J. Weaver, Multiple equilibria of an asymmetric two-basin ocean model. J. Phys. Oceanogr., 24:619, 1994.
- Kamenkovich, I.V., and E.S. Sarachik, Mechanisms Controlling the Sensitivity of the Atlantic Thermohaline Circulation to the Parameterization of Eddy Transport in Ocean GCMs. J. Phys. Oceanogr., 34(7):1628, 2004.
- Klinger, B.A., S. Drijhout, J. Marotzke, and J.R. Scott, Sensitivity of basin-wide meridional overturning to diapycnal diffusion and remote wind forcing in an idealized Atlantic-Southern Ocean geometry. J. Phys. Oceanogr., 33:249, 2003.
- Levermann, A., A. Griesel, M. Montoya, M. Hofmann, and S. Rahmstorf, Dynamic sea level changes following a shutdown of the thermohaline circulation. *Clim. Dyn.*, (submitted), 2004.
- Manabe, S., and R.J. Stouffer, Two stable equilibria of a coupled ocean-atmosphere model. J. Clim., 1:841, 1988.
- Montoya, M., A. Griesel, A. Levermann, J. Mignot, M. Hofmann, A. Ganopolski, and S. Rahmstorf, The Earth System Model of Intermediate Complexity CLIMBER-3α: performance for present day conditions and sensitivity. *Clim. Dyn.*, in preparation, 2004.
- Park, Y.-G., The Stability of Thermohaline Circulation in a Two-Box Model. J. Phys. Oceanogr., 29:3103, 1999.
- Prange, M., G. Lohmann, and A. Paul, Influence of vertical mixing on the thermohaline hysteresis: Analyses of an OGCM. J. Phys. Oceanogr., 33:1707, 2003.
- Rahmstorf, S., Bifurcations of the Atlantic thermohaline circulation in response to changes in the hydrological cycle. *Nature*, 378:145, 1995.
- Rahmstorf, S., On the freshwater forcing and transport of the Atlantic thermohaline circulation. *Clim. Dyn.*, 12:799, 1996.
- Saenko, O.A., and A.J. Weaver, Southern Ocean upwelling and eddies: sensitivity of the global overturning to the surface density range. *Tellus*, 55A:106, 2003.
- Scott, J.R., J. Marotzke, and P.H. Stone, Interhemispheric Thermohaline Circulation in a Coupled Box Model. J. Phys. Oceanogr., 29:351, 1999.
- Stommel, H., Thermohaline convection with two stable regimes of flow. *Tellus*, 13:224, 1961.
- Thorpe, R.B., J.M. Gregory, T.C. Johns, R.A. Wood, and J.F.B. Mitchell, Mechanisms determining the Atlantic thermohaline circulation response to greenhouse gas forcing in a non-flux-adjusted coupled climate model. J. Clim., 14:3102, 2001.

Anders Levermann, Climate System Department, Potsdam Institute for Climate Impact Research, Telegraphenberg A25, 14473 Potsdam, Germany. (Anders.Levermann@pik-potsdam.de)