# 1s2s2p<sup>2</sup>3d <sup>6</sup>L - 1s2p<sup>3</sup>3d <sup>6</sup>D, L=F, D, P Transitions in O IV, F V and Ne VI

Bin Lin<sup>1</sup>,\* H. Gordon Berry<sup>1</sup>,† Tomohiro Shibata<sup>1</sup>, A. Eugene

Livingston<sup>1</sup>, Henri-Pierre Garnir<sup>2</sup>, Thierry Bastin<sup>2</sup>, and J. Désesquelles<sup>3</sup>

1 Department of Physics, University of Notre Dame, Notre Dame, IN 46556

3 Lab Spectrometrie Ion & Mol, University of Lyon, F-69622 Villeurbanne, France

(Dated: March 1, 2019)

We present observations of VUV transitions between doubly excited sextet states in O IV, F V and Ne VI. Spectra were produced by collisions of an  $O^+$  beam with a solid carbon target. We also studied spectra obtained previously of F V and Ne VI. Some observed lines were assigned to the  $1s2s2p^23d$  <sup>6</sup>L -  $1s2p^33d$  <sup>6</sup>D, L=F, D, P electric-dipole transitions, and compared with results of MCHF (with QED and higher-order corrections) and MCDF calculations. 42 new lines have been identified. Highly excited sextet states in five-electron ions provide a new form of energy storage and are possible candidates for VUV and x-ray lasers.

PACS numbers: 32.70.-n, 39.30.+w, 31.10.+z, 31.15.Ar

## I. INTRODUCTION

Highly excited sextet states in five-electron ions provide a form of energy storage. The research for stimulated VUV- and x-ray emission from highly excited sextet states in five-electron ions has attracted attention in recent years. This new form of energy storage and potential VUV-ray lasers could have many applications in basic science, technology, medicine, and defense. In a proposed VUV and x-ray laser system, one seeks a probability to trigger a release of K- and L-hole energies of sextet states in boron-like ions. Although K- and L-hole energies are not as high as energies released in nuclear fusion, capacity of highly excited sextet states in five-electron ions to store energy is significant (several hundred electron volts per atom shown in Fig. 1). Such a system involves longlived "storage" metastable states, and there nearby are short-lived higher excited sextet states, from which transitions are emitted with photon radiation, and quintet continuum. An ideal system where VUV and x-ray lasers may be implemented would be among heavy and highly excited ions that have metastbale sextet states with long lifetimes. However, structure and transition properties of these sextet states are currently very poorly known.

In 1992 beam-foil spectroscopy [1, 2] was used to provide initial data on low-lying sextet states in doubly excited boron-like nitrogen, oxygen and fluorine. Recent work of Lapierre and Knystautas [2] on possible sextet transitions in Ne VI highlights the significance in this sequence. They measured several excitation energies and lifetimes. Fine structures of individual  $1s2s2p^23s$   $^6P_J$ states were resolved and measured in O IV, F V and Ne VI by Lin and Berry et al [3]. There are no further re-

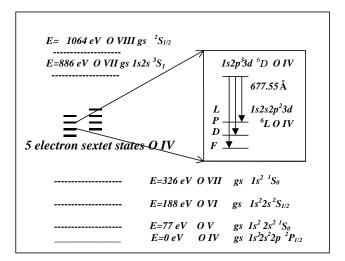


FIG. 1: Term diagram of doubly excited sextet states of O IV. The mean wavelength for the  $1s2s2p^23d$  <sup>6</sup>L- $1s2p^33d$  <sup>6</sup>D<sup>o</sup> transitions in O IV is shown.

sults reported for transitions from highly excited sextet states.

In his work, fast beam-foil spectra of oxygen were recorded at Liege using grading incidence spectrometers [4, 5]. Spectra of fluorine and neon were previously recorded at the University of Lyon and the Argonne National Lab, The  $1s2s2p^23d \ ^{6}L - 1s2p^33d \ ^{6}D$ , L=F, D, P electric-dipole transitions in O IV, F V and Ne VI have been searched in these spectra, and compared with results of MCHF (with QED and higher-order corrections) and MCDF calculations.

## II. THEORY

Energies, lifetimes and relevant E1 transition rates of the doubly excited sextet states  $1s2s2p^{2}3d$  <sup>6</sup>L, L=F, D, P and  $1s2p^{3}3d$  <sup>6</sup>D in boron-like O IV, F V and Ne VI

<sup>2</sup> IPNAS, University of Liege, B4000 Liege, Belgium

<sup>\*</sup>Electronic address: blin@nd.edu; URL: http://www.nd.edu/~blin/ \*Electronic address: Berry.20@nd.edu;

URL: http://www.science.nd.edu/physics/Faculty/berry.html

 $\mathbf{2}$ 

were calculated with Multi-configuration Hartree-Fock (MCHF) method [6, 7] (with QED and higher-order relativistic corrections [3, 8]), and Multi-configuration Dirac-Fock (MCDF) GRASP code [9, 10, 11].

For a sextet state in a five-electron system ( $\beta$ , LS=5/2JM<sub>J</sub>)=( $n_1l_1^{w1}n_2l_2^{w2}n_3l_3^{w3}n_4l_4^{w4}n_5l_5^{w5}{}^{6}L_J, M_J$ ), where wi=0,1, ..., or min (2l<sub>i</sub>+1), i=1,2,... 5, the wave-function is

$$\Psi(\beta, LS = 5/2J) = \sum_{i=1}^{N} \sum_{M_J = -J}^{J} c_i \phi(\beta_i, LS = 5/2JM_J),$$
(1)

where  $c_i$  is a configuration interaction coefficient, N is a total number of configurations with the same LSJM<sub>J</sub> and parity, and  $\phi(\beta_i, LS=5/2JM_J)$  is a configuration state function (CSF).

In single-configuration Hartree-Fock (SCHF) calculations only the configurations corresponding to the desired levels, 1s2s2p<sup>2</sup>3d or 1s2p<sup>3</sup>3d, were considered. After updating MCHF codes we performed relativistic calculations with an initial expansion of up to 4000 CSFs and a full Pauli-Breit Hamiltonian matrix. For a five-electron system a CI expansion generated by an active set leads to a large number of expansions. To reduce the number of configurations, we chose configurations  $n_1 l_1 n_2 l_2$  $n_{3}l_{3}$   $n_{4}l_{4}$   $n_{5}l_{5}$ , where  $n_{i}=1, 2, 3, 4$  and 5,  $l_{i}=0, ...$ min (4,  $n_i$ -1). We did not include g electrons for n=5 shell. For MCHF calculations of the lower states 1s2s2p<sup>2</sup>3d <sup>6</sup>L, L=F, D, P we chose 1s, 2s, 2p, 3s, 3p, 3d, 4s, 4p, 4d and 5s electrons to compose configurations. For the  $1s2p^{3}3d$ <sup>6</sup>D state we chose 1s through 4d electrons. Fine structure splitting is strongly involved in the experiments and identifications. After determining radial wavefunctions we included relativistic operators of mass correction, oneand two-body Darwin terms and spin-spin contact term in both SCHF and MCHF calculations; these were not included by Miecznik et al [6].

We used the screened hydrogenic formula from [3, 12, 13, 14] to estimate quantum electrodynamic effects (QED) and higher-order relativistic contributions for sextet states in five-electron oxygen, fluorine and neon.

In MCDF [9, 10, 11] calculations, firstly we used single-configuration Dirac-Fock approach (SCDF). A basis of jj-coupled states to all possible total angular momenta J from two non-relativistic configurations,  $1s2s2p^{2}3d$  and  $1s2p^{3}3d$ , was considered. For convergence we included the ground state  $1s^{2}2s^{2}2p$  of the fiveelectron systems. After calculating all possible levels for all J, eigenvectors were regrouped in a basis of LS terms. To obtain better evaluations of correlation energies of the doubly excited sextet terms  $1s2s2p^{2}3d$  <sup>6</sup>L, L=F, D, P and  $1s2p^{3}3d$  <sup>6</sup>D in O IV, F V and Ne VI, improved calculations included  $1s^{2}2s^{2}2p$ ,  $1s^{2}2s2p^{2}$ ,  $1s2s^{2}p^{2}$ ,  $1s2s2p^{3}$ ,  $1s2s2p^{2}3s$ ,  $1s2s2p^{2}3p$ ,  $1s2s2p^{2}3d$ ,  $1s2p^{3}3s$ ,  $1s2p^{3}3p$ ,  $1s2p^{3}3d$ ,  $1s2p^{3}4s$ ,  $1s2p^{3}4p$  and  $1s2p^{3}4d$ mixing non-relativistic configurations.

In GRASP code [9, 10, 11] QED effects, self-energy and vacuum polarization correction, were taken into account

by using effective nuclear charge  $Z_{eff}$  in the formulas of QED effects, which comes from an analogous hydrogenic orbital with the same expectation value of r as the MCDF-orbital in question [9, 10, 11].

## III. EXPERIMENT

The experiments were performed with a standard fastion beam-foil excitation system at a Van de Graaff accelerator beam line at the University of Liege [5, 15, 16, 17, 18]. To produce spectra of oxygen in the wavelength region near 660-710 Å a beam current of about 1.3  $\mu$ A of  ${}^{32}O_{2}^{+}$  and  ${}^{16}O^{+}$  ions accelerated to energies of 1.5 and 1.7 MeV were yielded at the experimental setup. Such energies were expected to be an optimum for the comparison and production of  $O^{3+}$  ions by ion-foil interaction [19].

The beam current goes through a carbon exciter foil. The foils were made from a glow discharge, had surface densities about 10-20  $\mu$ g/cm<sup>2</sup> and lasted for 1-2 hours under the above radiation.

VUV radiation emitted by excited oxygen ions was dispersed by a 1m- Seya-Namioka grating-incidence spectrometer at about 90 degrees to the ion beam direction. A low-noise channeltron (below 1 count/min) was served as a detector. Spectra were recorded at energies of 1.5 and 1.7 MeV with 100/100  $\mu$ m slits (the line width (FWHM) was 1.1 Å) and 40/40  $\mu$ m slits (the line width (FWHM) was 0.7 Å) in the wavelength range of 660-710 Å.

We have reinvestigated unpublished beam-foil spectra of  ${}^{16}O^{3+}$ ,  ${}^{19}F^{4+}$  and  ${}^{20}Ne^{5+}$  ions recorded previously by accelerating  ${}^{16}O^+$ ,  ${}^{20}(FH)^+$  and  ${}^{20}Ne^+$  ions to beam energies of 2.5 MeV, 2.5 MeV and 4.0 MeV at the University of Lyon and the Argonne National Lab. The line width (FWHM) was 0.3 Å, 0.8 Å and 0.3 Å in the wavelength range of 660-710 Å, 567-612 Å and 490-555 Å in the spectra, respectively.

## IV. RESULTS

Fig. 2(a) -2(c) display three typical spectra of oxygen at beam energies of 1.5, 1.7 and 2.5 MeV in the wavelength range of 660-710 Å. In the wavelength region of 660-710 Å transitions between the sextet states  $1s2s2p^23d^{-6}L - 1s2p^33d^{-6}D$ , L=F, D, P in O IV were expected. At an O<sub>2</sub><sup>+</sup> beam energy of 1.5 MeV, O<sub>2</sub><sup>+</sup> ions are mainly excited to terms of O<sup>2+</sup> and O<sup>3+</sup>. There are no lines emitted from sextet states in O IV in Fig. 2(a). At an O<sup>+</sup> beam energy of 1.7 MeV, O<sup>+</sup> ions are mainly excited to terms of O<sup>3+</sup> and O<sup>4+</sup>. New and unidentified emissions appear in the spectrum in Fig. 2(b). Fig. 2(c) shows a spectrum with better resolution to see details of lines.

For the  $1s2s2p^23d$  <sup>6</sup>L -  $1s2p^33d$  <sup>6</sup>D, L=F, D, P transitions we expected to resolve fine structures of the lower states  $1s2s2p^23d$  <sup>6</sup>L in the experiments, whereas fine

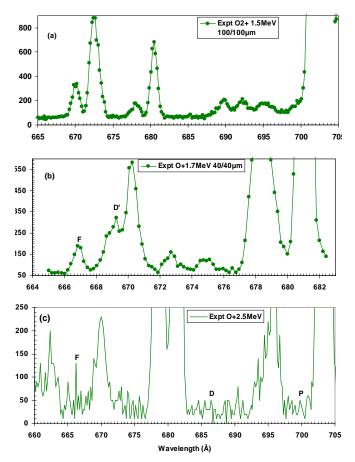


FIG. 2: Beam-foil spectra of oxygen. Beam energies and spectrometer slit widths are indicated. Units of intensities are arbitrary. F, D and P:  $1s2s2p^23d \ ^6L_J-1s2p^33d \ ^6D'_{J'}$ , L=F, D and P transitions in O IV. D':  $1s2s2p^23p \ ^6D'_J-1s2p^33p \ ^6P_{J'}$  transition in O IV [20].

structures of the upper states 1s2p<sup>3</sup>3d <sup>6</sup>D are close and less than resolution of the experimental spectra. O V 3p-4d, O IV  $2s^23p-2s^25s$ , O V 2s3d-2s4f and O III  $2s^22p^2$ -2s2p<sup>3</sup> transitions are at 659.589 Å, 670.601 Å, 681.332 Å and 703.854 Å, respectively, close to the neighborhood of the doubly excited sextet transitions. The four wavelengths have been semiempirically fitted with high accuracy  $\pm 0.004$  Å by [21, 22, 23] and provide a good calibration for the measurements. Standard error for wavelength calibration is  $\pm 0.01$  Å in the wavelength region of 660-710 Å. Nonlinear least square fits of Gaussian profiles gave values for wavelengths, intensities and full widths at half maximum (FWHM) of lines. Uncertainties of wavelengths are related to intensities of lines. Through the use of optical refocusing we achieved spectroscopic line width of 0.3 Å. Precision of the profile-fitting program was checked through several known transition wavelengths.

Most of new identifications have been obtained by searching in the spectra for sets of unidentified lines and by comparing energies and relative intensities of the  $1s2s2p^23d$  <sup>6</sup>L- $1s2p^33d$  <sup>6</sup>D<sup>o</sup>, L=F, D and P transitions with results of calculations by MCHF and

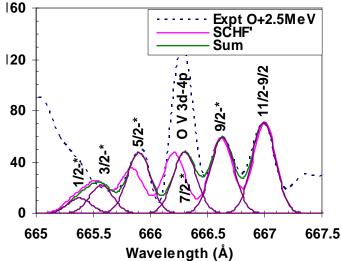


FIG. 3: Relative intensity of the  $1s2s2p^23d {}^{6}F_{J} - 1s2p^33d {}^{6}D_{J'}^{o}$  transition in O IV in the experimental spectrum of oxygen at a beam energy of 2.5 MeV. Unit of intensity is arbitrary. \* represents all possible J's of the upper state allowed by E1 transition rules.

MCDF approaches. A promising candidate for the  $1s2s2p^23d$   $^6\mathrm{F}_{11/2}\text{-}1s2p^33d$   $^6\mathrm{D}^o_{9/2}$  transition appears at the wavelength of  $666.99 \pm 0.06$  Å in the spectra in Fig. 2(b) and 2(c) recorded at  $^{20}O^+$  ion beam energies of 1.7 and 2.5 MeV, which does not appear in the spectrum in Fig. 2(a) recorded at  ${}^{20}O_2^+$  ion beam energy of 1.2 MeV. Shown in Fig. 3 are details of the  $1s2s2p^23d$ <sup>6</sup>F<sup>o</sup>-1s2p<sup>3</sup>3d <sup>6</sup>D transition in O IV recorded at an O<sup>+</sup> ion energy of 2.5 MeV. The curve SCHF' is convoluted theoretical profile of fine structure components with a Gaussian function. The experimental width of 0.3 Å for the oxygen spectrum was utilized. The transition rates to fine structure j=11/2 to 1/2 of the lower state were results of single-configuration Hartree-Fock (SCHF) calculations by this work. The wavelengths of fine structure components were calculated SCHF results plus a fitted shift for all five components. Measured wavelength of a component is the weighted center of the fitted profile of experimental data. Experimental transition rate is proportional to area of a peak (fitted intensity×FWHM of experimental data). The curve "Sum" is summation of fitted fine structure components of experimental data. Ratio of measured transition rates for J=11/2-9/2, 9/2-\*, J=7/2-\*, J=5/2-\*, J=3/2-\* and J=1/2-\* components at an ion energy of 2.5 MeV in Fig. 3 is about  $67.4 \times 0.3: 56.3 \times 0.3: 45.5 \times 0.3: 46.2 \times 0.28: 20.9 \times 0.3: 11.3 \times 0.3$ = 5.96:4.98:4.02:3.81:1.85:1.00. \* represents all possible j's of the upper state  $1s2p^{3}3p^{6}P_{i}$  allowed by electricdipole transition rules. The ratio is slightly different from theoretical ratio of E1 GF values (in length gauge) of SCHF calculations of 1.188:0.990:0.793:0.595:0.397:0.198 = 6.00:5.00:4.00:3.00:2.00:1.00. Based on above analysis we assign the set of lines as the  $1s2s2p^23d$  <sup>6</sup>F- $1s2p^33d$ 

 ${}^{6}\text{D}^{o}$  transition in O IV, and determine their wavelengths with good accuracy of  $\pm 0.06$  Å.

Similarly, after studying details of transitions theoretically and experimentally described above, and comparing with multi-configuration Hartree-Fock (MCHF) and multi-configuration Dirac-Fock (MCDF) calculations of O IV by this work, we were able to assign these unidentified observed lines as the 1s2s2p<sup>2</sup>3d <sup>6</sup>L-1s2p<sup>3</sup>3d <sup>6</sup>D<sup>o</sup>, L=F, D and P electric-dipole transitions in O IV. Results of the identification and measurements of wavelengths of the transitions are listed in Table I. Errors of measured wavelengths of  $\pm 0.06$  Å are small mainly from calibration and curve fitting. The latter includes experimental and statistical errors. In Table I average theoretical transition energy AV is the center of gravity of the  $1s2s2p^23d$ <sup>6</sup>L-1s2p<sup>3</sup>3d <sup>6</sup>D<sup>o</sup> transition energies (computed from fine structure lines calculated by this work) with results of theoretical analysis. Experimental transition energy AV is the center of gravity of the  $1s2s2p^23d$  <sup>6</sup>L- $1s2p^33d$  <sup>6</sup>D<sup>o</sup> transition energies (computed from observed lines) with results of experimental transition rate analysis.  $AV^T$ is summation of above average transition energy (AV). QED effect (QED) and higher-order correction (HO). Errors for calculated transition energies in Table I are the root mean squared differences of calculated and experimental transition energies as given below in the table. We also list calculated non-relativistic transition energies (N-REL) by SCHF method. In Table I we present measured fine structure wavelength values and theoretical values for O IV. The measured and calculated results are consistent after considering experimental and theoretical errors. Fourteen lines are new observations with wavelength accuracy of  $\pm 0.06$  Å.

It is noted that in Fig. 2 the line for the  $1s2s2p^23d$  ${}^{6}F_{7/2}$ -1s2p<sup>3</sup>3d  ${}^{6}D^{o}_{J'=*}$  transition in O IV is much stronger than the SCHF result. The line is a blend of the 1s2s2p<sup>2</sup>3d  ${}^{6}F_{J=7/2}$ -1s2p<sup>3</sup>3d  ${}^{6}D^{o}_{J'=*}$  transition in O IV and a line at the wavelength of  $666.27 \pm 0.06$  Å. The latter was identified as the  $1s^22p3p$   $^1D_2-1s^22p4d$   $^1F_3$  transition at the wavelength of  $666.819 \pm 0.03$  Å [21, 22, 23]. In this work we could resolve the set of lines and improve the wavelength accuracy of the 1s<sup>2</sup>2p3p <sup>1</sup>D<sub>2</sub>- $1s^22p4d$  <sup>1</sup>F<sub>3</sub> transition to  $666.27\pm0.06$  Å. We list results in Table II. For the  $1s^22p3p$   $^1D_2$  state there are two couplings,  $1s^22p(j=1/2)3p(j'=3/2)$  <sup>1</sup>D<sub>2</sub> and  $1s^22p(j=3/2)3p(j=1/2)$  <sup>1</sup>D<sub>2</sub>. For the  $1s^22p4d$  <sup>1</sup>F<sub>3</sub> state there are two couplings,  $1s^22p(j=1/2)4d(j=5/2)$  <sup>1</sup>F<sub>3</sub> and  $1s^22p(j=3/2)4d(j=3/2)$  <sup>1</sup>F<sub>3</sub>. Their energies are different. MCHF and MCDF methods handle it in different ways and give different results. MCHF calculation gives the minimum energies among both configurations. In Table II are listed wavelengths of SCHF and SCDF calculations. We studied the spectrum in the wavelength range around 590 Å and found a strong unidentified line located at  $599.85 \pm 0.06$  Å. After studying its details, we assign it as the  $1s^22p3p$   $^1D_2-1s^22p4d$   $^1F_3$  transition in O

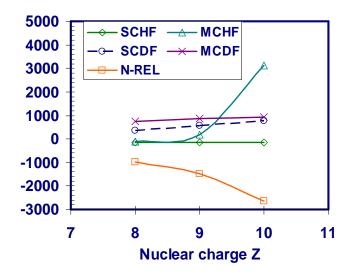


FIG. 4: Difference (in cm<sup>-1</sup>) between theoretical and experimental transition energies for the  $1s2s2p^23d$  <sup>6</sup>F -  $1s2p^33d$  <sup>6</sup>D<sup>o</sup> transitions.

V and list it in Table II.

We obtained spectra at a  $^{20}(\mathrm{HF})^+$  beam energy of 2.5 MeV for fluorine. Through the use of optical refocusing we achieved spectroscopic line width of 0.7 Å. Using similar experimental analysis as described above we obtained the wavelength accuracy of  $\pm 0.10$  Å for the  $1s2s2p^23d$   $^6\mathrm{L}$ - $1s2p^33d$   $^6\mathrm{D}$  transitions in the wavelength region of 570-620 Å [24, 25]. In Table III all observed lines for the  $1s2s2p^23d$   $^6\mathrm{L}$ - $1s2p^33d$   $^6\mathrm{D}^o$ , L=F, D, P transitions in F V are reported. Fourteen lines are new observations. The strongest fine structure component is the  $1s2s2p^23d$   $^6\mathrm{F}_{11/2}$ - $1s2p^33d$   $^6\mathrm{D}^o_{9/2}$  transition at the wavelength of  $574.05\pm0.10$  Å.

We obtained spectra at a  $^{20}$ Ne<sup>+</sup> ion beam energy of 4.0 MeV for neon. Through the use of optical refocusing we achieved spectroscopic line width of 0.4 Å in the second order spectrum. Similarly, we obtained wavelength accuracy of  $\pm 0.05$  Å for the  $1s2s2p^23d$  <sup>6</sup>L -  $1s2p^33d$  <sup>6</sup>D<sup>o</sup> transitions in the wavelength region of 490-550 Å [26, 27]. In Table IV we present measured fine structure wavelength values and theoretical values for the  $1s2s2p^23d$ <sup>6</sup>L<sub>J</sub>- $1s2p^33d$  <sup>6</sup>D<sup>o</sup><sub>J</sub>, L=F, D, P transitions for Ne VI. Fourteen lines are new observations. The strongest fine structure component is the  $1s2s2p^23d$  <sup>6</sup>F<sub>11/2</sub>- $1s2p^33d$  <sup>6</sup>D<sup>o</sup><sub>9/2</sub> transition at the wavelength of  $503.45\pm 0.05$  Å.

We have studied differences between experimental and theoretical transition energies of the  $1s2s2p^23d$  <sup>6</sup>L -  $1s2p^33d$  <sup>6</sup>D<sup>o</sup> transitions along B I isoelectronic sequence. In Fig. 4, 5 and 6 are plots of differences between theoretical and experimental transition energies of the  $1s2s2p^23d$ 

TABLE I: Energies E (in cm-1) and wavelengths  $\lambda$  (in Å) for the  $1s2s2p^23d {}^{6}L_{J} - 1s2p^33d {}^{6}D_{J'}$ , L= F, D, P transitions in O IV by this work. We list differences dE between theoretical and experimental transition energies for the transitions.

J-J'	$\lambda \exp$	Eexp	$\lambda { m mchf}$	Emchf	dEmchf	$\lambda { m schf}$	Eschf	dEschf	$\lambda \mathrm{mcdf}$	Emcdf	dEmcdf	$\lambda \mathrm{scdf}$	Escdf	dEscdf
	$\pm 0.06$													
$1s2s2p^2$	$3d {}^{6}F_{J}$ -	$1s2p^33d$	$^{6}\mathrm{D}_{J'}$											
				$\pm 106$			$\pm 167$			$\pm 385$			$\pm 783$	
1/2-*	665.38	150290	665.83	150188	-102	666.07	150134	-156	663.74	150661	371	661.98	151062	772
3/2-*	665.65	150229	666.08	150132	-97	666.25	150094	-135	663.93	150618	389	662.18	151016	787
5/2-*	665.92	150168	666.32	150078	-90	666.56	150024	-144	664.25	150546	378	662.49	150946	777
3/2-* 5/2-* 7/2-*	666.27	150089	666.69	149995	-95	666.74	149984	-106	664.65	150455	366	662.88	150857	768
9/2-*	666.63	150008	667.10	149903	-106	667.35	149846	-162	665.08	150358	350	663.31	150759	751
11/-9/2	666.99	149927	667.47	149819	-108	667.73	149761	-166	665.51	150261	333	663.72	150666	739
AV		150058	666.86	149957	-101	667.06	149911	-147	664.83	150415	357	663.06	150817	759
QED				-23.2			-23.2							
HO				270.8			84.6							
$AV^T$			665.76	150205	147	666.79	149972	-86						
nonrel							149094	-964						
$1s2s2p^2$	$3d ^{6}D_{J}$ -	$1s2p^33d$	$^{6}D_{I'}$											
in the		. 1	5	$\pm 106$			$\pm 167$			$\pm 385$			$\pm 783$	
1/2-*	686.42	145683	685.35	145911	227	688.18	145311	-373	684.20	146156	473	682.24	146576	893
3/2-*		145690	685.32	145917	227		145317			146160	471		146580	891
5/2-*	686.39	145690	685.30	145921	232	688.15	145317		684.47		409		146578	888
7/2-*			685.41	145898	234	688.27			684.27		477		146552	888
9/2-7/2		145588	685.76	145824	236	688.63	145216		684.71		459	682.73	146471	883
ÁV		145649		145881		688.34			684.44		456	682.43		887
QED				-23.1			-23.0							
НO				93.1			209.8							
$\mathbf{A}\mathbf{V}^T$			685.15	145951	302	687.46	145463	-186						
N-REL							144467	-1182						
$1s2s2p^2$	$3d {}^{6}P_{J}$ -	$1s2p^33d$	${}^{6}D_{1'}$											
in the		. 1	5	$\pm 869$			$\pm 650$			$\pm 1705$			$\pm 590$	
3/2-*	698.06	143254	693.88	144117	863	701.21	142611	-644	689.94	144940	1686	695.23		583
5/2-*		143150	694.42	144005	855		142499			144839	1690		143728	578
7/2-*	698.95			143941	869		142434		690.71		1707		143662	590
AV		143138		144041		701.59			690.27					624
QED				-23.0	•••		-22.9							
HO				282.0			112.1							
$AV^T$			693.00	144300	1162	701.11		-515						
N-REL			000.00	111000	1102		141725	-1413						
							111120	1110						

TABLE II: Wavelengths  $\lambda$  (in Å) for the 1s<sup>2</sup>2p3p <sup>1</sup>D<sub>2</sub>-1s<sup>2</sup>2p4d <sup>1</sup>F<sub>3</sub> transitions in O V.

$\lambda obs^a$	$\lambda obs^b$	$\lambda scdf^a$	$\lambda schf^a$
$\pm 0.06$	$\pm 0.03$		
666.27	666.819	651.12	
599.85			589.09

a this work. b Elden [23].

 ${}^{6}\text{L}$  - 1s2p<sup>3</sup>3d  ${}^{6}\text{D}{}^{o}$ , L=F, D, P transitions in boron-like ions. Here theoretical transition energy is the center of gravity of the 1s2s2p<sup>2</sup>3d  ${}^{6}\text{L}_{J}$ -1s2p<sup>3</sup>3d  ${}^{6}\text{D}{}^{o}_{J}$ , transition energies (computed from calculated fine structure lines by this work) with results of theoretical analysis, and experimental transition energy is the center of gravity of the 1s2s2p<sup>2</sup>3d  ${}^{6}\text{L}_{J}$ -1s2p<sup>3</sup>3d  ${}^{6}\text{D}{}^{o}_{J}$ , transition energies (computed from observed lines) with results of experimental analysis. In Fig. 4 MCDF, SCHF and SCDF differences are constant for the  $1s2s2p^23d$  <sup>6</sup>F -  $1s2p^33d$  <sup>6</sup>D<sup>o</sup> transitions with nuclear charge Z = 8, 9 and 10. Non-relativistic differences (N-REL) are linear. MCHF differences for oxygen and fluorine are small, just 106 and 249 cm<sup>-1</sup>.

In Fig. 5 SCHF, SCDF and MCDF differences are constant for the  $1s2s2p^23d$  <sup>6</sup>D -  $1s2p^33d$  <sup>6</sup>D<sup>o</sup> transitions with nuclear charge Z = 8, 9 and 10. Non-relativistic differences are linear. MCHF differences for oxygen and fluorine are small, just 235 and 104 cm<sup>-1</sup>.

In Fig. 6 SCHF and MCDF differences are constant for the  $1s2s2p^{2}3d$  <sup>6</sup>P -  $1s2p^{3}3d$  <sup>6</sup>D<sup>o</sup> transitions with nuclear charge Z = 8, 9 and 10. SCDF and non-relativistic differences are linear. These linear or constant energy differences can be used to predict easily and with high accuracy transition energies for the  $1s2s2p^{2}3d$  <sup>6</sup>L -  $1s2p^{3}3d$ <sup>6</sup>D<sup>o</sup>, L=F, D, P transitions for boron-like ions with

TABLE III: Energies E (in cm-1) and wavelengths  $\lambda$  (in Å) for the  $1s2s2p^23d {}^{6}L_{J}$ - $1s2p^33d {}^{6}D_{JI}$ , L= F, D, P transitions in F V by this work. We list differences dE between theoretical and experimental transition energies for the transitions.

J-J'	$\lambda \exp$	Eexp	$\lambda { m mchf}$	Emchf	dEmchf	$\lambda { m schf}$	Eschf	dEschf	$\lambda \mathrm{mcdf}$	Emcdf	dEmcdf	$\lambda { m scdf}$	Escdf	dEscdf
	$\pm 0.10$													
$1s2s2p^23c$	$1^{6}F_{J}$ - 1	$1s2p^33d$	${}^{6}\mathrm{D}_{J'}$											
				$\pm 249$			$\pm 156$			$\pm 596$			$\pm 1041$	
1/2-*	571.76	174899	571.40	175009	110	572.27	174743	-156	569.83	175491	592	568.94	175765	867
3/2-*	572.01	174822	571.64	174935	113	572.52	174666	-156	570.07	175417	595	568.17	176004	1182
5/2-*	572.41	174700	572.05	174810			174544	-156	570.48	175291	591	569.59	175565	865
7/2-*	572.91	174547	572.55	174657	110	573.42	174392	-155	571.02	175125	578	570.13	175399	851
9/2-*	573.48	174374	572.58	174648	274	573.99	174219	-155	571.62	174941	567	570.75	175208	834
11/2-9/2	574.05	174201	573.15	174474	274	574.56	174046	-155	572.23	174755	554	571.37	175018	817
AV	573.16	174471	572.52	174668	196	573.67	174316	-155	571.28	175044	573	570.31	175343	871
QED				-41.1			-41.1							
HO				104.0			121.1							
$\mathbf{A}\mathbf{V}^T$			572.31	174731	260	573.41	174396	-75						
N-REL						578.11	172977	-1494						
$1s2s2p^23c$	$1 {}^{6}\mathrm{D}_{J}$ -	$1s2p^33d$	$^{6}\mathrm{D}_{J'}$											
_		-		$\pm 104$			$\pm 564$			$\pm 549$			$\pm 830$	
1/2-*	591.85	168962	591.51	169059	97	593.83	168398	-563	589.97	169500	538	588.97	169788	826
3/2-*	591.82	168970	591.48	169067	97	593.80	168407	-563	589.93	169512	541	588.94	169797	826
5/2-*	591.86	168959	591.51	169059	100	593.84	168396	-563	589.96	169503	544	588.98	169785	826
7/2-*	592.05	168905	591.69	169007	103	594.03	168342	-563	590.14	169451	547	589.18	169727	823
9/2-*	592.52	168771	592.15	168876	105	594.50	168209	-562	590.70	169291	520	589.70	169578	807
ÁV	592.12	168883	591.77	168985	102	594.10	168321	-563	590.25	169419	536	589.27	169702	819
QED				-40.8			-40.8							
HO				249.7			63.4							
$AV^T$			591.04	169194	311	594.02	168344	-539						
N-REL						598.88	166978	-1905						
$1s2s2p^23c$	$1^{6}P_{J}$ - 1	$1s2p^33d$	${}^{6}\mathrm{D}_{.I'}$											
-		-		$\pm 353$			$\pm 1861$			$\pm 1235$			$\pm 475$	
3/2-*	604.10	165536	603.27	165763	228	610.97	163674	-1861	599.75	166736	1201	605.84	165060	-475
5/2-*	604.88	165322	603.99	165566	244	611.75	163465	-1857	600.45	166542	1220	606.60	164853	-469
7/2-*	605.36	165191	604.03	165555	364	612.22	163340	-1851	600.87	166425	1234	607.08	164723	-468
ÁV	604.64	165388	603.68	165651	263	611.51	163530	-1857	600.23	166602	1215	606.37	164916	-472
QED				-40.6			-40.5							
НO				53.0			175.8							
$\mathbf{A}\mathbf{V}^T$			603.63	165663	275	611.00	163665	-1723						
N-REL			-	-	-		162190	-3197						

5 < Z < 13.

In Fig. 7, 8 and 9 are summarized details of experimental fine structures of the  $1s2s2p^23d~^6L_J$ , L=F, D, P states in O IV, F V and Ne VI. Comparisons of measured fine structures of the  $1s2s2p^23d~^6L_J$  states show reasonable tendency. Here error bars are from experiments.

MCHF, SCHF and MCDF calculated lifetimes for the  $1s2s2p^23d$  <sup>6</sup>P and  $1s2p^33d$  <sup>6</sup>D<sup>o</sup> states in N III, O IV, F V Ne VI and Na VII by this work are listed in Table V, and compared with results of measurements of Blanke et al [1] and calculations of Miecznik et al [6]. They are plotted in Fig. 10 and 11. Discrepancy between theory and experiments is around or larger than experimental errors (see Fig. 10), most probably due to additional decay modes of M2 and radiative autoionization or some missing configurations which are important for MCHF and MCDF calculations.

QED and higher-order corrections for the 1s2s2p<sup>2</sup>3d <sup>6</sup>L - 1s2p<sup>3</sup>3d <sup>6</sup>D<sup>o</sup>, L=F, D, P transitions in O IV, F V and Ne VI are up to -220-370 cm-1 (see Table I, III and IV) and can't be ignored in careful comparison with experiments. Here QED and higher-order corrections were calculated from effective nuclear charge  $Z_{eff}$  obtained from MCHF and SCHF calculations. In Fig. 11 are plots of the above corrections to weighted mean transition energies. The results show that weighted mean wavelengths for the  $1s2s2p^23d \ ^6L - 1s2p^33d \ ^6D^o$ , L=F, D, P transitions in O IV, F V and Ne VI are sensitive to QED and higher-order corrections to 0.27 Å, 0.26 Å and 0.18 Å, respectively. They are larger than estimated experimental precision of  $\pm 0.06$  Å,  $\pm 0.10$  Å and  $\pm 0.05$  Å. Transition energies are strongly related to electron correlation. We could not get exact electron correlation. QED and higher-order corrections of sextet states in boron-like systems are large enough to be seen experimentally. This

TABLE IV: Energies E (in cm-1) and wavelengths  $\lambda$  (in Å) for the  $1s2s2p^23d$   $^6L_J-1s2p^33d$   $^6D_{J_I}^o$ , L= F, D, P transitions in Ne VI by this work. We list differences dE between theoretical and experimental transition energies for the transitions.

-							-				gles for t			
J-J'	$\lambda \exp$	Eexp	$\lambda \mathrm{mchf}$	Emchf	dEmchf	$\lambda { m schf}$	Eschf	dEschf	$\lambda \mathrm{mcdf}$	Emcdf	dEmcdf	$\lambda scdf$	Escdf	dEscdf
	$\pm 0.05$													
$1s2s2p^23c$	d ${}^{6}\mathrm{F}_{J}$ - 1	$1s2p^33d$	${}^{6}\mathrm{D}_{J'}$											
				$\pm 3448$			$\pm 180$			$\pm 811$			$\pm 946$	
1/2-*	500.40	199840	492.42	203079	3239	500.79	199684	-156	498.37	200654	814	498.03	200791	951
3/2-*	500.66	199736	492.69	202967	3231	501.12	199553	-183	498.67	200533	797	498.35	200662	926
5/2-*	501.18	199529	493.12	202790	3261	501.62	199354	-175	499.18	200329	799	498.86	200457	928
7/2-*	501.84	199267	493.69	202556	3290	502.27	199096	-171	499.88	200048	781	499.54	200184	917
9/2-*	502.71	198922	494.26	202323	3401	503.03	198795	-127	500.69	199724	803	500.33	199868	946
11/2-9/2	503.45	198629	496.86	201264	2634	503.80	198491	-138	501.53	199390	760	501.17	199533	904
AV	502.23	199111	494.49	202227	3116	502.62	198959	-152	500.26	199897	786	499.91	200035	924
QED				-67.2			-67.1							
HO				94.1			-2.3							
$AV^T$			494.43	202254	3143	502.79	198890	-221						
N-REL						508.95	196483	-2628						
$1s2s2p^23c$	$d^{6}D_{J}$ - 1	$1s2p^33d$	${}^{6}D_{I'}$											
1		1	0	$\pm 2509$			$\pm 671$			$\pm 745$			$\pm 891$	
1/2-*	519.65	192437	513.56	194719	2282	521.42	191784	-653	517.81	193121	684	517.41	193270	833
3/2-*		192445					191788	-657	517.78	193132			193274	829
5/2-*		192419			2327	521.49	191758	-660	517.83	193114	695	517.48	193244	825
$7^{'}/2-*$	520.14	192256	513.57	194715	2459	521.75	191663	-593	518.10	193013	757	517.74	193147	891
9/2-*		192009					191450			192745	736	518.39	192905	896
ÁV		192243			2433	521.82	191635			192967		517.84		868
QED				-66.7			-66.6							
HO				-16.5			-85.3							
$AV^T$			513.89	194593	2350	522.24	191483	-760						
N-REL						527.59	189541	-2702						
$1s2s2p^23c$	d <sup>6</sup> P 7 - 1	ls2p <sup>3</sup> 3d	${}^{6}D_{I'}$											
<b>r</b> -	0	- <b>F</b>	5	$\pm 8011$			$\pm 1274$			$\pm 2526$			$\pm 273$	
3/2-*	537.00	186220	517.23		7118	540.69	184949	-1271	530.01	188676	2456	536.33	186452	233
5/2-*		185839					184590			188352			186109	270
7/2-*		185636					184369			188147			185894	259
AV		185963					184700			188450			186214	251
QED				-66.4			-66.2							
HO				-100.4			-219.8							
$AV^T$			520.69	192054	6091	542.26	184414	-1549						
N-REL				-0-001	0001		182608	-3354						
							202000	0001						

TABLE V: Lifetimes (in ps) of the  $1s2s2p^23d$  <sup>6</sup>P and  $1s2p^33d$  <sup>6</sup>D<sup>o</sup> states in N III, O IV, F V, Ne VI and Na VII.

Ion	1	This work	ot	hers	
	MCHF	SCHF	MCDF	$\operatorname{Expt}$	Theory
$1s2s2p^23$	d <sup>6</sup> P				
N III	45.37	40.65	47.42	$66 \pm 12^a$	$42.8 \pm 18^{b}$
O IV	15.32	15.29	16.01	$12\pm3^a$	$14.95 \pm 4^{b}$
F V	6.82	6.90	7.02	$11 \pm 4^a$	$6.689 \pm 4^{b}$
Ne VI	3.57	3.54	3.61		
Na VII	2.10	2.04	2.07		
$1s2p^33d$	${}^{6}\mathrm{D}^{o}$				
N III	275.3	286.2	255.3		
O IV	225.7	238.7	213.1		
F V	196.7	204.3	183.3		
Ne VI	170.1	178.1	153.0		
Na VII	150.8	157.4	140.0		

a Blanke [1]. b Miecznik [6].

work could provide a good test for QED and higher-order corrections if electron correlation were known.

#### V. CONCLUSIONS

We performed MCHF (with QED and higher-order corrections) and MCDF calculations to get energies, lifetimes and relevant E1 transition wavelengths and rates for the  $1s2s2p^23d$  <sup>6</sup>L -  $1s2p^33d$  <sup>6</sup>D<sup>o</sup>, L=F, D, P electricdipole transitions in five-electron O IV, F V and Ne VI. Present beam-foil study of oxygen, fluorine and neon led to observations of 42 new lines in the sextet system of O IV, F V and Ne VI. We measured wavelengths with good accuracy. Identifications are mainly obtained by comparing transition wavelengths and rates with results of MCHF and MCDF calculations. Theoretical and experimental transition energies are consistent in errors.

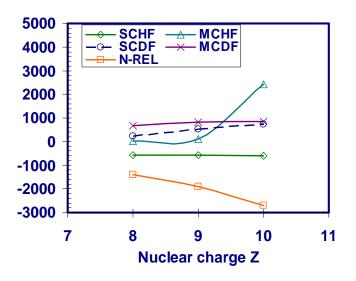


FIG. 5: Difference (in cm<sup>-1</sup>) between theoretical and experimental transition energies for the  $1s2s2p^23d$  <sup>6</sup>D -  $1s2p^33d$  <sup>6</sup>D<sup>o</sup> transitions.

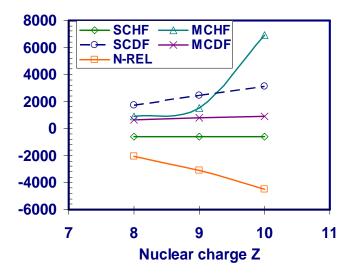


FIG. 6: Difference (in cm<sup>-1</sup>) between theoretical and experimental transition energies for the  $1s2s2p^23d$  <sup>6</sup>P -  $1s2p^33d$  <sup>6</sup>D<sup>o</sup> transitions.

- J. H. Blanke, B. Fricke, P. H. Heckmann and E. Träbert, Phys. Scr. 45, 430 (1992).
- [2] L. Lapierre and E. J. Knystautas, J. Phys. B 33, 2245 (2000).
- [3] Bin Lin, H. Gordon Berry, and Tomohiro Shibata, A. E. Livingston, Henri-Pierre Garnir, Thierry Bastin, J. Désesquelles, Igor Savukov, Phys. Rev. A 67, 062507 (2003).
- [4] H. G. Berry, T. Bastin, E. Biemont, P. D. Dumont and H. P. Garnir, Rep. Prog. Phys. 5, 12 (1975).
- [5] A. E. Kramida, T. Bastin, E. Biemont, P. D. Dumont and H. P. Garnir, J. Opt. Soc. Am. B 16 (11), 1966 (1999).
- [6] G. Miecznik, T. Brage and C. F. Fischer, Phys. Scr. 45,

436(1992).

- [7] C. F. Fischer, T. Brage and P. Jonsson, Computational Atomic Structure an MCHF Approach (Institute of Physics Publishing, Bristal and Philadelphia (1997).
- [8] K. T. Chung, X. W. Zhu and Z. W. Wang, Phys. Rev. A 29, 682 (1984).
- [9] K. G. Dyall, and I. P. Grant, computer physics communications 55, 425 (1989).
- [10] F. A. Parpia, C. F. Fischer, and I. P. Grant, Computer Physics Communications 94 (2-3), 249 (1996).
- [11] S. Fritzsche, and I. P. Grant, Computer Physics Communications 103 (2-3), 277 (1997).
- [12] K. T. Chung, X. W. Zhu and Z. W. Wang, Phys. Rev. A 47 (3) 1740 (1992).

Differences between theoretical and experimental transition energies are in reasonable range. For lifetimes of the  $1s2s2p^23d$  <sup>6</sup>P states in O IV and F V there remain large discrepancies of about 20% between results of MCHF and MCDF calculations and experiments from [1].

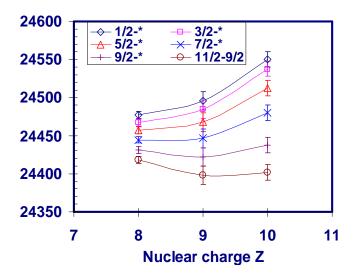


FIG. 7: Reduced experimental transition energies E/(Z-1.86) (in cm<sup>-1</sup>) for the  $1s2s2p^23d$   ${}^6F_J$ - $1s2p^33d$   ${}^6D_{J'}^o$  transitions.

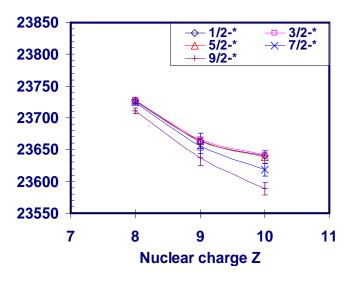


FIG. 8: Reduced experimental transition energies E/(Z-1.86) (in cm<sup>-1</sup>) for the  $1s2s2p^23d$   $^6D_J-1s2p^33d$   $^6D_{J'}$  transitions.

- [13] K. T. Chung and X. W. Zhu, Phys. Rev. A 48(3) 1944 (1993).
- [14] G. W. F. Drake and R. A. Swainson, Phys. Rev. A 41 (3) 1243 (1990),
- [15] H. G. Berry, R. L. Brooks, K. T Cheng, J. E. Hardis and W. Ray, Phys. Scr. 42, 391 (1982).
- [16] J. E. Hardis, H. G. Berry, L. G. Curtis and A. E Livingston, Phys. Scr. 30, 189 (1984).
- [17] H. P. Garnir, Y. Baudinet-Robinet, and P. D. Dumont, Nuclear Instruments and Methods in Physics Research B 31, 161 (1988).
- [18] Y. Baudinet-Robinet, and P. D. Dumont, H. P. Garnir, PhysicaliaMag. 12, 3 (1990).
- [19] R. Girardeau and E. J. Knystautas, G. Beauchemin sj B. Neveu R. Drouin J. Phys. B 4, 1743 (1971).



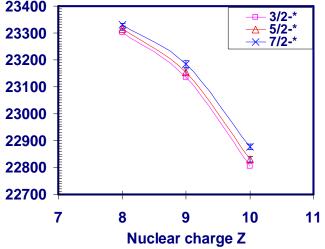


FIG. 9: Reduced experimental transition energies E/(Z-1.86) (in cm<sup>-1</sup>) for the  $1s2s2p^23d$   $^6P_J-1s2p^33d$   $^6D'_{J'}$  transitions.

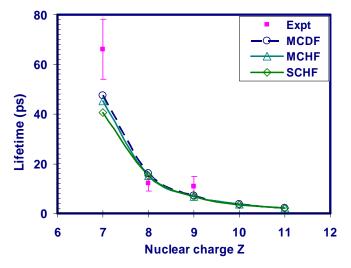


FIG. 10: Lifetimes (in ps) for the  $1s2s2p^23d$  <sup>6</sup>P<sup>e</sup> states in B I isoelectronic sequence. Experimental values are taken from Table V.

J. Désesquelles, sumitted to Phys. Rev. A , (2004). arXiv:physics/0404001.

- [21] K. Bockasten and K. B. Johansson, Ark. Fys. 38, 563 (1968).
- [22] S. G. Pettersson, Phys. Scr. 26, 296 (1982).
- [23] C. E Moore, NSRDS-NBS **3**, Section 1-10 (1965-1983).
- [24] C. E Moore, Atomic Energy Levels 1, Circ. Natl. Bur. Stand. 467 (1949).
- [25] L. Engström, Phys. Scr. 29, 113 (1985).
- [26] R. T. Brown, APJ **158**, 829 (1969).
- [27] L. A. Vainshtein and U. I. Safronova, Phys. Scr. 31, 519 (1985).

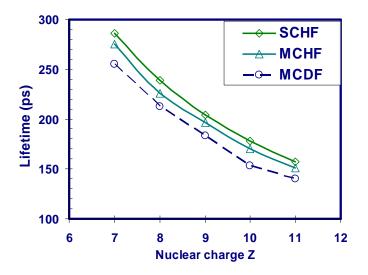


FIG. 11: Lifetimes (in ps) for the  $1\mathrm{s}2\mathrm{p}^3\mathrm{3d}$   $^6\mathrm{D}^o$  states in the boron sequence.

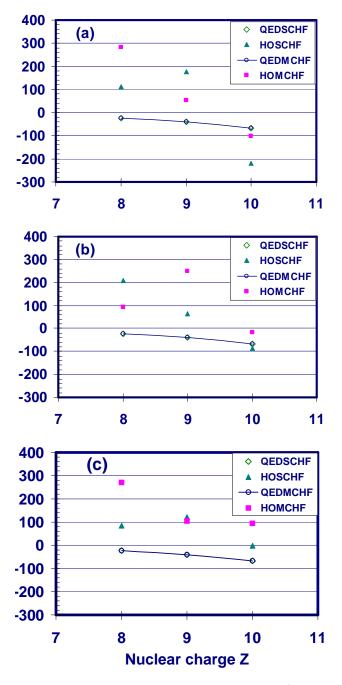


FIG. 12: QED and higher-order corrections (in cm<sup>-1</sup>) for (a) the  $1s2s2p^23d$  <sup>6</sup>F -  $1s2p^33d$  <sup>6</sup>D<sup>o</sup>, (b)  $1s2s2p^23d$  <sup>6</sup>D -  $1s2p^33d$  <sup>6</sup>D<sup>o</sup> and (c)  $1s2s2p^23d$  <sup>6</sup>P -  $1s2p^33d$  <sup>6</sup>D<sup>o</sup> transitions in B I isoelectronic sequence.