

Analysis of an algebraic model for the chromophore vibrations of CF_3CHI

C. Jung ^a, C. Mejia-Monasterio^{a*}, and H. S. Taylor^b

^a Centro de Ciencias Fisicas, UNAM
Av. Universidad, 62251 Cuernavaca, Mexico

^b Department of Chemistry
University of Southern California
Los Angeles, California 90089

October 29, 2018

Abstract

We extract the dynamics implicit in an algebraic fitted model Hamiltonian for the hydrogen chromophore's vibrational motion in the molecule CF_3CHI . The original model has 4 degrees of freedom, three positions and one representing interbond couplings. A conserved polyad allows the reduction to 3 degrees of freedom. For most quantum states we can identify the underlying motion that when quantized gives the said state. Most of the classifications, identifications and assignments are done by visual inspection of the already available wave function semiclassically transformed from the number representation to a representation on the reduced dimension toroidal configuration space corresponding to the classical action and angle variables. The concentration of the wave function density to lower dimensional subsets centered on idealized simple lower dimensional organizing structures and the behavior of the phase along such organizing centers already reveals the atomic motion. Extremely little computational work is needed.

*present address: Center for Nonlinear and Complex Systems, Universita dell' Insubria, Via Valleggio 11, 22100 Como, Italy

1 Introduction

In recent years we have developed methods to investigate algebraic models (spectroscopic Hamiltonians) for the vibrations of molecules [1, 2, 3, 4, 5]. The Hamiltonians reproduce and encode by their construction the experimental data [6, 7, 8, 9, 10, 11, 12]. In the mentioned examples the system is reducible to two degrees of freedom. Therefore it is interesting to investigate systems where after all possible reductions 3 degrees of freedom remain in order to demonstrate that our methods also work well for higher dimensional systems. In this paper we use as example of demonstration the molecule CF_3CHFI for which in Ref. [13] an algebraic model has been presented for the motion of the H atom (chromophore). This model has 4 degrees of freedom and it has one conserved polyad which can be used to reduce it to 3 degrees of freedom.

For the already known wave function (they are needed to construct the Hamiltonian) transformed from the number representation so as to be able to be plotted in the toroidal configuration space of action/angle variables [14] we show that we can visually sort most of the states into ladders of states with similar topology. Each ladder has a relatively simple spectrum. Complexity arises from their interleaving. We also can recognize underlying classical lower dimensional organizing structures by the fact that for these inherently complex functions the density (magnitude squared) is concentrated around them and the phase has simple behavior near them. The position of these structures in angle space reveals the nature of the resonance interaction causing the topology. It also allows the reconstruction, often by analytic use of the transformation back to generalized coordinates, which are near displacement coordinates, of the motion of the atoms which underlie this particular quantum state. By counting nodes in plots of the wave function density and phase advances in corresponding plots of the phase quantum excitation numbers can be obtained. In many cases, along with the polyad quantum number itself, we thereby obtain a complete set of quantum numbers for a state even though the corresponding classical motion is nonintegrable. These classification numbers can be interpreted as quasi conserved quantities for this particular state or for the ladder of states based on the same dynamic organizational element. Note there are usually several different types of organizing structures and hence ladders in the same energy region.

Why are the wave functions that are so visually complex as to be unsortable in displacement coordinate space simple enough to be sorted in our semiclassical representation ? The answer is fivefold. First, when a spectroscopic Hamiltonian is used and as energy changes frequencies can move into resonance, that is rational ratio, a constant of the motion called the polyad number comes into existence (see section 2). It can be used to reduce the dimension of the configuration space when the action angle variables are used, which come out in taking the semiclassical limit of the spectroscopic Hamiltonian. Dimension reduction is always a great simplification. Second, the resonant form of the fitted spectroscopic Hamiltonian can be justified formally by using Van Vleck or canonical perturbation theory starting with a given potential surface [13, 15, 16]

in a way that takes in only the dominant dynamics. The terms that are left out for the most part are multiple small perturbations that in turn cause multiple small distortions to the wave function. This makes them harder to recognize but not fundamentally different. An excellent example of this is seen in [9], section 3 and quite pictorially in [17] where figures 4 and 9 show the wave functions for the same states but computed from the full and the spectroscopic Hamiltonian respectively. The simplicity of the latter is enough to illustrate our point. The third reason for the relative wave function simplicity is that as the bound wave functions lie on a toroidal configuration space their parts must interfere constructively as any angle is advanced by 2π . This coherence results in simpler but not always simple wave functions. The fourth reason is in the freedom to choose a particular type of reduced dimension canonical variables. These variables are designed with guidance from the polyad and the angle dependence of the resonance to have zero velocity when the phase locking caused by the resonance sets in. The wave function in reduced configuration space will then in turn further collapse onto the environs of (in the sense of small oscillations about) even lower dimensional surfaces or lines. We defer explaining and exhibiting this point till section 5 which introduces needed notation. The fifth reason for simplicity is that, as alluded to above, the wave function is complex and can then be plotted separately in density and phase. Each part helps in visually sorting of wave function topologies and therefore dynamics and each yields the values of different quantum numbers.

As organizational elements we do not necessarily use actual classical periodic orbits. In many cases it is simpler to study the general (average) classical flow and to relate to it some idealized guiding center and to use this idealized motion as the skeletal element on which the quantum density is concentrated. We can imagine that this idealized structure contains the essence of a large number of periodic orbits performing on average a similar motion. The quantum dynamics is not able to resolve all the fine details of the classical motion, nor the infinity of long periodic orbits, nor their enormous number of bifurcations. Its limited resolution only recognizes the average of the classical dynamics over cells of the size of its resolution. Therefore we interpret the quantum state as based on the motion of the atoms which corresponds to the idealized structural element. In many cases one state of the group of similarly organized states can be interpreted as the quantum ground state on this element and the other ones are various longitudinal and transverse excitations of the basic structure, hence the ladders. In some cases only sections of a ladder are found.

Further in this paper, we see how the higher number and smaller spacing between observed states of a system with more degrees of freedom makes the whole investigation more complicated and in particular how the higher density causes more mixing of structures. This increase of structural mixing might be interpreted as one way in which effects of classical chaos enter the quantum behavior and results in a group of states being unassignable even in the **semiclassical angle representation** that brought simplicity in appearance to the density and phases of the assignable states.

In section 2 we discuss the spectroscopic Hamiltonian, section 3 presents the semiclassical

representation of the wave functions on the toroidal configuration space and section 4 contains the dimensional reduction. Section 5 explains the basic ideas how to extract the assignment of a wave function from its plot on the reduced configuration torus. Section 6 explains how from information about the dynamics in the reduced system we go back to reconstruct information about the original system. Section 7 contains the classification of states and section 8 gives final remarks.

2 The model

For the description of the chromophore dynamics of the molecule CF_3CHFI we use the model set up in [13]. It is based on 4 degrees of freedom as required by the nature of the observed overtone spectroscopy. Roughly they describe the three degrees of freedom of the H atom. The index s stands for the stretch, the index a labels the bend in the $\text{HCCF}_{(4)}$ plane and the index b labels the bend perpendicular to this plane, the index f stands for the transpositioned C-F stretch. For the exact atomic motion belonging to these 4 degrees of freedom see Fig.2 in [13]. The algebraic Hamiltonian fitted to experiment and to calculations on a fitted potential surface has a natural decomposition

$$H_q = H_0 + W \quad (1)$$

into a diagonal part

$$H_0 = \sum_j \omega_j a_j^\dagger a_j + \sum_{j \leq m} x_{j,m} a_j^\dagger a_j a_m^\dagger a_m \quad (2)$$

(here the indices j, m run over the 4 degrees of freedom a, b, f, s) and an interaction part

$$W = \sum_{j,m} k_{s,j,m} [a_s a_j^\dagger a_m^\dagger + a_s^\dagger a_j a_m] / (2\sqrt{2}) + \quad (3)$$

$$\gamma [a_a a_a a_b^\dagger a_b^\dagger + a_a^\dagger a_a^\dagger a_b a_b] / 2 + \quad (4)$$

$$\delta [a_a a_a a_f^\dagger a_f^\dagger + a_a^\dagger a_a^\dagger a_f a_f] / 2 + \quad (5)$$

$$\epsilon [a_b a_b a_f^\dagger a_f^\dagger + a_b^\dagger a_b^\dagger a_f a_f] / 2 \quad (6)$$

where a_j and a_j^\dagger are the usual harmonic destruction and creation operators of degree of freedom j. In Eq.3 the indices j and m run over the 3 degrees of freedom a, b, f. For the coefficients we use the ones given in column 6 in Table I in [13] where we see that roughly $\omega_s \approx 2\omega_a \approx 2\omega_b \approx 2\omega_f$ giving rise to the Fermi resonances anticipated by the terms of Eq.3 and the Darling-Dennison resonances anticipated by the terms of Eqs.4-6. Eq.2 has first a “harmonic oscillator” term and a second “anharmonic” Dunham term.

The implied unperturbed basis of the space upon which H_q operates is the number basis

$$|\vec{n}\rangle = |n_s, n_f, n_a, n_b\rangle = |n_s\rangle |n_f\rangle |n_a\rangle |n_b\rangle \quad (7)$$

n_j are the quantum numbers or degree of excitation of the harmonic mode j and are eigenvalues of the number operator $\hat{n}_j = a_j^\dagger a_j$. $|n_j\rangle$ is its pure oscillator mode eigenfunction. H_0 is diagonal on this basis. The unperturbed (first term of H_0) energy of a basis function $|\vec{n}\rangle$ is $E_{\vec{n}}^0 = \sum_j n_j \omega_j$. When frequencies are near resonant as $\omega_s \approx 2\omega_a \approx 2\omega_b \approx 2\omega_f$ a polyad naturally arises with many consequences. First we can write $E_{\vec{n}}^0 = 2P\omega_b$ with the polyad P defined as

$$P = n_s + (n_f + n_a + n_b)/2 \quad (8)$$

with the corresponding operator given as \hat{P} by replacing $n_j \rightarrow \hat{n}_j$ in Eq.8. Clearly all basis functions with n_j giving the same value of P are degenerate. If basis functions are sorted by polyad, the Hamiltonian matrix which can be evaluated algebraically, is expected by perturbation theory (degenerate basis functions interact most strongly) to be nearly block diagonal suggesting that P is a near constant of motion. In fact, it is totally block diagonal as P is here an exact constant of the motion since \hat{P} commutes with H_q by construction [13], albeit not with the true Hamiltonian to which H_q is, as said, to a high order of perturbation an approximation. When each block is diagonalized, each eigenfunction

$$|\Psi_j^P\rangle = \sum_{\vec{n} \in P} c_{\vec{n}}^j |\vec{n}\rangle \quad (9)$$

in block P has a good conserved quantum number P which roughly measures via the equation for $E_{\vec{n}}^0$ the degree of excitation of the state in units of the lowest frequency. One can now study each polyad separately (second consequence of P). Here we will concentrate on the one 161 state polyad $P = 5$ which is the most complex one in the range of measured energy.

3 Semiclassical representation

Having the $\{c_{\vec{n}}^j\}$ now allows us to immediately obtain, without any extra work, semiclassical eigenfunctions in action/angle variables (good to the lowest two orders in \hbar). We do this because as we will see such eigenfunctions can be viewed due to the existence of the polyad as effectively having one less dimension. Hence the problem must now be transformed from the number representation to a semiclassical action/angle representation. The drop in dimension is characteristic of classical mechanics where a constant of the motion, here the classical analogue of P , can by canonical transformation allow one to reduce the dimension of the phase space. Here the reduction is from a four degree of freedom system with action/angle coordinates $\vec{I}, \vec{\phi}$ to a reduced system with specific value of P and three degrees of freedom with action/angle coordinates $\vec{J}, \vec{\psi}$. This of course will accomplish the first promised simplification, that is dimension reduction.

To make a transition to the corresponding classical Hamiltonian we bring the operators in H_q first into symmetrical order, and then apply the semiclassical substitution rules

$$a_j \rightarrow I_j^{1/2} \exp(-i\phi_j), a_j^\dagger \rightarrow I_j^{1/2} \exp(i\phi_j) \quad (10)$$

where I_j and ϕ_j are the classical action and angle variables. The resulting classical Hamiltonian is using Eqs.2-6

$$H_0 = \sum_j (I_j - 1/2)\omega_j + \sum_{j \leq m} x_{j,m} (I_j - 1/2)(I_m - 1/2) \quad (11)$$

$$W = \sum_{j,m} k_{s,j,m} I_s^{1/2} I_j^{1/2} I_m^{1/2} \cos(\phi_s - \phi_j - \phi_m)/\sqrt{2} + \quad (12)$$

$$\gamma I_a I_b \cos(2\phi_a - 2\phi_b) + \quad (13)$$

$$\delta I_a I_f \cos(2\phi_a - 2\phi_f) + \quad (14)$$

$$\epsilon I_b I_f \cos(2\phi_b - 2\phi_f) \quad (15)$$

It has the conserved quantity

$$K = I_s + [I_a + I_b + I_f]/2 \quad (16)$$

Because of the symmetric ordering required for the transition to classical dynamics the zero point between the eigenvalues of P and the corresponding value of K is shifted by $5/4$.

The reader, as an aside, might wish to contemplate how easily this transition was taken. For the more familiar $H = T + V$ Hamiltonian form one must solve the Hamilton-Jacobi equation to get such variables; indeed a difficult process even if the system is completely integrable. The simplicity is due to the fact that, as said, this should be rigorously done starting with a potential surface and using perturbation theory. A price is paid for circumventing perturbation theory and using a fitted spectroscopic Hamiltonian. This price is that the relation of the a_j^\dagger and a_j to the generalized momentum and position variables p_j and q_j is rigorously unknown. We will return to this issue later when going back from reduced space to displacement coordinates; our so called lift process.

If one now quantizes any single harmonic oscillator term in Eqs.11-15 using Schroedinger correspondence $I_j \rightarrow -i\partial/\partial\phi_j$, $\phi_j \rightarrow \phi_j$ it is clear that, since the angles define a now toroidal configuration space,

$$|n_j\rangle \rightarrow \exp(in_j\phi_j), |\vec{n}\rangle \rightarrow \exp(i\vec{n} \cdot \vec{\phi}) \quad (17)$$

with n_j corresponding to $I_j - 1/2$. From Eq.9 we get

$$\Psi_j^P \rightarrow \Psi_j^P(\vec{\phi}) = \sum_{\vec{n} \in P} c_{\vec{n}}^j \exp(i\vec{n} \cdot \vec{\phi}) \quad (18)$$

That is, the semiclassical wave functions are already known and given by Eq.18.

4 Dimension reduction

Dimension reduction can now be carried out by noting that, using the polyad of Eq.8 to eliminate the fast degree of freedom s , the j -th eigenstate can be written

$$\Psi_j^P(\vec{\phi}) = \exp(iP\phi_s) \sum_{n_a, n_b, n_f} c_{P, n_a, n_b, n_f}^j \prod_{k=a, b, f} \exp(in_k(\phi_k - \phi_s/2)) \quad (19)$$

$$= \exp(iP\phi_s) \sum_{n_a, n_b, n_f} c_{P, n_a, n_b, n_f}^j \prod_{k=a, b, f} \exp(in_k\psi_k) \quad (20)$$

$$= \exp(iP\phi_s) \chi_j^P(\psi_a, \psi_b, \psi_f) \quad (21)$$

This shows that the eigenfunctions in a given polyad P have a common phase factor dependence on ϕ_s and really only depend on χ_j^P which is a function of the three angles

$$\psi_j = \phi_j - \phi_s/2 \quad (22)$$

for $j = a, b, f$. These three angles make up a three dimensional toroidal configuration space T^3 upon which χ_k^P is situated. In fact χ_k^P is just the Fourier decomposition of the reduced dimension wave function on the configuration torus. More rigorously the wave function χ_j^P defined by Eqs.19- 21 actually is the semiclassical wave function after the classical constant of motion K is used to reduce dimension by a canonical transformation. Using the angle transformation of Eq.22 suggested above by the existence of P plus the trivial transformation

$$\theta = \phi_s \quad (23)$$

the canonical transformation permits that the new actions are K , given by Eq.16 and

$$J_j = I_j \quad (24)$$

again for $j = a, b, f$. θ is the cyclic angle. Starting with equations 11 to 15 and using equations 16, 22-24 a new Hamiltonian in the six canonical variables $\vec{J}, \vec{\psi}$ albeit parametric in P or K can now be written so directly that to save space we omit it. The torus T^3 is the configuration space. Using the Schroedinger quantization for the new variables is only semiclassical, i.e. is correct in the two lowest orders in \hbar . Its use gives the semiclassical expression

$$\chi_j^P(\psi_a, \psi_b, \psi_f) = \sum_{n_a, n_b, n_f} c_{P, n_f, n_a, n_b}^j \exp(i(n_a\psi_a + n_b\psi_b + n_f\psi_f)) \quad (25)$$

for the eigenfunctions on the reduced configuration space.

In the new coordinates the basis function with polyad number P and three indices n_a, n_b, n_f corresponds to the product of three plane waves or rotors as

$$\prod_{k=a, b, f} \exp(in_k\psi_k) \quad (26)$$

Each single plane wave factor loops the T^3 in the positive direction. The rotor is that into which the single mode harmonic oscillator has been transformed. Since Eq. 25 is a manifestly complex function it can be written as

$$\chi_j^P(\vec{\psi}) = |\chi_j^P(\vec{\psi})| e^{i\Phi_j^P(\vec{\psi})} \quad (27)$$

where the phase function $\Phi_j^P(\vec{\psi})$ is given as

$$\Phi_j^P = \arctan(\text{Im}\chi_j^P / \text{Re}\chi_j^P) \quad (28)$$

For the basis function of Eq.26 it is well to note for future reference that the density is constant and the phase is

$$\Phi_{\vec{n}} = n_f\psi_f + n_a\psi_a + n_b\psi_b \quad (29)$$

Symmetry properties of the system in the toroidal configuration space will be used in the following. The Hamiltonian is invariant under a simultaneous shift of all angles ψ_j by π . Therefore the reduced configuration torus T^3 covers the original configuration space twice and all structures show up in double, even though they really exist only once. In addition the system is invariant under a shift of any angle ψ_j by 2π and it is invariant under a reflection where all angles go over into their negatives.

5 Methods to evaluate wave function plots

It is seen that the simple basis functions have constant density and any eigenstate dominated by a single basis function has a density without sharp localization. Resonances as for example $2\omega_a \approx \omega_s$ will be seen to cause localization about a line $\psi_a = \text{constant}$. This follows as $\psi_a = \phi_a - \phi_s/2 = \text{constant}$ when differentiated with respect to time gives the frequency relation. Hence it is seen that resonances are associated with localization and the fact that $d\psi_j/dt = 0$. It can be claimed that by using angle coordinates that slow to zero velocity at resonance we here assure that the wave function will “collapse” onto and about a lower dimensional subspace called the organization center. This in reverse gives a way to recognize the influence of resonances, namely localization of the wave function on the configuration torus. Each linearly independent locking of angles therefore reduces by 1 the dimension of the subset of configuration space around which the wave function is concentrated.

The fact that the wave function is on T^3 , a three dimensional torus, presents graphical and visual challenges when attempting to sort wave functions by inspection. To meet these challenges we employ the fact that T^3 is 1:1 with a cube with sides of angle range 2π and identified opposite boundary points. That is a point on one surface of the cube is the same as a point on the direct opposite side of the cube. The density and phase are plotted in such cubes. The density plots now over the interior of the cube are organized over the whole cube or about interior planes or

lines or points if zero, one, two or three independent resonant couplings respectively are active. Over (or “along” in the case of a line) the organizing structure a smooth density with no sharp localization should appear.

Nodal structures will be visible and countable in directions perpendicular to the organization element and clearly will be associated with a localized direction. The count of such transversal nodes supplies for each direction of localization a transverse quantum number t , that replaces an original mode quantum number n which has been destroyed by the resonant interaction. The wave function in all the localized directions can be considered as qualitatively similar (a continuous deformation) of an oscillator state of the corresponding dimension. By the superposition of the running wave basis functions with appropriate weights and signs locally around the organization center the nodal pattern of an oscillator is reproduced. The transverse quantum numbers t_k are the corresponding oscillator excitation numbers.

The phase functions Φ according to Eq.28 are smooth and close to a plane wave in the neighborhood of the organization center. They tend to have jumps by π and singularities away from the center. Therefore phase advances along fundamental cycles (loops on the torus or lines that connect opposite boundary points on the cube) of the organization center are well defined and are necessarily integer multiples of 2π . They provide longitudinal quantum numbers l_k which also replace the interacting mode quantum numbers.

Some states present what at first look appears to be a familiar but unexpected phase pattern in that the phase picture is too simple. Cases will appear when the density is localized but the phase picture has the globally striped flag appearance of the nearly noninteracting mode case. The strangeness disappears if ideas from nonlinear dynamics are employed. Nonlinear dynamics tells us that at low P most of the motion takes place on what is called the primary zone of phase space. And the now interacting states are quantization of tori in this region. This zone has no central organizing structure other than the whole configuration space itself. It does contain quasiperiodic orbits corresponding to the uncoupled modes.

As P changes coupling of a subset or even all modes can occur by at least two mechanisms. First is one where the existing periodic orbits bifurcate and create new secondary zones based on newly created organizing structures (periodic orbits, 2 tori, 3 tori e.t.c.). Also new secondary zones may be created seemingly spontaneously due to what are called saddle-center bifurcations. In these secondary cases the motions will have changed and states based on tori or near tori (think about the resolution of \hbar) will have density and phase diagrams as described above with (P, t_k, l_k) quantum numbers.

The second mechanism of coupling which will manifest itself in density localization is by continuous deformation; a process visualized by mentally drawing the primary configuration on rubber sheets and stretching and pulling the sheets in various directions till the localized form is achieved. Under such continuous deformation the phase function Φ of the continuous, single-valued complex wave function $\Psi(\vec{\psi})$ always must change by an integer multiple of 2π as its argument $\vec{\psi}$ goes around any closed loop γ in configuration space. In our case prior to defor-

mation $\Phi = \vec{n} \cdot \vec{\psi}$ and that integer is n_j if the loop is in ψ_j (this loop will be called γ_j) i.e. as $\psi_j \rightarrow \psi_j + 2\pi$, $\Phi \rightarrow \Phi + n_j 2\pi$. More generally for any Φ this can be stated as the loop integral relation

$$m_j(\lambda) = \frac{1}{2\pi} \int_{\gamma_j} d\Phi(\vec{\psi}; \lambda) \quad (30)$$

where m_j is an integer and λ is the deformation parameter. Now under a continuous deformation it is clear that m_j or in our case n_j must remain constant as a continuous integer valued function. In our case this n_j can be read off from the phase diagram as equal to the number of revolutions of the phase along the loop γ_j achieved as $\psi_j \rightarrow \psi_j + 2\pi$. For the noninteracting modes the afore mentioned quantum number l is just the n .

From the point of view of basis state mixing even though the phase is behaving as if a single basis function is totally dominant, significant state mixing can occur. This can and will occur in proportion to the amount of localization of the density. Weak localization tends to occur when one basis function is dominant, the one with the same \vec{n} .

The \vec{n} assignment holds till a small change in λ causes an abrupt change in Φ , that is when singularities occur. At this point continuous deformation will stop. Now since the wave function must be continuous, singularities in phase can only occur where the density and hence the wave function is zero. For us this occurs at the nodes and perhaps the outer edges of the localized oscillator. In short when nodes occur one can no longer use this simple full set of \vec{n} quantum numbers. One can still count phase revolutions along loops inside an organized region (parallel to the organizing center) to get the l quantum numbers. Great care should be exercised in deciding if for a localized density the phase is a continuation of a plane wave or not. To do this $\Phi(\vec{\psi})$ must be a smooth function in the neighborhood of the loop along which one is counting the phase revolutions.

6 Ladders and motions in displacement coordinates

Once the wave functions in their semiclassical reduced dimension representation are diagrammatically presented and quantum numbers assigned as described in the previous section, as will be seen in the next section, most often states can be visually sorted and ordered into ladders of states with a given topology. Each ladder tends to lie in the Husimi sense in one of the phase space resonance zones discussed previously. The simplicity of sorting is due to the fact that as said an idealized classical organizing element underlies each ladder. This structure can easily be written as a configuration space relation between the $\vec{\psi}$ variables. The structure will allow us to immediately determine what type of resonance interaction is creating this structure. An approximate procedure that transforms the variables $\vec{\psi}$ back to displacement space reveals the atomic motion (modes of motion) whose quantization yields the ladders of states. This process we call “lifting” and refer to it as the “lift”. We now describe the lift in a way that

starts with the least approximate and most difficult to implement algorithm and proceeds to simpler to implement ones that still retain the qualitative spirit of the motions.

To determine the key interactions we only illustrate the procedure with a simple example. Assume that the organization structure is a line (or fiber) along $\psi_a = 0$. Since $\psi_a = \phi_a - \phi_s/2$ then $\dot{\phi}_a - \dot{\phi}_s/2 \approx \omega_a - \omega_s/2 \approx 0$ and the $2\omega_a = \omega_s$ phase locking relation speaks to us of a 2:1 Fermi resonance between the bending mode a and the stretch mode s. Other cases are similarly treated.

Now for interpretation of the motion a trajectory in the $(\vec{J}, \vec{\psi})$ phase space need be found which when projected into configuration space should represent the organizing element. In reverse the knowledge of the organizing element is helpful in finding an appropriate trajectory. To start this search estimates of the actions will be useful. For uncoupled modes the assigned n_j quantum numbers using $I_j = n_j + 1/2$ suffices. To obtain estimates of the initial actions the quantum mechanical average of the J_j can be used and trivially computed from the known wave functions as

$$\langle J_j \rangle = \langle \Psi | -i \frac{\partial}{\partial \psi_j} | \Psi \rangle = \sum |c_{\vec{n}}|^2 n_j \quad (31)$$

The ladder state that is most localized should be used for this and to check an estimate the variance can be used. With this we now have initial conditions ($\langle J_j \rangle$ and a value of ψ_j on the organizing structure) with which to use Hamilton's equations to get $\psi_j(t)$, $J_j(t)$. Then first we reconstruct the cyclic angle θ by integrating

$$\theta(t) = \theta(0) + \int_0^t ds \frac{\partial H}{\partial K}(\psi_j(s), J_j(s)) \quad (32)$$

Next we undo the canonical transformation to get the corresponding $\phi_j(t)$ and $I_j(t)$. Then we assume some idealized harmonic model for the elementary degrees of freedom and form the displacement $q_j(t)$ and its conjugate momentum $p_j(t)$ as

$$q_j(t) = \sqrt{2I_j(t)} \cos(\phi_j(t)), p_j(t) = \sqrt{2I_j(t)} \sin(\phi_j(t)) \quad (33)$$

The functions $q_j(t)$ will be interpreted as representatives of the atomic motion.

Diagrams in which the q_j are taken as coordinates with t as parameter give the more conventional picture of the atomic motions. In the simplified methods the average values of I_j which giving the scale of the q_j motion will replace $I(t)$ in Eq.33. These methods are simple because again Eq.33 is used but the time dependence and therefore the computation is suppressed and the relations gotten between the q_j from the organizing structure equation that relates ϕ_j along with the use of Eqs.23, 24.

In preparation for section 7 let us discuss a few very simple cases. First there is the possibility that the density is distributed rather homogeneously over the whole T^3 and the phase function comes close to a global plane wave with 3 component wave vector (n_a, n_b, n_f) . This means no

locking at all, all modes run freely with their individual frequency and the excitation numbers of the various modes are n_j read off from the wave vector for $j = a, b, f$ (i.e. count the revolutions as one traverses the phase diagram in the j 'th direction) and $n_s = P - [n_a + n_b + n_f]/2$. If the density is concentrated in a plane, e.g. the plane $\psi_a = \text{constant}$ then the angle ψ_a does not move in the long run. It only may oscillate around the value of the constant. From the canonical transformation of Eq.22 we see that this means $\phi_a - \phi_s/2 = \text{constant}$ for the angles of the original degrees of freedom. Therefore we have frequency and phase locking between the modes a and s. The other modes b and f run freely and their excitation is according to the wave vector of the phase function in the plane of high density. Analogous considerations hold for other planes of concentration of the density. If the density is concentrated along a line, e.g. the line $\psi_a = \text{constant}$ and $\psi_b = \text{constant}$ (this is a fiber running in f direction) then we see from Eq.22 that $\phi_a - \phi_s/2$ and $\phi_b - \phi_s/2$ are kept close to constant values and this means locking between a and s and simultaneously locking between b and s. Of course, then also a and b are locked relatively to each other. The mode f runs freely in this case and its excitation number follows from the wave number of the phase function along the fiber of high density. Analogous considerations will be applied for a concentration of the density along other 1 dimensional lines in reduced configuration space.

7 The motion behind individual quantum states

For polyad 5 with 161 states, the given transformations and equations lead to a three dimensional toroidal configuration space which here is a cube with coordinates ψ_a, ψ_b and ψ_f . Three dimensional (perspective) plots of the semiclassical state functions look too often like large globes of ink and were not informative. Here we will resort to cuts of the cube (e.g. cut $\psi_a = \psi_b$) and plot density and phase in such cuts.

The question is now where to cut. Clearly a knowledge of the classical flow was most helpful here. An analysis as follows is also useful. The cuts should contain organizing elements about which the density is localized. The phase should be simple over the regions of the plane having high density. Note the idea of an organizing structure is that one has found the configuration part of the quasiregular resonant zone of the coupled modes. The phase simplicity can be used as a tool for finding organizing structures if they exist as simple phase patterns are immediately apparent to the eye. Here we have used both trial and error as well as dynamics guidance to find the cuts.

Dynamics guidance means for example that in CF_3CHFI a resonance with a rather close frequency is $\omega_f \approx \omega_b$ and its associated $k_{b,f}$ in the Hamiltonian is largest. This suggests that modes b and f should be coupled in the plane $\psi_f = \psi_b + \text{constant}$ which assures $\omega_f^{\text{eff}} = \omega_b^{\text{eff}}$. Note the constant will vary as explained below in a dynamically meaningful way, i.e. it will be used for state classification on a ladder of states and allow the ladder to be subdivided into

similar sub ladders.

The Fermi choice $\omega_s = 2\omega_a$ along with $\omega_s = 2\omega_b$ would then give by similar reasoning the organizing line $\psi_a = c_1$, $\psi_b = c_2$. For some states several organizing structures could be used and the same dynamics revealed. Our experience is to choose those corresponding resonances which seem more important in H and which give longer ladders of states.

7.1 Scheme for a large number of states throughout the polyad

Starting at the bottom of the polyad we find 64 states that definitely lie in the Darling-Dennison $\omega_f = \omega_b$ resonance class in that they have densities localized about planes all denotable as $\psi_f = \psi_b + \text{constant}$. They also have simple phase plots in these planes. At the lower end a few of them could also be organized by the $\omega_s = 2\omega_f$, $\omega_s = 2\omega_b$ Fermi resonances, i.e. about a line in the “a” direction; but they occur when the stretch excitation is zero and this classification is not very physical.

Some of the lowest states could also be assigned for all modes by quantum numbers n_j and correspond to continuous deformations of basis functions. Although these n_j are useful in the lift for obtaining actions these assignment misses the phase and frequency locking and the localization of the density. In addition we looked very carefully for primary tori in the classical phase space at the corresponding energy and did not find any. Therefore EBK quantization cannot be applied. Hence classical dynamics shows that the assignment by n_j for $j = a, b, f$ is unphysical.

In what follows we shall first discuss motion in the planes $\psi_f = \psi_b + \text{const}$. This leads us to conclude that modes “a” and “s” are uncoupled and that the Darling-Dennison resonance couples “f” and “b” such that mode “b”, a true mode of the Hydrogen atom motion, is driven by the generic source mode f which represents the effect on the Hydrogens motion of the motion of the rest of the molecule. At this point in our analysis the quantum numbers n_s , n_a and l_{f+b} will first be assigned to each state as explained by the examples below. l_{f+b} represents the number of quanta in the DD coupling. Clearly one more quantum number is needed for a full assignment and this would be the transverse one representing the degree of excitation for the localized motion transverse to the plane $\psi_f = \psi_b + \text{const}$. In most prior papers in this series this quantum number, t , could be counted as the number of nodes perpendicular to the organizing structure. In our analysis of the CDBrClF [18] spectra we were unable to consistently see these nodes clearly but could assign t as a numerical excitation index based on the distance of density maxima from the $\psi_f = \psi_b + \text{const}$ organizing plane. Here the situation was not as opaque as nodes could be seen. What at first was confusing was that they appeared very often to be organized about one of two parallel planes and at higher energy about third and fourth planes. At low energy this observation and the fact that pairs of states with identical (n_s, n_a, l_{f+b}, t) assignments appeared, led to the discovery of a dynamic nearly symmetric double well or double “valley”. Two organizing planes at $\psi_f = \psi_b$ and $\psi_f = \psi_b + \pi$, each run along and

bisected the transverse width of one of the valleys. The $\psi_a = \psi_b$ was slightly deeper making the $\psi_f \rightarrow \psi_f + \pi$ invariance be only approximate.

For some of the lower states, the energy in the “mode f - mode b” lock is low enough that these states are primarily localized in the $\psi_f = \psi_b$ or the $\psi_f = \psi_b + \pi$ well. As energy increases the states are roughly speaking “above the barrier” of the “double well” with density on both sides and they fall into near symmetric (+) and antisymmetric (−) pairs (with the same n_s, n_a, l_{a+b}, t) reflecting the approximate invariance $\psi_b \rightarrow \psi_b + \pi$. Each member of these pairs has a slight density preference for one of the wells. The ladders with an even l_a start with a + state and ladders with an odd l_a start with a − state. The lowest state in any ladder of constant l_a always has most of its density near the plane $\psi_f = \psi_b$.

Clearly it can be said that roughly two ladders exist. Each represents states in b-f lock but with motions that are π out of phase with each other. In Table I this classification (\pm) label appears. It is necessary for classification as the other four quantum numbers label only pairs of states. It is also necessary to overcome the confusion that arose in trying to count the transverse modes. This count now makes sense once the organizing plane is specified and it is noted that within a pair the t value in column 6 is common. For higher states it is sometimes becomes difficult to count t . The reason for this can be traced to the fact that a slice transverse to the organizing plane should ideally reveal wave functions that represent oscillators. The density would then be the highest in the two planes running parallel and on opposite sides of the organizing plane. Now consider that for higher states the density is localized about both planes (albeit with a preference for one plane). As excitation increases then the outer lobes of the transverse oscillator will move toward the planes in between (recall all features appear by symmetry in doubles) the two original planes i.e. the planes $\psi_f = \psi_b \pm \pi/2$ on which the highest density will now accumulate. Hence it now make sense to count transverse nodes between these now bigger intensities. We label these as t' . Sometimes both t and t' assignments are possible. Figure 2c and 2d show the t' assignment. To see it a $\psi_f = \psi_a + \pi$ plane that cuts the $\psi_f = \psi_b + \pi/8$ plane is chosen.

As always the transverse quantum number indicates to which extent the coupled motion goes out of exact phase lock. It is a measure of the width of the phase distribution.

A feature that further complicates and hides the true interpretation of the states is mixing due to the accidental degeneracies of two or three states. The mixed final eigenstates that result are spotted by noting their near degenerate energies and their lack of almost all of the above discussed features. Trial and error demixing using various weights yields states with the above features. The notation s/s' or $s/s''/s''$ indicates in Table I that this particular state is a demixing of $s + s'$ etc.

The main method used for assignment, at least initially, is simply to inspect various 2D cuts of wave functions that hopefully exhibit recognizable localizations, nodes and plane wave structures. This “informed” inspection and slicing of the configuration cube is aided by first inspecting the lower levels on the ladders which exhibit simpler behavior. Further insight is gained

by running many long classical trajectories that show here that the motion, that is the flow of the trajectories, is mainly parallel to the $\psi_f = \psi_b$ plane and in addition is mainly in the direction of the space diagonal i.e. guided by the condition $\psi_f = \psi_b = \psi_a$. This is not totally unexpected as $\omega_a \approx \omega_b \approx \omega_f$. This effect is reflected in the observation that in the organizing planes $\psi_f = \psi_b$ and $\psi_f = \psi_b + \pi$ the wave function tend to have fibers of density running along the diagonal. In fact a diagonal classification could have served many states as the organizing structure and assignment might have been made relative to it. We chose the parallel planes as the organizing structures as breaks in this diagonal fibration often made assignment less than clear.

The “double well” observation was first made by constructing an “accessibility diagram”. This is a plot of regions of configuration space, i.e. the values of ψ_a , ψ_b and ψ_f that satisfy $E = H(J_a, J_b, J_f, \psi_a, \psi_b, \psi_f; P)$, at each E , for given P and any compatible actions. Around 11100 cm^{-1} (well below the lowest quantum state of Polyad 5 and near to the classical lower end of Polyad 5) it was noted that only two slabs of configuration space were accessible; these are our wells. At the energy of the lowest quantum state all configuration space is accessible but the wells act as two attractive wells that cause quantum localization above them.

To illustrate our ideas let us consider two states, state $s = 7$ and $s = 43$ at the bottom and the middle of the ladder respectively. Both states are organized about $\psi_f = \psi_b$ giving a DD $\omega_f = \omega_b$ expectation. State 7 is a low state with its density running up the valley in the middle of the well as seen in Figures 1c and 1a. Recall again that due to the symmetry property discussed at the end of the section 4 all features come in double. Figure 1a looks down on the organizing plane and figure 1c looks sideways. In Figure 2 the highly excited case discussed above is exhibited. The reader here can without seeing it be assured that the highest density is in the plane $\psi_f = \psi_b + \pi/8$. Figures 2a and 2b look down on this plane of high density and figures 2c and 2d show a view from the side that shows transverse excitation.

With this we proceed to extract the quantum numbers n_s , n_a and l_{b+f} for the two example cases of states 7 and 43. Figures 1 and 2 show that if one stays on the high density plane and heads say in the a direction the torus is looped during a 2π change of ψ_a . This means that the ψ_a motion is free and that on the phase plot following any path with $\psi_a \rightarrow \psi_a + 2\pi$ the free $\exp(in_a\psi_a)$ factor in the wave function should go to $\exp(in_a(\psi_a + 2\pi))$. In Fig.1b or Fig.2b respectively, as $\psi_a \rightarrow \psi_a + 2\pi$ and if we follow a line in the “a” direction one sees a phase advance of 4π and 2π respectively. We conclude that $n_a = 2$ for state 7 (Fig.1b) and $n_a = 1$ for state 43 (Fig.2b). Sometimes here n_a will be usefully called l_a to emphasize that it is a longitudinal quantum number obtained by following the path of highest density around the “a” loop.

The phase change accompanying a loop of the b direction in figures 1b and 2b by the nature of the cut causes a looping on the $\psi_f = \psi_b + \text{constant}$ plane in the complete configuration space. This looping advances both ψ_f and ψ_b by 2π and on this plane the wave function must change as $\sum c \exp(i\vec{n} \cdot \vec{\psi}) \rightarrow \sum c \exp(i(\vec{n}\vec{\psi} + 2\pi(n_f + n_b)))$ The choice of the $\psi_f = \psi_b + \text{constant}$

plane required that we see a simple plane wave factor $\exp(i(n_f\psi_f + n_b\psi_b))$ which means that all the important basis states with large mixing coefficients must have this factor. Hence the wave function phase must advance as we sweep ψ_b in this organizing plane by $2\pi(n_f + n_b)$. We denote this by l_{b+f} , l for longitudinal, i.e. motion along the organizing center as opposed to transverse to it. This longitudinal quantum number clearly tells us the total number of quanta in the Darling Dennison lock.

For state 7 in figure 1b $l_{b+f} = 8$ and for state 43 in figure 2b $l_{b+f} = 7$. Using the polyad expression for the stretch mode we get $n_s = P - (n_a + l_{b+f})/2 = 0$ for state 7 and $n_s = 1$ for state 43. Now a partial (three out of four needed quantum numbers) assignment can be made as $(P, l_a = n_a, n_s)$ or equivalently $(l_{b+f}, l_a = n_a, n_s)$. State 7 is now $(5, 2, 0)$ or $(8, 2, 0)$ respectively and state 43 is $(5, 1, 1)$ or $(7, 1, 1)$ respectively as recorded in table I. In principle n_f and n_b no longer exist as good quantum numbers except when as explained these numbers represent conserved integer loop integrals as in the continuous deformation case for state 7 where both phase diagrams (Figs 1b and 1d) look as they represent 2D plane waves. Figure 1d then tells us that $n_b = 8$ and $n_f = 0$. This is useful only for obtaining $I_b = n_b + 1/2 = 17/2$ and $I_f = n_f + 1/2 = 1/2$ which will in turn be useful in the lift process.

For state 43 phase simplicity only happens in the organizing plane. Fig. 2d shows no useful phase information. The plot shows jumps along lines and ramp singularities where the phase value depends on the direction of approach.

At this point and in a similar way a full 64 states for $P = 5$ can be assigned by n_s and n_a . Actually an additional 38 states seem to resemble this picture. The resemblance is only seen as trends from the systematic following of the 64 other ones. For these, increasing but still smaller effects of many other resonances are taking their toll and they significantly degrade the assignable states into unassignable more heavily mixed quantum analogues of classical chaos. The table I indicates which states have less certain assignments.

Subladders of common values of n_a and n_s (or equivalently l_a and l_{f+b}) can now be made. To complete this part of the table demixing must be used and the table indicates states which result from the process. Each subladder now needs classification according to (+) and (-) and assignment of t and/or t' .

By looking at the wave function amplitudes above the $\psi_f = \psi_b$ (plane 1) and $\psi_f = \psi_b + \pi$ (plane 2) wells for each pair of states with the same (n_s, n_b) the (+) and (-) assignment can be made. It is seen that state 1 is concentrated above plane 1 and state 2 about plane 2; the latter is a little higher in energy. State 3 is about plane 1. The nearly degenerate states 4 and 5 need demixing. Then (4-5) is concentrated about plane 2, and (4+5) is about both planes. As described above higher excitation leads to states over both wells but with a slight favoring of one well.

To see the transverse structure of the states we need plots of the density in some appropriate plane transverse to the plane of high density. In figure 1c we see that state 7 has $t = 0$ and in Fig.2c we see that state 43 has $t = 1$. The number t' does not make sense for state 7 and

the number $t' = 2$ for state 43 is rather unclear from Fig.2c. However the phase plot in Fig.2d shows two lines of phase jumps near the lines $\psi_a = \psi_b \pm \pi/2$ and these lines of phase jumps indicate nodal lines of the density. Since this is a somewhat indirect indication of the value $t' = 2$, in table I the number $t' = 2$ for state 43 is set in brackets.

Even at this stage where other ladders discussed below are omitted spectral complexity arises from the interlacing of energy levels of different subladders. The roughly 100 states on the ladder which only demands the DD-f/b lock for its construction gives a complex spectrum and nontransparent energy spacings. In addition the individual ladders appear irregular by the mixing of states. A sequence of states which are pure excitations of a single organization element would form a regular ladder of energy levels looking like the spectrum of one anharmonic oscillator. However by the mixing the eigenstates are mixtures of various pure excitations and thereby their energies are shifted and thereby the ladders appear more irregular.

The reader will note that some ladder states in table I are missing. These states could not be found but their disappearance is confirmed using the anharmonic models expected energy spacing. Formally these states lie among the highly mixed (chaotic ?) states we discuss below. They are mixings of more than two dynamically identifiable states and do not show the near degeneracy that our demixing process identifies. Parenthetically we note that the ultimate demixing to dynamically recognizable states is the known inverse transform of the eigenstates back to the dynamically uncoupled basis functions. The magnitude of the eigenvector transformation elements would then have to be used for state classification and as said at the very beginning, this is impossible to do for the great majority of states.

The actions I_j can be gotten for the modes s and a using $I_j = n_j + 1/2$, in addition we have $I_f + I_b = l_{b+f} + 1$. Then $I_b = J_b$ and $I_f = J_f$ is gotten from the state functions using Eq.31. To observe approximate averages of the motion of the hydrogen atom the I_j can be used in Eq.32 for θ to enable us to get $I(t)$ and $\phi(t)$ and then using Eq. 33 to draw qualitatively pictures for the various pairs (q_j, p_j) . Actually a great deal can be said without the integration for θ . In $(q_s, q_{a/b/f})$ planes a roughly rectangular region is seen whose sides are proportional to $\sqrt{2I_s}$ and $\sqrt{2I_{a/b/f}}$. The hydrogen trajectories motion interior to the rectangle will be quasiperiodic motion. The exact trajectory depends on the initial choices of ϕ_s and $\phi_{a/b/f}$ and is really not important. In the (q_a, q_b) plane organization structure leads to ellipses whose relative ranges (excursion from zero displacement) in the (q_a, q_b) variables is $\sqrt{I_a/I_b}$. The ellipses eccentricity depends on the organizing structures phase shift, viz. $\psi_a = \psi_b + \delta \rightarrow \phi_a = \phi_b + \delta$. $\delta = 0$ and π give zero angular momentum and something approaching a straight line motion while $\delta = \pm\pi/2$ gives maximal angular momentum and elliptical motion which becomes circular if $I_a = I_b$. The t value is the out of phase motion and causes the trajectory to change slowly its eccentricity.

7.2 Scheme for the upper end of the polyad

At the upper end of the polyad we take to start states 160 and 161. A cut in $\psi_b = 0$ (or any other value of ψ_b) reveals as we see in Fig.3 for state 160 what looks like two columns of density localized around $\psi_a = \pi$ and $\psi_f = \pi$. In comparison state 161 (not shown) only has one column. A cut in the plane $\psi_b = \text{constant}$ is called to see that the columns really exist. Figure 3 shows that they do for state 160 and it also holds for state 161. Clearly for both these states the line $\psi_a = \pi, \psi_f = \pi$ is the organizing structure. Since it loops in ψ_b , mode b is decoupled and the phase picture for both states shows (figure 3 for state 160, state 161 not shown) that as $\psi_b \rightarrow \psi_b + 2\pi$ along the organizing line no wave fronts are crossed and hence there is no phase advance. Hence $l_b = n_b = 0$. For the upper end of the polyad also classical dynamics shows a flow in b direction. As always the figures show all structures in two copies which in reality are only one structure.

Now the $\psi_a = \psi_f = \pi$ organizing structure implies that the phase locks are $\phi_a = \phi_s/2$ and $\phi_f = \phi_s/2$. Time differentiation of these relations show that the frequency locks are of 2:1 Fermi type with the stretch mode locking with the bend mode a and the mode f. Clearly for the organizing structure $\psi_a = \psi_f$ then $\phi_a = \phi_f$ is a valid phase lock and $\omega_a = \omega_f$ is a DD 1:1 frequency lock. Since all three types of terms appear in the Hamiltonian we can be assured that all three frequencies are in lock and that the quantum numbers n_a, n_f and n_s no longer exist. They must be replaced by three quantum numbers of the lock one of which can be P and the other two can be taken as the number of nodes seen in the $\psi_b = 0$ cut along the antidiagonal as $t_1 = 1$ and along the diagonal as $t_2 = 0$. For state 161 since one column exists $t_1 = t_2 = 0$. If energy decreases from the top, then the classical flow turns into the space diagonal direction rather soon and accordingly only the 4 highest quantum states show (partly after demixing) a clean fiber structure in b direction. The fiber is always sharp in the a direction but broad in the f direction. This demonstrates again an emerging b-f mixing in the system. The next 7 states still show some tendency towards fibers in b direction (they are no longer really clean), but at the same time also show the beginning of fibers in the diagonal direction. Their assignment as states organized along b fibers is less clear but still they continue the trends seen in the 4 highest states (partly after demixing). The corresponding assignments for the 11 highest states are compiled in table II.

An idea of the internal motion of the deuterium and the CF stretch can be obtained from the actions, phase relations and the t_1 and t_2 values. In all (q_i, q_j) planes the actions again define the maximal displacement $\sqrt{2I_j}$ of each q_j from its equilibrium. Clearly this range is meant in the sense that an average is made over the values of the two variables not represented in the plane. The plane $(q_b, q_j), j = a, f, s$ will show rectangularly bound quasiperiodic motion. In the $(q_s, q_{a/f})$ plane a U shaped region is swept out. Here $q_{a/f}$ reaches its extreme values as q_s reaches its maximum displacement and q_s sweeps its range twice for each sweep of $q_{a/f}$. Increasing t_1 and/or t_2 causes the lifted trajectory to oscillate in a tube about this basic U lift.

Of course q_f and q_a reach their maxima (minima) in phase as the three modes s, a and f are phase locked.

7.3 Patterns in the dense region of the polyad

In the middle of the polyad there are approximately 35 states with very complicated wave functions which we could not classify in any scheme. It is possible that further and closer analysis could reveal some systematics. These states are dispersed among the states mentioned in subsection 7.1. But interestingly a few simple states which do not fall into any scheme discussed so far are dispersed in this region. In this subsection we present a few such states.

Figure 4 shows the structure of state 82, parts a and b give density and phase respectively in the plane $\psi_f = 0$ and parts c and d show the plane $\psi_b = \psi_a + 0.29 * 2\pi$. Part a demonstrates some concentration around $\psi_a = \pm\pi/2$ and at the same time around $\psi_a = \psi_b \pm \pi/2$ with a transverse excitation $t = 1$. Plots of the phases in various planes show that planes $\psi_b = \psi_a + \text{constant}$ are the only planes with a simple phase structure. Figure 4d shows it in the plane of highest density. The phase function comes very close to a plane wave with $l_{a+b} = 8$ and $l_f = 2$. Together with the above mentioned transverse quantum number $t = 1$ this gives the complete assignment of the state. In Fig.4 notice that also the interaction between the degrees of freedom f and s has an effect, it concentrates the density mainly around $\psi_f = 0$ and $\psi_f = \pi$. There are a few other examples (states 93, 111, 114, 122 and 136) which show such a clean phase function in planes $\psi_b = \psi_a \pm \pi/2$ but do not show a clean phase function in any other plane. There are approximately 5 other states where the phase function is not as clean as in figure 4d but comes close to a continuous deformation of a plane wave only in a plane of this type. The motion of all these states is a circular motion of the H atom, two orthogonal bends with relative phase shift locked at $\pm\pi/2$.

Numerical results for state 80 are shown in figure 5, part a and b show density and phase respectively in the plane $\psi_b = \psi_a + \psi_f + \pi/2$ which is the plane of high density and thereby the organizing structure. Part c and d show density and phase respectively in the transverse plane $\psi_f = 0$. In the plane of high density the phase function comes close to a plane wave with $l_{a+b} = 6$ and $l_{f+b} = 5$. This is the only plane where the phase function is a continuous deformation of a plane wave. This case is something new in so far as there is a plane with a simple phase function and at the same time not a single n_j has a definite value. There is a locking involving all modes without implying a locking in any pair of modes. A few other states (75, 83, 87, 118) fall into the same scheme, i.e. they have simple phase functions only in a plane of the form $\psi_b = \psi_a + \psi_f + \text{constant}$. The implications for the motion of the atoms are as follows. In the nonreduced variables the locking condition is $\phi_b + \phi_s/2 - \phi_a - \phi_f = \pm\pi/2$. This can be interpreted as a locking of the beat frequency between a pair of degrees of freedom to the beat frequency of the remaining pair of degrees of freedom. We have several possibilities to group the 4 modes into two pairs.

8 Conclusions

We have shown how our previously developed methods can also be applied to systems with 3 degrees of freedom after reduction. For 75 percent of the states the strategy works successfully. We investigate the wave functions constructed on a toroidal configuration space. We investigate on which subsets the density is concentrated and evaluate the phase function on this subset of high density. This allows us to obtain a set of excitation numbers for the states; in the best cases we obtain a complete set of excitation numbers which provide a complete assignment of the state. The excitation numbers can be interpreted as quasi conserved quantities for this particular state.

The success of the method is based on 3 properties of our strategy which more traditional approaches starting from potential surfaces do not have. First, we start from an algebraic Hamiltonian which naturally decomposes into an unperturbed H_0 and a perturbation W . Perturbation theory assures us that W contains only the dominant interactions, leaving out those that do not affect the qualitative organization of the states. In addition having the ideal H_0 results in the classical Hamiltonian being formulated from the start in action and angle variables belonging to H_0 . For a potential surface it is very complicated to construct an appropriate H_0 and the corresponding action/angle variables. Our knowledge of the correct H_0 allows the continuous deformation connection of some eigenstates of H with the corresponding eigenstates of H_0 which was useful for many states. Second in the algebraic Hamiltonian the polyad (which for the real molecule is only an approximate conserved quantity) is an exactly conserved quantity and allows the reduction of the number of degrees of freedom. We always deal with one degree of freedom less than the number of degrees of freedom on the potential surface. Third, our strategy depends to a large extent on having a compact configuration space with nontrivial homology where the phase of the wave function is important and where the phase advances divided by 2π along the fundamental cycles of the configuration space provide a large part of the excitation numbers. In part also feature 1 is responsible for the importance of the phases. This is an essential difference to working in usual position space. In total we have found a semiclassical representation of the states which is actually much simpler to view than the usual position space one.

The classical dynamics of the system shows rather little regular motion and is strongly unstable. Then the question arises in which way the quantum states reflect anything from the classical chaos. We propose the following answer: In the middle of the polyad a large number of states do not show any simple organization pattern. For some of those states it might be that we simply have not found the right representation in which to see the organizational center. However we doubt that this is the case for many states. For many of the complicated states the wave function is really without a simple structure, it seems to be a complicated interference between several organizational structures. Then immediately comes the idea to mix these states with their neighboring states to extract simple structures in the way as we did it for example

for states 22 and 24. For most of the complicated states this method does not lead to any success. This indicates that underlying simple patterns are distributed over many states so that demixing becomes rather hopeless and maybe also meaningless. In the spirit of reference [19] this indicates that the density of states is already so high that many states fall into the energy interval over which states are considered almost degenerate and mix strongly. This is a strong difference to the systems we have investigated before which could be reduced to 2 degrees of freedom. There the density of states was much lower such that mixing only occurred occasionally between 2 neighboring states. This stronger mixing gives some clue as to how the quantum wave functions become complicated for classically chaotic systems and for sufficiently high quantum excitation.

Finally there may come up the question why we do not use some of the common statistical procedures (like e.g. random matrix theory) to treat our system when effects of classical chaos become evident in a quantum system. The answer is: We are not satisfied with only generic (universal) properties of the system or with the investigation to which extent such universal properties are realized by our system. We aim to investigate each individual quantum state one after the other and to work out its individual properties in order to arrive in the best case at a complete set of quantum numbers and in addition at a detailed description of the atomic motion underlying the individual state. Previous examples have shown that our procedure provides a complete classification for simpler systems which can be reduced to 2 degrees of freedom. As the example presented in this paper shows, this program is doable with good success for a large number of states even in a system with originally 4 degrees of freedom, reducible only to 3 degrees of freedom and with a complicated classical dynamics.

Acknowledgments

We thank Dr. E. Atilgan for helpful discussions. CJ thanks CONACyT for support under grant number 33773-E and DGAPA for support under grant number IN-109201. HST thanks the US Department of Energy, Chemical Science Division for support under grant number DE-FG03-01IR15147.

References

- [1] C. Jung, H. S. Taylor, and E. Atilgan, *J. Phys. Chem. A* 2002, **106** 3092.
- [2] H. Waalkens, C. Jung, and H. S. Taylor, *J. Phys. Chem. A* 2002, **106** 911.
- [3] C. Jung, E. Ziemniak, and H. S. Taylor, *J. Chem. Phys.* 2001, **115** 2499.
- [4] C. Jung, H. S. Taylor, and M. P. Jacobson, *J. Phys. Chem. A* 2001, **105** 681.
- [5] M. P. Jacobson, C. Jung, H. S. Taylor, and R. W. Field, *J. Chem. Phys.* 1999, **111** 600.
- [6] A. Troellsch, and F. Temps, *Z. Phys. Chem.* 2001, **215** 207.
- [7] J. L. Teffo, V. I. Perevalov, and O. M. Lyulin, *J. Mol. Spec.* 1994 **168** 390.
- [8] A. Beil, D. Luckhaus, and M. Quack, *Ber. Bunsenges. Phys. Chem.* 1996, **100** 1853.
- [9] A. Beil, D. Luckhaus, M. Quack, and J. Stohner, *Ber. Bunsenges. Phys. Chem.* 1997, **101** 311.
- [10] A. Beil, D. Luckhaus, R. Marquardt, and M. Quack, *J. Chem. Soc. Faraday Discuss.* 1994, **99** 49.
- [11] M. Abbouti Tamsamani, M. Herman, S. A. B. Solina, J. P. O'Brien, R. W. Field, *J. Chem Phys.* 1996, **105** 11357.
- [12] M. P. Jacobson, J. P. O'Brien, R. J. Sibley, and R. W. Field, *J. Chem. Phys.* 1999, **109** 121.
- [13] J. Pochert, M. Quack, J. Stohner and M. Willeke, *J. Chem. Phys.* 2000, **113** 2719.
- [14] E. L. Siebert III, and A. B. McCoy, *J. Chem. Phys.* 1996, **105** 469.
- [15] M. Joyeux, *J. Chem. Phys.* 1998, **109** 2111.
- [16] L. E. Fried, and G. S. Ezra, *J. Chem Phys.* 1987, **86** 6270.
- [17] M. Joyeux, S. C. Farantos and R. Schinke, *J. Phys. Chem. A* 2002, **106**, 5407.
- [18] C. Jung, C. Mejia-Monasterio and H. S. Taylor, *J. Chem. Phys.* 2004 **120**, in print.
- [19] L. Benet, T. H. Seligman and H. A. Weidenmüller, *Phys. Rev. Lett.* 1993 **71**, 529.

Table 1: This table gives the classification and assignment of all states organized around planes $\psi_f = \psi_b + \text{constant}$. The first column gives the number of the state ordered according to energy. If the structure only becomes clear after demixing, then it contains in addition the number(s) of the state(s) with which it is demixed. The second column gives the energy in units of cm^{-1} . The third and fourth columns give the two longitudinal quantum numbers l_a and l_{b+f} . The fifth column gives the approximate symmetry of the state. The sixth column gives the transverse quantum number t relative to the planes $\psi_f = \psi_b$ and $\psi_f = \psi_b + \pi$. The seventh column gives the transverse quantum number t' relative to the planes $\psi_f = \psi_b \pm \pi/2$. If the transverse structure is washed out in the figures then the corresponding transverse quantum numbers are put in parenthesis. For such states where the individual quantum numbers n_b and n_f exist, these are given in columns 8 and 9. If these phase functions show some first indications of developing singularities, these quantum numbers are put in brackets. States where the pattern is not so clear in total but where the general trends suggest the assignment have a * in the last column.

Number(s)	Energy	l_a	l_{b+f}	sym	t	t'	n_b	n_f
1	11564	0	10	+	0		10	0
2	11609	0	10	-	0		9	1
3	11724	1	9	-	0		9	0
4/5	11764	1	9	+	0		8	1
5/4	11775	0	10	+	1		8	2
6	11901	0	10	-	1		7	3
7	11917	2	8	+	0		8	0
8	11922	1	9	-	1		7	2
9	11964	2	8	-	0		7	1
10	12028	1	9	+	1		(6)	(3)
11	12060	0	10	+	2	(3)	6	4
12	12097	2	8	+	1		(6)	(2)
13	12123	3	7	-	0		(7)	(0)
14	12161	3	7	+	0			

Number(s)	Energy	l_a	l_{b+f}	sym	t	t'	n_b	n_f	
15/16	12195	1	9	-	(2)	(2)	(5)	(4)	
16/15/18	12225	2	8	-	1	2			
17	12235	2	8	+	2	2			
18/15/16	12240	0	10	-	2	2	(5)	(5)	
19	12254	0	8	+	0		8	0	
20	12283	1	9	+	(2)	2			
21	12302	3	7	-	1	(2)	(5)	(2)	
22/24	12318	4	6	+	0		(6)	(0)	
23	12327	0	8	-	0		7	1	
24/22	12358	0	10	+	(3)	2			*
25	12380	4	6	-	0				
26	12385	3	7	+	1	2			*
27	12422	1	7	-	0		7	0	
28/29	12466	4	6	+	1	2			
29/28	12472	0	8	+	1		6	2	
30	12495	1	7	+	0		6	1	
31/34	12521	1	9	-		1			*
32	12527	1	9	+		1			
33	12539	5	5	-	0				
34/31	12544	2	8	-	(2)	1			*
35	12549	5	5	+	0				
36	12561	2	8	+		1			*
37	12575	0	10	-		1			
38/39	12587	0	10	+		1			
39/38	12590	3	7	-		1			
40	12615	2	6	+	0		6	0	
41/42	12622	3	7	+		1			*
42/41	12622	0	8	-	1		(5)	(3)	
43	12634	1	7	-	1	(2)			
44	12635	4	6	-	1	1			*
45	12647	4	6	+	(2)	1			*
46	12689	2	6	-	0		5	1	
47	12716	5	5	-	1	1			
48/49/51	12739	5	5	+	1	1			
49/48/51	12743	1	7	+	1		(4)	(3)	
50	12745	6	4	+	0				*
51/48/49	12762	0	8	+	2	2	(4)	(4)	*
52	12793	6	4	-	0				
53	12807	2	6	+	1	2			*
54/55	12816	3	5	-	0		5	0	
55/54	12822	0	6 ²⁴	+	0		(6)	(0)	
56	12849	6	4	+	1	1			*
57	12874	3	5	+	0				
58	12906	1	7	-	(2)	1			*

Number(s)	Energy	l_a	l_{b+f}	sym	t	t'	n_b	n_f	
59/61	12911	2	8	-		0			*
60/63	12912	0	6	-	0		(5)	(1)	
61/59	12916	7	3	+	0	(1)			
62/64	12921	3	7	-		0			
63/60	12929	0	8	-	2	1			*
64/62	12933	2	8	+		0			
65/66	12938	3	7	+		0			
67	12943	1	9	+		0			
68/69	12947	7	3	-	0		(3)	(0)	
69/68	12951	1	9	-		0			
70	12955	2	6	-	(1)	(1)			*
73	12966	4	6	+		(0)			*
74/78/81	12993	4	4	+	0		(4)	(0)	*
76/77	13003	0	10	-		0			
78/74	13006	0	10	+		0			
79	13011	5	5	+		0			*
81/74/78	13031	2	6	+		1			*
84/85	13066	0	6	+	1		(4)	(2)	*
85/84/86	13075	3	5	+	1	1			*
86/84/85	13077	6	4	+	(2)	0			*
88	13102	1	5	+	0		4	1	
89	13125	7	3	-	1	(0)	(1)	(2)	*
90	13132	7	3	+	1	0	(2)	(1)	*
91	13152	4	4	+	1	1			*
95/96	13206	0	6	-	1	1	3	3	
97/99	13219	5	3	+	0				*
100	13241	1	7	-		0			*
101	13244	1	7	+		0			
102	13248	2	6	-		0			
103	13252	2	6	+		0			*
104/105	13275	0	8	-		0			*
105/104	13277	0	8	+		0			*
107/108/109	13286	3	5	-		0			*
108/109	13292	3	5	+		0			
109/107/108	13298	2	4	-	0				*
115/113	13333	1	5	+	1	(1)			*
116/117	13359	4	4	+		0			*
121	13418	0	4	-	0		(3)	(1)	
123	13457	3	3	+	0				
125/126/127	13494	1	3	-	0		(3)	(0)	*
126/125/127	13497	0	6 ²⁵	-		0			*
127/126	13501	1	5	-		0			
128	13505	0	6	+		0			*
139	13620	3	3	+		(1)			

Table 2: This table gives the classification and assignment of all states organized around fibers in b direction. The first column gives the number of the state ordered according to energy. If the structure only becomes clear after demixing, then it contains in addition the number(s) of the state(s) with which it is demixed. The second column gives the energy in units of cm^{-1} . The third column gives the longitudinal quantum number l_b . The fourth and fifth column give the transverse quantum numbers t_1 and t_2 .

Number(s)	Energy	l_b	t_1	t_2
161	14172	0	0	0
160	14074	0	1	0
159/158	13983	1	0	0
158/159	13980	0	2	0
157	13929	0	0	1
156/155	13893	1	1	0
155/156	13887	0	3	0
154	13853	0	1	1
153/152	13814	1	2	0
152/153	13805	0	2	1
151	13782	1	0	1

- Fig. 1** Plots of density (part a) and phase (part b) respectively in the plane $\psi_f = \psi_b$ and of density (part c) and phase (part d) respectively in the plane $\psi_a = \pi$ for the state 7. In parts a and c darker grey means higher density. In parts b and d points with positive real part of the wave function are marked by a dot and points with a positive imaginary part of the wave function are marked by an open circle. All frame boundaries run from 0 to 2π .
- Fig. 2** Plots for state 43 in the plane $\psi_f = \psi_b + \pi/8$ (parts a and b) and in plane $\psi_f = \psi_a + \pi$ (parts c and d). Otherwise this plot is done in analogy to Fig.1.
- Fig. 3** Plots for state 160 in the plane $\psi_b = 0$ (parts a and b) and in plane $\psi_f = -\psi_a$ (parts c and d). Otherwise this plot is done in analogy to Fig.1.
- Fig. 4** Plots for state 82 in the plane $\psi_f = 0$ (parts a and b) and in plane $\psi_b = \psi_a + 0.29 \cdot 2\pi$ (parts c and d). Otherwise this plot is done in analogy to Fig.1.
- Fig. 5** Plots for state 80 in the plane $\psi_b = \psi_a + \psi_f + \pi/2$ (parts a and b) and in plane $\psi_f = 0$ (parts c and d). Otherwise this plot is done in analogy to Fig.1.




Figure 1: Plots of density (part a) and phase (part b) respectively in the plane $\psi_f = \psi_b$ and of density (part c) and phase (part d) respectively in the plane $\psi_a = \pi$ for the state 7. In parts a and c darker grey means higher density. In parts b and d points with positive real part of the wave function are marked by a dot and points with a positive imaginary part of the wave function are marked by an open circle. All frame boundaries run from 0 to 2π .




Figure 2: Plots for state 43 in the plane $\psi_f = \psi_b + \pi/8$ (parts a and b) and in plane $\psi_f = \psi_a + \pi$ (parts c and d). Otherwise this plot is done in analogy to Fig.1.

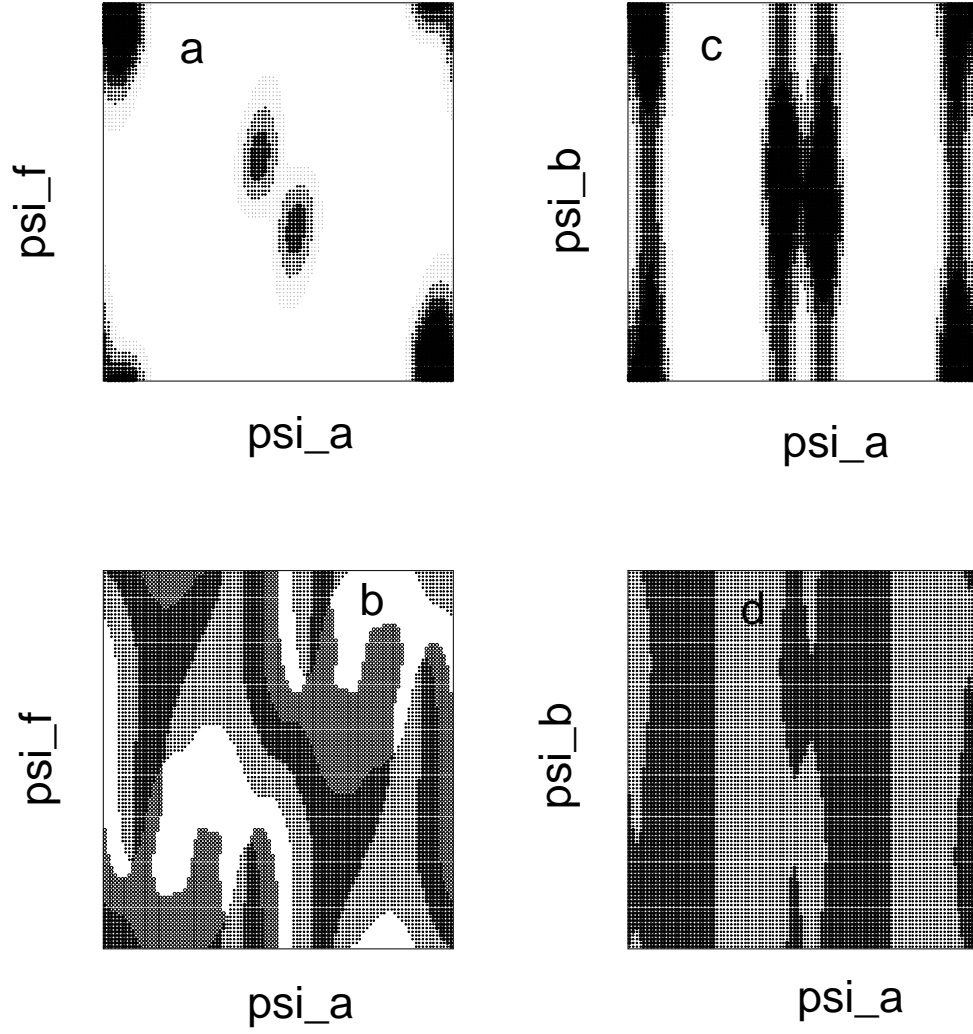


Figure 3: Fig.3: Plots for state 160 in the plane $\psi_b = 0$ (parts a and b) and in plane $\psi_f = -\psi_a$ (parts c and d). Otherwise this plot is done in analogy to Fig.1.




Figure 4: Plots for state 82 in the plane $\psi_f = 0$ (parts a and b) and in plane $\psi_b = \psi_a + 0.29 * 2\pi$ (parts c and d). Otherwise this plot is done in analogy to Fig.1.




Figure 5: Fig.5: Plots for state 80 in the plane $\psi_b = \psi_a + \psi_f + \pi/2$ (parts a and b) and in plane $\psi_f = 0$ (parts c and d). Otherwise this plot is done in analogy to Fig.1.