

Superluminal optical pulse propagation in nonlinear coherent media

Ruben G. Ghulghazaryan¹ and Yuri P. Malakyan^{2,*}

¹ *Department of Theoretical Physics, Yerevan Physics Institute,
Alikhanian Brothers 2, 375036 Yerevan, Armenia*

² *Institute for Physics Research, Armenian National Academy of Sciences,
Ashtarak-2, 378410, Armenia*

Abstract

The propagation of light-pulse with negative group-velocity in a nonlinear medium is studied theoretically. We show that the necessary conditions for these effects to be observable are realized in a three-level Λ -system interacting with a linearly polarized laser beam in the presence of a static magnetic field. In low power regime, when all other nonlinear processes are negligible, the light-induced Zeeman coherence cancels the resonant absorption of the medium almost completely, but preserves the dispersion anomalous and very high. As a result, a superluminal light pulse propagation can be observed in the sense that the peak of the transmitted pulse exits the medium before the peak of the incident pulse enters. There is no violation of causality and energy conservation. Moreover, the superluminal effects are prominently manifested in the reshaping of pulse, which is caused by the intensity-dependent pulse velocity. Unlike the shock wave formation in a nonlinear medium with normal dispersion, here, the self-steepening of the pulse trailing edge takes place due to the fact that the more intense parts of the pulse travel slower. The predicted effect can be easily observed in the well known schemes employed for studying of nonlinear magneto-optical rotation. The upper bound of sample length is found from the criterion that the pulse self-steepening and group-advance time are observable without pulse distortion caused by the group-velocity dispersion.

PACS numbers: 32.80.Bx, 42.50.Gy, 42.50.Gt, and 42.25.Bs

1 Introduction

The propagation of light pulses through the media with a normal dispersion is adequately described by the group velocity, which in this case turns out to be, in fact, the velocity of signal transfer. However, the group velocity loses its role of signal velocity in the region of anomalous dispersion, where it not only exceeds the vacuum speed of light, but at certain frequencies becomes negative, whereas, even when the group velocity is superluminal, no real signal can be transferred faster than the vacuum velocity of light [1]. Nevertheless, contrary to the common assertion [2, 3] that superluminal group velocity is not a useful concept, Garrett and McCumber [4] have shown that in the case of superluminal propagation of sufficiently smooth

*E-mail: yumal@ipr.sci.am

pulses, such as Gaussian wave packets, the motion of the pulse peak is correctly described by the classical expression of group velocity. The effect of superluminality is that the emerging pulse has essentially the same shape and width as that of the incident wave packet, but its peak exits the cell before the incident pulse even enters. This process can be understood in terms of superposition and interference of traveling plane waves that have a distribution of frequencies and add up to form a narrow-band light pulse. In a dispersive medium the speed of each plane wave is determined by the refractive index at that frequency. Around the resonance in the region of anomalous dispersion the refractive index varies so steeply and different plane waves interfere in a way that the point of maximal constructive interference is localized at the exit face of the sample. The plane waves appear in the medium much earlier and, hence, the exit pulse is formed long before than the peak of incident pulse enters the medium. When the group velocity is negative the exit pulse splits into two pulses, one of which moves forward in the vacuum, while the second one propagates backward in the medium and is canceled by the incoming pulse at the entrance of the cell (see Sec. 3). The superluminal propagation can be phenomenologically represented as reshaping of the pulse, most of which is absorbed, leaving only a small pulse in the leading edge. Eventually, the outgoing pulse moves superluminally and saves the shape of initial pulse. This picture breaks down, if the envelope of incident wave packet has singularities, for example, step-type modulations, that always moves with the light velocity c . All these results demonstrate that for smooth pulses with continuous derivatives the group velocity is physically meaningful even when it is negative. But it cannot be interpreted as a velocity of real signal, which could propagate no faster than light [5]. These predictions have been confirmed experimentally using various schemes, including the anomalous dispersion near an absorption line [6, 7], nonlinear gain [8], active plasma medium [9] and the tunneling of one-photon wave packet through a barrier [10].

An interesting model for a transparent anomalous dispersive medium and a light pulse propagation with negative group velocity has been proposed by Chiao and co-workers [11, 12]. The model is based on the destructive interference between the two close-lying gain transitions. In this scheme L. Wang and co-workers have recently observed a pulse-advance shift of $62ns$ in cesium vapor [13].

The results of papers [4]-[8], [10]-[14] are based on linear response of the medium where the negative group velocity always exists within the absorption lines [1] and outside gain lines [11]-[14]. The similar results have been obtained, when a weak probe beam propagates with an effective index of refraction induced by a nonlinear interaction of the medium with a strong pump field. Under these conditions both the probe light ultraslow propagation [15]-[17] at the electromagnetically induced transparency (EIT) [18] and the negative "group-delay" propagation associated with electromagnetically induced opacity [19, 20] have been recently observed experimentally. However, from the point of view of the dependence of optical properties of medium on probe field intensity these systems may be clearly considered as effectively linear optical media with an extraordinary large dispersion.

Intriguing questions arise whether the nonlinear superluminality occurs in a medium, the refractive index of which is modified by the propagating light pulse. How this effect is pronounced, and what is the form of superluminal pulse emerging from such a nonlinear medium? It seemed, that the answer to these questions could be easily obtained in a two-level atom, which is a basic model for the study of superluminal propagation in linear media [4]-[8],[10]. Notice that this system has been also employed for investigation of nonlinear slow optical pulse propagation in media with normal dispersion [21, 22]. However, a two-state system is unfit for observation of nonlinear superluminal effects. The problem is to observe the pulse superluminal propagation in a medium with an intensity-dependent refractive index, but without

accompanying nonlinear processes, which lead to pulse reshaping as well. Since a two-level atom displays anomalous dispersion within the absorption line and the nonlinearity in the dispersion is achieved at the intensities that are much larger than the saturation intensity (see Appendix), nonlinear effects such as self-focusing (or defocusing), self-phase modulation etc., cannot be neglected. Meanwhile, the systems, that are almost transparent and at the same time show large nonlinear dispersion, have been basic models for theoretical and experimental studies of resonant nonlinear magneto-optical effects caused by a laser-induced coherence (see the recent review by Budker *et al.* [23]). The simplest system displaying these properties is a three-level Λ -atom with ground-state Zeeman sublevels, that interacts with the right (RCP) and left (LCP) circularly polarized components of optical light-pulse in the presence of weak magnetic field, which is applied along the direction of light pulse propagation (Fig.1). Due to the nearly maximal Zeeman coherence, large nonlinear susceptibilities are created at the resonance frequency in analogous to those observed in EIT experiments (for relationship between EIT and nonlinear magneto-optics see [17]). This leads to very narrow magnetic resonances [24] or enhances significantly the nonlinear Faraday signal [25]. However, the dynamics of resonant light propagation in coherent nonlinear media has not been studied yet. This analysis is carried out for the first time in the present paper. For the Faraday configuration in Fig.1 we show that the light-induced Zeeman coherence preserves the anomalous dispersion of the medium, while it suppresses the absorption at the resonance line center. This results in a negative nonlinear group-velocity at the values of light intensity, that are many times smaller than the saturation intensity of the corresponding atomic transition. In this scheme the superluminal effects are revealed in two ways. Firstly, similar to linear media, the peak of outgoing pulse exits the cell before the peak of incident pulse with a narrow spectral width enters the medium. Secondly, the pulse velocity is nonlinear in light intensity, the more intense parts of the pulse travel slower. As a result, the self-steepening of the trailing edge of pulse takes place in contrast to the shock-wave formation in media with normal dispersion [21, 22]. In fact, the steepening effect is the most striking manifestation of anomalous dispersion, if one takes into account that usually the residual absorption causes a misconstruction of the pulse advance.

The paper is organized as follows. In the next section we derive equations for the evolution of the atomic density matrix and for the field transmitted through the medium. Basing on the analytical solution for the density matrix we give the results of numerical calculations for the pulse propagation with nonlinear negative group velocity in Sec.3. Our conclusions are summarized in Sec. 4. Finally, in the Appendix we calculate the nonlinear group-velocity of light pulse propagating in the Doppler broadened medium for the cases of two-level atom and three-level Λ -system.

2 Nonlinear negative group velocity in a medium with Zeeman coherence

It is well known that in linear media the anomalous dispersion always occurs within an absorption line [1] and leads to negative group velocity for the peak motion of sufficiently smooth pulses [4]. However, as can be seen from Fig.2 for the case of a two-level atom, in usual materials the light pulses experience very large absorption in the vicinity of sharp atomic resonance that prevents a doubtless observation of high anomalous dispersion [26]. On the other hand, the light-induced Zeeman coherence in a three-level Λ -atom changes essentially this absorption-dispersion relationship, making the medium almost transparent, while keeping its dispersion still very large (Fig.3). Moreover, as it is apparent from Fig.3, there is a frequency range, where

the dispersion on both transitions $|1\rangle \rightarrow |3\rangle$ and $|2\rangle \rightarrow |3\rangle$ is the same and anomalous. This means that the RCP and LCP components of linearly polarized laser field travel with the same negative group velocity. As the latter depends on the light intensity, the pulse advance, being the minimum at the pulse peak (see below), is different for different parts of the pulse compared to the same pulse traveling the same distance in a vacuum. As a result, the trailing edge of pulse should show self-steepening that can be tested in an interferometric experiment similar to that performed by L. Wang and co-workers [13].

2.1 Basic equations

The atomic system depicted in Fig.1 interacts with the fields of RCP and LCP components $E_{1,2}$ of linearly polarized laser light with the frequency ω and wavenumber k propagating along the z axis. In the presence of a static longitudinal magnetic field B these components, which are working on the transitions $|1\rangle \rightarrow |3\rangle$ and $|2\rangle \rightarrow |3\rangle$, respectively, are detuned from the atomic resonances by

$$\Delta_{1,2} = \omega - \omega_{31,2} \mp \Delta - \frac{\omega}{c}v = \varepsilon \mp \Delta, \quad (1)$$

where ω_{ik} is the frequency difference between the levels i and k , and $\Delta = g\mu_B B/\hbar$ is the Zeeman shift, which is induced by the magnetic field for the ground state sublevels $|1\rangle$ and $|2\rangle$ having magnetic quantum numbers ∓ 1 . Here g is the ground-state gyromagnetic factor and μ_B is Bohr's magneton. In Eq.(1) we have included the Doppler shift $\frac{\omega}{c}v$ for atoms moving with frequency $v_z = v$.

The interaction of fields $E_{1,2}$ with a single atom is described by the Hamiltonian:

$$H_{int} = \hbar\Delta_1\sigma_{11} + \hbar\Delta_2\sigma_{22} - \hbar(\Omega_1\sigma_{31} + \Omega_2\sigma_{32} + h. c.). \quad (2)$$

Here $\sigma_{ij} = |i\rangle\langle j|$ are atomic operators. The Rabi frequencies of field polarization components are defined as $\Omega_{1,2} = \mu E_{1,2}/\hbar$, where the dipole moments of the transitions $|1\rangle \rightarrow |3\rangle$ and $|2\rangle \rightarrow |3\rangle$ are taken equal: $\mu_{13} = \mu_{23} = \mu$.

The time evolution of the system's density matrix ρ obeys the master equation

$$\frac{d}{dt}\rho = -\frac{i}{\hbar}[H_{int}, \rho] + \Lambda\rho, \quad (3)$$

where the matrix $\Lambda\rho$ accounts for all atomic relaxations. In further, we neglect the collisional broadening of optical transitions compared to the spontaneous decay rate, but we take it into account for the ground-state coherence. This approximation is valid for the gas pressure below $10^{13}cm^{-3}$ at room temperature that is assumed hereafter. Thus, in our model the longitudinal and transverse optical relaxations of atomic Bloch vectors are determined by the process of spontaneous emission from the upper level $|3\rangle$ to the lower levels $|1\rangle$ and $|2\rangle$ with equal rates $\gamma_1 = \gamma_2 = \gamma$, and outside of the three-level Λ -system with the rate γ_0 . The Zeeman coherence decay rate γ_c is determined by the collisional and atomic time-of-flight broadening. Thus, the phenomenological relaxation matrix $\Lambda\rho$ has the form

$$\Lambda\rho = \begin{pmatrix} \gamma\rho_{33} & -\gamma_c\rho_{12} & -\Gamma\rho_{13} \\ -\gamma_c\rho_{21} & \gamma\rho_{33} & -\Gamma\rho_{23} \\ -\Gamma\rho_{31} & -\Gamma\rho_{32} & -(\gamma_0 + 2\gamma)\rho_{33} \end{pmatrix}, \quad (4)$$

where $2\Gamma = \gamma_0 + 2\gamma$ is the total spontaneous decay rate of the level $|3\rangle$.

The evolution of the slowly varying field amplitudes $E_{1,2}$ along the z axis is determined by Maxwell's equations

$$\left(\frac{\partial}{\partial z} + \frac{1}{c} \frac{\partial}{\partial t} \right) E_{1,2}(z, t) = 2\pi i \frac{\omega}{c} P_{1,2}(z, t), \quad (5)$$

where $P_{1,2}(z, t)$ are the field induced polarization, real and imaginary parts of which are responsible for the dispersive and absorptive properties of medium at the transitions $|1\rangle \rightarrow |3\rangle$ and $|2\rangle \rightarrow |3\rangle$, respectively. The polarizations are calculated from the Fourier transform

$$P_i(z, t) = \int_{-\infty}^{\infty} d\nu e^{i\nu t} P_i(\nu, z), \quad i = 1, 2, \quad (6)$$

where $\nu = \bar{\omega} - \omega$ is the deviation from the field carrier frequency ω , and $P_i(\nu, z)$ are expressed by the corresponding susceptibilities

$$\chi_i(\nu, z) = N\mu^2 \rho_{3i} / \hbar \Omega_i, \quad (7)$$

as

$$P_i(\nu, z) = \chi_i(\nu, z) E_i(\nu, z), \quad (8)$$

with N being the atomic number density.

We consider the case of smooth incident pulses with a duration much larger than all relaxation times of the medium. Then, the limited bandwidth of field Fourier amplitudes $E_i(\nu, z)$ allows us to approximate $\chi_i(\nu, z)$ by the first few terms of the Taylor series:

$$\chi(\nu, z) = \chi(\omega, z) + \left. \frac{\partial \chi}{\partial \nu} \right|_{\nu=0} \cdot \nu + \frac{1}{2} \left. \frac{\partial^2 \chi}{\partial \nu^2} \right|_{\nu=0} \cdot \nu^2 + \dots \quad (9)$$

The substitution of Eq.(9) into Eq.(6) yields

$$P_i(z, t) = \chi_i(\omega, z) \cdot E_i(z, t) + i \left. \frac{\partial \chi_i}{\partial \omega} \right|_0 \cdot \frac{\partial E_i}{\partial t} - \frac{1}{2} \left. \frac{\partial^2 \chi_i}{\partial \omega^2} \right|_0 \cdot \frac{\partial^2 E_i}{\partial t^2} + \dots \quad (10)$$

Then, from Eq.(4) we have

$$\left(\frac{\partial}{\partial z} + \frac{1}{v_i} \frac{\partial}{\partial t} \right) E_i(z, t) = 2\pi i \frac{\omega}{c} \left[\chi_i(\omega, z) E_i - \frac{1}{2} \left. \frac{\partial^2 \chi_i}{\partial \omega^2} \right|_0 \frac{\partial^2 E_i}{\partial t^2} \right], \quad (11)$$

where group velocities v_i ($i = 1, 2$) for the two polarization components are introduced in the form

$$v_i = c \left[1 + 2\pi\omega \Re e \left. \frac{\partial \chi_i}{\partial \omega} \right|_0 \right]^{-1}, \quad i = 1, 2. \quad (12)$$

This expression coincides with the classical formula of group velocity $v_{gr} = c \Re e \left[n + \omega \frac{dn}{d\omega} \right]^{-1}$, if one takes into account that the complex index of refraction of the medium $n = 1 + 2\pi\chi$ and $\Re e \chi \ll 1$. The second term in rhs of Eq.(11) is responsible for the pulse distortion due to the group-velocity dispersion. In the next section we will show that this term is negligibly small for the length of the atomic sample L , which is restricted by the requirement of smoothness of the pulse.

Since in this paper we restrict our attention to the superluminal pulse propagation, we need only the equation for intensities $I_i(z, t) = \frac{c}{2\pi} |E_i(z, t)|^2$. From Eq.(11) we have

$$\left(\frac{\partial}{\partial z} + \frac{1}{v_i} \frac{\partial}{\partial t} \right) I_i(z, t) = -\alpha_i I_i(z, t), \quad (13)$$

where the nonlinear absorption coefficients α_i at the frequency ω are defined as

$$\alpha_i = \frac{4\pi\omega}{c} \Im m \chi_i = \frac{1}{\ell_0} \Im m \frac{\rho_{3i}\Gamma}{\Omega_i}. \quad (14)$$

Here $\ell_0 = (\sigma N)^{-1}$ and $\sigma = 4\pi\omega\mu^2(\hbar c\Gamma)^{-1}$ is the resonant absorption cross-section.

The advance time T_{ad} of the field $E_i(z, t)$ propagating through a medium of length L compared to the pulse passing the same distance in a vacuum is given by

$$T_{ad} = \left(\frac{1}{c} - \frac{1}{v_i} \right) L = -2\pi \frac{\omega}{c} \Re e \frac{\partial \chi_i}{\partial \omega} \Big|_0. \quad (15)$$

Thus, at the frequencies where the derivative $\frac{\partial \chi}{\partial \omega}$ takes a large negative value the pulse advance is significant.

2.2 Solutions

We solve Eq.(13) assuming that the incident laser beam is a Gaussian pulse

$$I(z, t) = I_{in}(t - z/c) = I_0 \exp[-(t - z/c)^2/\tau^2], \quad z \leq 0, \quad (16)$$

with a temporal duration $\tau \gg \Gamma^{-1}$.

During the propagation of pulse through the medium the group-velocity dispersion and self-steepening change the pulse width that violates the approximation of truncated Taylor expansion Eq.(10). Our aim is to observe the pulse nonlinear steepening under superluminal propagation without pulse spreading. The source of the latter is the derivative $\partial^2 \chi / \partial \omega^2$, which enters in the second term in the rhs of Eq.(11). Since this term is also proportional to the second time-derivative of the field $\partial^2 E / \partial t^2$, the contribution from the group-velocity dispersion dramatically increases at the distances, where a steep front is formed due to the dependence of group velocity on light intensity. In order to avoid this complication, as well as to use rightly the steady-state solution of Eqs.(2), we restrict the upper bound of the sample length by a value for which the pulse broadening caused by the self-steepening does not exceed the medium absorption line-width Γ , i.e. the condition

$$\left| \frac{\partial I(z, t)}{\partial t} \right| \leq \Gamma I(z, t), \quad 0 \leq z \leq L, \quad (17)$$

should hold everywhere inside the medium for any point on the pulse envelope. Then, by the condition (17), the spreading of the wave packet caused by the group-velocity dispersion can be neglected up to the distances restricted by the value

$$L \ll L_1 = \left| 2\pi \frac{\omega}{c} \Gamma^2 \frac{\partial^2 \chi}{\partial \omega^2} \Big|_{max} \right|^{-1}. \quad (18)$$

Eq.(18) follows from the smallness of the second term in the rhs of Eq.(11). Here we have replaced the derivative $\partial^2 \chi / \partial \omega^2$ by its maximal value taking into account that χ is an implicit function of z through its dependence on pulse intensity.

The condition (17) allows us to use the steady-state solution for atomic density matrix elements. This solution is obtained from Eq.(2) in the form

$$\Im m \frac{\rho_{3i}}{\Omega_i} = q\Gamma \Delta^2 \delta\rho / D, \quad i = 1, 2, \quad (19)$$

$$\Re e \frac{\rho_{31}}{\Omega_1} = -\Delta(q\varepsilon \Delta + \Omega^2) \delta\rho / D, \quad (20)$$

$$\Re e \frac{\rho_{32}}{\Omega_2} = -\Delta(q\varepsilon \Delta - \Omega^2) \delta\rho / D, \quad (21)$$

$$D = q\Delta^2(\varepsilon^2 + \Gamma^2) + \Omega^4, \quad q = 1 + \frac{\Omega^2\gamma_c}{2\Gamma\Delta^2}, \quad (22)$$

where $\Omega^2 = |\Omega_1|^2 = |\Omega_2|^2$. It is derived under the assumptions of Δ , $\gamma_c \ll \Gamma$ and $\Gamma^2 \geq \Omega_0^2 \gg \Gamma\gamma_c$, where Ω_0 is the Rabi frequency corresponding to the peak value of pulse intensity. The population difference between the ground-state Zeeman sublevels and the upper state $|3\rangle$ is $\delta\rho$, which is $\delta\rho \simeq \frac{1}{3}$ for equal decay rates $\gamma_0 = \gamma$ and a weak magnetic field. In the linear limit ($\Omega^2 \ll \Delta\Gamma$) these expressions coincide with that for two-level atom presented graphically in Fig.2. In the inverse case of $\Omega^2 \gg \Delta\Gamma$ the medium becomes almost transparent near the resonance $\varepsilon = 0$, while its dispersion remains highly anomalous (Fig.3). This result differs from the well-known fact established for linear media that the optical dispersion of transparent medium is always normal [27]. The latter directly follows from Kramers-Kronig relations, that assume linearity and causality in the response of the medium. In our case this response is nonlinear and the classical Kramers-Kronig relations are no longer valid. The numerical solution of Eq.(2) in steady-state regime is shown in Fig.3. Our results given by Eqs.(19)-(22) are in excellent agreement with these calculations.

In further, we need to take into account the Doppler broadening by averaging the matrix elements ρ_{ij} over the atomic velocity distribution. Using the results of calculations performed in Appendix we finally obtain the group velocity v_{gr} and the absorption coefficient α of two polarization components of the field in the form

$$v_{gr} = \frac{c}{n_g}, \quad n_g = 1 - \frac{c\Gamma\delta\rho}{2\ell_0\Delta_D^2} \cdot \frac{1}{(b+1)^2}, \quad (23)$$

$$\alpha = \frac{1}{\ell_0} \cdot \frac{\Gamma^2\delta\rho}{\Delta_D^2} \cdot \frac{1}{b(b+1)}, \quad (24)$$

where b is given by Eq.(A.9). As it follows from Eq.(23), the group velocity index n_g reaches its maximum at the peak value of light intensity. As a result, more intense parts of the pulse move slower that leads to the steepening of the trailing edge of the pulse. Also, notice that in the absence of external magnetic field, when $\Delta = 0$, the susceptibilities χ_i vanish due to complete population trapping and the pulse moves with the light vacuum velocity c .

The results of numerical integration of Eq.(13) for pulse propagation using Eqs.(23) and (24) are presented in the next section.

Now, having the solution for susceptibilities Eqs.(A.6)-(A.8), we can find the upper bound of the cell length from the conditions (17) and (18). The maximal value $|\partial^2\chi/\partial\omega^2|_{max} = N\mu^2\delta\rho/4\hbar\Delta_D^2\Gamma$ occurs at $\Omega^2 = \Delta\Gamma$. Substituting it into Eq.(18) we have

$$L_1 = \frac{32\pi\Delta_D^2}{3N\lambda^2\Gamma\gamma\delta\rho}, \quad (25)$$

where μ^2 is expressed by the radiative decay rate $\gamma = 32\pi^3\mu^2/3\hbar\lambda^3$ and λ is the wavelength of atomic transition.

The condition (18) can be rewritten in the form

$$\Delta\tau \ll \frac{1}{\Gamma}, \quad (26)$$

where

$$\Delta\tau = 2\pi\omega\Gamma \left| \frac{\partial^2\chi}{\partial\omega^2} \right| \cdot \frac{L}{c}, \quad (27)$$

is the amount of spreading experienced by a pulse, when traveling through a medium with the length L . Thus, condition (26) ensures the truly observable steepening of the backward edge of light-pulse without its distortion.

In order to find the upper bound for the cell length from (17) we consider the situation where the absorption is absent. In this case the reduced equation (13) has simple wave solution in the form

$$I(z, t) = I_{in}(t - z/v_g), \quad (28)$$

where $I_{in}(z, t)$ is given in Eq.(16). Since at the trailing edge $dI/dt < 0$, from Eq.(27) and (17) follows

$$L \leq L_2 = \frac{2\ell_0\tau\Delta_D^2}{\Gamma\delta\rho} \cdot \frac{(b+1)^3}{b}. \quad (29)$$

Note that Eq.(29) offers the most stringent restriction at the peak intensity where b is close to the unity.

The last criterion is that $\Delta\tau$ should be small as compared to the group-advance time T_{ad} , $\Delta\tau \ll T_{ad}$. Using Eqs.(15) and (27) and solutions Eqs.(24-26) we obtain

$$\frac{\Gamma\Omega^2\delta\rho}{\Delta\Delta_D^2} \frac{2b+1}{b^2(b+1)} \ll 1 \quad (30)$$

One can easily show that this condition fails only for sufficiently small $\Omega \sim \sqrt{\Delta\Gamma}$, so that there is no reason to consider this complication here.

It must be also noted that for the group-advance to be observable, it is sufficient that T_{ad} is large with respect to the resolution time of interferometric detection, being at the same time much smaller than the pulse width τ^{-1} , as it was in the recent experiment [13].

3 Numerical results and discussion

Here we give results of numerical calculations based on the equations derived in the preceding section and discuss the relevant physics.

In our simulations for the model of atomic system we have chosen parameters corresponding to the D_1 absorption line of ^{87}Rb . It is worth noting that a four-state system has been employed in [25] for investigation of nonlinear magneto-optical effects in rubidium. It has been shown that this simplified model, with well-chosen parameters, represents the qualitative physics quite well [25]. In our case the total decay rate of the upper level $|3\rangle$ is chosen $2\Gamma = 2\pi \times 5 \cdot 10^6 \text{ s}^{-1}$, the wavelength of optical transitions $\lambda = 800 \text{ nm}$, and the inhomogeneous Doppler broadening width $\Delta_D \simeq 50 \Gamma$. For the atomic number density $N = 2 \cdot 10^{12} \text{ cm}^{-3}$ we have $\ell_0 \simeq 1.25 \cdot 10^{-4} \text{ cm}$. The external magnetic field is taken $B = 30 \text{ mG}$, which corresponds to $\Delta = 0.002 \Gamma$ for the ground-state level of rubidium. The peak value of Rabi frequency of the field is chosen to obey the condition $\Omega_0^2 = 3 \Delta \Delta_D$, i.e. $\Omega_0 = 0.6 \Gamma$ ($I_0 = 5 \text{ mW/cm}^2$), which is below the saturating value for a two-level atom $\Omega_s = 2 \Gamma$. The Zeeman coherence relaxation rate γ_c is attributed to the collisional (in the presence of buffer gas) and time-of-flight broadening and is taken $\gamma_c \leq 10^{-4} \Gamma$. Then, for initial pulse duration $\tau = 3 \mu\text{s}$ and population difference $\Delta\rho \simeq 0.25$ the upper bounds of the sample length are estimated from Eqs.(25) and (29) as $L_1 \simeq 4 \cdot 10^4 \text{ cm}$ and $L_2 \simeq 400 \text{ cm}$, respectively. This means that in the cell with a length of a few centimeters the superluminal effects including the pulse self-steepening can be easily observed with negligible pulse distortion.

In Fig.4 we plot the absorption of the pulse and the group-advance time calculated from Eqs.(24) and (15) as a function of the pulse intensity for the set of parameters given above.

It is apparent that the pulse peak is advanced with respect to the same pulse traveling in the vacuum approximately fifty times, that for $L = 6\text{ cm}$ corresponds to $T_{ad} \simeq 10\text{ ns}$. The advance time increases towards the pulse wings, and it is about 70 ns for the intensity $I \sim 0.1 I_0$. Since the absorption is strongly reduced around the pulse peak, where the EIT conditions

$$\Omega_0^2 \gg \Delta\Delta_D, \gamma_c(\Delta_D + \Gamma), \quad (31)$$

are established, the group-advance time should be easily observed by nanosecond resolution time.

As an illustration, in Fig.5 we give a space-time plot of solution to Eq.(13) for the initial Gaussian pulse with duration $\tau \simeq 1\Gamma^{-1}$. The group-velocity is negative in the medium. This effect appears as a "back-on-time" motion of the pulse. The formation of sharp back front of the pulse to the end of the cell is well visible (Fig.5).

In order to reconstruct the superluminal propagation in details we present in Fig.6 the pulse motion in the form of time-sequence graphs. At first, before the incident pulse enters the medium, a weak pulse is created at the output. Then, this peak increases in time and eventually splits into forward- and backward-moving pulses with very sharp trailing edges. The first of them continues to move in a vacuum with velocity c , and after a long time it represents the final pulse. The second pulse exhibits, however, an unusual behavior. It increases while traveling through the absorbing medium. Nevertheless, here there is no inconsistency with the energy conservation law. Firstly, the velocity of energy transport defined as $v_E = \overline{S}/\overline{W}$, where \overline{S} and \overline{W} are the energy flux and field energy densities averaged over a period, is always less than c , as is shown in [28]. Secondly, the increment of the medium energy in the presence of light field is proportional to $\partial(\omega n)/\partial\omega \cdot |E|^2$ [27] and is negative for anomalous-dispersive media. Obviously this energy cannot be stored in the medium and it is transformed into the backward-moving wave. However, this takes place until the peak of incident pulse enters the medium. After that, the real absorption of the light pulse results in a cancellation of backward wave at the entrance of the cell.

In Eq.(13) the nonlinear absorption and intensity-dependent group-velocity are responsible for the reshaping of pulse. In order to demonstrate the influence of the two mechanisms separately we solved Eq.(13) in a hypothetical case of nonlinear absorption, assuming that the group-velocity is independent on the intensity of light. Setting $b=0$ in Eq.(23), we calculated a propagation of Gaussian pulse with the same set of parameters. The results depicted in Fig.7 show that in this case the final pulse is built up much earlier than in the case of nonlinear group-velocity and, what is most important, it preserves the shape and width of incident pulse. A slight decrease of absorption is observed also.

4 Summary

In this paper we analyzed the superluminal propagation of light-pulse in a nonlinear medium and showed that necessary conditions for these effects to be observable are realized in a three-level Λ -system interacting with a linearly polarized laser beam in the presence of a static magnetic field. It is highly important that the nonlinearity of refractive index of the medium arises in low power regime, when all other nonlinear processes are negligible. Our results demonstrate that the light-induced Zeeman coherence cancels the resonant absorption of the medium almost completely, but it preserves the dispersion anomalous and very high. As a result, the transparent propagation of light pulse with a negative group-velocity, which is nonlinear in the light intensity, is predicted. This leads to the formation of extremely sharp trailing edge

and to the lengthening of the leading edge of the pulse. Such a behavior is inverse to the case of nonlinear propagation of the pulse in a medium with normal dispersion. The predicted effect is the most striking manifestation of superluminality and it can be easily observed in the well known schemes that have been used for studying the nonlinear magneto-optical rotation.

The discussion of many questions remained behind the scope of this paper. In particular, we have not given due attention to the proof of the fact that the predicted effect does not violate the causality. Here we note only that the proof is carried out in the same manner as in previous studies of superluminal propagation [5]. Further, for real atomic systems the complete energy state description of the multilevel structure should be included. This question requires a careful examination and it is in current study, the results of which will be presented in the next publication.

Acknowledgments

This work was supported by NFSAT-CRDF Grant No PH-071-02 (12015) and in part by the Government of the Republic of Armenia (Scientific Project No.1304).

Appendix

Here we calculate the nonlinear group-velocity of light pulse propagating through a Doppler broadened atomic medium. The cases of two-level atom and three-state Λ -system are considered. In order to obtain the simple analytical expressions, when averaging the group velocities over the atomic thermal motion, we approximate the usual Gaussian distribution of atomic velocity with Lorentzian function $W(v) = \Delta_D/\pi[\Delta_D^2 + (kv)^2]$, where $2\Delta_D$ is full width half maximum of Doppler broadening.

In the case of two-level atom the imaginary and real parts of the susceptibility of medium are given by

$$\Im \chi = N\mu^2\Gamma/\hbar (\Gamma^2 + \varepsilon^2 + 2\Omega^2), \quad (\text{A.1})$$

$$\Re \chi = N\mu^2\varepsilon/\hbar (\Gamma^2 + \varepsilon^2 + 2\Omega^2), \quad (\text{A.2})$$

where $\varepsilon = \omega_{at} - \omega + kv$, and Ω is the Rabi frequency of the field, which couples the upper and lower levels of the atom. Straightforward calculation of the velocity-averaged susceptibilities in the first order of $\Delta\omega = \omega - \omega_{at}$ gives

$$\langle \Im \chi \rangle = \frac{N\mu^2\Gamma}{\hbar b_0(b_0 + \Delta_D)}, \quad (\text{A.3})$$

$$\langle \Re \chi \rangle = -\frac{N\mu^2}{\hbar(b_0 + \Delta_D)^2}\Delta\omega, \quad (\text{A.4})$$

where $b_0 = (\Gamma^2 + 2\Omega^2)^{1/2}$. For the group-velocity of light pulse from Eq.(A.4) we find

$$v_{gr} = c \left(1 + 2\pi\omega \frac{\partial \langle \Re \chi \rangle}{\partial \omega} \right)^{-1} \approx -\frac{c\hbar(b_0 + \Delta_D)^2}{N\omega\mu^2}. \quad (\text{A.5})$$

Similarly, for the case of three-level Λ -atom, from Eqs.(19)-(22) we have

$$\langle \Im \chi_i \rangle = \frac{N\mu^2\Gamma}{\hbar\Delta_D^2} \cdot \frac{\delta\rho}{b(b+1)} \cdot \left[1 - \frac{2b+1}{4\Delta_D^2 b^2(b+1)}\Delta\omega^2 + \dots \right], \quad (\text{A.6})$$

$$\langle \Re \chi_1 \rangle = -\frac{N\mu^2}{\hbar\Delta_D^2} \cdot \frac{\delta\rho}{b+1} \cdot \left[\frac{\Omega^2}{qb\Delta} + \frac{\Delta\omega}{b+1} - \frac{\Omega^2}{2q\Delta\Delta_D^2} \cdot \frac{2b+1}{b^2(b+1)^2} \cdot \Delta\omega^2 + \dots \right], \quad (\text{A.7})$$

$$\langle \Re \chi_2 \rangle = \Re \chi_1(\Omega^2 \rightarrow -\Omega^2), \quad (\text{A.8})$$

where

$$b = \frac{\sqrt{\Delta^2\Gamma^2 + \Omega^4 q^{-1}}}{\Delta\Delta_D}. \quad (\text{A.9})$$

Correspondingly, for the group velocity of polarization components of the field is obtained in the form of Eq.(23). The comparison of Eqs.(A.5) and (23) shows that, for the case of two-level atom, the dependence of v_{gr} on light intensity appears at $\Omega \geq \Delta_D \gg \Gamma$, whereas in a three-level Λ -system it is achieved at much smaller values of $\Omega \geq (\Delta\Delta_D)^{\frac{1}{2}}$.

References

- [1] L. Brillouin, *Wave Propagation and Group Velocity*, (Academic, NY, 1960).
- [2] M. Born and E. Wolf, *Principles of Optics*, (Pergamon, Oxford, 1975), p. 23.
- [3] J. D. Jackson, *Classical Electrodynamics*, (Wiley, NY, 1975), p. 302.
- [4] C. G. B. Garrett and D. E. McCumber, *Phys. Rev.* **A1**, 305 (1970).
- [5] G. Diener, *Phys. Lett.* **A223**, 327 (1996).
- [6] S. Chu and S. Wong, *Phys. Rev. Lett.* **48**, 738 (1982).
- [7] B. Segard and B. Macke, *Phys. Lett.* **A109**, 213 (1985).
- [8] D. L. Fisher, T. Tajima, M. C. Downer, and C. W. Siders, *Phys. Rev* **E51**, 4860 (1995).
- [9] N. G. Basov *et al.*, *Zh. Eksp. Theor. Fiz.* **50**, 23 (1966) (*Sov. Phys. JETP* **23**, 16 (1966)).
- [10] A. M. Steinberg, P. G. Kwiat, and R. Y. Chiao, *Phys. Rev. Lett.* **71**, 708 (1993).
- [11] A. M. Steinberg and R. Y. Chiao, *Phys. Rev.* **A49**, 2071 (1994).
- [12] E.L. Bolda, J.C. Garrison, and R. Y. Chiao, *Phys. Rev.* **A49**, 2938 (1994).
- [13] A. Dogariu, A. Kuzmich, and L. J. Wang, *Phys. Rev.* **A63**, 053806 (2001); L. J. Wang, A. Kuzmich, and A. Dogariu, *Nature (London)* **406**, 277 (2000).
- [14] R. Y. Chiao, *Phys. Rev.* **A48**, R 34 (1993).
- [15] L. V. Hau, S. E. Harris, Z. Dutton, and C. H. Behroozi, *Nature (London)* **397**, 594 (1999).
- [16] M. M. Kash *et al.*, *Phys. Rev. Lett.* **82**, 5229 (1999).
- [17] D. Budker, D. F. Kimball, S. M. Pochester, and V. V. Yashchuk, *Phys. Rev. Lett.* **83**, 1767 (1999).
- [18] S. E. Harris, *Phys. Today* **50(7)**, 36 (1997).
- [19] A. M. Akulshin, S. Barreiro, and A. Lezama, *Phys. Rev.* **A57**, 2996 (1998).

- [20] A. Lezama, S. Barreiro, and A. M. Akulshin, *Phys. Rev.* **A59**, 4732 (1999).
- [21] D. Grischkowsky, *Phys. Rev.* **A7**, 2096 (1973).
- [22] D. Grischkowsky, E. Courtens and J. A. Armstrong, *Phys. Rev. Lett.* **31**, 422 (1973).
- [23] D. Budker *et al.*, *Resonant nonlinear magneto-optical effects in atoms*, eprint-physics/0203077, 2002.
- [24] D. Budker, V. Yashchuk, and M. Zolotarev, *Phys. Rev. Lett.* **81**, 5788 (1998).
- [25] V. A. Sautenkov *et al.*, *Phys. Rev.* **A62**, 023810 (2000).
- [26] R. Y. Chiao and A. M. Steinberg, *In Progress in Optics* edited by E. Walf (Elsevier, Amsterdam, 1997), p. 345.
- [27] L. D. Landau and E. M. Lifshitz, *Electrodynamics of Continuous Media* (Pergamon, Oxford, 1960).
- [28] G. Diener, *Phys. Lett.* **A235**, 118 (1997).

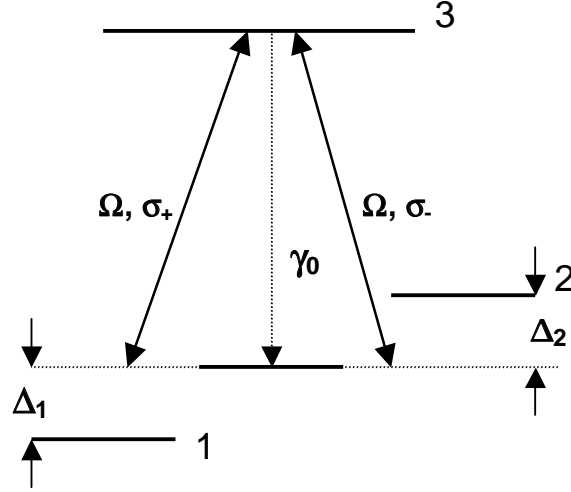


Figure 1: Open Λ -configuration for studying the nonlinear superluminal light propagation. σ_{\pm} are components of a linearly polarized laser field with Rabi frequency Ω coupling the level $|3\rangle$ with $|1\rangle$ and $|2\rangle$, respectively. The Zeeman shift of ground-state sublevels $\Delta_{1,2} = \mp\Delta$ is induced by the longitudinal magnetic field B . Radiative decay from $|3\rangle$ to $|1\rangle$ and $|2\rangle$ goes at rate γ and the outside with the rate γ_0 .

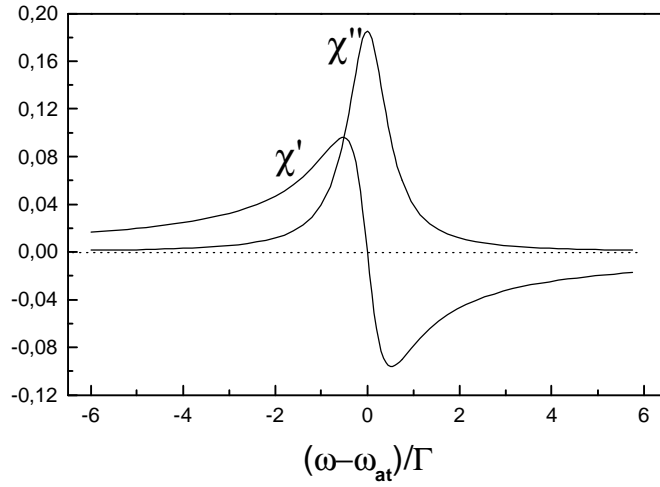


Figure 2: Real (χ') and imaginary (χ'') parts of the susceptibility of two-level atom as a function of the atom-field detuning $\varepsilon = \omega - \omega_{at}$ in units of Γ .

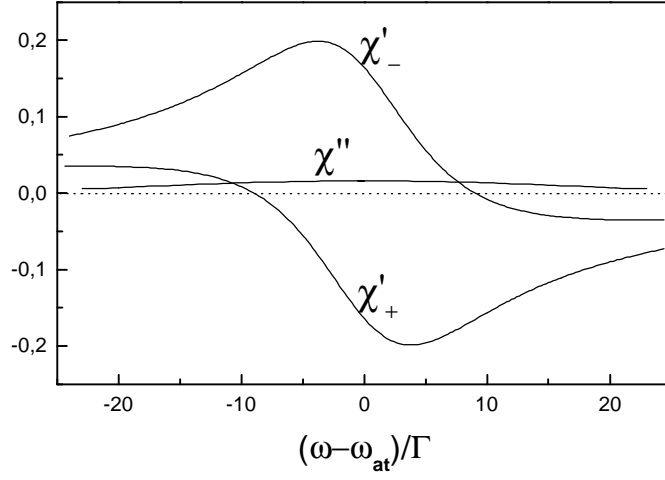


Figure 3: Imaginary (χ'') and real (χ') parts of susceptibilities at σ_+ and σ_- transitions in a Λ -atom as a function of $\varepsilon = \omega - \omega_{at}$ for $\Omega_0 = 0.3\Gamma$, $\Delta = 0.01\Gamma$, $\gamma_c = 10^{-4}\Gamma$. Doppler broadening is neglected.

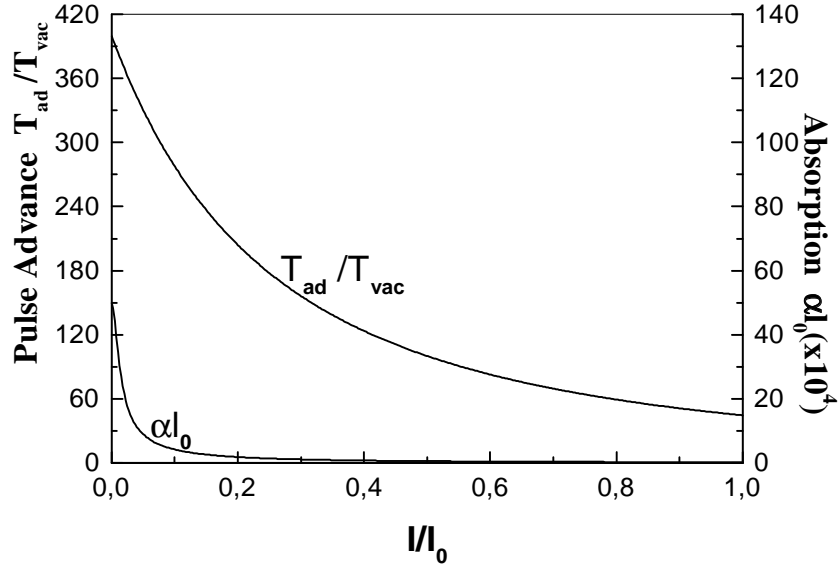


Figure 4: Absorption α (in units of ℓ_0^{-1}) and group-advance time T_{at} (in units of L/c) as a function of light intensity. The parameters are given in the text.

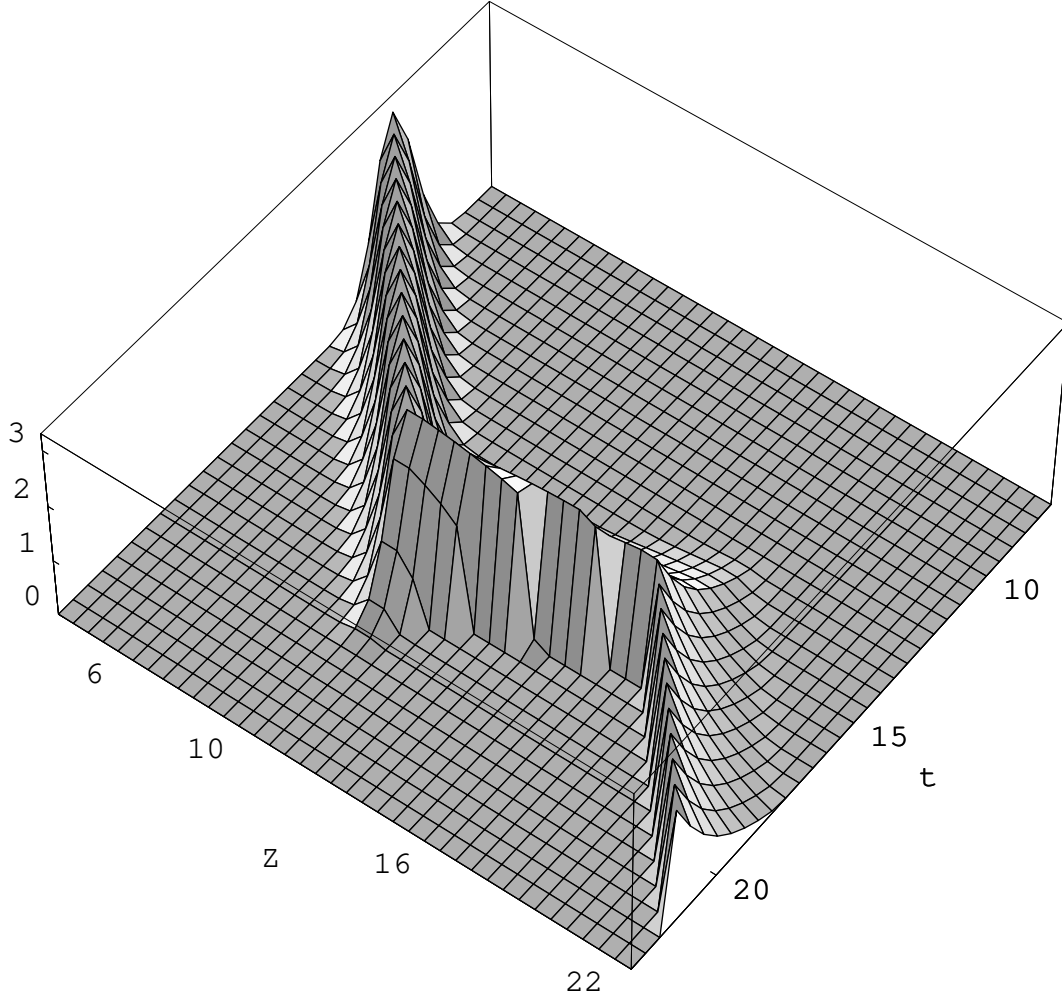


Figure 5: Space-time image of Gaussian pulse motion with initial pulse duration $\tau = 1\Gamma^{-1}$. Times are given in units of Γ^{-1} and distances in $c\Gamma^{-1}$. The medium extends from $z = 10$ to 16 . The peak of the pulse is at $z = -7$ at $t = 0$. The group velocity and absorption coefficient are calculated for the parameters given in the text.

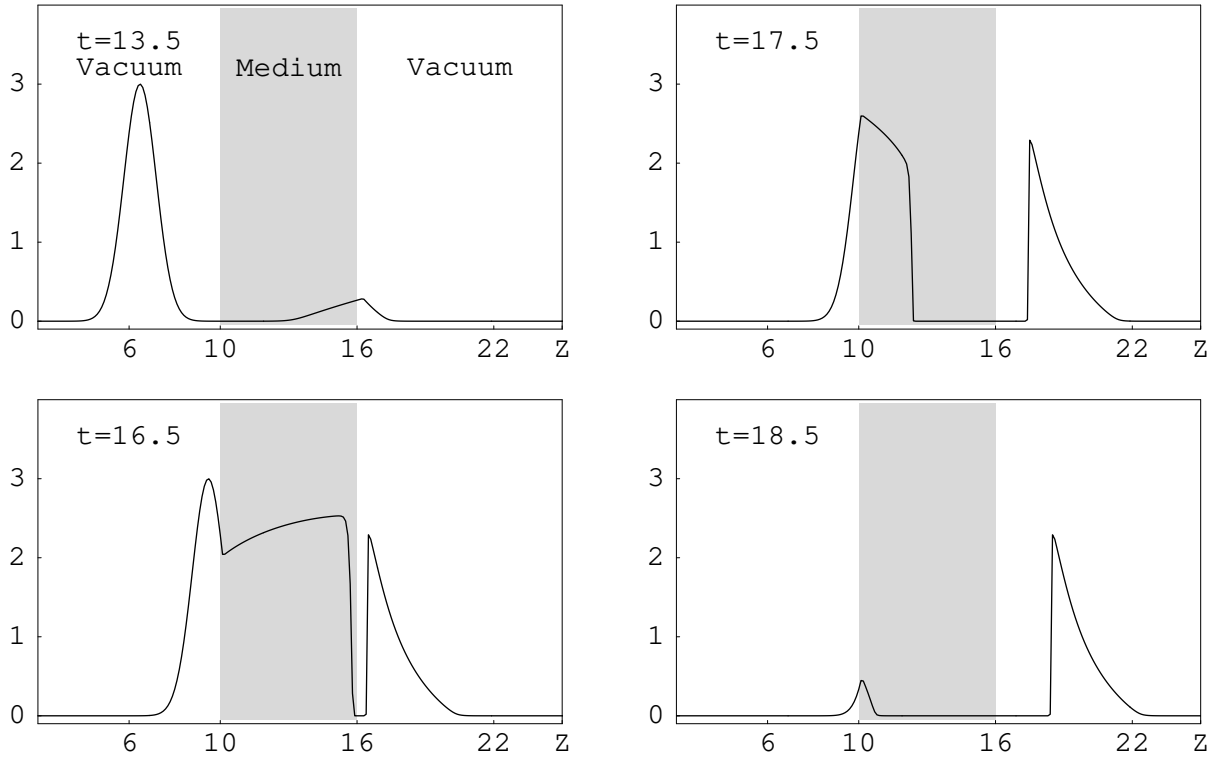


Figure 6: Diagrams of Gaussian pulse propagation corresponding to sequential instants in Fig.5.

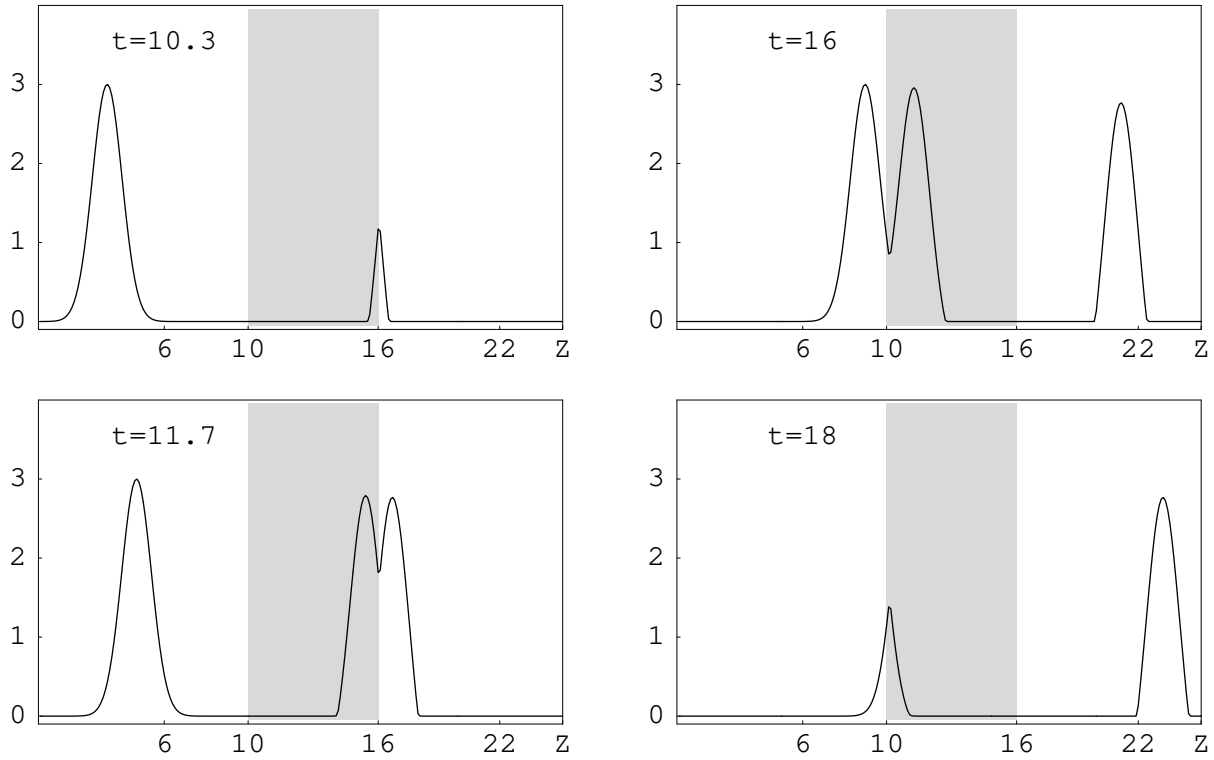


Figure 7: Same configurations as for Fig.6, but in the hypothetical case of nonlinear absorption without intensity dependence of group-velocity.