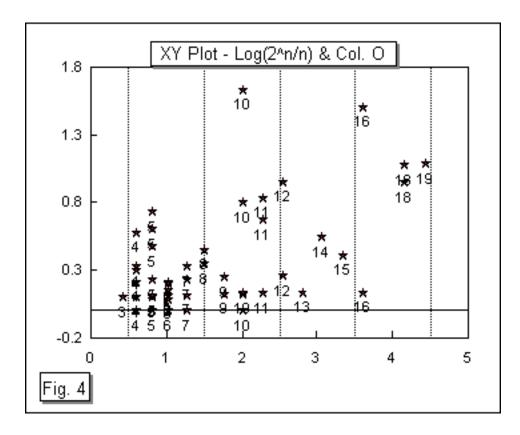
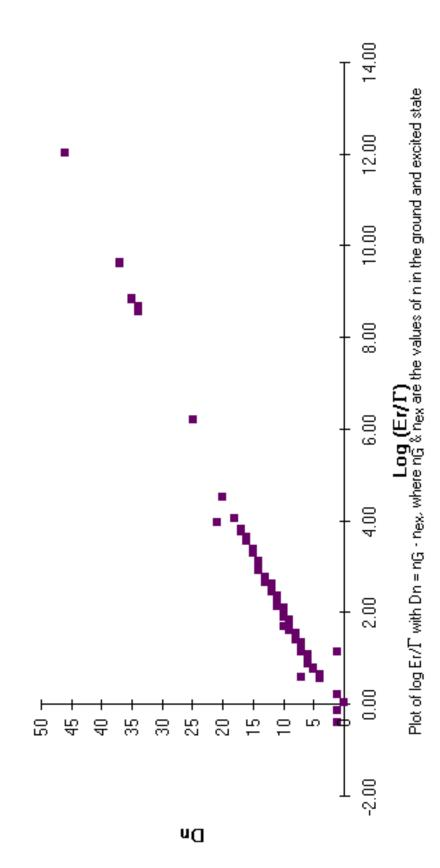
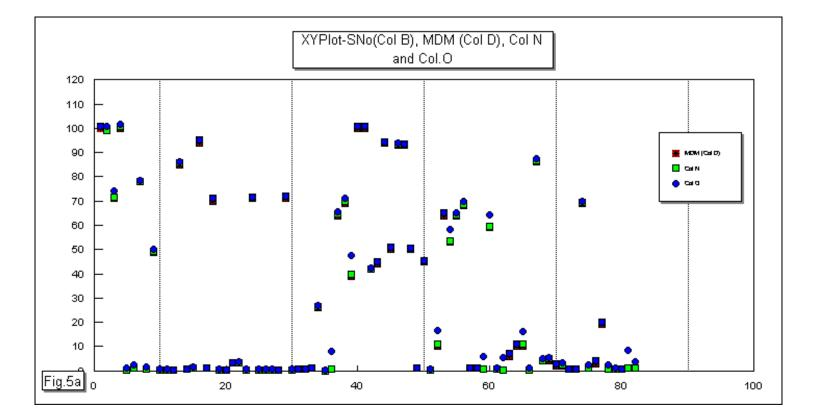
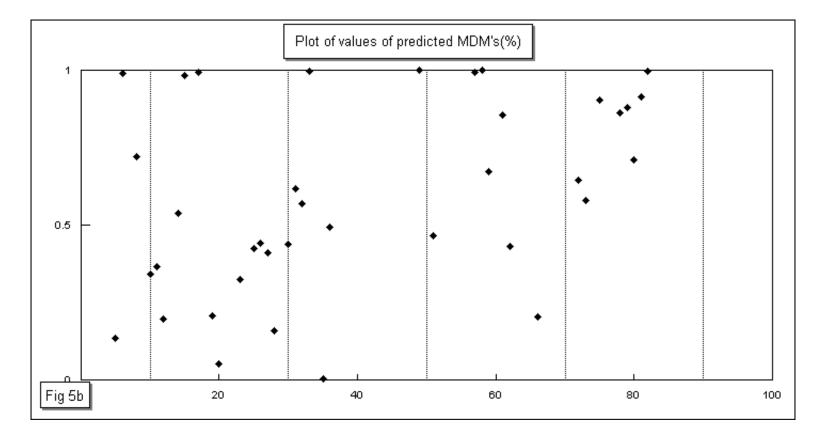


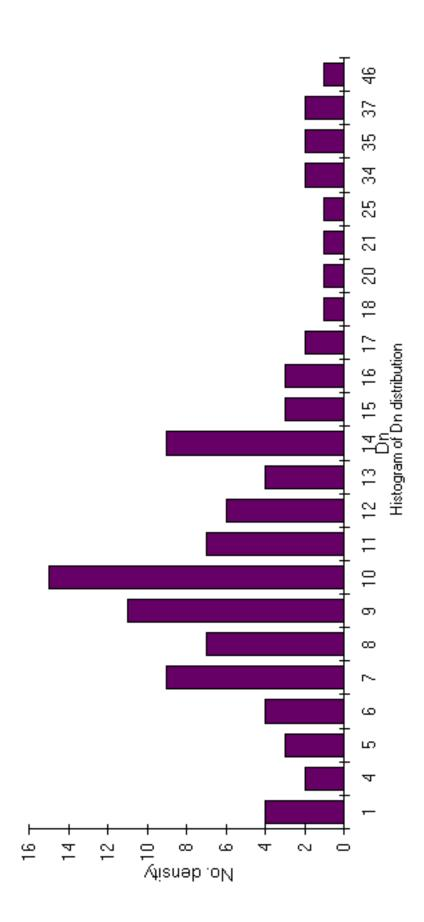
Log h/MT vs. n for elementary particles,  $\beta$  and  $\alpha$  emitters

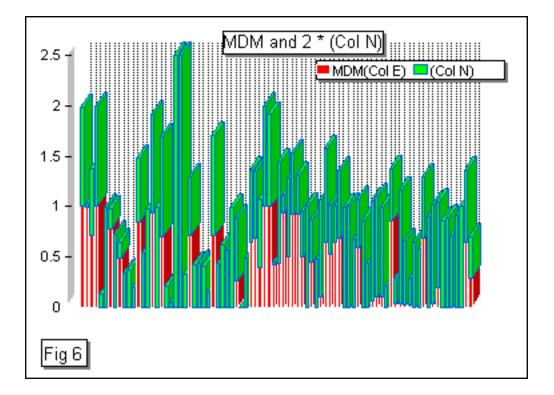


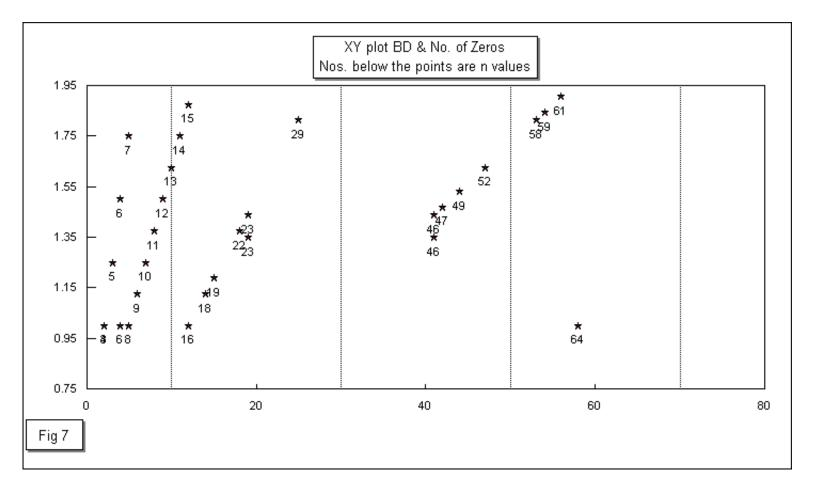












In an earlier work, several properties of fundamental particles were brought together by a simple equation based on continuity and discreteness. It is shown here, that the maximum modes of decay of all fundamental particles can also be predicted without any arbitrary parameters. The method used is to break up the mean lifetimes of particles to obtain the maximum modes of decay. This is done by using a binary expansion of  $\hbar/MT$  where M is the mass of the particle and T is the mean lifetime. The agreements between that obtained from theory and experiment are remarkable. The ordering of the flavours plays an important part in understanding the reasons for this agreement. It is shown that the Zeno effect in Quantum mechanics is connected with use of the binary series.

In an earlier review<sup>1</sup> it was shown that it was possible to systematise the mean values of half lives of all fundamental particles,  $\beta$  and  $\alpha$  emitters and obtain the half lives of iso-spin particles and in particular the half-life of the proton from the half life of the neutron which gives a value of  $5.33 \times 10^{33}$  years. It was also possible to determine the parity of  $\beta$  emitters and determine the energy levels of light nuclei. All this was possible starting from a simple nondimensional equation whose relation to Quantum Mechanics is discussed below. From the equation

$$\frac{\hbar}{MT} = \frac{n}{2^n} \\ = \frac{\Gamma}{T}$$
(1)

where

M is the mass of the concerned particle in MeV

T is the mean decay half-life

 $\hbar$  is Planck's constant/ $2\pi$  and

n is an integer

$$\Gamma$$
 (the width)  $=\frac{\hbar}{M}$ 

it is possible to obtain the values of n from known measured values of M and T. In the case of fundamental particles, M is the total mass of the decaying particle, as all this mass is converted in the decay process. In the case of  $\beta$  decay, the concerned mass in Eqn. 1 is taken as the mass of the neutron as in the Fermi theory. In the case of  $\alpha$  decay, the mass is taken as the equivalent of the binding energy of the nucleus that decays.

We define a quantity  $p = \log 2^n/n$  (log to base 10). It is an interesting quantity in that, for certain values of n, p becomes close to prime numbers and the departures of the values of p, i.e. $(p - p_o)$  from the values of the exact primes, give rise to partity in  $\beta$  decay and the flavours of fundamental particles<sup>2</sup>. The plot of log  $Er/\Gamma$  where Er is the energy levels of width  $\Gamma$ , against Dn, which is the difference of the n's obtained from Eqn. 1 from the ground state to the excited state, suggests that the energies transferred to the levels correspond to the masses of light mesons.

The *n*-values for iso-spin singlets and neutral members of the iso-spin triplets belonging to SU3 octets are found to be related to each other through some periodicity. The following equations show that  $\pi^0\eta$  for pseudoscalar mesonic octet,  $\rho^0\omega$  for vector mesonic octet and  $\Sigma^0$ ,  $\Lambda$  for  $\frac{1}{2}^+$  octet are examples of such pairs with iso-spin with  $I_3=0$  which show the following regularities:

$$n_{\pi 0} - n = 2^2 + 1; n_{\rho 0} - n_{\omega} = 2^2 + 1; n_f - n_a = 2^2 + 1; n_\Lambda - n_{\Sigma_0} = 2^5 + 1$$

The others show a different kind of periodicity. The two different kinds of sym-

metries can be combined to give a more general result through the relation

$$\Delta n = 2^q + \Delta l$$

where  $\Delta n$  and  $\Delta I$  represent the differences in the integer and iso-spin values. The regularities found in the *n* differences, point out to the quantisation of the  $\Gamma/M$  ratios for the iso-spin levels, which can be written as

$$\left[\frac{MT}{\hbar}\right]_{n+a} = k \left[\frac{MT}{\hbar}\right]_n$$

where n and  $\alpha$  are integers i.e.  $k = [n/(n + \alpha)] 2^{\alpha}$  which is true only when n + a = 2q for every  $q \leq \alpha$ . The quantisation of iso-spins suggest k should be an integer.

From this, it can be shown that for  $\Sigma^{\pm}$ , n = 54,  $\alpha = 10$ , q = 6 but for  $\Sigma_0$ , q = 5,  $\alpha = 10$ , n = 22 which matches with the value of n for  $\Sigma_0$ . A similar quantification can be made to  $\pi^{\pm}$  and  $\pi^0$  and several other iso-spin cases including that of the proton. All this is described in the review by Ramanna and Sharma<sup>1</sup> but a summary is given here for the sake of completeness. The figures in Appendix 1 give some more successes of the theory.

The method for determining the decay modes of fundamental particles is to consider a quantity  $\hbar/MT$  and expand it into a binary series. Each dimensionless quantity,  $\hbar/MT$  which is always less than 1, is converted to the sum of binary decimals. The series comes out with many zeros followed by a combination of 1's and 0's. The infinite number of zeros which follows the set between the 1's have no particular significance.

As shown earlier<sup>1</sup>  $\hbar/MT$  can be written as a binary decimal as follows :

$$\frac{\hbar}{MT} = \left(a_1 \cdot 1 + a_2 \cdot \frac{1}{2} + a_3 \cdot \frac{1}{4} + a_4 \cdot \frac{1}{8} \cdots + a_n \cdot \frac{1}{2^n} \cdots + \infty\right)$$
(2)

where the a's are either 0's or 1's.

In this paper it is shown that the maximum modes of decay can be obtained with only a knowledge of M and T through the binary splitting of  $\hbar/MT$ . Table 1 (Col. C) gives the value of n for all particles as derived from eqn. 1, from published data<sup>3</sup>.

The number of zeros, H in the binary expansion (Col. H) which precede the 1's is shown to be related to particle flavours<sup>1</sup> and is close to the value of n. The combination of the 1's and 0's, converted to ordinary decimals are tabulated as Bin Dec (BD) and shown in Col. J.

We can write e.g. for the  $\pi^{\pm}$  meson

$$\log \frac{n}{2^n} = (.00\cdots 53Zeros) \cdot 2^{-54} \cdot \cdots) \cdot (11101000\cdots)$$
$$= 2^{-54} \left(1 + \frac{1}{2} + \frac{1}{4} + 0 + \frac{1}{16}\cdots\right)$$

where the number of zeros (Z) is 53. It is shown below that the expression

$$(H_m - H_{m-1})\log 2 + \log\left(\frac{BD_m}{BD_{m-1}}\right) \tag{3}$$

where  $H_m$  is the number of zeros for the n<sup>th</sup> meson arranged according to flavours (Col. *B*), gives the maximum decay modes (MDM) of the particles .

Since  $p = n \log 2 - \log n$ , the sequential differences can be written as

$$(p_m - p_{m-1}) = \log 2 - \log \frac{n_m}{n_{m-1}} \tag{4}$$

which shows that it is similar in form with expression (3)

It was noticed purely empirically, that the differences in  $(\log M)/BD$  from 1, ordered according to flavours, given in Col. K are in good agreement to the measured MDM's. The consecutive absolute differences (Col. N) are given by,

$$1 - \left[\frac{(\log M_m)}{(BD_m)} - \frac{(\log M_{(m-1)})}{(BD_{(m-1)})}\right]$$
(5)

where M is the mass of the particle in MeV and m is the serial number of the particles ordered according to n's in flavours, i.e. serial nos. (S.No.) (Col. B). The empirical Eqn. (5) is given here to show the dependence of the MDM's on mass differences.

Fig 1 is an XY plots of Col. O and Col. N which relates  $\exp^n(3)$  and (5)

Fig 2 is an XY plot of MDM (Col. D) and Col. N which relates the experimental values of MDM (exp<sup>n</sup>) with exp<sup>n</sup> (5)

Fig 3 is an XY plot of MDM (Col. D) and Col. O relates MDM with  $\exp^{n}(3)$ 

Fig 4 is an XY plot of  $p(\log(2^n/n))$  and Col. O relates  $\exp^n s(3)$  and (4).

These figures do not show any immediate order but they are, however, identical as seen from the LINE plot in fig 5a. The rearrangement takes place when the concerned values of n are shifted to agree with the appropriate n ordering for that XY plots. Figure 6 gives the same information as fig (5a) but shows the possibility of predicting the MDM values of those particles for which no measurement exists. For those which have a measured value two shades are seen, but for those which have no measured values only one shade is seen corresponding to the theoretical values (Col. O) (multiplied by 2 to bring out the differences). The predicted values of MDMs for these particles are comparatively small, showing that it is difficult to measure their MDM's. Figure (5b) gives the predicted values of the MDM for only those mesons whose values are not available.

The agreement between the measured values and those obtained from the empirical expression (4) equation as well as that obtained from the binary series is striking. In Fig 7 the XY plot between BD and number of zeros Z is given, the numbers along the points are the corresponding values of n. They are seen to be arranged according to favours.

By equating (3) and (5), one gets the equation

$$1 - \left[\log\left(\frac{M_m}{BD_{m-1}}\right) - \log\frac{M_{m-1}}{BD_{m-1}} = (H_m - H_{m+1})\log 2 - \log\frac{BD_m}{\log BD_{m-1}}\right]$$
(6)

showing that the difference of the log of the mass is empirically connected to the binary expansion.

The use of the binary series to determine the break up of the mean life can also be used to connect it to the Zeno effect in  $QM^4$ . Each entry of 1 or 0 can be

looked as an interaction in time with the system and thus acts like a mathematical clock whose time widths can be varied.

Writing (1) as  $1/T = M/\hbar(\Sigma)$  where  $\Sigma$  is the binary series, we connect it with the probability of survival of a decaying system  $p_N$ . After an N number of observations in a finite time T at intervals of  $\Delta t$  we can write that

$$P_N = \left[1 - \left(\frac{C}{4N^2}\right)\right]^N$$

where C is a constant and  $N = T\Delta t$ .

We also know that **time** is a continuous element and we define its continuous nature as was done by Cantor<sup>5</sup>. The Cantor theorem which is of great generality states that given a set A, it is possible to construct another set B with a greater cardinal number. If A consists of three numbers, then B consists of  $2^3$  numbers and in general for every N there is associated a set of values which corresponds to the continuous elements i.e.  $2^N$ , a fact used in the formulation of eqn. (1). The Cantor theorem further states that if a set contains N elements where the N's are positive integers, then there exists a set B with  $2^N$  elements and if Aconsists of all positive integers, B is equivalent to the continuum of real numbers from 0 to 1. Thus for a continuum of time which is always continuous even in finite intervals,  $2^N$  has to be used.

If the N's above is replaced by  $2^N$  we get the probability for survival for continuous observation and the ratios of the survival probabilities for discrete and continuous parameters can be written as

$$\frac{\log p_{\text{sur}}^{\text{discrete}}}{\log p_{\text{sur}}^{\text{continuous}}} = \frac{N \log[1 - C/4N^2]}{2^N \log[1 - C/4 \cdot (2^N)^2]}$$
$$= \frac{N}{2^N} \cdot \alpha \tag{7}$$

To a first order we can write the nonsurvival probability as  $pNON_{sur} = log (1 - pNON_{sur}) = log p_{sur}$  The ratio of the **non-survival** probabilities, if  $\alpha = 1$ , is now given by  $N/2^N$  and this is identical to the ratio  $\Gamma/T$  given in Eqn. (1), i.e.

the width divided by the mean life time. As is known the width of a spectral line is continuous in nature, whereas the energy is discrete. It is remarkable that such a simple equation as (1) is able to bring to order so many facts about fundamental particles and some allied aspects of nuclear physics. In a sense n and  $2^n$  act as "measures" of discreteness and continuity and the results obtained show, that they are well within the frame work of Quantum Mechanics.

My thanks are due to Prof. B.V Sreekantan for his continuous support and many useful discussions. I am grateful to Prof. Ramachandra for his comments on number theory and leading me to the binary decimal series. My thanks are due to Dr. Dipankar Home for his constant encouragement and his introducing me to the theory of the Zeno Quantum effect. I must thank Prof. Asoke Mitra for his valuable comments at various stages of the work. I am also thankful to Prof. C.V. Sundaram for many useful discussions. My grateful thanks are due to Mr K.S Rama Krishna and Mr. Manish Chauhan for their technical help.

## References

- 1. Raja Ramanna and Anju Sharma Current Science, 1997, 73, pp.1083-1097.
- 2. Raja Ramanna, Current Science, 1998, 75, pp.183-186.
- 3. Review of Particle Properties, *Physical Review*, 1994, **D50**, Part I.
- Dipankar Home, Conceptual Foundations of Quantum Mechanics-An overview from modern perspectives, Plenum Press, 1998.
- Courant, R and Robbins, H., What is Mathematics: An Elementary Approach to Ideas and Methods, Oxford University Press, New York, 1978, pp.84

n 58 29 23 5 10 16 4 5 11 4 6 3 5	%MDM 100 99 71 100 78 49	$     \frac{MDM}{100}   $ 1 0.99 0.71 1 0.78 0.49	log M 3.146 3.130 3.738 3.889 3.893 3.981 3.991 3.992	$p = \left(\frac{\log 2^n}{n}\right)$ 15.6963 7.2675 5.5620 0.8062 2.0103 3.6124	Zeros 53 25 19 3 7	BIN 11101 11101 10111	Bin Dec(BD) 1.813 1.813	$\frac{F}{J}$ 1.7352 1.7264	$D = (K_{(m)} - K_{(m-1)})$ $-0.00883$ $1.04658$	Abs (L3) 0.0088	Abs(1-M)	$\begin{bmatrix} di \\ -c \\ \times \end{bmatrix}$
$\begin{array}{c} 29\\ 23\\ 5\\ 10\\ 16\\ 4\\ 5\\ 11\\ 4\\ 6\\ 3 \end{array}$	99 71 100 78	1 0.99 0.71 1 0.78	3.130 3.738 3.889 3.893 3.981 3.991	15.6963 7.2675 5.5620 0.8062 2.0103 3.6124	$25 \\ 19 \\ 3$	$\begin{array}{c} 11101 \\ 10111 \end{array}$	1.813 1.813	1.7352	$-K_{(m-1)}$ ) -0.00883		0.9912	
$\begin{array}{c} 29\\ 23\\ 5\\ 10\\ 16\\ 4\\ 5\\ 11\\ 4\\ 6\\ 3 \end{array}$	99 71 100 78	0.99 0.71 1 0.78	3.130 3.738 3.889 3.893 3.981 3.991	$7.2675 \\ 5.5620 \\ 0.8062 \\ 2.0103 \\ 3.6124$	$25 \\ 19 \\ 3$	$\begin{array}{c} 11101 \\ 10111 \end{array}$	1.813		-0.00883		0.0012	Х
$\begin{array}{c} 29\\ 23\\ 5\\ 10\\ 16\\ 4\\ 5\\ 11\\ 4\\ 6\\ 3 \end{array}$	99 71 100 78	0.99 0.71 1 0.78	3.130 3.738 3.889 3.893 3.981 3.991	$7.2675 \\ 5.5620 \\ 0.8062 \\ 2.0103 \\ 3.6124$	$25 \\ 19 \\ 3$	$\begin{array}{c} 11101 \\ 10111 \end{array}$	1.813				0.0012	
$23 \\ 5 \\ 10 \\ 16 \\ 4 \\ 5 \\ 11 \\ 4 \\ 6 \\ 3 $	71 100 78	0.71 1 0.78	3.738 3.889 3.893 3.981 3.991	$7.2675 \\ 5.5620 \\ 0.8062 \\ 2.0103 \\ 3.6124$	$25 \\ 19 \\ 3$	$\begin{array}{c} 11101 \\ 10111 \end{array}$	1.813				0.3314	4.5
$23 \\ 5 \\ 10 \\ 16 \\ 4 \\ 5 \\ 11 \\ 4 \\ 6 \\ 3 $	71 100 78	0.71 1 0.78	3.738 3.889 3.893 3.981 3.991	5.5620 0.8062 2.0103 3.6124	$\frac{19}{3}$	10111			1.04008	1.0466	0.0466	0.
$5 \\ 10 \\ 16 \\ 4 \\ 5 \\ 11 \\ 4 \\ 6 \\ 3$	100 78	1 0.78	3.889 3.893 3.981 3.991	$0.8062 \\ 2.0103 \\ 3.6124$	3		1.348	2.7730	0.33820	0.3382	0.6618	2.3
$     \begin{array}{r}       10 \\       16 \\       4 \\       5 \\       11 \\       4 \\       6 \\       3     \end{array} $	78		$3.893 \\ 3.981 \\ 3.991$	2.0103 3.6124		101	1.25	3.1112	0.00320	0.0032	0.9968	0.6
$     \begin{array}{r}       16 \\       4 \\       5 \\       11 \\       4 \\       6 \\       3     \end{array} $			$3.981 \\ 3.991$	3.6124	1	101	1.25	3.1144	0.86660	0.8666	0.1334	0.8
$5 \\ 11 \\ 4 \\ 6 \\ 3$					12	1	1	3.9810	0.01000	0.0100	0.9900	1.5
11 4 6 3				0.6021	2	1	1	3.9910	-0.79740	0.7974	0.2026	0.1
11 4 6 3	49	0.49		0.8062	3	101	1.25	3.1936	-0.27869	0.2787	0.7213	0.7
$\frac{6}{3}$			4.008	2.2699	8	1011	1.375	2.9149	1.15309	1.1531	0.1531	0.8
$\frac{6}{3}$			4.068	0.6021	2	1	1	4.0680	-1.34133	1.3413	0.3413	0.2
			4.090	1.0280	4	11	1.5	2.7267	1.36333	1.3633	0.3633	0.5
5			4.090	0.4260	2	11	1	4.0900	-0.80440	0.8044	0.1956	0.1
	85	0.85	4.107	0.8062	3	101	1.25	3.2856	0.36507	0.3651	0.6349	0.4
9			4.107	1.7550	6	1001	1.125	3.6507	0.46333	0.4633	0.5367	0.
8			4.114	1.5051	5	1	1	4.1140	-0.01700	0.0170	0.9830	0.4
4	94	0.94	4.097	0.6021	2	1	1	4.0970	0.01700	0.0170	0.9830	0.0
4			4.114	0.6021	2	1	1	4.1140	0.00700	0.0070	0.9930	0.
6	70	0.7	4.121	1.0280	4	11	1	4.1210	-0.00600	0.0060	0.9940	0.1
8			4.115	1.5051	5	1	1	4.1150	-0.79340	0.7934	0.2066	0.3
5			4.152	0.8062	3	101	1.25	3.3216	-0.94903	0.9490	0.0510	0.5
7			4.152	1.2621	5	111	1.75	2.3726	4.14600	4.1460	3.1460	0.
4			4.167	0.6021	2	1	1	4.1670	4.15000	4.1500	3.1500	0.5
9			4.179	1.7550	6	1001	1.125	3.7147	-1.32324	1.3232	0.3232	0.2
7	71	0.71	4.185	1.2621	5	111	1.75	2.3914	0.40790	0.4079	0.5921	0.1
6			4.199	1.0280	4	11	1.5	2.7993	0.57667	0.5767	0.4233	0.1
5			4.220	0.8062	3	101	1.25	3.3760	-0.56067	0.5607	0.4393	0.
6			4.223	1.0280	4	11	1.5	2.8153	1.40967	1.4097	0.4097	0.0
6			4.225	1.0280	4	11	1	4.2250	-0.84260	0.8426	0.1574	0.1
5	71	0.71	4.228	0.8062	3	101	1.25	3.3824	0.00160	0.0016	0.9984	0.0
5			4.230	0.8062	3	101	1.25	3.3840	-0.56200	0.5620	0.4380	0.
6			4.233	1.0280	4	11	1.5	2.8220	-0.38371	0.3837	0.6163	0.
7			4.267	1.2621	5	111	1.75	2.4383	0.43038	0.4304	0.5696	0.
6			4.303	1.0280	4	11	1.5	2.8687	0.00467	0.0047	0.9953	0.0
	26	0.26	4.310	1.0280	4	11	1.5	2.8733	-0.38076	0.3808	0.6192	0.
6			4.362	1.2621	5	111	1.75	2.4926	1.00263	1.0026	0.0026	0.
$\frac{6}{7}$			4.369	0.8062	3	101	1.25	3.4952	-1.49195	1.4919	0.4919	7.
6 7 6		26	26 0.26	$\begin{array}{c} 4.233 \\ 4.267 \\ 4.303 \\ 26 \\ 0.26 \\ 4.310 \\ 4.362 \end{array}$	$\begin{array}{ccccc} & 4.233 & 1.0280 \\ & 4.267 & 1.2621 \\ & 4.303 & 1.0280 \\ 26 & 0.26 & 4.310 & 1.0280 \\ & 4.362 & 1.2621 \end{array}$	$\begin{array}{cccccccccccccccccccccccccccccccccccc$						

А	В	С	D	Е	F	G	Η	Ι	J	Κ	L	М	Ν
Meson	S.No.	n	%MDM	$\frac{MDM}{100}$	$\log M$	$p = \left(\frac{\log 2^n}{n}\right)$	Zeros	BIN	Bin	$\frac{F}{J}$	$D = (K_{(m)})$	Abs $(L3)$	Abs(1-M)
									Dec(BD)		$-K_{(m-1)})$		
$K^{\pm}$	37	59	64	0.64	3.694	15.9899	54	111011	1.844	2.0033	0.27182	0.2718	0.7282
$K_s^0$	38	52	69	0.69	3.697	13.9376	47	1101	1.625	2.2751	-0.33541	0.3354	0.6646
$K_L^0$	39	61	39	0.39	3.697	16.5775	56	111101	1.906	1.9397	0.31748	0.3175	0.6825
$K^{*}(892)^{\pm}$	40	$\overline{7}$	100	1	3.950	1.2621	5	111	1.75	2.2571	0.00114	0.0011	0.9989
$K^{*}(892)^{0}$	41	$\overline{7}$	100	1	3.952	1.2621	5	111	1.75	2.2583	0.08686	0.0869	0.9131
$K_1(1270)$	42	$\overline{7}$	42	0.42	4.104	1.2621	5	111	1.75	2.3451	0.97166	0.9717	0.0283
$K_1(1400)$	43	5	44	0.44	4.146	0.8062	3	101	1.25	3.3168	0.00240	0.0024	0.9976
$K^{*}(1410)$	44	5	94	0.94	4.149	0.8062	3	101	1.25	3.3192	0.83580	0.8358	0.1642
$K_0^*(1430)$	45	4	50	0.5	4.155	0.6021	2	1	1	4.1550	-1.78071	1.7807	0.7807
$K_2^*(1430)^{\pm}$	46	$\overline{7}$	93	0.93	4.155	1.2621	5	111	1.75	2.3743	0.39571	0.3957	0.6043
$K_2^*(1430)^0$	47	6	93	0.93	4.155	1.0280	4	11	1.5	2.7700	0.61640	0.6164	0.3836
$K^{*}(1680)$	48	5	50	0.5	4.233	0.8062	3	101	1.25	3.3864	-0.55440	0.5544	0.4456
$K_2(1770)$	49	6			4.248	1.0280	4	11	1.5	2.8320	0.00000	0.0000	1.0000
$K_{3}^{*}(1780)$	50	6	45	0.45	4.248	1.0280	4	11	1.5	2.8320	0.57600	0.5760	0.4240
$K_2(1820)$	51	5			4.260	0.8062	3	101	1.25	3.4080	-0.53333	0.5333	0.4667
$K_{4}^{*}(2045)$	52	6	10	0.1	4.312	1.0280	4	11	1.5	2.8747	0.03343	0.0334	0.9666
$D^{\pm}$	53	47	64	0.64	4.272	12.4763	42	101111	1.469	2.9081	0.06130	0.0613	0.9387
$D^0$	54	46	53	0.53	4.270	12.1846	41	10111	1.438	2.9694	-0.51054	0.5105	0.4895
$D^*(2007)^0$	55	14	64	0.64	4.303	3.0683	11	111	1.75	2.4589	1.36603	1.3660	0.3660
$D^{*}(2010)^{\pm}$	56	18	68	0.68	4.303	4.1633	14	1001	1.125	3.8249	-0.31769	0.3177	0.6823
$D_1(2420)^0$	57	10			4.384	2.0103	7	101	1.25	3.5072	0.00560	0.0056	0.9944
$D_2^*(2460)^0$	58	10			4.391	2.0103	7	101	1.25	3.5128	0.00000	0.0000	1.0000
$D_2^*(2460)^{\pm}$	59	10			4.391	2.0103	7	101	1.25	3.5128	-0.32734	0.3273	0.6727
$D_2^*(2460)^{\pm}$ $D_s^{\pm}$	60	46	59	0.59	4.294	12.1846	41	10111	1.348	3.1855	-0.52454	0.5245	0.4755
$D_s^{*\pm}$	61	13			4.324	2.7994	10	1101	1.625	2.6609	-0.14378	0.1438	0.8562
$D_{s1}(2536)^{\pm}$	62	14			4.405	3.0683	11	111	1.75	2.5171	0.56777	0.5678	0.4322
$B_{\pm}$	63	49	6	0.06	4.723	13.0603	44	110001	1.531	3.0849	0.00000	0.0000	1.0000

А	В	С	D	Е	F	G	Η	Ι	J	Κ	L	Μ	Ν	(
Meson	S.No.	n	%MDM	$\frac{MDM}{100}$	log M	$p = \left(\frac{\log 2^n}{n}\right)$	Zeros	BIN	Bin	$\frac{F}{J}$	$D = (K_{(m)})$	Abs $(L3)$	Abs(1-M)	[
				100					Dec(BD)	0	$-K_{(m-1)})$			-
														2
$B_0$	64	49	10	0.1	4.723	13.0603	44	110001	1.531	3.0849	0.00523	0.0052	0.9948	(
$B_s^0$	65	49	10	0.1	4.731	13.0603	44	110001	1.531	3.0901	-0.10747	0.1075	0.8925	Ę
$\eta_c(1S)$	66	12			4.474	2.5332	9	11	1.5	2.9827	0.79764	0.7976	0.2024	0
$J/\psi(1S)$	67	19	86	0.86	4.491	4.4408	15	10011	1	3.7803	-0.48285	0.4828	0.5172	1
$\chi^{c0} 1P$	68	11	4	0.04	4.534	2.2699	8	1011	1.375	3.2975	1.24755	1.2475	0.2475	C
$\chi^{c1} 1P$	69	16	4	0.04	4.545	3.6124	12	1	1	4.5450	-2.11780	2.1178	1.1178	C
$\chi^{c2} 1P$	70	15	2	0.02	4.551	3.3394	12	1111	1.875	2.4272	1.63236	1.6324	0.6324	C
$\psi(2S)$	71	18	2	0.02	4.567	4.1633	14	1001	1.125	4.0596	-0.73156	0.7316	0.2684	C
$\psi(3770)$	72	11			4.576	2.2699	8	1011	1.375	3.3280	0.35680	0.3568	0.6432	C
$\psi(4040)$	73	10			4.606	2.0103	7	101	1.25	3.6848	0.42098	0.4210	0.5790	C
$\psi(4160)$	74	9	69	0.69	4.619	1.7550	6	1001	1.125	4.1058	-0.38978	0.3898	0.6102	0
$\psi(4415)$	75	10			4.645	2.0103	7	101	1.25	3.7160	-0.09709	0.0971	0.9029	1
$\gamma(1S)$	76	22	3	0.03	4.976	5.2802	18	1011	1.375	3.6189	0.01745	0.0175	0.9825	C
$\gamma(2S)$	77	22	19	0.19	5.000	5.2802	18	1011	1.375	3.6364	-0.14749	0.1475	0.8525	C
$\gamma(3S)$	78	23			5.017	5.5620	19	10111	1.438	3.4889	-0.13887	0.1389	0.8611	1
$\gamma(4S)$	79	12			5.025	2.5332	9	11	1.5	3.3500	-0.12040	0.1204	0.8796	(
$\gamma(10860)$	80	10			4.037	2.0103	7	101	1.25	3.2296	-0.29069	0.2907	0.7093	(
$\gamma(11020)$	81	11			4.041	2.2699	8	1011	1.375	2.9389	0.08609	0.0861	0.9139	7
$\mu$	82	64			3.025	17.4597	58	1	1	3.0250	-0.00224	0.0022	0.9978	2
au	83	45	65	0.65	4.250	11.8931	40	101101	1.406	3.0228	2.88124	2.8812	0.7119	5