International Journal of Modern Physics E © World Scientific Publishing Company

CONSTRAINING THE SKYRME EFFECTIVE INTERACTIONS AND THE NEUTRON SKIN THICKNESS OF NUCLEI USING ISOSPIN DIFFUSION DATA FROM HEAVY ION COLLISIONS

LIE-WEN CHEN

Institute of Theoretical Physics, Shanghai Jiao Tong University, Shanghai 200240, China lwchen@sjtu.edu.cn

CHE MING KO

Cyclotron Institute and Physics Department, Texas A&M University, College Station, Texas 77843-3366, USA ko@comp.tamu.edu

BAO-AN LI

Department of Physics, Texas A&M University-Commerce, Commerce, Texas 75429, and Department of Chemistry and Physics, P.O. Box 419, Arkansas State University, State University, Arkansas 72467-0419, USA Bao-An_Li@TAMU-Commerce.edu

> Received (received date) Revised (revised date)

Recent analysis of the isospin diffusion data from heavy-ion collisions based on an isospinand momentum-dependent transport model with in-medium nucleon-nucleon cross sections has led to the extraction of a value of $L = 88 \pm 25$ MeV for the slope of the nuclear symmetry energy at saturation density. This imposes stringent constraints on both the parameters in the Skyrme effective interactions and the neutron skin thickness of heavy nuclei. Among the 21 sets of Skyrme interactions commonly used in nuclear structure studies, the 4 sets SIV, SV, G_{σ} , and R_{σ} are found to give L values that are consistent with the extracted one. Further study on the correlations between the thickness of the neutron skin in finite nuclei and the nuclear matter symmetry energy in the Skyrme Hartree-Fock approach leads to predicted thickness of the neutron skin of 0.22 ± 0.04 fm for ²⁰⁸Pb, 0.29 ± 0.04 fm for ¹³²Sn, and 0.22 ± 0.04 fm for ¹²⁴Sn.

1. Introduction

The study of the equation of state (EOS) of isospin asymmetric nuclear matter, especially the nuclear symmetry energy, is currently an active field of research in nuclear physics 1,2,3,4,5,6,7,8 . Although the nuclear symmetry energy at normal nuclear matter density is known to be around 30 MeV from the empirical liquid-drop mass formula 9,10 , its values at other densities, especially at supranormal densities, are poorly known 1,2 . Advances in radioactive nuclear beam

2 LIE-WEN CHEN, CHE MING KO, and BAO-AN LI

facilities provide, however, the possibility to pin down the density dependence of the nuclear symmetry energy in heavy ion collisions induced by these nuclei 1,2,7,11,12,13,14,15,16,17,18,19,20,21,22,23,24,25,26,27,28,29,30,31,32,33,34,35. Indeed, significant progress has recently been made in extracting the information on the density dependence of nuclear symmetry energy from the isospin diffusion data in heavy-ion collisions at NSCL/MSU ^{36,37,38}. Using an isospin- and momentum-dependent IBUU04 transport model with in-medium nucleon-nucleon (NN) cross sections, the isospin diffusion data were found to be consistent with a relatively soft nuclear symmetry energy at subnormal density ³⁸.

Information on the density dependence of the nuclear symmetry energy can also be obtained from the thickness of the neutron skin in heavy nuclei as the latter is strongly correlated with the slope L of the nuclear matter symmetry energy at saturation density ^{39,40,41,42,43,4}. Because of the large uncertainties in measured neutron skin thickness of heavy nuclei, this has not been possible. Instead, studies have been carried out to use the extracted nuclear symmetry energy from the isospin diffusion data to constrain the neutron skin thickness of heavy nuclei ^{44,38}. Using the Hartree-Fock approximation with parameters fitted to the phenomenological EOS that was used in the IBUU04 transport model to describe the isospin diffusion data from NSCL/MSU, it was found that a neutron skin thickness of less than 0.15 fm ^{44,38} for ²⁰⁸Pb was incompatible with the isospin diffusion data.

In the present talk, we report our recent work on constraining the Skyrme effective interactions and the neutron skin thickness of heavy nuclei using the isospin diffusion data from heavy ion collisions 45 . Using the value of L obtained from the extracted density dependence of the nuclear symmetry energy from the isospin diffusion data, we have been able to limit the allowed parameter sets for the Skyrme interaction. Also, studying the correlation between the density dependence of the nuclear symmetry energy and the thickness of the neutron skin in a number of nuclei within the framework of the Skyrme Hartree-Fock approach further allows us to obtain stringent constraints on the neutron skin thickness of the nuclei 208 Pb, 132 Sn, and 124 Sn.

2. Nuclear symmetry energy and the Skyrme interaction

The nuclear symmetry energy $E_{\text{sym}}(\rho)$ at nuclear density ρ can be expanded around the nuclear matter saturation density ρ_0 as

$$E_{\rm sym}(\rho) = E_{\rm sym}(\rho_0) + \frac{L}{3} \left(\frac{\rho - \rho_0}{\rho_0}\right) + \frac{K_{\rm sym}}{18} \left(\frac{\rho - \rho_0}{\rho_0}\right)^2,$$
 (1)

where L and $K_{\rm sym}$ are the slope and curvature of the nuclear symmetry energy at ρ_0 , i.e.,

$$L = 3\rho_0 \frac{\partial E_{\rm sym}(\rho)}{\partial \rho}|_{\rho=\rho_0}, \ K_{\rm sym} = 9\rho_0^2 \frac{\partial^2 E_{\rm sym}(\rho)}{\partial^2 \rho}|_{\rho=\rho_0}.$$
 (2)

Constraining the Skyrme effective interactions and the neutron skin thickness of nuclei 3

The L and K_{sym} characterize the density dependence of the nuclear symmetry energy around normal nuclear matter density, and thus provide important information on the properties of nuclear symmetry energy at both high and low densities.

In the standard Skyrme Hartree-Fock approach 46,47,48,49,50,39 , the interaction is taken to be zero-range and density- and momentum-dependent with its parameters fitted to the binding energies and charge radii of a large number of nuclei in the periodic table. For infinite nuclear matter, the nuclear symmetry energy from the Skyrme interaction can be expressed as 49,50

$$E_{\rm sym}(\rho) = \frac{1}{3} \frac{\hbar^2}{2m} \left(\frac{3\pi^2}{2}\right)^{2/3} \rho^{2/3} - \frac{1}{8} t_0 (2x_0 + 1)\rho - \frac{1}{48} t_3 (2x_3 + 1)\rho^{\sigma+1} + \frac{1}{24} \left(\frac{3\pi^2}{2}\right)^{2/3} [-3t_1x_1 + (4+5x_2)t_2]\rho^{5/3},$$
(3)

where the σ , $t_0 - t_3$, and $x_0 - x_3$ are Skyrme interaction parameters.

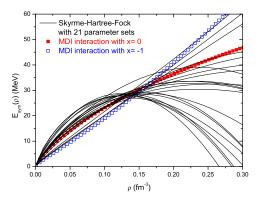


Fig. 1. (Color online) Density dependence of the nuclear symmetry energy $E_{\text{sym}}(\rho)$ for 21 sets of Skyrme interaction parameters (solid lines) as well as the MDI interaction with x = -1 (open squares) and 0 (solid squares).

Fig. 1 displays the density dependence of $E_{\text{sym}}(\rho)$ for 21 sets of Skyrme interaction parameters, i.e., SKM, SKM^{*}, RATP, SI, SII, SIII, SIV, SV, SVI, E, E_{σ}, G_{σ}, R_{σ}, Z, Z_{σ}, Z^{*}_{σ}, T, T3, SkX, SkXce, and SkXm. Values of the parameters in these Skyrme interactions can be found in Refs. ^{46,47,48}. For comparison, we also show in Fig. 1 results from the phenomenological parametrization of the momentumdependent nuclear mean-field potential based on the Gogny effective interaction ⁵¹, i.e., the MDI interactions with x = -1 (open squares) and 0 (solid squares), where different x values correspond to different density dependence of the nuclear symmetry energy but keep other properties of the nuclear EOS the same ³⁷. By comparing the isospin diffusion data from NSCL/MSU with results from the IBUU04 transport model using in-medium NN cross sections, these interactions have been shown

4 LIE-WEN CHEN, CHE MING KO, and BAO-AN LI

to give, respectively, the upper and lower bounds for the stiffness of the nuclear symmetry energy ³⁸. It is seen from Fig. 1 that the density dependence of the symmetry energy varies drastically among different interactions. Although the values of $E_{\rm sym}(\rho_0)$ are all in the small range of 26-35 MeV, the values of L and $K_{\rm sym}$ are in a much larger range of -50-100 MeV and -700-50 MeV, respectively.

3. Constraining symmetry energy from isospin diffusion data in heavy ion collisions

Nuclear symmetry energy is known to affect the diffusion of isospin in intermediateenergy heavy ion collisions. Experimentally, the degree of isospin diffusion between the projectile nucleus A and the target nucleus B can be studied via the quantity $R_i^{52,36}$,

$$R_i = \frac{2X^{A+B} - X^{A+A} - X^{B+B}}{X^{A+A} - X^{B+B}},\tag{4}$$

where X is any isospin-sensitive observable. By construction, the value of R_i is 1 (-1) for symmetric A + A (B + B) reaction. If isospin equilibrium is reached during the collision as a result of isospin diffusion, the value of R_i is about zero. In the NSCL/MSU experiments with $A = {}^{124}$ Sn and $B = {}^{112}$ Sn at a beam energy of 50 MeV/nucleon and an impact parameter about 6 fm, the isospin asymmetry of the projectile-like residue was used as the isospin tracer X^{36} . Using an isospin- and momentum-dependent IBUU04 transport model with free-space experimental NN cross sections, the dependence of R_i on the nuclear symmetry energy was studied from the average isospin asymmetry of the projectile-like residue that was calculated from nucleons with local densities higher than $\rho_0/20$ and velocities larger than 1/2the beam velocity in the center-of-mass frame ³⁷. Comparing theoretical results with experimental data has allowed us to extract a nuclear symmetry energy of $E_{\rm sym}(\rho) \approx 31.6 (\rho/\rho_0)^{1.05}$. Including also medium-dependent NN cross sections, which are important for isospin-dependent observables 38,53 , the isospin diffusion data leads to an even softer nuclear symmetry energy of $E_{\rm sym}(\rho) \approx 31.6(\rho/\rho_0)^{\gamma}$ with $\gamma \approx 0.7^{-38}$.

In Fig. 2, we show the degree of the isospin diffusion $1 - R_i$ as a function of L obtained from the IBUU04 transport model with in-medium NN cross sections and the mean-field potential based on the MDI interactions. The shaded band in Fig. 2 indicates the data from NSCL/MSU ³⁶. It is seen that the strength of isospin diffusion $1 - R_i$ decreases monotonically with decreasing value of x or increasing value of L. This is expected as the parameter L reflects the difference in the pressures on neutrons and protons. From comparison of the theoretical results with the data, we can clearly exclude the MDI interaction with x = 1 and x = -2 as they give either too large or too small a value for $1 - R_i$ compared to that of data. The range of x or L values that give values of $1 - R_i$ falling within the band of experimental values could in principle be determined in our model by detailed calculations. Instead, we determine this schematically by using the results from the four x values. For

Constraining the Skyrme effective interactions and the neutron skin thickness of nuclei 5

the centroid value of L, it is obtained from the interception of the line connecting the theoretical results at x = -1 and 0 with the central value of $1 - R_i$ data in Fig. 2, i.e., L = 88 MeV. The upper limit of L = 113 MeV is estimated from the interception of the line connecting the upper error bars of the theoretical results at x = -1 and -2 with the lower limit of the data band of $1 - R_i$. Similarly, the lower limit of L = 65 MeV is estimated from the interception of the line connecting the lower error bars of the theoretical results at x = 0 and -1 with the upper limit of the data band of $1 - R_i$. This leads to an extracted value of $L = 88 \pm 25$ MeV as shown by the solid square with error bar in Fig. 2.

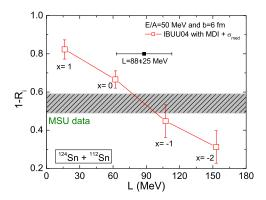


Fig. 2. (Color online) Degree of the isospin diffusion $1-R_i$ as a function of L using the MDI interaction with x = -2, -1, 0, and 1. The shaded band indicates data from NSCL/MSU ³⁶. The solid square with error bar represents $L = 88 \pm 25$ MeV.

The extracted value of $L = 88\pm 25$ MeV gives a rather stringent constraint on the density dependence of the nuclear symmetry energy and thus puts strong limitations on the nuclear effective interactions as well. For the Skyrme effective interactions shown in Fig. 1, for instance, all of those lie beyond x = 0 and x = -1 in the sub-saturation region are not consistent with the extracted value of L. Actually, we note that only 4 sets of Skyrme interactions, i.e., SIV, SV, G_{σ} , and R_{σ} , in the 21 sets of Skyrme interactions considered here have nuclear symmetry energies that are consistent with the extracted L value.

4. Correlations between neutron skin thickness of finite nuclei and the nuclear symmetry energy at saturation density

Also affected by the density dependence of nuclear symmetry energy is the neutron skin thickness S of a nucleus, which is defined as the difference between the root-mean-square radii $\sqrt{\langle r_n \rangle}$ of neutrons and $\sqrt{\langle r_p \rangle}$ of protons, i.e.,

$$S = \sqrt{\langle r_n^2 \rangle} - \sqrt{\langle r_p^2 \rangle}.$$
 (5)

6 LIE-WEN CHEN, CHE MING KO, and BAO-AN LI

In particular, S is sensitive to the slope parameter L of the nuclear symmetry energy at normal nuclear matter density ^{39,40,41,42,43,4}. Using above 21 sets of Skyrme interaction parameters, we have evaluated the neutron skin thickness of several nuclei. In Figs. 3(a), (b) and (c), we show, respectively, the correlations between the neutron skin thickness of ²⁰⁸Pb with L, K_{sym} , and $E_{\text{sym}}(\rho_0)$. It is seen from Fig. 3(a) that there exists an approximate linear correlation between S and L. The correlations of S with K_{sym} and $E_{\text{sym}}(\rho_0)$ are less strong and even exhibit some irregular behavior. The solid line in Fig. 3(a) is a linear fit to the correlation between S and L and is given by the following expression:

$$S(^{208}\text{Pb}) = (0.1066 \pm 0.0019) + (0.00133 \pm 3.76 \times 10^{-5}) \times L, \tag{6}$$

or

$$L = (-78.5 \pm 3.2) + (740.4 \pm 20.9) \times S(^{208}\text{Pb}), \tag{7}$$

where the units of L and S are MeV and fm, respectively. Therefore, if the value for either $S(^{208}\text{Pb})$ or L is known, the value for the other can be determined.

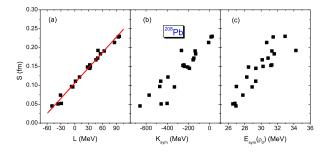


Fig. 3. (Color online) Neutron skin thickness S of 208 Pb as a function of (a) L, (b) K_{sym} , and (c) $E_{\text{sym}}(\rho_0)$ for 21 sets of Skyrme interaction parameters. The line in panel (a) represents a linear fit.

It is of interest to see if there are also correlations between the neutron skin thickness of other neutron-rich nuclei and the nuclear symmetry energy. Fig. 4 shows the same correlations as in Fig. 3 but for the neutron-rich nuclei ¹³²Sn, ¹²⁴Sn, and ⁴⁸Ca. For the heavier ¹³²Sn and ¹²⁴Sn, we obtain a similar conclusion as for ²⁰⁸Pb, namely, S exhibits an approximate linear correlation with L but weaker correlations with K_{sym} and $E_{\text{sym}}(\rho_0)$. For the lighter ⁴⁸Ca, on the other hand, all the correlations become weaker than those of heavier nuclei. The neutron skin thickness of heavy nuclei is thus better correlated with the density dependence of the nuclear symmetry energy. As in Eq. (6) and (7), a linear fit to the correlation between S and L can also be obtained for ¹³²Sn and ¹²⁴Sn, and the corresponding expressions are

$$S(^{132}Sn) = (0.1694 \pm 0.0025) + (0.0014 \pm 5.12 \times 10^{-5}) \times L,$$
(8)

Constraining the Skyrme effective interactions and the neutron skin thickness of nuclei 7

Table 1. Linear correlation coefficients C_l of S with L, K_{sym} and $E_{\text{sym}}(\rho_0)$ for ²⁰⁸Pb, ¹³²Sn, ¹²⁴Sn, and ⁴⁸Ca from 21 sets of Skyrme interaction parameters.

⁰⁸ Pb ¹³	^{32}Sn ¹	24 Sn	48 Ca
2.26 92	2.06	92.22	93.66 86.99 81.01
	9.25 98 2.26 92	9.25 98.76 9 2.26 92.06 9	9.25 98.76 98.75 2.26 92.06 92.22

$$L = (-117.1 \pm 5.4) + (695.1 \pm 25.3) \times S(^{132}\text{Sn}), \tag{9}$$

and

$$S(^{124}Sn) = (0.1255 \pm 0.0020) + (0.0011 \pm 4.05 \times 10^{-5}) \times L,$$
(10)

$$L = (-110.1 \pm 5.2) + (882.6 \pm 32.3) \times S(^{124} \text{Sn}), \tag{11}$$

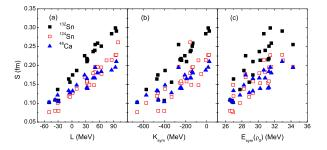


Fig. 4. (Color online) Same as Fig. 3 but for nuclei 132 Sn (Solid squares), 124 Sn (Open squares) and 48 Ca (Triangles).

Similar linear relations between S and L are also expected for other heavy nuclei. This is not surprising as detailed discussions in Refs. ^{39,40,41,42,43,4} have shown that the thickness of the neutron skin in heavy nuclei is determined by the pressure difference between neutrons and protons, which is proportional to the parameter L.

To give a quantitative estimate of above discussed correlations, we define the following linear correlation coefficient C_l :

$$C_l = \sqrt{1 - q/t},\tag{12}$$

where

$$q = \sum_{i=1}^{n} [y_i - (A + Bx_i)]^2, \ t = \sum_{i=1}^{n} (y_i - \overline{y}), \quad \overline{y} = \sum_{i=1}^{n} y_i/n.$$
(13)

In the above, A and B are the linear regression coefficients, (x_i, y_i) are the sample points, and n is the number of sample points. The linear correlation coefficient C_l

8 LIE-WEN CHEN, CHE MING KO, and BAO-AN LI

measures the degree of linear correlation, and $C_l = 1$ corresponds to an ideal linear correlation. Table 1 gives the linear correlation coefficient C_l for the correlation of S with L, $K_{\rm sym}$ and $E_{\rm sym}(\rho_0)$ for ²⁰⁸Pb, ¹³²Sn, ¹²⁴Sn, and ⁴⁸Ca shown in Figs. 3 and 4 for different Skyrme interactions. It is seen that these correlations become weaker with decreasing nucleus mass, and a strong linear correlation only exists between the S and L for the heavier nuclei ²⁰⁸Pb, ¹³²Sn, and ¹²⁴Sn. Therefore, the neutron skin thickness of these nuclei can be extracted once the slope parameter L of the nuclear symmetry energy at saturation density is known.

5. Predictions on the neutron skin thickness of heavy nuclei

The extracted L value from the isospin diffusion data in heavy ion collisions allows us to determine from Eqs. (6), (8), and (10), respectively, a neutron skin thickness of 0.22 ± 0.04 fm for ²⁰⁸Pb, 0.29 ± 0.04 fm for ¹³²Sn, and 0.22 ± 0.04 fm for ¹²⁴Sn. Experimentally, great efforts were devoted to measure the thickness of the neutron skin in heavy nuclei ^{54,55}, and a recent review can be found in Ref. ⁵⁶. The data for the neutron skin thickness of ²⁰⁸Pb indicate a large uncertainty, i.e., 0.1-0.28 fm. Our results for the neutron skin thickness of ²⁰⁸Pb are thus consistent with present data but give a much stronger constraint. A large uncertainty is also found experimentally in the neutron skin thickness of ¹²⁴Sn, i.e., its value varies from 0.1 fm to 0.3 fm depending on the experimental method. The proposed experiment of parity-violating electron scattering from ²⁰⁸Pb at the Jefferson Laboratory is expected to give another independent and more accurate measurement of its neutron skin thickness (within 0.05 fm), thus providing improved constraints on the density dependence of the nuclear symmetry energy ^{57,58}.

Most recently, an accurately calibrated relativistic parametrization based on the relativistic mean-field theory has been introduced to study the neutron skin thickness of finite nuclei ⁵⁹. This parametrization can describe simultaneously the ground state properties of finite nuclei and their monopole and dipole resonances. Using this parametrization, the authors predicted a neutron skin thickness of 0.21 fm in ²⁰⁸Pb, 0.27 fm in ¹³²Sn, and 0.19 fm in ¹²⁴ Sn ^{59,60}. These predictions are in surprisingly good agreement with our results constrained by the isospin diffusion data from heavy-ion collisions.

6. Summary

Both the structure of nuclear surface and the dynamics of isospin equilibration in heavy ion collisions are affected by the density dependence of nuclear symmetry energy. From the most recent analysis of the isospin diffusion data in heavy-ion collisions using an isospin- and momentum-dependent transport model with in-medium NN cross sections, a value $L = 88 \pm 25$ MeV has been extracted for the slope of the nuclear symmetry energy at saturation density. This relatively constrained value imposes strong constraints on the parameters in the Skyrme effective interactions. Among the 21 sets of commonly used Skyrme parameters, only SIV, SV, G_{σ} , and

Constraining the Skyrme effective interactions and the neutron skin thickness of nuclei 9

 R_{σ} have L values that are consistent with the extracted one. We have also studied the correlation between the neutron skin thickness of finite nuclei and the nuclear symmetry energy within the framework of the Skyrme Hartree-Fock model. As in previous studies, we have found a strong linear correlation between the neutron skin thickness of heavy nuclei and the slope L of the nuclear matter symmetry energy at saturation density. This correlation provides stringent constraints on both the density dependence of the nuclear symmetry energy and the thickness of the neutron skin in heavy nuclei. The extracted L value from the isospin diffusion data then leads to predicted neutron skin thickness of 0.22 ± 0.04 fm for ²⁰⁸Pb, 0.29 ± 0.04 fm for ¹³²Sn, and 0.22 ± 0.04 fm for ¹²⁴Sn. Our work has thus demonstrated that information obtained from studying isospin dynamics in heavy ion collisions can be very useful for understanding the structure of nuclei.

Acknowledgments

The work was supported in part by the National Natural Science Foundation of China under Grant No. 10575071, MOE of China under project NCET-05-0392, Shanghai Rising-Star Program under Grant No. 06QA14024 (LWC), the US National Science Foundation under Grant No. PHY-0457265 and the Welch Foundation under Grant No. A-1358 (CMK), as well as the US National Science Foundation under Grant No. PHY-0354572 and PHY-0456890 and the NASA-Arkansas Space Grants Consortium Award ASU15154 (BAL).

References

- B.A. Li, C.M. Ko, and W. Bauer, topical review, Int. Jour. Mod. Phys. E7 (1998) 147.
- Isospin Physics in Heavy-Ion Collisions at Intermediate Energies, Eds. Bao-An Li and W. Udo Schröder (Nova Science Publishers, Inc, New York, 2001).
- 3. I. Bombaci, in Ref. [2], p.35.
- 4. A.E.L. Dieperink et al., Phys. Rev. C68 (2003) 064307.
- 5. P. Danielewicz, R. Lacey, and W.G. Lynch, Science 298 (2002) 1592.
- 6. J.M. Lattimer and M. Prakash, Science **304** (2004) 536.
- 7. V. Baran, M. Colonna, V. Greco, and M. Di Toro, Phys. Rep. 410 (2005) 335.
- 8. A.W. Steiner, M. Prakash, J.M. Lattimer, and P.J. Ellis, Phys. Rep. 411 (2005) 325.
- 9. W.D. Myers and W.J. Swiatecki, Nucl. Phys. A81 (1966) 1.
- 10. K. Pomorski and J. Dudek, Phys. Rev. C67 (2003) 044316.
- 11. B.A. Li, C.M. Ko, and Z.Z. Ren, Phys. Rev. Lett. 78 (1997) 1644.
- 12. H. Muller and B. Serot, Phys. Rev. C52 (1995) 2072.
- 13. B.A. Li and C.M. Ko, Nucl. Phys. A618 (1997) 498.
- 14. V. Baran et al., Nucl. Phys. A632 (1998) 287.
- 15. H.S. Xu et al., Phys. Rev. Lett. 85 (2000) 716.
- 16. W.P. Tan et al., Phys. Rev. C64, (2001) 051901(R).
- 17. V. Baran et al., Nucl. Phys. A703 (2002) 603.
- 18. M.B. Tsang et al., Phys. Rev. Lett. 86 (2001) 5023.
- 19. B.A. Li, A.T. Sustich, and B. Zhang, Phys. Rev. C64 (2001) 054604.
- 20. B.A. Li, Phys. Rev. Lett. 85 (2000) 4221.

- 10 LIE-WEN CHEN, CHE MING KO, and BAO-AN LI
- Special issue on Radioactive Nuclear Beams, Edited by I. Tanihata [Nucl. Phys. A693, (2001)].
- 22. B.A. Li, Phys. Rev. Lett. 88 (2002) 192701; Nucl. Phys. A708 (2002) 365.
- L.W. Chen, V. Greco, C.M. Ko, and B.A. Li, Phys. Rev. Lett. **90** (2003) 162701;
 Phys. Rev. **C68** (2003) 014605; L.W. Chen, C.M. Ko, and B.A. Li, *ibid* **C68** (2003) 017601; Nucl. Phys. **A729** (2003) 809.
- 24. A. Ono et al., Phys. Rev. C68 (2003) 051601(R).
- 25. J.Y. Liu, W.J. Guo, Y.Z. Xing, and H. Liu, Nucl. Phys. A726 (2003) 123.
- 26. L.W. Chen, C.M. Ko, and B.A. Li, Phys. Rev. C69 (2004) 054606.
- B.A. Li, C. B. Das, S. Das Gupta, and C. Gale, Phys. Rev. C69 (2004) 011603(R); Nucl. Phys. A735 (2004) 563.
- 28. L. Shi and P. Danielewicz, Phys. Rev. C68 (2003) 064604.
- 29. B.A. Li, Phys. Rev. C69 (2004) 034614.
- 30. J. Rizzo, M. Colonna, M. Di Toro, and V. Greco, Nucl. Phys. A732 (2004) 202.
- B.A. Li, G.C. Yong, and W. Zuo, Phys. Rev. C71 (2005) 014608; *ibid* C71 (2005) 044604.
- 32. Y. Zhang and Z. Li, Phys. Rev. C71 (2005) 024604.
- 33. Q. Li, Z. Li, E. Zhao, and R.K. Gupta, Phys. Rev. C71 (2005) 054907.
- 34. W.D. Tian et al., Chin. Phys. Lett. 22 (2005) 306.
- B.A. Li, L.W. Chen, G.C Yong, and W. Zuo, Phys. Lett. B634 (2006) 378; G.C. Yong, B.A. Li, L.W. Chen, and W. Zuo, Phys. Rev. C73 (2006) 034603; G.C. Yong, B.A. Li, and L.W. Chen, arXiv:nucl-th/0606003.
- 36. M.B. Tsang et al., Phys. Rev. Lett. 92 (2004) 062701.
- 37. L.W. Chen, C.M. Ko, and B.A. Li, Phys. Rev. Lett. 94 (2005) 032701.
- 38. B.A. Li and L.W. Chen, Phys. Rev. C72 (2005) 064611.
- 39. B.A. Brown, Phys. Rev. Lett. 85 (2000) 5296.
- C.J. Horowitz, and J. Piekarewicz, Phys. Rev. Lett 86 (2001) 5647; Phys. Rev. C66 (2002) 055803.
- 41. S. Typel and B.A. Brown, Phys. Rev. C64 (2001) 027302.
- 42. R.J. Furnstahl, Nucl. Phys. A706 (2002) 85.
- 43. S. Karataglidis, K. Amos, B.A. Brown, and P.K. Deb, Phys. Rev. C65 (2002) 044306.
- 44. A.W. Steiner and B.A. Li, Phys. Rev. C72 (2005) 041601.
- 45. L.W. Chen, C.M. Ko, and B.A. Li, Phys. Rev. C72 (2005) 064309.
- 46. M. Brack, C. Guet and H.-B. Hakansson, Phys. Rep. 123 (1985) 275.
- 47. J. Friedrich and P.-G. Reinhard, Phys. Rev. C33 (1986) 335.
- 48. B.A. Brown, Phys. Rev. C58 (1998) 220.
- L.W. Chen and F.S. Zhang, High Energy Phys. and Nucl. Phys. 23 (1999) 1197 (in Chinese).
- 50. J.R. Stone et al., Phys. Rev. C68 (2003) 034324.
- 51. C.B. Das, S. Das Gupta, C. Gale, and B.A. Li, Phys. Rev. C67 (2003) 034611.
- 52. F. Rami et al., Phys. Rev. Lett. 84 (2000) 1120.
- 53. B.A. Li, P. Danielewicz, and W.G. Lynch, Phys. Rev. C71 (2005) 054603.
- 54. V.E. Starodubsky and N.M. Hintz, Phys. Rev. C49 (1994) 2118.
- 55. B.C. Clark, L.J. Kerr, and S. Hama, Phys. Rev. C67 (2003) 054605.
- 56. A. Krasznahorkay et al., Nucl. Phys. A731 (2004) 224.
- 57. C.J. Horowitz, and J. Piekarewicz, Phys Rev. C63 (2001) 025501.
- R. Michaels, P. A. Souder, and G. M. Urciuoli, Thomas Jefferson National Accelerator Facility Proposal E-00-003, 2002.
- 59. B.G. Todd-Rutel and J. Piekarewicz, Phys. Rev. Lett. 95 (2005) 122501.
- 60. Private communications from J. Piekarewicz (2005).