Isospin effects on two-particle correlation functions in $E/A = 61 \text{ MeV} {}^{36}\text{Ar} + {}^{112,124}\text{Sn}$ reactions

R. Ghetti¹, V. Avdeichikov, B. Jakobsson, P. Golubev

Department of Physics, Lund University, Box 118, S-22100 Lund, Sweden

J. Helgesson

School of Technology and Society, Malmö University, S-205 06 Malmö, Sweden

N. Colonna, G. Tagliente

INFN and Dip. di Fisica, V. Amendola 173, I-70126 Bari, Italy

H.W. Wilschut, S. Kopecky, V.L. Kravchuk

Kernfysisch Versneller Instituut, Zernikelaan 25 NL 9747 AA Groningen, The Netherlands

E.W. Anderson, P. Nadel-Turonski, L. Westerberg

The Svedberg Laboratory, Box 533, S-75121 Uppsala, Sweden

V. Bellini, M.L. Sperduto, C. Sutera

Laboratori Nazionali del Sud (INFN), Via S. Sofia 44, I-95123 Catania, Italy

Small-angle, two-particle correlation functions have been measured for ${}^{36}\text{Ar}+{}^{112,124}\text{Sn}$ collisions at E/A = 61 MeV. Total momentum gated neutron-proton (np) and proton-proton (pp) correlations are stronger for the ${}^{124}\text{Sn}$ -target. Some of the correlation functions for particle pairs involving deuterons or tritons (nd, pt, and nt) also show a dependence on the isospin of the emitting source.

PACS number(s): 25.70.Pq

¹Corresponding Author: Roberta Ghetti, Department of Physics, Lund University, Sweden *E-mail address*: roberta.ghetti@nuclear.lu.se

The isospin dependence of the nuclear equation of state (EOS) is probably the most uncertain property of neutron-rich matter. This property is essential for the understanding of extremely asymmetric nuclei and nuclear matter as it may occur in the r-process of nucleosynthesis or in neutron stars [1]. In order to study the isospin-dependent EOS, heavy ion collisions with isotope separated beam and/or target nuclei can be utilized [2]. In these collisions, excited systems are created with varying degree of proton-neutron asymmetry. A noticeable isospin dependence of the decay mechanism has been predicted [3–7]. Sensitive observables should be: pre-equilibrium neutron/proton emission ratio [8], isospin "fractionation" [9–12], isoscaling in multifragmentation [13], neutron and proton flows [14].

Recently, the two-nucleon correlation function has been considered as a probe for the density dependence of the nuclear symmetry energy [15,16]. In this theoretical study with an isospin-dependent transport model (IBUU), it was shown that a stiff EOS causes high momentum neutrons and protons to be emitted almost simultaneously, thereby leading to strong correlations. A soft EOS delays proton emission, which weakens the npcorrelation. In this paper we study experimental twoparticle correlation functions of systems similar in size, but with different isospin. This work shows that, indeed, an isospin signal can be derived.

Two-particle correlation functions were measured in $E/A = 61 \text{ MeV}^{-36}$ Ar-induced collisions on isotopeseparated targets of ¹¹²Sn and ¹²⁴Sn. The experiment was performed at the AGOR Superconducting Cyclotron of KVI (Groningen). The interferometer consisted of 16 CsI(Tl) detectors for light charged particles, mounted at a distance 56–66 cm from the target in the angular range $30^{\circ} \le \theta \le 114^{\circ}$, and 32 liquid scintillator neutron detectors, mounted 2.7 m from the target behind the "holes" of the CsI array, in matching positions to provide the np interferometer [17]. In this analysis, only data from the angular range $60^{\circ} \le \theta \le 120^{\circ}$ were used for neutrons. Finally, 32 phoswich modules from the KVI Forward-Wall were mounted in the angular range $6^{\circ} \le \theta \le 18^{\circ}$, to collect information on the centrality of the collision. At least one fragment in the Forward-Wall was always required in our selected events, which biases our data towards midperipheral collisions [18,19]. Energy thresholds for p, d, tin the CsI(Tl) detectors were 8, 11, 14 MeV respectively, and for neutrons in the liquid scintillators 2.0 MeV. Details about the experimental setup and the particle energy determination are given in Refs. [17,19,20].

Fig. 1 shows the ratios of the n, p, d and t kinetic energy yields measured in ${}^{36}\text{Ar}+{}^{124}\text{Sn}$ and ${}^{36}\text{Ar}+{}^{112}\text{Sn}$ (note the different scale in the figure for n as compared to p, d and t). An equal number of events is sorted for the two Sn-targets. The different solid angle coverage of nand p detectors is accounted for, and the neutron energy is efficiency corrected [17]. One can notice not only a substantial enhancement of the n yield for the neutron-rich system (as may be expected), but also that the enhancement is strongly energy dependent. Furthermore, the pyield is reduced at low energies for the neutron-rich system, and the t yield is enhanced over the whole energy range. On the other hand, the yields of the deuteron spectra are the same for the two systems.

The correlation function, $C(\vec{q}, \vec{P}_{tot}) = kN_c(\vec{q}, \vec{P}_{tot}) / N_{nc}(\vec{q}, \vec{P}_{tot})$, is constructed by dividing the coincidence yield (N_c) by the yield of uncorrelated events (N_{nc}) constructed from the product of the *singles* distributions [18].

 $\vec{q} = \mu(\vec{p}_1/m_1 - \vec{p}_2/m_2)$, where μ is the reduced mass, is the relative momentum, and $\vec{P}_{tot} = \vec{p}_1 + \vec{p}_2$ is the total momentum of the particle pair. The correlation function is normalized to unity at large values of q, 80 < q < 120MeV/c for pp and np, and 160 < q < 200 MeV/c for all other particle pairs.

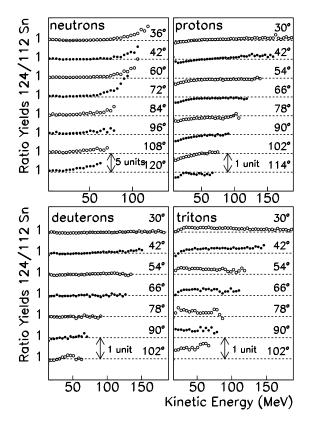


FIG. 1. Ratios of the n, p, d and t kinetic energy yields measured in ${}^{36}\text{Ar}+{}^{124}\text{Sn}$ and ${}^{36}\text{Ar}+{}^{112}\text{Sn}$. The ratios are arbitrarily shifted in the y-axis (by 5 units for n, by one unit for p, d, t). The dashed lines correspond to unitary ratios (at the angles indicated in the figure).

The 54° $< \theta < 114/120^{\circ} pp/np$ correlation functions are presented in Figs. 2a.b. The neutron energy threshold is here 8 MeV, to match the proton threshold. The shape of the correlation functions looks as expected from the interplay of quantum statistical and final state interactions. Comparing the two Sn-targets, one observes a small but hardly significant enhancement of the correlation strength for 124 Sn, in both pp and np correlation functions. For the interpretation of the correlation data, it is important to note that the correlation function depends on the space-time extent of the emitting source. From the size of the source, a stronger correlation is expected for the smaller ³⁶Ar+¹¹²Sn system, an effect expected also because of the larger excitation energy per particle available for this system (yielding a shorter emission time). On the other hand, the change in neutron number implies a different symmetry energy which also affects the n (and p) emission times. Neutrons are expected to be emitted faster in the neutron-rich system, which would lead to an enhancement of the correlation strength for ${}^{36}\text{Ar}+{}^{124}\text{Sn}$. Thus, the net influence on the correlation function is not easily predictable, both due to the uncertainty in the symmetry energy and to the presence of more than one source of emission.

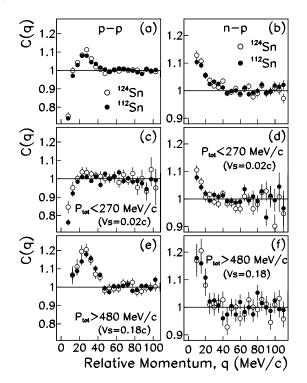


FIG. 2. Angle-integrated (54° $\leq \theta \leq 114/120^{\circ}$) pp (a,c,e) and np (b,d,f) correlation functions from ³⁶Ar+¹¹²Sn (filled circles) and ³⁶Ar+¹²⁴Sn (open circles). Low- P_{tot} (c,d) and high- P_{tot} gated (e,f) correlation functions are also shown.

The emission of light particles from 61 A MeV (midperipheral) heavy ion reactions originates from (at least) three sources, a projectile-like (PLS) and a target-like (TLS) evaporative sources (statistical evaporation, SE) and an intermediate velocity source (IS). The IS source represents dynamical emission (DE), which is described either by early nucleon-nucleon collisions or by other preequilibrium processes. Some evidence for the creation of a "neck-source" with low density [21–29] has recently been presented, and this may well comprise the dominating part of the DE source. By selecting nucleon pairs with high (low) total momentum, in the proper emission source frame, the DE (SE) emission should be favored. In the following, the P_{tot} distributions for pp and np pairs are calculated in the frame of forward moving sources of velocity 0.02c (TLS) or 0.18c (IS). These velocities are estimated from Maxwell-Boltzmann fits to the singles energy distributions. Low- and high- P_{tot} selections correspond to 20-35% of the total correlation yields.

Figs. 2c,d present the pp and np correlation functions

gated on low- P_{tot} . The pp correlation function is sensitive to this gate, and a suppression in the correlation strength is observed, while the np correlation function is only slightly suppressed. This is a first hint that the np correlation function may be dominated by DE.

Figs. 2e,f present the pp and np correlation functions gated on high- P_{tot} . Both pp and np correlation functions are affected and, in accordance with earlier observations [18], an enhancement in the correlation strength is observed relative to the ungated correlation functions.

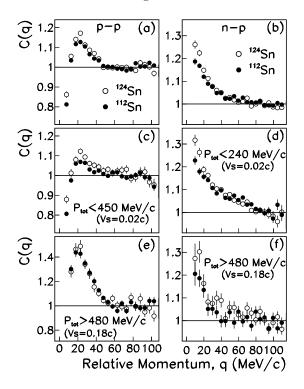


FIG. 3. pp correlation functions (a,c,e) measured in the forward detectors $30^{\circ} \le \theta \le 42^{\circ}$, and np correlation functions (b,d,f) measured in the range $54^{\circ} \le \theta \le 120^{\circ}$, with $E_n \ge 2$ MeV and $E_p \ge 8$ MeV, from ${}^{36}\text{Ar} + {}^{112}\text{Sn}$ (filled circles) and ${}^{36}\text{Ar} + {}^{124}\text{Sn}$ (open circles). Low- P_{tot} (c,d) and high- P_{tot} gated (e,f) correlation functions are also shown.

All results from these angle integrated data $(54^{\circ}-114/120^{\circ})$ show smaller isospin effects than could be expected from the N/Z ratio, which is 1.18 for ${}^{36}\text{Ar}+{}^{112}\text{Sn}$ and 1.35 for ${}^{36}\text{Ar}+{}^{124}\text{Sn}$. In case the neck formation dominates the DE process, this is surprising, since the neck region should exhibit a strengthened neutron excess, quite sensitive to the isospin of the target nucleus [4]. In an attempt to select phase-space regions that favor DE emission, we now look at: *i*) *pp* correlations in the forward $(30^{\circ} \le \theta \le 42^{\circ})$ region and *ii*) *np* correlations which include very low energy neutrons $(E_n \ge 2 \text{ MeV}, \text{ in the lab system})$. Neutrons with 2–8 MeV energy, detected at $54^{\circ} \le \theta \le 120^{\circ}$, correspond to 15-45 MeV energy in an IS (v=0.18c) source.

The results for pp and np correlation functions ob-

tained under conditions (i) and (ii), are shown in Fig. 3. A stronger pp correlation function is now observed for the more neutron-rich system, ${}^{36}\text{Ar}+{}^{124}\text{Sn}$. This is true for integrated (a) as well as low- P_{tot} gated (c) correlations. The low- P_{tot} gated correlations show the largest isospin signal. The reason for the relatively large value of the P_{tot} cut (450 MeV/c), is the necessity to populate the large q (normalizing) region in the forward ($30^{\circ} \le \theta \le 42^{\circ}$) detectors. This cut corresponds to TLS protons with $E_p < 30$ MeV, and IS protons with $E_p < 20$ MeV. It is these low energy protons that show the largest isospin effect.

The np correlation functions at angles 54°–120° (Figs. 3b,d,f), show large isospin effects when low energy neutrons, $2 \le E_n \le 8$ MeV, are included (compare with Figs. 2b,d,f). Again, the correlation is stronger for the more neutron-rich system, indicating that the space-time extent of the emitting source is smaller in ¹²⁴Sn. In particular, both low- P_{tot} gated (here $P_{tot} < 240 \text{ MeV/c}$) correlation functions (Fig. 3d) are enhanced as compared to Fig. 3b (instead of being suppressed as expected for an evaporative source). A plausible explanation for this is that the pairs selected by this gate are dominated by DE particles. Since this effect did not occur in the data where the low energy neutrons were removed (Fig. 2d), we attribute the correlation enhancement to DE particles in the energy range 15–45 MeV, which are favored in the neutron-rich system. If this isospin effect mainly comes from the intermediate energy particles, it should be connected to the density dependence of the nuclear symmetry energy [15,16].

Within the multi-source reaction mechanism described above, composite particles, like deuterons and tritons, are believed to be predominantly emitted from the DE source [30,31], where they are formed by a coalescence mechanism [32]. Let us first remark that neither integrated nor P_{tot} gated dd, tt and dt correlation functions show any appreciable difference between the two Sn-targets [33]. This is in agreement with the small sensitivity shown by the calculations of Ref. [34]. Even so, a variation of the correlation functions such as nd, nt, etc. may be expected, as a consequence of the isospin effects on neutrons and protons. Indeed, this is the case in our experimental data, which can be taken as a further evidence for the presence of true isospin effects. Figs. 4a,b present the angle-integrated (54° $< \theta < 120^{\circ}$) nd (a) and nt (b) correlation functions, measured for the two Sn-targets, with a neutron energy threshold of 2 MeV. The anticorrelation observed for nd pairs (Fig. 4a), has been observed earlier for smaller collision systems, both at lower energies [35] and for 61 A MeV [19]. It may originate from the depletion of low relative momentum nd pairs due to triton formation [36]. In Fig. 4a the difference in correlation strength between the two Sn-targets can be observed.

The correlation functions of nt pairs (Fig. 4b), exhibit a broad peak which contains the contributions from the particle-unbound ground state of ⁴H, and possibly from higher lying excited states [37]. Once again, a small enhancement in the strength is observed for the ¹²⁴Sntarget.

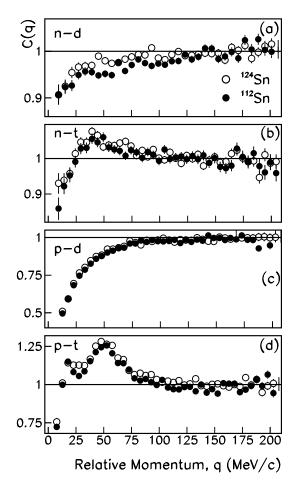


FIG. 4. From ³⁶Ar+¹¹²Sn (filled symbols) and ³⁶Ar+¹²⁴Sn (open symbols): (a,b) *nd*, *nt* (54° $\leq \theta \leq 120^{\circ}$); (c,d) *pd*, *pt* (30° $\leq \theta \leq 42^{\circ}$).

The pd and pt correlation functions, measured in the forward angular range $(30^{\circ} \le d \le 42^{\circ})$, are shown in Figs. 4c,d. The pd correlation function (c) is characterized by a pronounced anticorrelation at small q, due to final state Coulomb repulsion. The isospin effect is negligible. The pt correlation function (d), contains resonance contributions from several excited states of ⁴He [37]. A small isospin effect is seen in this correlation function.

In summary, isospin effects have been investigated in the $E/A = 61 \text{ MeV} {}^{36}\text{Ar} + {}^{112}\text{Sn}$, ${}^{124}\text{Sn}$ reactions, and, for the first time, correlation functions from systems similar in size but with different isospin have been experimentally determined. Both angle-integrated and totalmomentum gated correlation functions for all different pairs of particles containing n, p, d and t, have been measured. The largest effects from the isospin of the emitting system are seen in the np correlation function. In particular, gated np correlation functions which should favor a dynamical emission source, show a stronger correlation for ${}^{124}\text{Sn}$ than ${}^{112}\text{Sn}$. This could be explained by different time distributions, with a shorter average emission time for the neutron-rich system. Smaller isospin effects are also seen in pp, pt, nd and nt correlation functions. These experimental results demonstrate that two-particle correlation functions indeed provide an additional observable to probe the isospin dependence of the nuclear EOS.

The authors wish to thank S. Brandenburg and the AGOR crew, F. Hanappe and the DEMON Collaboration. This work was partly supported by the European Commission (Transnational Access Program, contract HPRI-CT-1999-00109), and by the Swedish Research Council (grant nr F 620-149-2001).

- Isospin Physics in Heavy-Ion Collisions at Intermediate Energies, edited by Bao-An Li and W.U. Schröder (Nova Science Publishers, Inc., New York, 2001).
- [2] P. Danielewicz et al., Science 298, 1592 (2002).
- [3] H. Müller and B. Serot, Phys. Rev. C 52, 2072 (1995).
- [4] M. Colonna et al., Phys. Rev. C 57, 1410 (1998).
- [5] Bao-An Li, Phys. Rev. Lett. 85, 4221 (2000).
- [6] Y.G. Ma et al., Phys. Rev. C 60, 024607 (1999).
- [7] J.-Y. Liu et al., Phys. Rev. C 63, 054612 (2001).
- [8] Bao-An Li et al., Phys. Rev. Lett. 78, 1644 (1997).
- [9] V. Baran *et al.*, Nucl. Phys. **A703**, 603 (2002).
- [10] Bao-An Li and C.M. Ko, Nucl. Phys. A618, 498 (1997).
- [11] H.S. Xu *et al.* Phys. Rev. Lett. **85**, 716 (2000).
- [12] W.P. Tan *et al.*, Phys. Rev. C **64**, 051901(R) (2001).
- [13] M.B. Tsang *et al.*, Phys. Rev. Lett. **86**, 5023 (2001).
- [14] Bao-An Li *et al.*, Phys. Rev. C **64**, 054604 (2001).
- [15] L.W. Chen *et al.*, Phys. Rev. Lett. **90**, 162701 (2003).
- [16] L.W. Chen *et al.*, Phys. Rev. C **68**, 014605 (2003).
- [17] R. Ghetti *et al.*, Nucl. Inst. Meth. **A**, in press.
- [18] R. Ghetti *et al.*, Nucl. Phys. **A674**, 277 (2000).
- [19] R. Ghetti *et al.*, Phys. Rev. Lett. **91**, 092701 (2003).
- [20] V. Avdeichikov *et al.*, Nucl. Inst. Meth. **A501**,505(2003).
- [21] C.P. Montoya, *et al.*, Phys. Rev. Lett. **73**, 3070 (1994).
- [22] J. Tõke *et al.*, Phys. Rev. Lett. **75**, 2920 (1995).
- [23] Y. Larochelle *et al.*, Phys. Rev. C **55**, 1869 (1997).
- [24] J. Lukasik *et al.*, Phys. Rev. C 55, 1906 (1997).
- [25] P. Pawloswki et al., Phys. Rev. C 57, 1771 (1998).
- [26] Y. Larochelle *et al.*, Phys. Rev. C **59**, R565 (1999).
- [27] E. Plagnol *et al.*, Phys. Rev. C **61**, 014606 (1999).
- [28] P.M. Milazzo *et al.*, Nucl. Phys. A **703**, 466 (2002).
- [29] J. Łukasik et al., Phys. Lett. B, 566, 76 (2003).
- [30] G. Lanzanò *et al.*, Nucl. Phys. A 683, 566 (2001).
- [31] T. Lefort et al., Nucl. Phys. A 662, 397 (2000).
- [32] W.J. Llope *et al.*, Phys. Rev. C **52**, 2004 (1995).
- [33] R. Ghetti *et al.*, to be published.
- [34] L.W. Chen, C.M. Ko, Bao-An Li, arXiv:nucl-th/0306032, 2003.
- [35] R.A. Kryger et al., Phys. Rev. Lett. 65, 2118 (1990).
- [36] L. Tomio *et al.*, Phys. Rev. C **35**, 441 (1987).
- [37] D.R. Tilley et al., Nucl. Phys. A 541, 1 (1992).