Measurements of ultracold neutron lifetimes in solid deuterium

C. L. Morris,^{1,*} J. M. Anaya,¹ T. J. Bowles,¹ B. W. Filippone,² P. Geltenbort,³ R. E. Hill,¹ M.

Hino,⁴ S. Hoedl,⁵ G. E. Hogan,¹ T. M. Ito,² T. Kawai,⁴ K. Kirch,^{1,†} S. K. Lamoreaux,¹ C.-Y.

Liu,⁵ M. Makela,⁶ L. J. Marek,¹ J. W. Martin,² R. N. Mortensen,¹ A. Pichlmaier,¹ A. Saunders,¹

S. J. Seestrom,¹ D. Smith,^{5, ‡} W. Teasdale,¹ B. Tipton,² M. Utsuro,^{4, §} A. R. Young,⁷ and J. Yuan²

¹Los Alamos National Laboratory, Los Alamos, NM 87544, USA

²Kellog Radiation Laboratory, California Institute of Technology, Pasandena, Ca 91125, USA

³Institut Laue-Langevin, BP 156, F-3804 Grenoble cedex 9, France

⁵Princeton University, Princeton, NJ 08544, USA

⁶Virginia Polytechnical Institute and State University, Blacksburg, Va 24061, USA

⁷North Carolina State University, Raleigh, NC 27695, USA

(Dated: August 18, 2019)

We present the first measurements of the survival time of ultracold neutrons (UCNs) in solid deuterium (SD_2) . This critical parameter provides a fundamental limitation to the effectiveness of superthermal UCN sources that utilize solid ortho-deuterium as the source material. Superthermal UCN sources offer orders of magnitude improvement in the available densities of UCNs, and are of great importance to fundamental particle-physics experiments such as searches for a static electric dipole moment and lifetime measurements of the free neutron. These measurements are performed utilizing a SD₂ source coupled to a spallation source of neutrons, providing a demonstration of UCN production in this geometry and permitting systematic studies of the influence of thermal up-scatter and contamination with para-deuterium on the UCN survival time.

PACS numbers: 29.25.Dz, 28.20.Gd, 32.80.Pj

Neutrons with kinetic energies less than 340 neV (corresponding to a temperature T < 5mK) can be trapped in material bottles and are referred to as ultracold neutrons (UCNs) [1, 2, 3]. UCN densities at reactor sources have gradually increased with reactor power and improved techniques for extracting the UCN flux. The highest bottled densities reported in the literature, $41/\text{cm}^3$, have been obtained at the Institut Laue-Langevin (ILL) reactor in Grenoble [4].

Measurements of the neutron electric dipole moment [5, 6] and the neutron lifetime [7, 8, 9] attest to the utility of bottled UCNs for fundamental experiments with neutrons. UCNs may prove useful in improved measurements of angular correlations in neutron beta-decay [10, 11], although experiments of this kind utilizing UCNs have not yet been performed. All of these experimental programs have been limited by the available densities of UCNs.

Superthermal UCN production, where the production rate of UCNs due to down-scattering in energy is larger than the combined up-scatter and nuclear-absorption rates in the material, was first proposed in 1975 by Golub and Pendlebury [12] in superfluid ⁴He and experimentally investigated shortly thereafter [13, 14]. In this process phonon creation in the liquid is used to down-scatter cold neutrons to the UCN regime, while up-scattering is suppressed by maintaining the superfluid at sufficiently low temperature. Because ⁴He has no nuclear absorption, the only limitations to the density of UCNs accumulated are wall losses and neutron beta decay. The production of UCNs by this process has been observed and agrees with theoretical expectations [14, 15, 16, 17, 18].

While superfluid ⁴He is an excellent superthermal converter, a few other materials, such as solid deuterium (SD₂), satisfy the criteria for superthermal production. The limiting UCN density, ρ_{UCN} , one can obtain using a SD₂ source is given by the product of the rate of UCNs production in the solid, R, and the lifetime of UCNs in the solid, τ_{SD} : $\rho_{UCN} = R\tau_{SD}$. A storage bottle opened to such a source will come into density equilibrium with the density in the solid. This led to the proposal of a thin-film source where the inside of a neutron bottle is coated with a thin layer of SD₂ and the bottle is embedded in a cold neutron flux [19, 20]. The volume comes into equilibrium with the UCN density with a time constant for the coupled system, τ , given by,

$$\tau = \tau_{SD} \frac{V}{V_{SD}},\tag{1}$$

where V_{SD} is the volume of SD₂ in the source and V is the total volume of the storage bottle. A valuable summary of SD₂ thin-film sources is presented in [21]. The effects of gravity and of the potential of the solid as well as UCN losses other than absorption in the film have been neglected in this expression but do not fundamentally alter the above picture. Ultimately, the limit to the UCN density is established by the trade-off between the coldneutron flux intensity and energy distribution (which determine the production rate) and the heat deposited by neutrons and gamma rays in the SD₂ and bottle walls, because τ_{SD} is a strong function of temperature. However,

⁴University of Kyoto, Kyoto 606-8501, Japan

the predicted production rates in SD_2 [20] and lifetimes [22] have not yet been quantitatively verified. Efforts to utilize SD_2 sources at reactors identified possible gains but suffered from problems with cooling the solid at full reactor power [13].

Pokotilovski pointed out the advantages of UCN production in SD_2 at pulsed neutron sources [23] and showed the UCN densities 4–5 orders of magnitude greater than existing reactor-based UCN sources might be possible. More recently, the use of spallation as a pulsed source has been suggested [24, 25]. In a spallation UCN source, cold neutrons are produced by moderating spallation neutrons produced in a heavy target by a medium-energy pulsed proton beam. These cold neutrons are used to drive a SD_2 superthermal converter. In a spallation target, the amount of heating for each neutron is lower than in a reactor, allowing higher neutron densities in the vicinity of a spallation target to be achieved. Even higher neutron densities can be ontained by pulsing the proton beam and valving off the UCN storage volume from the production volume when the beam is off and by using the time when the beam is off to remove heat from the deuterium. In this case, the maximum UCN density that is produced is limited only by the impulse heating of the SD_2 . Experiments with the stored UCNs can be performed while the beam is off, eliminating the backgrounds due to capture gammas found near continuously operated reactor sources.

In order to test the concept of a SD₂-based spallation UCN source, we have built a test source that we have operated with single pulses of protons produced by the LANSCE 800 MeV proton accelerator at Los Alamos National Laboratory. In this letter we report the first measurements of τ_{SD} , the lifetime of UCNs in SD₂. Our measurements clearly demonstrate the critical influences of heating and para-deuterium contamination on the UCN lifetime, and provide a quantitative foundation for the development of SD₂ superthermal sources.

A schematic view of our apparatus is shown in Fig. 1. Spallation neutrons were produced in a tungsten target with short (typically less than 160 ns long) pulses of 800 MeV protons from the LANSCE accelerator. The fast neutron flux was contained and amplified using (n,2n)reactions in a layer of beryllium surrounding the spallation target. The spallation neutrons were moderated and cooled in a thin layer of polyethylene surrounding a ⁵⁸Ni-coated stainless steel guide tube with an inner diameter of 7.8 cm. The polyethylene and the bottom of the guide were cooled with liquid helium, and a layer of deuterium was frozen on the inside of the guide. UCNs produced in the SD_2 were confined by the guide tube and could be directed through a series of valves to the UCN detector. Neutrons were detected in a 5-cm-thick multiwire chamber detector filled with a mixture of ${}^{3}\text{He}$ at 5 mbar and CF_4 at 1 bar. The low ³He pressure and the large bend angle in the guide resulted in a high degree

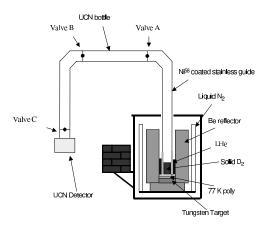


FIG. 1: Schematic view of the apparatus used for this experiment. Neutrons were bottled in the region between valves A and B. Valve C was used to insert a thin 58 Ni-coated aluminum foil in the guide in front of the detector. SD₂ measurements were made by counting the number of UCNs that survive in contact with the deuterium as a function of time using valve A, with valve B and C opened.

of selectivity for detecting UCNs in the apparatus. Data were acquired using a multi-scalar that was started by the proton beam passing through a toroidal pick-up coil and that scaled the count rate from the UCN detector.

Several effects limit the lifetime of UCNs in SD_2 : upscatter from phonons in the solid [20], up-scatter from para-deuterium molecules in the solid [22], absorption on deuterium, and absorption on hydrogen impurities in the solid. Model calculations exist for the contribution of all of these effects on the UCN lifetime in the solid. The total loss rate is a sum of contributions from each of the sources listed above:

$$1/\tau_{SD} = 1/\tau_{phonon} + 1/\tau_{para} + 1/\tau_{Dabs} + 1/\tau_{Habs},$$
 (2)

with the loss rate due to phonon up-scatter having different contributions from the ortho- and para-deuterium in the solid. Establishing the experimental basis to validate these models as both accurate and complete is essential for the design of a UCN source based on the superthermal production mechanism in solid ortho-deuterium.

 SD_2 was frozen in the lower part of the cryostat using a helium transfer refrigerator. The temperatures of the lower guide walls and of the liquid-helium cryostat were monitored with an array of silicon diodes mounted on the guide and the aluminum cryostat walls. The measured temperatures tracked the vapor pressure curve of SD_2 well at higher temperatures. The temperature of the solid at lower temperatures was obtained by averaging the temperatures of two diodes mounted on the outside of the guide wall. Later measurements made with diodes embedded in the solid indicate these measurements are accurate to 1 K.

Both the hydrogen contamination and the para-

fraction in the SD_2 were measured by means of rotational Raman spectroscopy on a gaseous sample taken by warming the deuterium after the measurement [22]. These measurements yielded values for the HD concentrations in the gas that varied from 0.2-0.3% with an uncertainty of about 0.1%. Other contamination was removed by a palladium membrane in the D_2 gas system, before introducing D_2 to the cryostat. The para-fraction was controlled by converting the D_2 to a near thermal equilibrium otho/para ratio in an iron-hydroxide-filled cell [26] cooled to a temperature at or slightly below the triple point. In this way the para-fraction was reduced from room-temperature equilibrium value of 33% to 2-4%. Intermediate values were obtained by mixing deuterium at room temperature equilibrium with converted deuterium before freezing. The precision of the para-fraction measurements was typically of order of 1%.

The solid volume was measured by integrating the flow of gas while growing the solid. The volume was checked when the solid was warmed and the gas was returned to a buffer volume. The uncertainties in the pressure dependence of the calibration of the flow meter (20%), and uncertainties in the guide volume and temperature combined to lead to an uncertainty in the solid volume of about 20%.

The sensitivity of the apparatus to UCNs was demonstrated by measuring neutron arrival times with and without a 58 Ni-coated 0.024-cm-thick aluminum foil in place at location C (in Fig. 1). These data are shown in Fig. 2. The number of counts, arriving in a time window between 0.5 sec and 10 sec, with the foil closed was 3% of the number with the foil opened. About half of these could be attributed to UCN leakage through the gap around the outside of the valve, and the rest were neutrons with normal velocities sufficient to penetrate the potential barrier provided by the 58 Ni. These data unambiguously demonstrate that the signal in the 3 He detector at the end of the guide was predominantly due to UCNs.

If gravity, wall losses, the SD_2 potential, and transport effects are neglected, and if the SD_2 is thin enough so that its volume is uniformly sampled by the neutrons, the lifetime of neutrons stored in a bottle in contact with SD_2 is given by equation (1). We have used this idea to measure the UCN lifetime in SD_2 . As depicted in Fig. 1, valves B and C were open for these measurements. UCNs were stored in the bottle between the end of the guide and value A, which includes the SD_2 . The number of neutrons detected in a 10 sec wide time gate after the time, t, when valve A was opened was measured, typically for t = 0.5, 1., 2., and 4 seconds. These data were fitted with the form $c_o e^{-t/\tau}$. The parameters c_o and τ were varied to produce the best fit for various conditions of the SD_2 . Background was subtracted by a fitting linear function to the data between 20 sec and 65 sec after the trigger and extrapolating under the data. The t_{SD} were

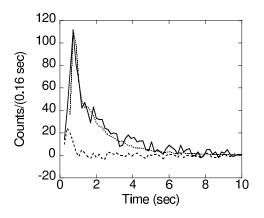


FIG. 2: Background subtracted spectra with and without the 58 Ni barrier in the beam at the location of valve C. The dashed curve is the result of a Monte Carlo calculation of UCN arrival times.

extracted from the τ using a lookup table of t_{SD} vs τ generated by fitting lifetime scans modeled with Monte Carlo for different t_{SD} that were analyzed in the same fashion as the data.

In the Monte Carlo transport, the full experimental geometry, gravitation, the SD₂ potential (108 neV), and wall collisions in the guide tube have been taken into account. There are a number of parameters that must be determined from the experimental data in order to extract t_{SD} : the probability of UCN loss and nonspecular reflection for each collision with the guide wall, the SD₂ elastic scattering length, and the physical configuration of the SD₂ frozen on the walls (SD₂ can freeze as a flat "pancake" on the bottom of the guide, or coat the entire He-cooled surface at the bottom of the guide, in a "bucket"-shaped configuration).

Because we used very thin samples of SD₂ for most of the lifetime measurements (0.4 cm), we were quite insensitive to the scattering length for UCNs in SD₂. The saturation of UCN production we observe for thicker samples (up to \sim 6–cm of sample thickness) is consistent with the large scattering length calculated by Hill *et al.* [27]. However, our extracted lifetime results change by less than 10% for scattering lengths as small as 0.5 cm. We therefore used the theoretical value of 8 cm for the elastic scattering length for all of the results presented here.

The ratio of diffuse to specular reflections for wall collisions was adjusted to fit time-of-arrival spectra (see Fig. 2). The fraction of wall losses per wall collision and the shape of the SD₂ ice were adjusted in a combined fit to reproduce the volume dependence for all of the lowtemperature data. The extracted values for the guide parameters (0.025 for the ratio of diffuse to specular reflections) and wall losses (2.0×10^{-3}) were consistent with those extracted from an independent set of measurements of guide transmissions and holding times at

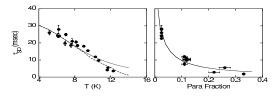


FIG. 3: Left) Data points are measured SD_2 lifetimes as a function of temperature, with the para-fraction fixed at 2.5%. Solid lines show the predicted temperature dependence. Dashed line is the predicted effect of departure from the solid lifetime model due to up-scatter from the gas in the guide at higher temperatures. Right) SD_2 lifetimes as a function of para-fraction for all of the data taken below 6K. The solid line is the model prediction of the para-fraction dependence at an average temperature of 5.6 K

the ILL. The lifetimes due to absorption on deuterium and hydrogen were calculated using the known amount of hydrogen contamination, the tabulated thermal cross sections and the 1/v dependence of the cross sections. In addition the lifetimes in solid ortho- and para-deuterium due to temperature up-scattering were taken from the literature [20, 22]. The lifetime in solid para-deuterium due to molecular transitions was treated as a free parameter and found to be $\tau_{SD}^{para} = 1.2 \pm 0.2$ ms, consistent with a calculation that gives $\tau_{SD}^{para} = 1.5$ ms [22].

Results for UCN lifetimes τ_{SD} in SD₂ as a function of the SD₂ temperature and para/ortho-fractions are shown in Fig. 3. The difference between the solid and dashed line demonstrates the the need to include the effect of deuterium vapor in the guide on the lifetime at higher temperatures. With this correction, the measured lifetimes agree well with theoretical predictions of the upscatter rate. The main contributions to the UCN lifetime in SD₂ have been measured and are quantitatively understood. These data demonstrate that UCN sources based on SD₂ converters can provide the promised large gains over existing sources.

We would like to acknowledge the LANSCE operations staff for delivering beam in the new pulsed modes needed for this experiment and Warren Pierce for his excellent machine-shop support. We also acknowledge fruitful conversation with R. Golub and with A. Serebrov. This work has been supported by the DOE LDRD program and by the NSF 9420470, 9600202, 9807133, 0071856. USA

- § Present address:Research Center for Nuclear Physics, Osaka University, Japan
- [1] Y. B. Zel'dovich, Sov. Phys. JETP 9, 1389 (1959).
- [2] V. I. Lushchikov and Yu. N. Pokotilovsky and A. V. Strelkov and F. L. Shapiro, JETP Lett. 9, 23 (1969).
- [3] A. Steyerl, Phys. Lett. **B29**, 33 (1969).
- [4] A. Steyerl, H. Nagel, F. X. Schreiber, K. A. Steinhauser, R. Gahler, W. Glaser, P. Ageron, J. M. Astruc, W. Drexel, R. Gerais, et al., Phys. Lett. A116, 347 (1986).
- [5] P. G. Harris, C. A. Baker, K. Green, P. Iaydjiev, S. Ivanov, D. J. R. May, J. M. Pendlebury, D. Shiers, K. F. Smith, M. vanderGrinten, et al., Phys. Rev. Lett. 82, 904 (1999).
- [6] I. S. Altarev, Y. V. Borisov, N. V. Borovikova, A. I. Egorov, S. N. Ivanov, E. A. Kolomensky, M. S. Lasakov, V. M. Lobashev, and V. A. Nazarenko, Phys. At. Nucl. 59, 1152 (1996).
- [7] W. Mampe, L. N. Bondarenko, V. I. Morozov, Y. N. Panin, and A. Fomin, Pis'ma Zh. Eksp. Teor. Fiz. 57, 77 (1993).
- [8] S. Arzumanov, L. Bondarenko, S. Chernyavsky, W. Drexel, A. Fomin, P. Geltenbort, V. Morozov, Y. Panin, J. Pendlebury, and K. Schreckenbach, Phys. Lett. B 483, 15 (2000).
- [9] A. Pichlmaier, J. Butterworth, P. Geltenbort, H. Nagel, V. Nesvizhevsky, S. Neumaier, K. Schreckenbach, and E. Steichele, Nucl. Instr. and Meth. A 440, 517 (2000).
- [10] T. Bowles and A. R. Young co-Principal Investigators, A proposal for an accurate measurement of the neutron spin-electron angular correlation in polarized neutron beta decay with ultra-cold neutrons (2000).
- [11] S. Gardner and C. Zhang, Phys. Rev. Lett. 86, 5666 (2001).
- [12] R. Golub and J. M. Pendlebury, Phys. Lett. A53, 133 (1975).
- [13] I. S. Altarev, Y. V. Borisov, A. B. Brandin, A. I. Egorov, V. F. Ezhov, S. N. Ivanov, V. M. Lobashov, V. A. Nazarenko, G. D. Porsev, and V. L. Ryabov, Phys. Lett. A80, 413 (1980).
- [14] R. Golub, C. Jewell, P. Ageron, W. Mampe, B. Heckel, and I. Kilvington, Z. Phys B: Condens. Matter 51, 187 (1983).
- [15] H. Yoshiki, K. Sakai, M. Ogura, T. Kawai, Y. Masuda, T. Nakajima, T. Takayama, S. Tanaka, and A. Yamaguchi, Phys. Rev. Lett. 68, 1323 (1992).
- [16] A. I. Kilvington, R. Golub, W. Mampe, and P. Ageron, Phys. Lett. A **125**, 416 (1987).
- [17] P. R. Huffman, C. R. Brome, J. S. Butterworth, K. J. Coakley, M. S. Dewey, S. N. Dzhosyuk, R. Golub, G. L. Greene, K. Habicht, and S. K. Lamoreaux, Nature 403, 62 (2000).
- [18] C. R. Brome, J. S. Butterworth, S. N. Dzhosyuk, C. E. H. Mattoni, D. N. McKinsey, J. M. Doyle, P. R. Huffman, M. S. Dewey, F. E. Weitfelt, R. Golub, et al., Phys. Rev. C 63, 055502 (2001).
- [19] R. Golub and K. Böning, Z. Phys. B51, 95 (1983).
- [20] Z.-C. Yu, S. S. Malik, and R. Golub, Z. Phys. B62, 137 (1986).
- [21] R. Golub, D. J. Richardson, and S. K. Lamoreaux, Ultracold Neutrons (Adam Hilger, Bistol, 1991).
- [22] C.-Y. Liu, A. R. Young, and S. K. Lamoreaux, Phys. Rev. B62, R3581 (2000).

^{*} electronic address:CMorris@lanl.gov

[†] Present address: Paul Scherrer Institut. Switzerland

[‡] Present address:Stanford Linear Accelerator Center,

- [23] Y. N. Pokotilovski, Nucl. Instr. and Meth. A 356, 412 (1995).
- [24] A. P. Serebrov, V. A. Mityukhlyaev, A. A. Zakharov, T. Bowles, G. Greene, and J. Sromicki, JETP Lett. 66, 802 (1997).
- [25] A. P. S. V. Mityukhlyaev, A. Zakharov, A. Kharitonov, V. Shustov, V. Kuzminov, M. Lasakov, R. Taldaev, A. Aldushchenkov, and V. Varlamov, Nucl. Instr. and

Meth. **440**, 658 (2000).

- [26] D. H. Weitzel and O. E. Park, Rev. Sci. Instr. 27, 56 (1956).
- [27] R. E. Hill, J. M. Anaya, T. J. Bowles, G. L. Greene, G. Hogan, S. Lamoreaux, L. Marek, R. Mortenson, C. L. Morris, A. Saunders, et al., Nucl. Instr. and Meth. A 440, 674 (2000).