Self-organizing traffic lights: A realistic simulation

Seung-Bae Cools, Carlos Gershenson, and Bart D'Hooghe

Centrum Leo Apostel, Vrije Universiteit Brussel {secools,cgershen,bdhooghe}@vub.ac.be

1 Introduction: Catch the green wave? Better make your own!

Everybody in populated areas suffers from traffic congestion problems. To deal with them, people have developed different methods to mediate between road users as best as possible. Traffic lights are not the only piece in this puzzle, but they are an important one. As such, different approaches have been used trying to reduce waiting times of users and to prevent traffic jams. The most common consists of finding mathematically the appropriate phases and periods of traffic lights to optimize traffic flow. This results in "green waves" that flow through the main avenues of a city, ideally enabling cars to drive through them without facing a red light, as the speed of the green wave matches the desired cruise speed for the avenue. However, this approach does not consider the current state of the traffic. If there is a high density, cars entering a green wave will be stopped by cars ahead of them or that turned into the avenue. And once a car misses the green wave, it will have to wait the whole duration of the red light to enter the next green wave. On the other hand, for very low densities, cars might arrive too fast at the next intersection, having to stop at each crossing. Nevertheless, this method is certainly better than having no synchronization at all. Still, it can be greatly improved.

Traffic modelling has enhanced greatly our understanding of this complex phenomenon, especially during the last decade (Prigogine and Herman, 1971; Wolf et al., 1996; Schreckenberg and Wolf, 1998; Helbing et al., 2000; Helbing, 1997; Helbing and Huberman, 1998), suggesting different improvements to the traffic infrastructure. One of these consists of adapting the traffic lights to the current traffic conditions. Indeed, modern "intelligent" advanced traffic management systems (ATMS) use learning methods to adapt phases of traffic lights, normally using a central computer (Federal Highway Administration, 1998; Hunt et al., 1981). The self-organizing approach we present here does not need one, as the global synchronization is adaptively achieved by local interactions between cars and traffic lights, generating flexible green waves on demand. We have previously shown in an abstract simulation (Gershenson, 2005) that selforganizing traffic lights can improve greatly traffic flow for any density. In this paper, we extend these results to a realistic setting, implementing self-organizing traffic lights in an advanced traffic simulator using real data from a Brussels avenue. In the next section, a brief introduction to the concept of self-organization is given. Then, the SOTL control method is presented, followed by the moreVTS simulator. In Section 5, results from our simulations are shown, followed by Discussion, Future Work, and Conclusions.

2 Self-organization

The term *self-organization* has been used in different areas with different meanings, as is cybernetics (von Foerster, 1960; Ashby, 1962), thermodynamics (Nicolis and Prigogine, 1977), biology (Camazine et al., 2003), mathematics (Lendaris, 1964), computing (Heylighen and Gershenson, 2003), information theory (Shalizi, 2001), synergetics (Haken, 1981), and others (Skår and Coveney, 2003) (for a general overview, see (Heylighen, 2003)). However, the use of the term is subtle, since any dynamical system can be said to be self-organizing or not, depending partly on the observer (Gershenson and Heylighen, 2003; Ashby, 1962): If we decide to call a "preferred" state or set of states (i.e. attractor) of a system "organized", then the dynamics will lead to a self-organization of the system.

It is not necessary to enter into a philosophical debate on the theoretical aspects of self-organization to work with it, so a practical notion will suffice (Gershenson, 2006):

A system *described* as self-organizing is one in which elements *interact* in order to achieve *dynamically* a global function or behavior.

This function or behavior is not imposed by one single or a few elements, nor determined hierarchically. It is achieved *autonomously* as the elements interact with one another. These interactions produce feedbacks that regulate the system. If we want the system to solve a problem, it is useful to describe a complex system as self-organizing when the "solution" is not known beforehand and/or is changing constantly. Then, the solution is dynamically strived for by the elements of the system. In this way, systems can adapt quickly to unforeseen changes as elements interact locally. In theory, a centralized approach could also solve the problem, but in practice such an approach would require too much time to compute the solution and would not be able to keep the pace with the changes in the system and its environment.

In engineering, a self-organizing system would be one in which elements are designed to *dynamically* and *autonomously* solve a problem or perform a function at the system level. Our traffic lights are self-organizing because each one decides based only on local information its own state. Still, they manage to achieve robust and adaptive global coordination.

² Seung-Bae Cools, Carlos Gershenson, and Bart D'Hooghe

3 Self-organizing traffic lights: the control method

In the SOTL method (originally named sotl-platoon in Gershenson (2005)), each traffic light, i.e. intersection keeps a counter κ_i which is set to zero when the light turns red and then incremented at each timestep by the number of cars approaching only the red light (i.e. the next one a car will reach) independently of the status or speed of the cars (i.e. moving or stopped). When κ_i (representing the integral of cars over time) reaches a threshold θ , the green light at the same intersection turns yellow, and the following time step it turns red with $\kappa_i = 0$, while the red light which counted turns green. In this way, if there are more cars approaching or waiting behind a red light, this will turn into green faster than if there are only few cars. This simple mechanism achieves self-organization in the following way: if there are single or few cars, these will be stopped for more time behind red lights. This gives time for other cars to join them. As more cars join the group, cars will wait less time behind red lights. With a sufficient number of cars, the red lights will turn green even before they reach the intersection, generating "green corridors". Having "platoons" or "convoys" of cars moving together improves traffic flow, compared to a homogeneous distribution of cars, since there are large empty areas between platoons, which can be used by crossing platoons with few interferences.

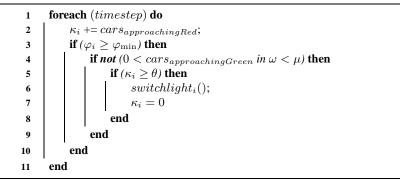
The following constraint is considered to prevent traffic lights from switching too fast when there are high densities: A traffic light will not be changed if the number of time steps is less than a minimum phase, i.e. $\varphi_i < \varphi_{\min}$ (φ_i is the time since the light turned green).

Two further conditions are taken into account to regulate the size of platoons. Before changing a red light to green, the controller checks if a platoon is not crossing through, in order not to break it. More precisely, a red light is not changed to green if on the crossing street there is at least one car approaching within a distance ω from the intersection. This keeps crossing platoons together. For high densities, this condition alone would cause havoc, since large platoons would block the traffic flow of intersecting streets. To avoid this, we introduce a second condition. Condition one is not taken into account if there are more than μ cars approaching the green light. Like this, long platoons can be broken, and the restriction only comes into place if a platoon will soon be through an intersection.

The SOTL method is formally summarized in Algorithm 1.

This method has no phase or internal clock. If there are no cars approaching a red light, the complementary one can stay green. We say that this method is self-organizing because the global performance is given by the local rules followed by each traffic light: they are unaware of the state of other intersections and still manage to achieve global coordination.

The method uses a similar idea to the one used by Porche and Lafortune (1998), but with a much simpler implementation. There is no costly prediction of arrivals at intersections, and no need to establish communication between traffic lights to achieve coordination and there are not fixed cycles. 4 Seung-Bae Cools, Carlos Gershenson, and Bart D'Hooghe



Algorithm 1: Self-organizing traffic lights (SOTL) controller.

4 A realistic traffic simulator: moreVTS

Our simulator (moreVTS, 2006) (A More Realistic Vehicle Traffic Simulator) is the third of a series of open source projects building on the previous one. Green Light District (GLD) was developed by the Intelligent Systems Group at the University of Utrecht (GLD, 2001; Wiering et al., 2004). Then, GLD was improved by students in Argentina within the iAtracos project, which we used as a starting point for our simulator, which introduces realistic physics into the simulation. Among other things, acceleration was introduced, and the scale was modified so that one pixel represents one meter and one cycle represents one second.

The simulator allows the modelling of complex traffic configurations, allowing the user to create maps and then run simulations varying the densities and types of road users. Multiple-lane streets and intersections can be arranged, as well as spawn and destination frequencies of cars. For implementation details of moreVTS, the reader is referred to Cools (2006)

The self-organizing traffic light controller described in the previous section was implemented in moreVTS. With data provided by the Brussels Capital Region, we were able to build a detailed simulation of the Rue de la Loi/Wetstraat, a four-lane westwards one-way avenue in Brussels which gathers heavy traffic towards the centre of the city. We used the measured average traffic densities per hour on working days for 2004 (shown in Table 1) and the current "green wave" method, which has a period of 90 seconds, with 65 seconds for the green phase on the Wetstraat, 19 for the green phase on side streets, and 6 for transitions. Like this, we were able to compare our self-organizing controller with a standard one in a realistic setting. Figure 1 shows the simulation view of the Wetstraat and its surrounding streets.

The data from Table 1 is for the cars entering the Wetstraat on the East, so the spawn rates for the two nodes in the simulation representing this were set according to this data. For the other nodes, the spawn and destination frequencies were set based on a field study we performed on May 2006, comparing the percentage of cars that flow through the Wetstraat and those that flow through side streets, enter, or leave the Wetstraat. These percentages were kept constant, so that when the density of cars entering

	0		1	2	3	4	5	6	7	8	9	10) 11	
	Z	476	255	5 145	120	175	598	293	3 527	0 414	41 402	28 354	335	53
	12	1	3	14	15	16	5	17	18	19	20	21	22	23
3	118	38	329	3828	3334	331	18 3	519	3581	3734	2387	1690	1419	1083

Table 1. Average vehicle count per hour at the beginning of the Wetstraat. Data kindly provided by the Brussels Capital Region

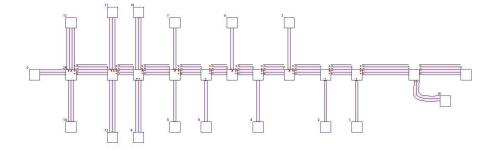


Fig. 1. Simulation of the Wetstraat and intersecting streets. Cars flow westward on the Wetstraat. Red dots represent traffic lights for each incoming lane at intersections.

the Wetstraat changed, all the other spawn rates changed in the same proportion. On average, for each five cars flowing through a side street, one hundred flow through the Wetstraat. This is not the case of the Kuststraat, a two way avenue at the West of the Wetstraat (second and third crossing streets from left to right on Fig. 1), where for 100 cars driving through the Wetstraat, about 40 turn right, 40 turn left, and only 20 go straight, while 20 more drive through the Kuststraat (about 10 in each direction). The precise spawn rates and destination frequencies are given in (Cools, 2006, pp. 55–57)

5 Results

To measure the performance of the current green wave method and our self-organizing controller, we used the average trip waiting times (ATWT). The travel waiting time for one car is the travel time minus the minimum possible travel time (i.e. travel distance divided by the maximum allowed speed).

Several simulation runs were performed to find the best parameters for the SOTL method. For each parameter and traffic density, five simulation runs representing one hour, i.e. 3600 cycles, were averaged. The results were robust and consistent, with SOTL performing better than the green wave method for a wide range of parameters θ and φ_{\min} (Cools, 2006). Only the best ones are shown in Fig. 2, together with the results for the green wave method. The cruise speed used was 14 m/s, $\omega = 25$ and

6 Seung-Bae Cools, Carlos Gershenson, and Bart D'Hooghe

 $\mu = 3$. Since some densities from Table 1 are very similar, we averaged and considered the same densities for 2:00, 3:00 and 4:00; 8:00 and 9:00; 10:00, 17:00 and 18:00; 11:00, 15:00 and 16:00; 13:00, 14:00 and 19:00; and 21:00 and 22:00.

As Fig. 2 shows, there is considerable reduction in ATWT using SOTL instead of the current green wave method. The ATWT for the densities at different hours using SOTL were from 34% to 64% of the ATWT for the green wave method, and on average 50%.

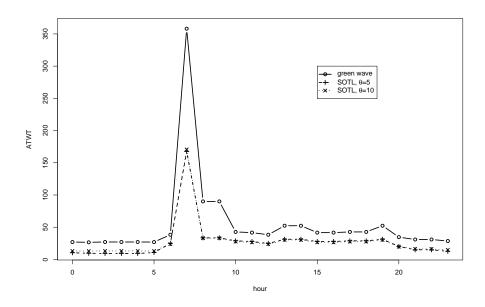


Fig. 2. Average trip waiting times (ATWT) at different hours of the day, green wave controller and SOTL controller with $\varphi_{min} = 5$ and $\theta = 5$; 10

6 Discussion

The green wave method is decent for regulating traffic on the Wetstraat, since most of the traffic flows through it. Still, having no consideration about the actual state of the traffic has several drawbacks. It can give a green light to a side street even if there are no cars on it, or when a group of cars is about to cross. Also, if the traffic density is high, the speed of the cars will be slower than that of the green wave. And when a car misses a green wave, it will have to wait a full cycle to enter the next one.

Having actual information about the traffic state enables SOTL to adapt to the current situation: it only gives green lights on demand, so time will not be wasted for

7

streets without cars, and the street with more cars will have more demand, thus more green lights. Cars do have to wait behind red lights, but since while doing so they are demanding to cross, it is very unlikely that a car will have to wait more than ϕ_{min} . Moreover, when a car is stopped, a platoon is likely to be formed, accelerating the switching of green lights.

Another advantage of platoons is that they reduce entropy in the city, understood as the probability of finding a car in any part of the city. If there is maximal entropy, there is the same probability of finding a car anywhere on the city. This increases the probability of interference, i.e. that two cars will meet at an intersection, thus one needs to stop. The opposite extreme is less desirable: if we have a certainty of the position of every car is because they are stopped, i.e. in a traffic jam. However, platoons offer a useful balance: there is a high probability that a car will be close to another car, i.e. in a group. Thus, there are many free spaces left between platoons, that other platoons can exploit to cross without interferences. There will be interferences, but these will be minimal.

7 Future Work

- A method similar to SOTL has been used successfully in the United Kingdom for some time, but only for isolated intersections Vincent and Young (1986). Indeed, it is not obvious to expect that traffic lights without direct communication would be able to coordinate robustly. In any case, the technology to implement it is already available, so a pilot study could be quickly deployed in a real city. Since the traffic lights are adaptive, only few intersections can be changed, which would adapt to the control method used in the rest of the city. This also would make it easy to incrementally introduce them in large cities.
- We have observed that there is a monotonic relation between the best θ and the traffic density (Cools, 2006). Exploring this relation better could allow us to set a variable θ depending on the current traffic density measured by the traffic lights. Still, since SOTL performs very well for a broad range of parameters, it does not require the calculation of precise parameters. In other words, SOTL is not sensitive to small changes in parameters, making it a robust method.
- The SOTL method could also be used to give preference to certain users, e.g. public transport or emergency vehicles. Simply a weight should be given to each vehicle in the count κ_i , so that vehicles with preference would be able to trigger green lights by themselves. They would be equivalent to a platoon of cars, thus being seamlessly integrated into the system. This might be a considerable improvement compared to current methods where some vehicles (e.g. buses in London, trams in Brussels) have preference and the rest of the users are neglected, in some cases even when there are no preferred vehicles nearby.
- The "optimal" sizes of platoons, depending on different features of a city, is an interesting topic to research. The parameters of SOTL can be regulated to promote platoons of a certain size, so knowing which size should be aimed at would facilitate the parameter search.

- 8 Seung-Bae Cools, Carlos Gershenson, and Bart D'Hooghe
- It would be interesting to compare SOTL with the Dresden method (Lämmer et al., 2006), which couples oscillators using self-organization, whereas SOTL has no internal phases nor clocks.

8 Conclusions

In this chapter we presented results showing that a self-organizing traffic lights control method improves considerably the traffic flow compared to the current green wave method, namely reducing on average waiting times by half. These results are encouraging enough to continue refining and exploring similar traffic light controllers and to implement them in real cities, starting with pilot studies. However, we would not like to motivate even more the use of cars with an efficient traffic control, since this would increase even more traffic densities and pollution. Any city aiming at improving its traffic flow should promote in parallel alternative modes of transportation, such as cyclic, walking, car sharing, or using public transport.

9 Acknowledgements

We should like to thank the Brussels Hoofdstedelijk Gewest for their support, providing the data for the Wetstraat.

References

9

Carlos Gershenson.

A general methodology for designing self-organizing systems.

Technical Report 2005-05, ECCO, 2006.

URL http://uk.arxiv.org/abs/nlin.AO/0505009.

Carlos Gershenson and Francis Heylighen.

When can we call a system self-organizing?

In W Banzhaf, T. Christaller, P. Dittrich, J. T. Kim, and J. Ziegler, editors, Advances in Artificial Life, 7th European Conference, ECAL 2003 LNAI 2801, pages 606-614. Springer-Verlag, 2003.

URL http://uk.arxiv.org/abs/nlin.AO/0303020.

GLD.

Green Light District, 2001.

URL http://www.students.cs.uu.nl/swp/2001/isg/index.html. H. Haken.

Synergetics and the problem of selforganization.

In G. Roth and H. Schwegler, editors, Self-Organizing Systems: An Interdisciplinary Approach, pages 9–13. Campus Verlag, 1981.

D. Helbing, H. J. Herrmann, M. Schreckenberg, and D. E. Wolf, editors.

Traffic and Granular Flow '99: Social, Traffic, and Granular Dynamics, Berlin, 2000. Springer.

Dirk Helbing.

Verkehrsdynamik.

Springer, Berlin, 1997.

Dirk Helbing and Bernardo A. Huberman.

Coherent moving states in highway traffic. Nature, 396:738-740, 1998.

Francis Heylighen.

The science of self-organization and adaptivity.

In The Encyclopedia of Life Support Systems. EOLSS Publishers, 2003.

URL http://pespmcl.vub.ac.be/Papers/EOLSS-Self-Organiz.pdf.

Francis Heylighen and Carlos Gershenson.

The meaning of self-organization in computing.

IEEE Intelligent Systems, pages 72–75, July/August 2003.

URL http://pcp.vub.ac.be/Papers/IEEE.Self-organization.pdf.

P. B. Hunt, D. I. Robertson, R. D. Bretherton, and R. I. Winton.

SCOOT-a traffic responsive method of coordinating signals. Technical report, TRRL, 1981.

Stefan Lämmer, Hiroshi Kori, Karsten Peters, and Dirk Helbing.

Decentralised control of material or traffic flows in networks using phasesynchronisation.

Physica A, 363(1):39-47, April 2006.

URL http://dx.doi.org/10.1016/j.physa.2006.01.047.

G. G. Lendaris.

On the definition of self-organizing systems. Proceedings of the IEEE, March 1964.

10	Seung-Bae Cools, Carlos Gershenson, and Bart D'Hooghe								
more	VTS.								
	A more realistic vehicle traffic simulator, 2006.								
	URL https://sourceforge.net/projects/morevts/.								
G. Nicolis and I. Prigogine.									
Self-Organization in Non-Equilibrium Systems: From Dissipative Structures to Or-									
	der Through Fluctuations.								
	Wiley, 1977.								
Isaac Porche and Stéphane Lafortune.									
Adaptive look-ahead optimization of traffic signals.									
	ITS Journal, 4(3), 1998.								
	L http://www.engin.umich.edu/ITSA/ITSJ98.pdf.								
I. Prigogine and R. Herman.									
	setic Theory of Vehicular Traffic.								
	evier, New York, 1971.								
	chreckenberg and D. E. Wolf, editors.								
	iffic and Granular Flow '97, Singapore, 1998. Springer.								
	Cosma R. Shalizi.								
	usal Architecture, Complexity and Self-Organization in Time Series and Cellular								
	tomata.								
Ph	D thesis, University of Wisconsin at Madison, 2001.								
	Lhttp://www.santafe.edu/projects/CompMech/papers/crs-thesis.html.								
	John Skår and Peter V. Coveney, editors.								
	Self-Organization: The Quest for the Origin and Evolution of Structure, June 2003.								
	il. Trans. R. Soc. Lond. A 361(1807).								
Pro	oceedings of the 2002 Nobel Symposium on self-organization.								
R. A.	Vincent and C. P. Young.								
Sel	f optimising traffic signal control using microprocessors - the TRRL MOVA strat-								
	for isolated intersections.								
Tra	ffic Engineering and Control, 27(7-8):385–387, July/August 1986.								
	z von Foerster.								
	self-organizing systems and their environments.								
	M. C. Yovitts and S. Cameron, editors, Self-Organizing Systems, pages 31-50.								
	gamon, 1960.								
M. Wiering, J. Vreeken, J. Van Veenen, and A. Koopman.									
Simulation and optimization of traffic in a city.									
	In IEEE Intelligent Vehicles Symposium (IV'04). IEEE, 2004.								
	Lhttp://tinyurl.com/yfdrrd.								
D. E. Wolf, M. Schreckenberg, and A. Bachem, editors.									
Tra	affic and Granular Flow '95, Singapore, 1996. World Scientific.								