# Estimating the Structural Distribution Function of Cell Probabilities

Bert van Es, Chris A.J. Klaassen Korteweg-de Vries Institute for Mathematics University of Amsterdam

Robert M. Mnatsakanov \* West Virginia University, Morgantown A. Razmazde Mathematical Institute, Tbilisi

October 27, 2018

#### Abstract

We consider estimation of the structural distribution function of the cell probabilities of a multinomial sample in situations where the number of cells is large. We review the performance of the natural estimator, an estimator based on grouping the cells and a kernel type estimator. Inconsistency of the natural estimator and weak consistency of the other two estimators is derived by Poissonization and other, new, technical devices.

AMS classification: 62G05; secondary 62G20

*Keywords:* multinomial distribution, Poissonization, kernel smoothing, cell probabilities, parent density

## 1 The structural distribution function

Let the vector  $X = (X_1, \ldots, X_M)$  denote a mult $(n, p_M)$  distributed random vector, where  $p_M = (p_{M1}, p_{M2}, \ldots, p_{MM})$  is the vector of cell probabilities. Hence, the nonnegative components of  $p_M$  satisfy  $p_{M1} + \ldots + p_{MM} = 1$ .

We will consider situations where  $M = M_n$  is large with respect to n, i.e.

$$M/n \not\to 0, \text{ as } n \to \infty.$$
 (1.1)

<sup>\*</sup>Financed by INTAS-97-Georgia-1828

In these cases X/n does not estimate  $p_M$  accurately. For instance, for the average mean squared error in estimating  $Mp_{Mi}$ , i = 1, ..., M, we have

$$\frac{1}{M}\sum_{i=1}^{M} \mathbb{E}\left(M\frac{X_i}{n} - Mp_{Mi}\right)^2 = \frac{M}{n}\sum_{i=1}^{M} p_{Mi}(1 - p_{Mi}) = \frac{M}{n}\left(1 - \sum_{i=1}^{n} p_{Mi}^2\right) \neq 0,$$

unless  $\sum_{i=1}^{M} p_{Mi}^2 \to 1$  holds, i.e. unless  $p_M$  comes close to a unit vector  $(0, \ldots, 0, 1, 0, \ldots, 0)$ .

However, there are characteristics of  $p_M$  that can be estimated consistently. Here we will study the *structural distribution function* of  $p_M$ . It is defined as the empirical distribution function of the  $Mp_{Mi}$ , i = 1, ..., M, and it is given by

$$F_M(x) = \frac{1}{M} \sum_{i=1}^M \mathbf{1}_{[Mp_{Mi} \le x]}, \ x \ge 0.$$
(1.2)

Our basic assumption will be that  $F_M$  converges weakly to a limit distribution function F, i.e.

$$F_M \xrightarrow{w} F$$
, as  $n \to \infty$ . (1.3)

The basic estimation problem is how to estimate  $F_M$  (or F) from an observation of X.

A rule of thumb in statistics is to replace unknown probabilities by sample fractions. This yields the so called *natural estimator*. This estimator, denoted by  $\hat{F}_M$ , is equal to the empirical distribution function based on M times the cell fractions  $X_i/n$ , so

$$\hat{F}_M(x) = \frac{1}{M} \sum_{i=1}^M \mathbf{1}_{[\frac{M}{n}X_i \le x]}.$$
(1.4)

This estimator has often been used in linguistics, but turns out to be inconsistent for estimating F; see Section 5.1, Khmaladze (1988), and Klaassen and Mnatsakanov (2000).

Our estimation problem is related to estimation in sparse multinomial tables. For recent results on the estimation of cell probabilities in this context see Aerts, Augustyns and Janssen (2000).

In Section 2 we present a small simulation study of a typical multinomial sample and the behavior of the natural estimator. It turns out that smoothing is required to obtain weakly consistent estimators. An estimator based on grouping and an estimator based on kernel smoothing are presented in Section 3. Section 4 deals with the technique of Poissonization and with the relation between weak and  $L_1$  consistency. These basic results are used in the weak consistency proofs in Section 5. Section 6 contains a discussion.

## 2 A simulation

We have simulated a sample with M = 1000 and n = 2000. The cell probabilities are generated via

$$p_{Mi} = G(i/M) - G((i-1)/M), i = 1, \dots, M.$$
(2.5)

The distribution function G and its density g have been chosen equal to the functions

$$g(x) = 30x^2(1-x)^2$$
 and  $G(x) = 10x^3 - 15x^4 + 6x^5, 0 \le x \le 1.$  (2.6)

In Section 3 we show that for these cell probabilities, the limit structural distribution function F from (1.3) is equal to the distribution function of g(U). Here it is given by

$$F(x) = 1 - \sqrt{1 - \sqrt{\frac{8}{15}x}}, \quad 0 \le x \le \frac{15}{8}.$$
 (2.7)

These functions are drawn in Figure 1.

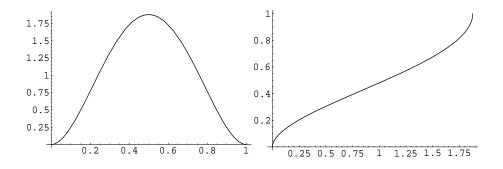


Figure 1: The function g and the corresponding structural distribution function F.

For this simulated sample we have plotted the cell counts, multiplied by M/n, and the natural estimate in Figure 2. Comparison with the real F in Figure 1 clearly illustrates the inconsistency of the natural estimator.

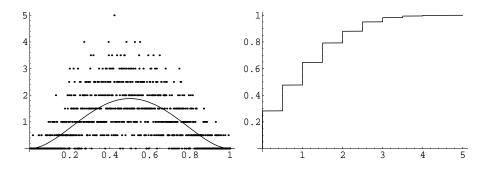


Figure 2: The function g, M/n times the cell counts, and in the second figure the natural estimator of F.

## 3 Estimators based on smoothing techniques

Up to now we have only assumed that the structural distribution function  $F_M$  converges weakly to a limit distribution function F. ¿From now on we will assume more structure.

Consider the function

$$g_M(u) = \sum_{i=1}^M M p_{Mi} \mathbf{1}_{\left(\frac{i-1}{M}, \frac{i}{M}\right]}(u), \ u \in \mathbb{R}.$$
(3.8)

This step function is a density representing the cell probabilities and we shall call it the *parent* density. The relation between this parent density  $g_M$  and the structural distribution function  $F_M$  is given by the fact that if U is a uniform(0,1) random variable then  $F_M$  is the distribution function of  $g_M(U)$ . Note that

$$E g_M(U) = \int_{-\infty}^{\infty} g_M(u) du = \sum_{i=1}^{M} p_{Mi} = 1, \qquad (3.9)$$

so  $g_M$  is a probability density indeed.

We will assume that there exists a limiting parent density g on [0,1] such that, as  $n \to \infty$ ,

$$\sup_{0 < u \le 1} |g_M(u) - g(u)| \to 0.$$
(3.10)

Consequently we have  $g_M(U) \to g(U)$ , almost surely, and hence  $F_M \xrightarrow{w} F$ .

The inconsistency of the natural estimator can be lifted by first smoothing the cell counts  $X_i$ . We consider two smoothing methods, grouping, which is actually some kind of histogram smoothing, and a method based on kernel smoothing of the counts.

#### 3.1 Grouping

Let  $m, k_j, j = 0, 1, ..., m$ , be integers, all depending on n, such that  $0 = k_0 < k_1 < ... < k_m = M$ . Define the group frequencies  $\bar{X}_j$  as

$$\bar{X}_j = \sum_{i=k_{j-1}+1}^{k_j} X_i, \quad j = 1, \dots, m.$$
 (3.11)

Then the vector of grouped counts  $\bar{X}$  is again multinomially distributed,

$$\bar{X} = (\bar{X}_1, \dots, \bar{X}_m) \sim mult(n, q_m), \qquad (3.12)$$

where  $q_m = (q_{m1}, \ldots, q_{mm})$  and

$$q_{mj} = \sum_{i=k_{j-1}+1}^{k_j} p_{Mi}, \quad j = 1, \dots, m.$$
(3.13)

The grouped cells estimator, introduced in Klaassen and Mnatsakanov (2000), is defined by

$$\hat{F}_M(x) = \frac{1}{M} \sum_{j=1}^m (k_j - k_{j-1}) \mathbf{1}_{\left[\frac{M}{n(k_j - k_{j-1})}\bar{X}_j \le x\right]}, \quad x \ge 0.$$
(3.14)

This estimator may be viewed as a structural distribution function with parent density

$$\hat{g}_M(u) = \sum_{i=1}^m \frac{M}{n(k_i - k_{i-1})} \bar{X}_i \mathbf{1}_{[\frac{k_{i-1}}{M} < u \le \frac{k_i}{M}]}, \ u \in \mathbb{R}.$$
(3.15)

This histogram is an estimator of the limiting parent density g in (3.10). We will prove weak consistency of the corresponding estimator  $\hat{F}_M$  in Section 5.2.

For our simulated example the estimates of g and F resulting from grouping with equal group size k = 50 are given in Figure 3.

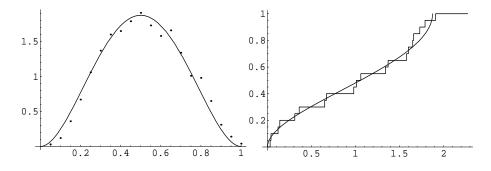


Figure 3: g, F, and estimates  $\hat{g}_M$  and  $\hat{F}_M$  by grouping with equal cell size.

#### 3.2 A kernel type estimator

Now that we have seen that the estimator based on the grouped cells counts is in fact based on a histogram estimate of the parent density g we might also use kernel smoothing to estimate gand proceed in a similar manner. If we choose a probability density w as *kernel function* and a *bandwidth*  $k \ge 0$ , we get the following estimator for the parent density g

$$\hat{g}_M(u) = \frac{M}{nk} \sum_{i=1}^M w \left( \frac{\lceil Mu \rceil - i}{k} \right) X_i, \ u \in \mathbb{R}.$$
(3.16)

As an estimator for the structural distribution function of the function F we take the empirical distribution function of  $\hat{g}_M(U)$  with U uniform, namely

$$\hat{F}_M(x) = \frac{1}{M} \sum_{j=1}^M \mathbf{1}_{\left[\frac{M}{nk} \sum_{i=1}^M w(\frac{j-i}{k}) X_i \le x\right]}.$$
(3.17)

Weak consistency of this estimator will be derived in Section 5.3.

For our simulated example kernel estimates  $\hat{g}_M$  and  $\hat{F}_M$  of g and F, respectively, with k equal to 50 are given in Figure 4.

### 4 Relevant techniques

In our proofs we shall use repeatedly the powerful method of Poissonization and a device involving  $L_1$  convergence.

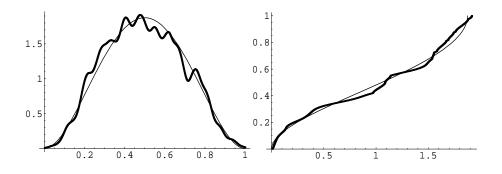


Figure 4: g, F, and estimates  $\hat{g}_M$  and  $\hat{F}_M$  by kernel smoothing.

#### 4.1 Poissonization

Consider the random vectors X and Y, with

$$X = (X_1, \dots, X_M) \sim \operatorname{mult}(n, p_M) \quad \text{and} \quad Y = (Y_1, \dots, Y_M), \ Y_i \sim \operatorname{Poisson}(np_{Mi}), \quad (4.18)$$

where  $Y_1, \ldots, Y_M$  are independent. Note

$$N = \sum_{i=1}^{M} Y_i \sim \text{Poisson}(n).$$
(4.19)

Given N = k the random vector Y has a mult $(k, p_M)$  distribution.

Based on an infinite sequence of  $mult(1, p_{M1}, \ldots, p_{MM})$  random vectors one can construct vectors X and Y, the cell counts over n and N of these vectors repectively, with the distributions (4.18). Given N = k they are coupled as follows

$$k \le n: \quad X = Y + \text{mult}(n - k, p_M),$$
  
 $k > n: \quad Y = X + \text{mult}(k - n, p_M).$ 
(4.20)

Note that this shows that either  $X_i \leq Y_i$  for all i or  $X_i \geq Y_i$  for all i.

### 4.2 Convergence in $L_1$ and weak convergence

An important step in the (in)consistency proofs is to show that "Poissonization is allowed", i.e. that we can transfer the limit result for the estimator based on the Poissonized sample, the "Poissonized version", to the original estimator. The following proposition is used repeatedly, also if no Poissonized version is involved.

**Proposition 4.1** Let F be a distribution function and let  $\hat{F}_n$  and  $\tilde{F}_n$  be possibly random distribution functions. If

$$\tilde{F}_n \xrightarrow{w} F$$
, in probability, (4.21)

and

$$\int |\hat{F}_n - \tilde{F}_n| \xrightarrow{P} 0 \tag{4.22}$$

hold, then

$$\hat{F}_n \xrightarrow{w} F$$
, in probability, (4.23)

is valid, i.e. for all  $\epsilon > 0$  and all continuity points  $x_0$  of F

$$P(|\hat{F}_n(x_0) - F(x_0)| > \epsilon) \to 0.$$
(4.24)

In the special case where  $\tilde{F}_n$  equals F, the proposition states that  $L_1$  convergence implies weak convergence.

**Proof** Note that for all  $x_0$  and all  $\delta > 0$  we have

$$\int_{x_0-\delta}^{x_0+\delta} |\hat{F}_n - F| \le \int_{-\infty}^{\infty} |\hat{F}_n - \tilde{F}| + \int_{x_0-\delta}^{x_0+\delta} |\tilde{F}_n - F|.$$
(4.25)

Let  $x_0$  denote an arbitrary continuity point of F and  $\epsilon$  an arbitrary positive number. Choose  $\delta > 0$  such that  $F(x_0 + \delta) - F(x_0 - \delta) \le \epsilon$  and such that  $x_0 - \delta$  and  $x_0 + \delta$  are continuity points of F. Then

$$|\tilde{F}_n(x_0 - \delta) - F(x_0 - \delta)| < \epsilon \text{ and } |\tilde{F}_n(x_0 + \delta) - F(x_0 + \delta)| < \epsilon$$

$$(4.26)$$

imply

$$\int_{x_0-\delta}^{x_0+\delta} |\tilde{F}_n - F| < 4\delta\epsilon.$$
(4.27)

Hence, we have

$$P\left(\int_{x_0-\delta}^{x_0+\delta} |\tilde{F}_n - F| \ge 4\delta\epsilon\right)$$

$$\leq P(|\tilde{F}_n(x_0 - \delta) - F(x_0 - \delta)| \ge \epsilon) + P(|\tilde{F}_n(x_0 + \delta) - F(x_0 + \delta)| \ge \epsilon)$$
(4.28)

and, by (4.21),

$$\int_{x_0-\delta}^{x_0+\delta} |\tilde{F}_n - F| \xrightarrow{P} 0.$$
(4.29)

Consequently, by (4.22) and (4.25) we get

$$\int_{x_0-\delta}^{x_0+\delta} |\hat{F}_n - F| \xrightarrow{P} 0.$$
(4.30)

Choose  $0 < \delta' < \delta$  such that  $F(x_0 + \delta') \leq F(x_0) + \frac{1}{2}\epsilon$  and  $F(x_0 - \delta') \geq F(x_0) - \frac{1}{2}\epsilon$ . Then we see

$$|\hat{F}_n(x_0) - F(x_0)| \ge \epsilon \Rightarrow \int_{x_0 - \delta'}^{x_0 + \delta'} |\hat{F}_n - F| \ge \frac{1}{2} \delta' \epsilon$$
(4.31)

and hence

$$P(|\hat{F}_n(x_0) - F(x_0)| \ge \epsilon) \le P\left(\int_{x_0 - \delta'}^{x_0 + \delta'} |\hat{F}_n - F| \ge \frac{1}{2}\delta'\epsilon\right)$$
$$\le P\left(\int_{x_0 - \delta}^{x_0 + \delta} |\hat{F}_n - F| \ge \frac{1}{2}\delta'\epsilon\right) \to 0.$$

Since this holds for arbitrary continuity points  $x_0$  and arbitrary  $\epsilon > 0$  we have established  $\hat{F}_n \xrightarrow{w} F$ , in probability.

## 5 Consistency

#### 5.1 The natural estimator

The basic trick in dealing with the difference of the natural estimator and its Poissonized version,

$$\tilde{F}_M(x) = \frac{1}{M} \sum_{i=1}^M \mathbf{1}_{[M\frac{Y_i}{n} \le x]},$$
(5.32)

uses the coupling as in (4.20) and is given by the following string of inequalities

$$\begin{aligned} |\hat{F}_{M}(x) - \tilde{F}_{M}(x)| &\leq \frac{1}{M} \sum_{i=1}^{M} |\mathbf{1}_{[M\frac{X_{i}}{n} \leq x]} - \mathbf{1}_{[M\frac{Y_{i}}{n} \leq x]}| \\ &\leq \frac{1}{M} \sum_{i=1}^{M} \mathbf{1}_{[X_{i} \neq Y_{i}]} \leq \frac{|N-n|}{M} = O_{P}\left(\frac{\sqrt{n}}{M}\right). \end{aligned}$$
(5.33)

By (1.1) the right hand side converges to zero in probability and this shows that Poissonization is allowed.

Because of the independence of the Poisson counts  $Y_i$  we can easily bound the variance of the Poissonized estimator. We get

$$\operatorname{Var} \tilde{F}_{M}(x) = \operatorname{Var} \frac{1}{M} \sum_{i=1}^{M} \mathbf{1}_{[M\frac{Y_{i}}{n} \le x]} \le \frac{1}{4M} \to 0.$$
(5.34)

We also have

$$E \tilde{F}_M(x) = \frac{1}{M} \sum_{i=1}^M P(\frac{M}{n} Y_i \le x) \neq \frac{1}{M} \sum_{i=1}^M \mathbf{1}_{[Mp_{Mi} \le x]} = F_M(x)$$
(5.35)

and

$$E \int x^2 d\tilde{F}_M(x) = E \frac{1}{M} \sum_{i=1}^M \left(\frac{M}{n} Y_i\right)^2$$

$$= \frac{1}{M} \sum_{i=1}^M \left(\frac{M}{n}\right)^2 \{np_{Mi} + (np_{Mi})^2\} = \frac{M}{n} + \int x^2 d F_M(x).$$
(5.36)

Together with (1.1) this gives two reasons why  $\tilde{F}_M(x)$  is probably not a consistent estimator of F. Then, by (5.33) the natural estimator has to be inconsistent too.

The inconsistency of the structural distribution function has been established in Khmaladze (1988), Khmaladze and Chitashvili (1989), Klaassen and Mnatsakanov (2000) and Van Es and Kolios (2002). In these papers the situation is considered of a *large number of rare events*, i.e.  $n/M \to \lambda$  for some constant  $\lambda$ . The explicit limit in probability of  $\hat{F}_M(x)$  turns out to be a Poisson mixture of F then.

### 5.2 Grouping

Under the additional assumption  $n/M \to \lambda$ , for some constant  $\lambda$ , weak consistency of the estimator based on grouped cells has been proved, without using Poissonization, by Klaassen and Mnatsakanov (2000) and by the Poissonization method for the simpler case of equal group size, i.e.  $k_j = k$ , by Van Es and Kolios (2002). We shall prove the following generalization without using Poissonization.

#### Theorem 5.1 If $m/n \to 0$ ,

$$\sup_{1 \le j \le m} \frac{k_j - k_{j-1}}{M} \to 0,$$
 (5.37)

and

$$\sup_{0 < u \le 1} |g_M(u) - g(u)| \to 0$$
(5.38)

are valid for some limiting parent density g that is continuous on [0, 1], then

$$\hat{F}_M \xrightarrow{w} F$$
, in probability, (5.39)

holds with

$$\hat{F}_M(x) = \frac{1}{M} \sum_{j=1}^m (k_j - k_{j-1}) \mathbf{1}_{\left[\frac{M}{n(k_j - k_{j-1})} \sum_{i=k_{j-1}+1}^{k_j} X_i \le x\right]}.$$
(5.40)

#### Proof

The estimator  $\hat{F}_M$  behaves asymptotically as

$$\bar{F}_M(x) = \frac{1}{M} \sum_{j=1}^m (k_j - k_{j-1}) \mathbf{1}_{[\frac{Mq_{mj}}{k_j - k_{j-1}} \le x]}.$$
(5.41)

Indeed, in view of  $\int |\mathbf{1}_{[a \le x]} - \mathbf{1}_{[b \le x]}| dx = |b - a|$  we have

$$\int |\hat{F}_{M}(x) - \bar{F}_{M}(x)| dx 
\leq \int \sum_{j=1}^{m} \frac{k_{j} - k_{j-1}}{M} \Big| \mathbf{1}_{[\frac{M\bar{X}_{j}}{n(k_{j} - k_{j-1})} \leq x]} - \mathbf{1}_{[\frac{Mq_{mj}}{k_{j} - k_{j-1}} \leq x]} \Big| dx$$

$$= \sum_{j=1}^{m} \frac{k_{j} - k_{j-1}}{M} \Big| \frac{M\bar{X}_{j}}{n(k_{j} - k_{j-1})} - \frac{Mq_{mj}}{k_{j} - k_{j-1}} \Big|.$$
(5.42)

Consequently, we obtain

$$E \int |\hat{F}_{M}(x) - \bar{F}_{M}(x)| dx \leq \frac{m}{n} \frac{1}{m} \sum_{j=1}^{m} E |\bar{X}_{j} - nq_{mj}|$$

$$\leq \frac{m}{n} \sqrt{\frac{1}{m} \sum_{j=1}^{m} E (\bar{X}_{j} - nq_{mj})^{2}} = \frac{m}{n} \sqrt{\frac{1}{m} \sum_{j=1}^{m} nq_{mj} (1 - q_{mj})}$$

$$\leq \sqrt{\frac{m}{n}} \to 0$$

and hence

$$\int |\hat{F}_M(x) - \bar{F}_M(x)| dx \xrightarrow{P} 0.$$
(5.43)

In order to prove  $\hat{F}_M \xrightarrow{w} F$  in probability, by Proposition 4.1 it remains to show  $\bar{F}_M \xrightarrow{w} F$ . Consider the function

$$\bar{g}_M(u) = \sum_{j=1}^m \frac{1}{k_j - k_{j-1}} \sum_{i=k_{j-1}+1}^{k_j} Mp_{Mi} \mathbf{1}_{\left(\frac{k_{j-1}}{M}, \frac{k_j}{M}\right]}(u).$$
(5.44)

For  $k_{j-1}/M < u \leq k_j/M$  we have

$$\begin{aligned} |\bar{g}_M(u) - g(u)| &\leq \frac{1}{k_j - k_{j-1}} \sum_{i=k_{j-1}+1}^{k_j} |Mp_{Mi} - g(u)| \\ &\leq \sup_{\substack{k_{j-1}/M < v \leq k_j/M \\ v}} |g_M(v) - g(u)| \\ &\leq \sup_{v} |g_M(v) - g(v)| + \sup_{|u-v| \leq \sup_j (k_j - k_{j-1})/M} |g(v) - g(u)|. \end{aligned}$$

By assumption, the function g is uniformly continuous and hence  $\sup_{j}(k_j - k_{j-1})/M \to 0$ implies  $\bar{g}_M(U) \to g(U)$ , almost surely, and in distribution, i.e.  $\bar{F} \xrightarrow{w} F$ , which completes the proof of the theorem. 

#### 5.3The kernel type estimator

Weak consistency of the kernel type estimator is established by the next theorem.

**Theorem 5.2** If  $k \to \infty, k/M \to 0, M/(nk) \to 0$  hold, if w is a density that is Riemann integrable on bounded intervals, that is also Riemann square integrable on bounded intervals, and that has bounded support or is ultimately monotone in its tails, and if

$$\sup_{0 < u \le 1} |g_M(u) - g(u)| \to 0 \tag{5.45}$$

holds with q continuous on [0, 1], then

$$\hat{F}_M \xrightarrow{w} F$$
, in probability, (5.46)

is valid for

$$\hat{F}_M(x) = \frac{1}{M} \sum_{j=1}^M \mathbf{1}_{\left[\frac{M}{nk} \sum_{i=1}^M w(\frac{j-i}{k}) X_i \le x\right]}.$$
(5.47)

 $\mathbf{Proof} \ \mathrm{Let}$ 

$$\tilde{F}_M(x) = \frac{1}{M} \sum_{j=1}^M \mathbf{1}_{\left[\frac{M}{nk} \sum_{i=1}^M w(\frac{j-i}{k})Y_i \le x\right]}$$
(5.48)

be the Poissonized version of  $\hat{F}_M(x)$ . Note that by the coupling argument  $X_i \ge Y_i$  for all *i* or  $X_i \le Y_i$  for all *i*. Since *w* is a Riemann integrable density we thus get

$$\begin{split} & \to \int |\hat{F}_{M}(x) - \tilde{F}_{M}(x)| dx \\ & \leq \quad E \frac{1}{M} \sum_{j=1}^{M} \int |\mathbf{1}_{[\frac{M}{nk} \sum_{i=1}^{M} w(\frac{j-i}{k})X_{i} \leq x]} - \mathbf{1}_{[\frac{M}{nk} \sum_{i=1}^{M} w(\frac{j-i}{k})Y_{i} \leq x]}| dx \\ & = \quad E \frac{1}{M} \sum_{j=1}^{M} \left| \frac{M}{nk} \sum_{i=1}^{M} w\left(\frac{j-i}{k}\right)(X_{i} - Y_{i}) \right| = E \frac{1}{M} \sum_{j=1}^{M} \frac{M}{nk} \sum_{i=1}^{M} w\left(\frac{j-i}{k}\right)|X_{i} - Y_{i}| \\ & = \quad E \frac{1}{n} \sum_{i=1}^{M} \left( \sum_{j=1}^{M} \frac{1}{k} w\left(\frac{j-i}{k}\right) \right)|X_{i} - Y_{i}| \leq \sum_{l \in \mathbb{Z}} \frac{1}{k} w\left(\frac{l}{k}\right) E \frac{|N-n|}{n} = O\left(\frac{1}{\sqrt{n}}\right). \end{split}$$

Consequently, by Proposition 4.1 it suffices to prove

$$\tilde{F}_M \xrightarrow{w} F$$
, in probability. (5.49)

Define

$$\bar{F}_M(x) = \frac{1}{M} \sum_{j=1}^M \mathbf{1}_{\left[\frac{1}{k} \sum_{i=1}^M w(\frac{j-i}{k}) M p_{Mi} \le x\right]}.$$
(5.50)

To prove (5.49), by Proposition 4.1, it suffices to prove

$$E \int |\tilde{F}_M(x) - \bar{F}_M(x)| dx \xrightarrow{P} 0 \quad \text{and} \quad \bar{F}_M \xrightarrow{w} F, \text{ in probability.}$$
 (5.51)

Indeed, since the  $Y_i$  are independent and w is square Riemann integrable, we have

$$\begin{split} & \mathcal{E} \int |\tilde{F}_{M}(x) - \bar{F}_{M}(x)| dx \leq \frac{1}{M} \sum_{j=1}^{M} \mathcal{E} \left| \frac{M}{nk} \sum_{i=1}^{M} w \left( \frac{j-i}{k} \right) (Y_{i} - np_{Mi}) \right| \\ & \leq \sqrt{\frac{1}{M} \sum_{j=1}^{M} \operatorname{Var} \left\{ \frac{M}{nk} \sum_{i=1}^{M} w \left( \frac{j-i}{k} \right) (Y_{i} - np_{Mi}) \right\}} \\ & = \sqrt{\frac{M}{n^{2}k^{2}} \sum_{j=1}^{M} \sum_{i=1}^{M} w^{2} \left( \frac{j-i}{k} \right) np_{Mi}} \leq \sqrt{\frac{M}{nk^{2}} \sum_{i=1}^{M} \sum_{\ell \in \mathbb{Z}} w^{2} \left( \frac{\ell}{k} \right) p_{Mi}} \\ & = \sqrt{\frac{M}{nk} \sum_{\ell \in \mathbb{Z}} \frac{1}{k} w^{2} \left( \frac{\ell}{k} \right)} = O\left(\sqrt{\frac{M}{nk}}\right) \to 0, \end{split}$$

because of  $k \to \infty$  and  $M/(nk) \to 0$ . This proves the first statement of (5.51).

Finally, we prove the second statement of (5.51). As parent density for the distribution function  $\bar{F}_M$  we choose

$$\bar{g}_M(u) = \sum_{j=1}^M \frac{1}{k} \sum_{i=1}^M w\left(\frac{j-i}{k}\right) M p_{Mi} \, \mathbf{1}_{\left(\frac{j-1}{M}, \frac{j}{M}\right]}(u), \ u \in \mathbb{R}.$$
(5.52)

Note that  $g_M$  vanishes outside (0,1]. Fix  $u \in (0,1)$ . For  $u \in (\frac{j-1}{M}, \frac{j}{M}]$ , and K > 0 fixed, we have

$$\begin{aligned} &|\bar{g}_{M}(u) - g(u)| \\ &\leq \sum_{\ell \in \mathbb{Z}} \frac{1}{k} w\left(\frac{\ell}{k}\right) \left| g_{M}\left(\frac{j-\ell}{M}\right) - g\left(\frac{j-\ell}{M}\right) \right| \\ &+ \sum_{|\ell| \leq Kk} \frac{1}{k} w\left(\frac{\ell}{k}\right) \left| g\left(\frac{j-\ell}{M}\right) - g(u) \right| \\ &+ \left\{ \sum_{|\ell| > Kk} \frac{1}{k} w\left(\frac{\ell}{k}\right) + \left| \sum_{\ell \in \mathbb{Z}} \frac{1}{k} w\left(\frac{\ell}{k}\right) - 1 \right| \right\} \sup_{u} g(u). \end{aligned}$$

Note that the conditions imposed on w guarantee that

$$\sum_{|\ell|>Kk} \frac{1}{k} w\left(\frac{\ell}{k}\right) \tag{5.53}$$

is arbitrarily small for K sufficiently large, that

$$\sum_{|\ell| \le Kk} \frac{1}{k} w\left(\frac{\ell}{k}\right) \to \int_{-K}^{K} w(u) du,$$
(5.54)

which is arbitrarily close to one for K large enough, and hence that

$$\sum_{\ell \in \mathbb{Z}} \frac{1}{k} w\left(\frac{\ell}{k}\right) \to 1, \tag{5.55}$$

as  $k \to \infty$ . Consequently, in view of (5.45), and in view of the uniform continuity and boundedness of g, all three terms at the right hand side tend to zero as  $k \to \infty$  and subsequently  $K \to \infty$ . So,  $\bar{g}_M(U) \to g(U)$ , almost surely and in distribution, which implies  $\bar{F}_M \xrightarrow{w} F$ .

## 6 Discussion

The key assumption in the consistency proofs of the grouping and kernel estimators is the existence of a limiting parent density. This is a reasonable assumption only, if there is a natural ordering of the cells and neighboring cells have approximately the same cell probabilities. In applications like e.g. linguistics this need not be the case. Consider a text of n words of an author with a vocabulary of M words. Here the words in the vocabulary correspond to the cells of the multinomial distribution and the existence of a limiting or approximating parent density is rather unrealistic. To a lesser extent this might be the case in biology, where cells correspond to species and n is the number of individuals found in some ecological entity.

An estimator that is consistent even if our key assumption does not hold, has been constructed in Klaassen and Mnatsakanov (2000). However, it seems to have a logarithmic rate of convergence only. The rates of convergence of our grouping and kernel estimators will depend on the rate at which the assumed limiting parent density can be estimated. This issue is still to be investigated, but under the assumption  $n/M \rightarrow \lambda$ , for some constant  $\lambda$ , Van Es and Kolios (2002) show that, for the relatively simple case of equal group size, an algebraic rate of convergence can be achieved by the estimator based on grouping.

Since the estimators studied here are based on smoothing of the cell frequencies an important open problem is the choice of the smoothing parameter. For the estimator based on grouping this is the choice of the sizes of the groups and for the kernel type estimator the choice of the bandwidth. By studying convergence rates these choices may be optimized.

### Acknowledgement

This paper has been prepared under INTAS-97-Georgia-1828.

## References

- Aerts, M., Augustyns, I. and P. Janssen (2000), Central limit theorem for the total squared error of local polynimial estimators of cell probabilities, J. Statist. Plann. Inference, 91, 181–193.
- Van Es, B. and S. Kolios (2002), Estimating a structural distribution function by grouping, Mathematics ArXiv PR/0203080.
- Khmaladze, E.V. (1988), The statistical analysis of a large number of rare events, Report MS-R8804, CWI, Amsterdam.
- Khmaladze, E.V. and R.Ya. Chitashvili (1989), Statistical analysis of a large number of rare events and related problems (Russian), Proc. A. Razmadze Math. Inst. Georgian Acad. Sci., Tbilisi, 92, 196-245.
- Klaassen, C.A.J. and R.M. Mnatsakanov (2000), Consistent estimation of the structural distribution function, Scand. J. Statist., 27, 733–746.