

Determination of quantum symmetries for higher *ADE* systems from the modular T matrix

R. Coquereaux¹ ^{*}, G. Schieber^{1, 2} [†]

¹ *Centre de Physique Théorique and CIRM
Campus de Luminy
F-13288 Marseille - France*

² *Instituto de Física, Universidade Federal do Rio de Janeiro
Ilha do Fundão, Caixa Postal 68528
21941-972, Rio de Janeiro, Brasil*

Abstract

We show that the Ocneanu algebra of quantum symmetries, for an *ADE* diagram (or for higher Coxeter-Dynkin systems, like the Di Francesco - Zuber system) can be, in most cases, deduced from the structure of the modular T matrix in the A series. We recover in this way the (known) quantum symmetries of $su(2)$ diagrams and illustrate our method by studying those associated with the three genuine exceptional diagrams of type $su(3)$, namely \mathcal{E}_5 , \mathcal{E}_9 and \mathcal{E}_{21} . This also provides the shortest way to the determination of twisted partition functions in boundary conformal field theory with defect lines.

Keywords: conformal field theories, *ADE*, modular invariance, quantum symmetries, Coxeter-Dynkin systems, Hopf algebras, quantum groups.

hep-th/0203242
CPT-2002/P.4336

^{*} Email: Robert.Coquereaux@cpt.univ-mrs.fr

[†] Email: schieber@if.ufrj.br

1 Introduction

This article provides a simple tool for the determination, in most cases, of the algebra of quantum symmetries associated with *ADE* Dynkin diagrams (considered as quantum $su(2)$ objects) or with their generalizations to higher systems (Di Francesco - Zuber diagrams in the case of $su(3)$).

Although a precise general definition of extended Coxeter-Dynkin systems is still lacking, the known examples always contain a “principal” series (the \mathcal{A} series) and a finite number of “genuine exceptional” cases [24]. The other diagrams of the system are obtained as orbifolds of the genuine diagrams (exceptional or not) and as twists or conjugates (sometimes both) of the genuine diagrams and of their orbifolds. In the case of $su(2)$ (the usual *ADE* system), we have the principal A series, and the two genuine exceptional cases E_6 and E_8 ; the D_{2n} diagrams are orbifolds of the A_{4n-3} diagrams; the D_{2n+1} diagrams are orbifolds of the A_{4n-1} diagrams and E_7 is a twist of the D_{10} diagram (itself an orbifold of A_{17}). In the case of $su(3)$ (the Di Francesco - Zuber system, slightly amended by A.Ocneanu in [25]), we have the principal series \mathcal{A}_k , and three genuine exceptional diagrams: \mathcal{E}_5 , \mathcal{E}_9 and \mathcal{E}_{21} ; the others (in particular the other four exceptionals) of the system are obtained from these genuine diagrams by orbifolding, twisting and conjugating.

In some cases, the vector space spanned by the vertices of a given diagram G admits “self-fusion” [27], [28], i.e., it possesses an associative algebra structure with positive integral structure constants (like A_n , D_{2n} , E_6 and E_8 for the $su(2)$ system). Sometimes it does not (like D_{2n+1} and E_7). In all cases, this vector space is a module over the associative algebra of the particular diagram A of the \mathcal{A} series which has the same Coxeter number (whose definition has to be suitably generalized for the higher systems).

The \mathcal{A} series is always modular: one can define a representation of $SL(2, \mathbb{Z})$ on the vector space of every diagram of this class (actually this representation factors to a finite group, but we shall not need this information here). The standard generators of this group are called S and T . The vector space of the chosen diagram comes with a particular basis, where the basis vectors are associated with graph vertices. The operator T is diagonal on the vertices.

Take G a diagram and A the corresponding member of the \mathcal{A} series. Being a module over the algebra of A , there exist induction-restriction maps between G and A and one can try to define an action of $SL(2, \mathbb{Z})$ on the vector space of G , in a way that would be compatible with those maps; this is not necessarily possible. In plain terms: suppose that the vertex σ of G appears both in the branching rules (restriction map from A to G) of vertices τ_p and τ_q of A ; one could think of defining the value of the modular generator T on σ either as $T(\tau_p)$ or as $T(\tau_q)$, but this is ambiguous, unless these two values are equal. In general, there is only a subset J of the vertices of G for which T can be defined: a vertex σ will belong to this subset whenever T is constant along the vertices of A whose restriction to G contains σ .

Following Ocneanu [23], to every diagram G (with or without self-fusion) belonging to a Coxeter-Dynkin system, one can associate a bialgebra $\mathcal{B}G$. This bialgebra should be, technically, a weak Hopf algebra – or quantum groupoid – and we have checked this in a few cases, but we are not aware of any general proof (see our comments in the final section). By using a particular scalar product, one can trade the comultiplication for a multiplication and think that $\mathcal{B}G$ is a di-algebra rather than a bialgebra. There are two – usually distinct – block decompositions for this di-algebra. Blocks of the first type are labelled by points of a diagram A (the member of the \mathcal{A} series that has same Coxeter number as G). Blocks of the second type are labelled by points of another diagram that we call $Oc(G)$. The two sets of orthogonal projectors associated with these two block decompositions can be multiplied with either of these two associative multiplications and this allows one to define associative algebra structures on the vector spaces spanned by the vertices of the two graphs A and $Oc(G)$. We denote these algebras by the same symbol as the graphs themselves. In the particular case where G is a member of the \mathcal{A} series, these algebras coincide. In all cases, A is an algebra with a single generator and it is commutative. $Oc(G)$, also called “algebra of quantum symmetries of G ”, is in general an algebra with two generators (only one if $G = A$) and it is not always commutative.

In the cases where $Oc(G)$ is commutative, we observe that this algebra of quantum symmetries can be written in terms of a tensor product of appropriate graph algebras, but the tensor product should be taken above some subalgebra determined by the modular properties of the graph G and

we refer to section 3 for a discussion of the several *ADE* cases. Paradoxically, the simplest cases (besides the A_n) are those where the diagram G is an exceptional diagram equal to E_6 or E_8 (notice that E_7 does not enjoy self-fusion); in those simple cases $Oc(G)$ is isomorphic with $G \otimes_J G$, where J is the particular subalgebra of the graph algebra of G whose determination (using modular considerations) was sketched previously. The tensor product sign, taken “above J ”, means that we identify $au \otimes b$ and $a \otimes ub$ whenever $u \in J \subset G$. When $Oc(G)$ is not commutative, the method is not fully satisfactory, as we shall see.

The structure of our article is as follows. The first section reminds the reader several useful (but not necessarily widely known) facts about graph algebras and their quantum symmetries. It also precises our notations. The reader already familiar with quantum symmetries of graphs may skip this part. In the second section, we consider the $su(2)$ Coxeter-Dynkin system, i.e., the usual *ADE* diagrams. For every one of them we simply recover the structure of $Oc(G)$ by our method (which is not fully satisfactory for D_{2n} , since the algebra of quantum symmetries of the later is non commutative). We give more details on the E_6 case because it is both nice and pedagogical. In the third section, we move to the $su(3)$ Coxeter-Dynkin system. After some generalities on these Di Francesco - Zuber graphs and a short description of the cases associated with diagrams of \mathcal{A} type (which are relatively trivial), we study, in details, also because it is simple enough to be pedagogical, the quantum symmetries of the diagram \mathcal{E}_5 (the David star), which is one of the three genuine exceptional cases and is a module over \mathcal{A}_5 . The technique being now clear, we list only the results for the other two genuine exceptional diagrams \mathcal{E}_9 and \mathcal{E}_{21} , i.e., we give their induction-restriction graphs, the values of the modular operator T and, for \mathcal{E}_5 and \mathcal{E}_{21} , the structure of their Ocneanu graph. To every point of such a graph, one may associate a “toric matrix” [7], [23], or, equivalently, a twisted partition function in boundary conformal field theory with defect lines [31]; we also give their explicit expressions for the studied $su(3)$ cases, at least those associated with the so-called ambichiral points (to keep the size of this paper reasonable). The list of Di Francesco - Zuber graphs being quite long, we stop at this point, but all the other associated Ocneanu graphs should be obtained by proper generalizations of the study made for $su(2)$; the details can, admittedly, be quite intricate, in particular for those graphs for which $Oc(G)$ is not commutative.

Many topics discussed in the present paper are already known to experts. We believe however that a systematic discussion of the correspondence between the eigenvalues of the T operators and the determination of quantum symmetries is not available elsewhere. Our explicit results concerning the Ocneanu graphs of several exceptional diagrams of the $su(3)$ system seem also to be new, and, we hope, of interest for the reader.

2 About Coxeter-Dynkin graph algebras and their quantum symmetries

2.1 Generalities

To a diagram G belonging to a (possibly higher) Coxeter-Dynkin system, one can associate [23] a bialgebra $\mathcal{B}(G)$ that we call Ocneanu-Racah-Wigner bialgebra (the precise definition of this bialgebra uses the notion of essential paths on the graph G : see our discussion in the Appendix). According to A. Ocneanu (unpublished), this object, also called “algebra of double triangles”, is a semi-simple weak Hopf algebra (or quantum groupoid) — see [3], [21], for general properties of quantum groupoids. We shall not use it explicitly in our paper and it is enough to say that, as a bialgebra, it possesses two associative algebra structures (say “composition \circ ” and “convolution \star ”), for which the underlying vector space can be block diagonalized (i.e., decomposed as a sum of matrix algebras) in two different ways. Diagonalization of the convolution product is encoded by a finite dimensional algebra $Oc(G)$ called “algebra of quantum symmetries”. As a vector space, $Oc(G)$ contains one linear generator for every single block of $(\mathcal{B}(G), \star)$. As an algebra, it has a unit called $\underline{0}$ and two generators called $\underline{1}_L$ and $\underline{1}_R$, which, when G is a member of an \mathcal{A} series, coincide. Like the graph algebra of G (when it exists), the algebra $Oc(G)$ comes with a preferred basis. Even when the vector space of G does not admit self-fusion, so that it is only a module over the corresponding \mathcal{A} , the associated object $Oc(G)$ is always both an associative algebra and a bimodule over $\mathcal{A} \otimes \mathcal{A}$. This last structure is encoded by a set of matrices that we call “toric matrices”; there is one such matrix for every point of the Ocneanu graph. The multiplicative structure of $Oc(G)$ is fully determined by the two Cayley graphs of multiplication by the generators; the union of these two graphs is called the Ocneanu graph of G and is denoted by the same symbol. In most cases, $Oc(G)$ is isomorphic with a tensor product – over a particular subalgebra J – of two associative and commutative algebras; we write $\dot{\otimes} \equiv \otimes_J$ this tensor product; in these cases, $Oc(G)$ is commutative. When it is not commutative (the case of D_{2n} for the $su(2)$ system), one has also to add some matrix algebra component to this tensor product, in order to take the non-commutativity into account (see [8] for explicit formulas for D_{2n} cases). The two generators of $Oc(G)$ read $\underline{1}_L = 1 \dot{\otimes} 0$ and $\underline{1}_R = 0 \dot{\otimes} 1$. Their algebraic span are respectively the “left chiral” and “right chiral” parts. The intersection of chiral subalgebras is called “ambichiral” and the vector space spanned by those (preferred) linear generators which belong to none of the chiral parts is called “the supplementary part”. All these structures lead to “nimreps” (non-negative integer valued matrix representations) of certain algebras [30].

From the point of view of Conformal Field Theory, we are interested in partition functions on a torus with defect lines. When there are no defects these partition functions are modular invariant; this is usually not so in the presence of defects. In all cases, they are sesquilinear forms with non negative integer entries defined on the vector space spanned by the characters of an affine Lie algebra $\widehat{\mathcal{G}}$. Here we forget this interpretation and replace these characters by vertices of a diagram of type \mathcal{A} . Partition functions are therefore square matrices indexed by these vertices. It was recognized more than seven years ago by A. Ocneanu (published reference is [23]) that “the” modular invariant of Capelli-Itzykson-Zuber [4], [26], [33], for a given ADE diagram G , was given by the toric matrix W_0 associated with the origin $\underline{0}$ of the graph $Oc(G)$. To see an example of how all this works, the reader may look at [7], where toric matrices W_x associated with the twelve points x of the graph $Oc(E_6)$ are calculated. In [29] it was shown (among other things) that to the other points – other than the origin – of a graph $Oc(G)$ can be associated partition functions in boundary conformal field theory (BCFT) with one defect line; these functions are not modular invariant. More general toric matrices (or partition functions) $W_{x,y}$, associated to BCFT with two defect lines, were also introduced in the same paper (note: $W_x \equiv W_{x,\underline{0}}$). Fully explicit expressions for the twisted partition functions W_x are given in [8], for all ADE cases, by using the formalism introduced in [7]. This was done independently of the work [31]. It should probably be stressed that all these expressions were already obtained (but unpublished) almost eight years ago by A. Ocneanu himself.

The direct determination of the algebra $Oc(G)$, with the definition provided by A. Ocneanu,

is not an easy task and the associated graphs are only known (published) for the $su(2)$ Coxeter-Dynkin system. One of the purposes of [7] and [8], besides the calculation of the toric matrices, was actually to give an algebraic construction providing a realization of the algebra $Oc(G)$ in terms of graph algebras associated with appropriated Dynkin diagrams. In the simple cases (paradoxically, for Dynkin diagrams, besides the A_n themselves, the “simple” cases happen to be those where G is an exceptional diagram equal to E_6 or E_8), the algebra of quantum symmetries is isomorphic with $G \otimes_J G$, where J is a particular subalgebra of the algebra of G (we refer to [8] for a discussion of all ADE cases). The tensor product sign, taken “above J ”, means that we identify $au \otimes b$ and $a \otimes ub$ whenever $u \in J \subset G$. In the last quoted reference, the Ocneanu graphs, determined by Ocneanu himself, had to be taken as an input. This was a weak point in our approach.

For the $su(2)$ Dynkin system, i.e., for ADE diagrams, one purpose of the present article is to show that the structure of $Oc(G)$, can be, in most cases, determined from the eigenvalues of the modular T matrix in the Hurwitz-Verlinde representation [1], [15], [34], associated with the graph algebra of A_n . The method is general but its implementation depends about the type of diagram considered, i.e., whether it is a member of the \mathcal{A} series, a genuine exceptional, or if it is obtained as an orbifold or by twisting. In any case, one has first to select a particular subspace J by using the list of eigenvalues of the modular operator T acting on the vertices belonging to the corresponding \mathcal{A} diagram. In the case of E_6 , for instance, the subset J , obtained as explained in the introduction, by using a modular constraint on the induction-restriction rules coming from the A_{11} action, is isomorphic with an A_3 subalgebra of E_6 and the Ocneanu algebra $Oc(E_6)$ is recognized as $E_6 \otimes_{A_3} E_6$. Warning: everywhere in this paper, the symbol denoting the diagram also denotes its corresponding associative graph algebra, when it exists; it never refers to the corresponding Lie algebra with the same name (for the higher Coxeter-Dynkin systems, this would not even be an algebra in the usual sense!). The analysis of the D_{2n} cases, where $Oc(G)$ is not commutative, is more subtle.

For the $su(3)$ system, a direct diagonalization of the convolution law \star of the bialgebra $\mathcal{B}(G)$ was never performed explicitly (or maybe by A. Ocneanu, but this information is not available), and the algebras $Oc(G)$ – or their Cayley graphs – have never been calculated (published) or even properly defined; therefore our method, which can indeed be generalized in a straightforward manner to this more general setting, has a conjectural flavor since we do not compare our results with those that would be obtained by a direct approach. Nevertheless, we have checked, in the case of exceptional graphs of $su(3)$ type, that partition functions (toric matrices) associated with the origin of “our” Ocneanu graphs indeed coincide with the modular invariant partition functions calculated by [13] and that expected sum rules also hold (non trivial equalities between two sums of squares coming from the diagonalization of the two associative structures for a given bialgebra). We obtain also, as a by - product, the list of twisted partition functions corresponding to a given diagram G (there are 24 of them for the exceptional \mathcal{E}_5 case of the $su(3)$ system).

2.2 Useful formulae and notations

For Dynkin diagrams, i.e., the $su(2)$ system, κ is the (dual) Coxeter number of the diagram itself. It can be defined, without any reference to the theory of Lie algebras, from the norm β of the graph (biggest eigenvalue of the adjacency matrix): β is equal to $2 \cos\left(\frac{\pi}{\kappa}\right)$. Note that $1 < \beta < 2$ (see also [14]). For Di Francesco - Zuber graphs, i.e., the $su(3)$ system, the norm β is equal to $1 + 2 \cos\left(\frac{2\pi}{\kappa}\right)$. Note that $2 < \beta < 3$. This again defines the integer κ . We call it the “generalized Coxeter number of the graph” or “altitude” (like in [11]). We also define $q = \exp\frac{i\pi}{\kappa}$, so that $q^{2\kappa} = 1$. Another integer h characterizes the system of diagrams. For Dynkin diagrams, $h = 2$, the (dual) Coxeter number of $su(2)$. For Di Francesco - Zuber graphs, $h = 3$, the (dual) Coxeter number of $su(3)$.

The level k of a diagram is defined by the relation $k = \kappa - h$. Notation for graphs: we keep the standard notation for usual Dynkin diagrams, with subscript referring to the number of vertices, i.e., the rank of the corresponding Lie algebra. However, for consistency with the notation used for higher Coxeter-Dynkin systems, it would be better for this subscript to refer to the level k or to the altitude κ . We may use both notations, but with script capitals in the later case, for instance (Dynkin diagrams): $\mathcal{A}_{\kappa-2} = \mathcal{A}_{\kappa-1}$, $\mathcal{E}_{10} = E_6$, $\mathcal{E}_{16} = E_7$, $\mathcal{E}_{28} = E_8$. In the case of the Di Francesco - Zuber system of graphs, our subscript will always refer to the level. Since $h = 3$ for $su(3)$, we

have $k = \kappa - 3$ for all diagrams of this family. The reader should be warned that this notation is not universally accepted, and some authors may prefer to use the altitude (as an upper index) rather than the level. For instance, the graphs that we call \mathcal{E}_5 , \mathcal{E}_9 and \mathcal{E}_{21} (like in [25]) were called respectively $\mathcal{E}^{(8)}$, $\mathcal{E}_2^{(12)}$ and $\mathcal{E}^{(24)}$ in [11].

In the case of $su(N)$, there are $N - 1$ fundamental representations f , and therefore $N - 1$ graphs G^f (see [11]), representing tensor multiplication of irreps by f . Since we shall work only with $su(2)$ or $su(3)$, we need only one graph. In the case of $su(2)$, this is clear. In the case of $su(3)$, this graph is associated with one fundamental irrep (say 3), the other graph associated with its conjugate (say $\bar{3}$) is obtained by reversing all the arrows; adjacency matrices corresponding to the fundamental and to its conjugate are denoted by G and by its transpose G^T .

For a diagram of type $su(N)$, the graph algebra, when it exists, is faithfully represented (regular representation) by $r \times r$ matrices G_a . In all cases, G_0 is the identity matrix and G_1 is the adjacency matrix. We denote by r the number of vertices of the diagram G . The r linear generators σ_a of G , with dual Coxeter number (or altitude) κ are then represented by r commuting matrices G_a .

In the particular case where G is a member of the A system, the generators will be called τ_i and the corresponding matrices will be called N_i . For a diagram of type A belonging to a given $su(N)$ system, writing down matrices N_0 (identity) and N_1 (adjacency matrix) is immediate, and there are always simple recurrence formulae that allow one to compute the matrices N_i for all vertices of the A system in terms of N_0 and N_1 (thought as the basic representation). These standard recurrence formulae can be obtained for instance by making products of Young frames (see later sections for $su(2)$ and $su(3)$).

The module property (external multiplication) of the vector space associated with a diagram G , of level k and possessing r vertices, with respect to an action of the corresponding algebra \mathcal{A}_k is encoded by a set of s matrices $F_i, i = 0 \dots s - 1$, of dimension $r \times r$, sometimes called “fused graph matrices” (a misleading terminology!): $\tau_i \sigma_a = \sum_b (F_i)_{ab} \sigma_b$. The number s of vertices of \mathcal{A}_k depends on the system: for Dynkin diagrams ($\mathcal{A}_k = A_{k+1}$), $s = k + 1$; for Di Francesco - Zuber graphs, $s = (k + 1)(k + 2)/2$. Matrix F_0 is the identity and matrix $F_1 = G_1$ is also the adjacency matrix of G . The other F matrices are determined by imposing that they should obey the same recurrence relation as the N matrices; this ensures compatibility with left multiplication by the algebra \mathcal{A}_k . The sets of matrices F_i , N_i and G_a of course coincide when G is a diagram of type A . The r essential matrices E_a are rectangular matrices of dimension $s \times r$ defined by setting $(E_a)_{ib} = (F_i)_{ab}$ (the reader should be cautious about the meaning of indices: our indices i or a refer to actual vertices of the graphs but the numbers chosen for labelling rows and columns depend on some arbitrary ordering on these sets of vertices). The particular matrix E_0 is usually called “intertwiner”, in the statistical physics literature; it also describes “essential paths” emanating from the origin (we shall not need this notion in the present paper). One can check that, for graphs with self-fusion, $E_a = E_0 G_a$.

Vertices of the diagram G should be thought of as an analogue of irreducible representations for a subgroup of a group; the irreducible representations of the bigger group are themselves represented by vertices of the graph A . In this analogy, the first column of each matrix F_i describes the branching rule of τ_i with respect to the chosen subgroup (restriction mechanism). In the same way, the columns of the particular essential matrix E_0 describe the induction mechanism: the non-zero matrix elements of the column labelled by σ_b tell us what are those representations τ_i that contain σ_b in their decomposition (for the branching $A \rightarrow G$).

Let us recall how we compute the (twisted) partition functions $Z_{x,y}$, at least, in the cases where $Oc(G) \simeq G \otimes_J G$. Again, we follow the method explained in [7] and refer to [8] for a discussion of all the ADE cases, but another formalism for calculating these quantities was described in [31]. The bimodule structure of $Oc(G)$ with respect to the corresponding \mathcal{A}_k algebra is encoded by matrices $W_{x,y}$ defined as $\tau_i.x.\tau_j = \sum_y (W_{x,y})_{ij}.y$. One sets $W_x = W_{x,\underline{0}}$ and obtain the corresponding twisted partition functions as sesquilinear forms $Z_{x,y} = \overline{\chi} W_{x,y} \chi$, or $Z_x = Z_{x,\underline{0}}$. Here χ is a vector in the complex vector space \mathbb{C}^s . The modular invariant partition function is $Z_{\underline{0}}$ with $\underline{0} = 0 \otimes 0$. The $W_{x,y}$ can be simply obtained from the W_x by working out the multiplication table of $Oc(G)$ and decomposing the product $x \times y$ on the basis generators (one of us (R.C.) acknowledges discussions with M. Huerta about this). Practically, once we have the r rectangular matrices E_a , of dimension $s \times r$ (with $s = \kappa - 1$ for ADE diagrams), we first replace by 0 all the matrix elements of the

columns labelled by vertices b that *do not* belong to the subset J of the graph G , call E_a^{red} these “reduced” matrices and obtain, for each point $x = a \otimes b$ of the Ocneanu graph $Oc(G)$ (in some cases, x may be a linear combination of such elements), a “toric matrix” $W_x = E_a (E_b^{red})^T$, of size $s \times s$.

The usual partition function on a torus is calculated by identifying the states at the end of a cylinder through the trace operation. One may incorporate the action of an operator X attached to a non – trivial cycle of the cylinder before identifying the two ends. This operator should commute with the Virasoro generators and its effect is basically to twist the boundary conditions. An explicit expression, in the presence of two twists X and Y , was written for such a twisted partition function by [29], [31]; it involves matrix elements of the modular operator S . Our own determination of the toric matrices (and corresponding twisted partition functions) uses directly the fusion algebra – i.e., the graph algebra of the A_n diagrams. Of course we could, by using the Verlinde formula, express the fusion rule coefficients through the matrix S , but in our approach, the diagrams themselves are taken as primary data and we do not need to use this operator at all, at least for the determination of the $W_{x,y}$.

3 ADE diagrams: the $su(2)$ system

3.1 Preliminary remarks

ADE Dynkin diagrams are well known. Their norm (highest eigenvalue of the adjacency matrix) is $2 \cos(\frac{\pi}{\kappa}) = \beta$. Diagrams $A_{\kappa-1}$ have r points τ_j , $j = 0, \dots, \kappa - 2$, with $r = \kappa - 1 = k + 1$ (this defines the level k). In the light of McKay correspondance[20], these diagrams appear as quantum analogues of binary polyhedral groups [6], [17], [18]. For $su(2)$, the recurrence formula for adjacency matrices associated with irreps is very well known: we have $N_0 N_j = N_j$, $N_1 N_j = N_{j-1} + N_{j+1}$, for $1 \leq j \leq \kappa - 2$. This is the usual multiplication of spin $j/2$ representation by the fundamental (spin $1/2$). For the diagram $A_{\kappa-1}$, we also have a truncation of the spin rule: $N_1 N_{\kappa-2} = N_{\kappa-3}$.

Left action of the algebra $A_{\kappa-1}$ on the vector space of a diagram G is defined by setting $F_0 = G_0 = \mathbf{1}_{r \times r}$, $F_1 = G_1$, and compatibility with left multiplication in $A_{\kappa-1}$ is ensured by imposing the spin rule $F_1 F_i = F_{i-1} + F_{i+1}$, a relation that determines the F_i 's iteratively.

The modular generator T , in the Hurwitz-Verlinde representation, is given by

$$T_{jj'} = \exp[2i\pi(\frac{(j+1)^2}{4\kappa} - \frac{1}{8})]\delta_{jj'}$$

where j, j' run from 0 to $\kappa - 2$.

The value of T on the vertex τ_j of $A_{\kappa-1}$ is therefore determined, up to a global phase, by the quantity $\hat{T} = (j+1)^2 \bmod 4\kappa$, that we will call the “modular exponent” (see also the appendix). The algebras of quantum symmetries $Oc(G)$, for diagrams G of type ADE, are already known, and the corresponding Ocneanu graphs can be found for instance in [5], [7], [8], [23], [30], [31], or also, in the context of the theory of induction of sectors, in [2]. In the present section, the overlap with [8] is important: in the later reference, an algebraic realization of the algebras $Oc(G)$ was given, but the primary data was the Ocneanu graph itself, taken from [23]. In the present section, our aim is neither to describe the algebras of quantum symmetries nor their corresponding graphs, since this is known already, but to show how the modular properties of the diagrams (in particular the table of eigenvalues for the operator T) together with the induction-restriction pattern, can be used to recover the known algebras of quantum symmetries. This section also provides a kind of introduction to section 4 where the same techniques will be used to determine the structure of $Oc(G)$ for several diagrams belonging to the $su(3)$ system.

3.2 First example: the E_6 case

- Graphs.

The vector space of E_6 is both an associative (and commutative) algebra with positive integral structure constants (in other words, it admits self-fusion), and it is a module over A_{11} . This example is fully studied in [7] (see also [6]); in particular its graph algebra matrices, essential matrices, Ocneanu graph and toric matrices are given there. The E_6 Dynkin diagram and the corresponding A diagram with same norm (i.e., A_{11}) are displayed in Figure 1.

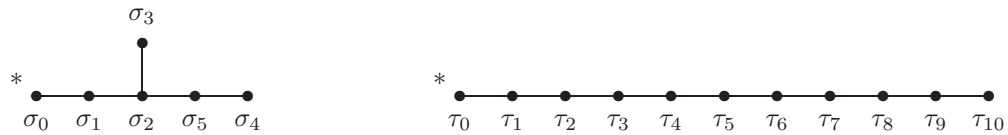


Figure 1: The E_6 and A_{11} Dynkin diagrams

For trees with one branching point (for instance E_6 , E_7 and E_8 diagrams), we label (one of) the longest branches with increasing integers starting from 0, up to the branching point, then we jump to the extremity of the next (clockwise) branch and so on. This is the ordering consistently chosen in [7] and [8].

- Restriction mechanism.

We look at E_6 as a module over A_{11} . For this, we define an action of A_{11} on E_6 :

$$\begin{aligned} A_{11} \times E_6 &\rightarrow E_6 \\ \tau_0 \cdot \sigma_i &= \sigma_i \\ \tau_1 \cdot \sigma_i &= \sum' \sigma_j \end{aligned}$$

where \sum' runs over the neighbours of σ_i on the diagram E_6 .

We have obvious restrictions: $\tau_0 \hookrightarrow \sigma_0$, $\tau_1 \hookrightarrow \sigma_1$. To obtain the others, we impose the compatibility condition: $(\tau_1)^n \cdot \sigma_i = (\sigma_1)^n \cdot \sigma_i$. We therefore calculate the powers of the fundamentals τ_1 and σ_1 and compare the results:

$$\begin{aligned} (\tau_1)^2 &= \tau_0 + \tau_2, & (\sigma_1)^2 &= \sigma_0 + \sigma_2, & \text{so} & & \tau_2 &\hookrightarrow \sigma_2; \\ (\tau_1)^3 &= 2\tau_1 + \tau_3, & (\sigma_1)^3 &= 2\sigma_1 + \sigma_3 + \sigma_5, & \text{so} & & \tau_3 &\hookrightarrow \sigma_3 + \sigma_5; \end{aligned}$$

and so on.

In this way, we get the following branching rules $\tau_i \hookrightarrow \oplus E_{ij}^0 \sigma_j$ (essential matrix E_0):

$$\begin{array}{llll} \tau_0 \hookrightarrow \sigma_0 & \tau_1 \hookrightarrow \sigma_1 & \tau_2 \hookrightarrow \sigma_2 & \tau_3 \hookrightarrow \sigma_3 + \sigma_5 \\ \tau_4 \hookrightarrow \sigma_2 + \sigma_4 & \tau_5 \hookrightarrow \sigma_1 + \sigma_5 & \tau_6 \hookrightarrow \sigma_0 + \sigma_2 & \tau_7 \hookrightarrow \sigma_1 + \sigma_3 \\ \tau_8 \hookrightarrow \sigma_2 & \tau_9 \hookrightarrow \sigma_5 & \tau_{10} \hookrightarrow \sigma_4 & \end{array}$$

The rectangular 11×6 matrix E_0 encodes this result, i.e., the above branching rules give us the lines of this matrix. Notice that this determination of E_0 does not require any calculation involving essential paths (this notion, although extremely nice and useful, is not required at this level).

Once the adjacency matrix G_1 is known (read it from the graph), and the essential matrix E_0 (or intertwiner) determined, we can use the general formulae given in the introduction to determine the 6 graph matrices G_a , the 11 matrices F_i and the other essential matrices E_a (six of them, including E_0). Notice that, from the very beginning, we could have proceeded differently, determining first the F_i by using both the equation $F_1 = G_1$ and the $su(2)$ rule of composition of spins (recurrence relation); these matrices, in turn, determine the E_a 's (in particular E_0).

- Induction mechanism.

We now look at these previous branching rules, but in the opposite direction: for instance σ_3 comes from τ_3 and τ_7 , so we can write $\sigma_3 \leftarrow (\tau_3, \tau_7)$. We get the induction correspondence $E_6 \leftarrow A_{11}$ displayed in Fig 2. This is only another way to write the columns of the E_0 matrix. We also plot the values of the modular exponent \hat{T} for the vertices τ_i 's of A_{11} .

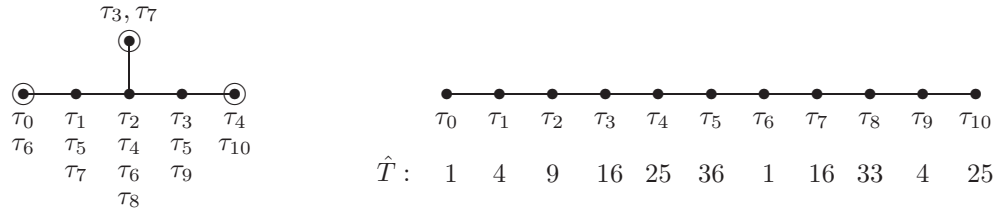


Figure 2: The $E_6 \leftarrow A_{11}$ induction graph and the values of \hat{T} on irreps of A_{11}

From the induction graph we have: $\sigma_0 \leftarrow (\tau_0, \tau_6)$, and we notice that the value of the modular matrix T on τ_0 and τ_6 is the same (also for τ_3 and τ_7 , and for τ_4 and τ_{10}). This allows one to assign a fixed value of T to three particular vertices of E_6 : $\hat{T}(\sigma_0) = 1$, $\hat{T}(\sigma_3) = 16$ and $\hat{T}(\sigma_4) = 25$. For every other point of the E_6 graph, the value of T that would be inherited from the A_{11} graph by this induction mechanism is not uniquely determined (for instance, in the case of σ_1 , the values of \hat{T} obtained from A_{11} would be associated with τ_1, τ_5 and τ_7 but these values are not all equal). These elements $\{\sigma_0, \sigma_4, \sigma_3\}$ span the subalgebra $J = A_3$. This subalgebra is known to admit an invariant supplement in the graph algebra of E_6 .

- Quantum symmetries.

The Ocneanu graph of E_6 given in [7], [8], [23], [31], is the Cayley graph of multiplication by the two generators of an associative algebra $Oc(E_6)$ which can be realized (see [7] and [8]) as $E_6 \otimes_{A_3} E_6$. It has $12 = 6 \times 6/3$ vertices, three of them being ambichiral, namely $\sigma_0 \otimes \sigma_0$, $\sigma_0 \otimes \sigma_3$ and $\sigma_0 \otimes \sigma_4$. We introduce the symbol $\dot{\otimes}$ to denote \otimes_{A_3} to stress the fact that the tensor product is taken not above the complex numbers but above the subalgebra $J = A_3$. This means that $au \dot{\otimes} b = a \dot{\otimes} ub$ whenever $u \in \{\sigma_0, \sigma_4, \sigma_3\}$ and $a, b \in E_6$. The point that we make, here, is that this subalgebra A_3 is actually *determined* as above, by induction, from the eigenvalues of the T operator.

- Dimensions of blocks

Diagonalization of the two algebra structures of $\mathcal{B}E_6$ leads to the quadratic sum rule

$$\dim(\mathcal{B}E_6) = \sum_{i \in A_{11}} d_i^2 = \sum_{x \in Oc(E_6)} d_x^2 = 2512 = (2)^4 (157)^1$$

where $d_i = \sum_{a,b \in G} (F_i)_{ab}$ runs in the list $(6, 10, 14, 18, 20, 20, 20, 18, 14, 10, 6)$ and where, for $x = a \dot{\otimes} b$, $d_x = \sum_{i,j \in A_{11}} (G_a \cdot G_b)_{ij}$ runs in the list $(6, 8, 6, 10, 14, 10, 10, 14, 10, 20, 28, 20)$. This identity follows directly from the fact that $\mathcal{B}E_6$ can be written in two different ways as a direct sum of matrix algebras ($\mathcal{B}E_6$ is semi-simple for both structures).

We have also the linear sum rule $\sum d_i = \sum d_x = 720 = (2)^4 (3)^2 (5)^1$. Such a linear sum rule also holds “experimentally” in almost all *ADE* cases (for the D_{2n} cases one has actually to introduce a simple correcting factor, as explained in [31]). In general, there is no reason, for a general bialgebra –even semi-simple for both structures– to give rise to such a linear sum rule. The interpretation of this property is therefore still mysterious. As we shall see in the next part, it also holds for the several examples of diagrams of type $su(3)$ that we have analysed so far.

There are also quantum sum rules (“mass relations”): define $o(G) \doteq \sum_{a \in G} q \dim_a^2$, where $q \dim_a$ are the quantum dimensions of the vertices a of G (for example $o(E_6) = 4(3 + \sqrt{3})$, $o(A_{11}) = 24(2 + \sqrt{3})$, $o(A_3) = 1 + (\sqrt{2})^2 = 4$); then, if the diagonalizations of the two algebra structures of $\mathcal{B}(G)$ are described respectively by \mathcal{A}_k , for some k , and by $Oc(G) = G \otimes_J G$ for some J , one can check that $o(Oc(G))$ defined as $\frac{o(G) \times o(G)}{o(J)}$ is equal to $o(\mathcal{A}_k)$. In the present case, $\frac{o(E_6) \times o(E_6)}{o(A_3)} = o(A_{11})$. This observational fact, properly generalized, holds for all *ADE* diagrams. Indeed, $o(D_n) = \frac{1}{2} o(A_{2n-3})$ and $\frac{o(E_8) \times o(E_8)}{o(J)} = o(A_{29})$, where $o(J) = [1]_q^2 + \left(\frac{[5]_q}{[3]_q}\right)^2$ since the quantum dimensions of vertices σ_0 and σ_6 spanning the subspace J of E_8 are respectively equal to the q -numbers $[1]_q$ and $\frac{[5]_q}{[3]_q}$ (here $q = \exp(\frac{i\pi}{30})$). In the case of E_7 , we found that $o(Oc(E_7))$ defined as $\frac{o(D_{10}) \times o(D_{10})}{o(J)}$, where J is the subalgebra of D_{10} , is equal to $o(A_{17})$. We found also empirically the relation $o(A_{17}) = \frac{o(E_7) \times o(D_{10})}{o(J)}$, where $o(J) = [2]_q^2 + [4]_q^2 + \left(\frac{[4]_q}{[3]_q}\right)^2$ and where the q -numbers $[2]_q$, $[4]_q$ and $\frac{[4]_q}{[3]_q}$ are the q -dimensions of the vertices σ_1 , σ_3 and σ_5 of E_7 (here $q = \exp(\frac{i\pi}{18})$). Analogous quantum sum rules hold for the several examples of diagrams of type $su(3)$ that we have analysed so far. We do not know any general formal proof of these quantum relations.

3.3 The *ADE* diagrams

We show in this section how all cases relative to the $su(2)$ system can be studied in the same manner.

- E_6 case.

It was studied in the last section.

- E_8 case.

The cases of E_6 and E_8 are very similar. The Dynkin diagram of the A series with same

Coxeter number ($\kappa = 30$) as E_8 is A_{29} . Like E_6 , the vector space of the diagram E_8 admits self-fusion (associative algebra structure with positive integral structure constants).




Figure 3: The $E_8 \leftrightarrow A_{29}$ induction graph

The value of \hat{T} on irreps $(\tau_0, \tau_1, \tau_2, \dots, \tau_{28})$ of A_{29} (equal for τ_j to $(j+1)^2 \bmod 120$) gives:

$$(1, 4, 9, 16, 25, 36, \underline{49}, 64, 81, 100, \underline{1}, 22, \underline{49}, 76, 105, 16, \underline{49}, 84, \underline{1}, 40, 81, 4, \underline{49}, 96, 25, 76, 9, 64, \underline{1})$$

We see that T has the same value on vertices τ_j that correspond to σ_0 ($\hat{T} = 1$). Same comment for σ_6 ($\hat{T} = 49$). We therefore take $J = \{\sigma_0, \sigma_6\}$; this generates a subalgebra which is isomorphic with the algebra of the A_2 graph. We have indeed $Oc(E_8) = E_8 \otimes_{A_2} E_8$ and the Ocneanu graph has $32 = 8 \times 8/2$ vertices, two of them being ambichiral, namely $\sigma_0 \otimes \sigma_0$ and $\sigma_0 \otimes \sigma_6$. Notice that $\sigma_6 \otimes \sigma_6 = \sigma_0 \otimes \sigma_0$. Dimensions of blocks can be computed as before (see for instance [8]). One writes $\dim(\mathcal{B}E_8) = 63136 = (2)^5(1973)^1$ in two different ways as a sum of 29 or 32 squares. The linear sum rule gives $\sum d_i = \sum d_x = 1240 = (2)^3(5)^1(31)^1$.

- $A_{\kappa-1}$ cases

The induction-restriction rules from $A_{\kappa-1}$ to itself are of course trivial and the subalgebra J determined by the constancy of T on pre-images is equal to the algebra $A_{\kappa-1}$ itself. The algebra $Oc(A_{\kappa-1})$ equal to $A_{\kappa-1} \otimes_{A_{\kappa-1}} A_{\kappa-1}$ is therefore isomorphic with $A_{\kappa-1}$ itself. The Ocneanu graph coincides with the original Dynkin diagram.

- D_{2n+1} cases

The Dynkin diagram of the A series with same Coxeter number ($\kappa = 4n - 2$) as D_{2n+1} is A_{4n-1} . Actually (see [19]), D diagrams are \mathbb{Z}_2 orbifolds of A diagrams.

Let's first have a look at the A_7 case. Its Dynkin diagram and the values of \hat{T} on irreps τ_i 's are given in Fig 4.

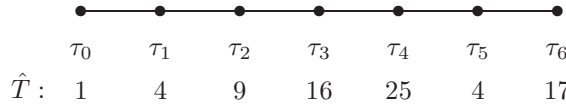


Figure 4: The A_7 diagram and the values of \hat{T}

The algebra of quantum symmetries of A_7 , as we saw, is $A_7 \otimes_{A_7} A_7 \simeq A_7$, but there is also another way to quotient the tensor product if we want T to be well defined in the quotient. We see that the values of T are the same ($\hat{T} = 4$) for τ_1 and τ_5 , so we define therefore a map (twist) $\rho : A_7 \rightarrow A_7$ such that:

$$\rho(\tau_i) = \tau_i \quad \text{for } i \in \{0, 2, 3, 4, 6\} \quad \text{and} \quad \rho(\tau_1) = \tau_5, \quad \rho(\tau_5) = \tau_1.$$

Defining then $Oc(D_5) = A_7 \otimes_{\rho(A_7)} A_7$ we recover the algebra of quantum symmetry of D_5 . This can be generalized for all D_{2n+1} cases. These diagrams do not enjoy self-fusion.

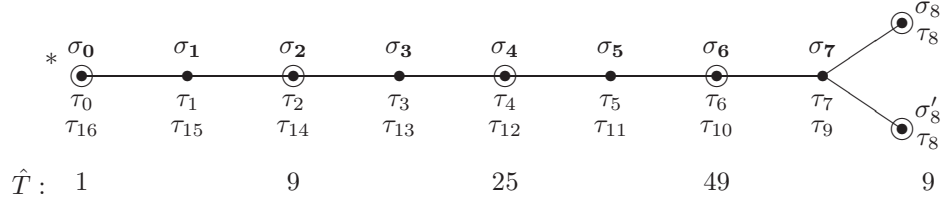


Figure 6: The D_{10} - A_{17} induction graph and the values of \hat{T}

other words, we form the tensor product $D_{10} \otimes D_{10}$, but identify $au \otimes b$ with $a \otimes \rho(u)b$ when $u \in \{\sigma_0, \sigma_2, \sigma_4, \sigma_6, \sigma_8, \sigma'_8\}$ and

$$\begin{aligned} \rho(\sigma_0) &= \sigma_0, & \rho(\sigma_4) &= \sigma_4, & \rho(\sigma_8) &= \sigma_2, \\ \rho(\sigma_2) &= \sigma_8, & \rho(\sigma_6) &= \sigma_6, & \rho(\sigma'_8) &= \sigma'_8. \end{aligned}$$

We obtain the algebra $D_{10} \otimes_{\rho} D_{10}$ which is isomorphic with the algebra of quantum symmetries of the E_7 diagram. The diagram E_7 does not enjoy self-fusion.

Remark 1: The reader will have noticed that we do not necessarily *start* from a given graph G (for instance E_7), for which we want to deduce $Oc(G)$. Rather, we first consider all those graphs G which admit a good algebra structure (self fusion), i.e., A , D_{2n} , E_6 and E_8 ; we then determine, for every one of them, the induced pattern of T eigenvalues by looking at the well determined $A \rightarrow G$ restriction; finally, we build all the possible quotients of $G \otimes G$ over the subalgebras – and possibly twists – determined by the pattern of T values. For example, if we assume that E_7 is already known to “exist” (as a module over A_{17}), and since it does not admit self-fusion, the only thing that we expect a priori is that its algebra of quantum symmetries $Oc(E_7)$ will be obtained as a quotient of a tensor product of the algebras A_{17} or D_{10} . Therefore, $Oc(E_7)$ is only the *name* given to $D_{10} \otimes_{\rho} D_{10}$; the graph E_7 itself can then be recognized as one of the two subsets of vertices of $Oc(E_7)$ that linearly generates a module over one of the two chiral parts of the Ocneanu graph (each one being isomorphic with the algebra of D_{10}).

Remark 2: As discussed previously, the method that we follow seems to be insufficient to fully determine $Oc(G)$ when the later is not commutative (cases when a coefficient strictly larger than 1 appears in the corresponding expression of the modular invariant partition function). These is only one example of this kind for the $su(2)$ system (the D_{2n} diagrams), but there are several such examples for the $su(3)$ system.

4 Di Francesco - Zuber diagrams: the $su(3)$ system

4.1 Preliminary remarks

In the $su(2)$ case, the classification follows an *ADE* pattern. For $su(n), n \geq 2$ cases, there was no at-hand diagrams to start with, but the list of $su(3)$ diagrams (“generalized Coxeter Dynkin diagrams”) was obtained in 1989 (with CAF = Computer-Aided Flair) by Di Francesco and Zuber in [11]; this list was later shown to be complete by A. Ocneanu, during the Bariloche school at the very beginning of 2000 (actually one of their graphs – the one called $\mathcal{E}_3^{(12)}$ in [11] – had to be removed).

Pictures of the graphs belonging to the Coxeter-Dynkin system of $su(3)$ can be found in [11],[35],[36],[37], and in the book [10]; we refer to [25] and [38] or to the school web page www.univ-mrs.fr/~coque/Bariloche.html for the final list. We do not discuss the $su(4)$ system in this paper, but these graphs can also be found in the Ocneanu contribution to the same Bariloche school [25] and on the corresponding web pages.

As recalled earlier, this system contains the principal \mathcal{A} series and three genuine exceptional cases: \mathcal{E}_5 , \mathcal{E}_9 and \mathcal{E}_{21} . The other diagrams of this system (and in particular the four other exceptional ones) are obtained as twists or as orbifolds of the former list (the “genuine graphs”), or by using conjugation and twisting on the genuine graphs or on their orbifolds. A member of the \mathcal{A} series (a Weyl alcove) is obtained by truncation of the diagram (Weyl chamber) of tensorisation of irreps of $su(3)$ by one of the two – conjugate – fundamentals 3 or $\bar{3}$; for this reason the graphs are oriented (see Fig 7).

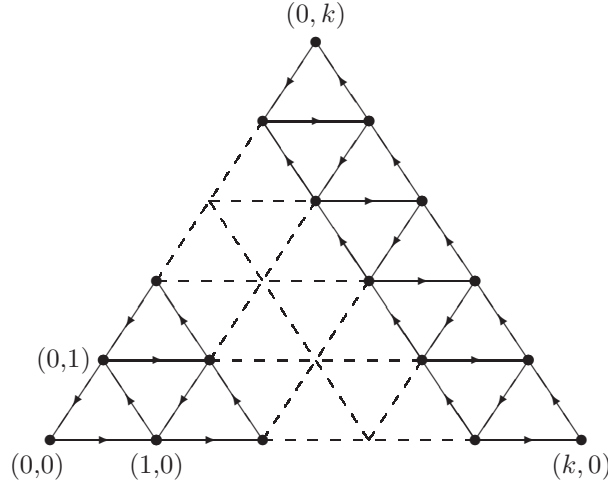


Figure 7: The \mathcal{A}_k diagram for $su(3)$ with $(k+1)(k+2)/2$ vertices.

The index refers to the level k of the graph defined by $k = \kappa - h = \kappa - 3$. Here $h = 3$ is the Coxeter number of the group $SU(3)$ and κ is the generalized Coxeter number of the graph (also called “altitude”).

We label the vertices j of the \mathcal{A}_κ diagram as (λ_1, λ_2) , with $\lambda_1, \lambda_2 \geq 0$ and $\lambda_1 + \lambda_2 \leq k$. Warning: our labels start from 0 and not from 1; many authors follow a different convention. Diagrams \mathcal{A}_k have r points with $r = (k+1)(k+2)/2$.

The action of the modular matrix T on vertices $\tau_j \equiv \tau_{(\lambda_1, \lambda_2)}$ of \mathcal{A}_k is diagonal and given by:

$$\left(T^{(k)}\right)_{\lambda\mu} = e_\kappa \left[-(\lambda_1 + 1)^2 - (\lambda_1 + 1) \cdot (\lambda_2 + 1) - (\lambda_2 + 1)^2 + \kappa \right] \delta_{\lambda\mu},$$

where $\lambda \doteq (\lambda_1, \lambda_2)$, $\mu \doteq (\mu_1, \mu_2)$, $e_\kappa[x] \doteq \exp\left(\frac{-2i\pi x}{3\kappa}\right)$, and $\kappa = k + 3$. We call “modular exponent” the quantity $\hat{T} = -(\lambda_1 + 1)^2 - (\lambda_1 + 1) \cdot (\lambda_2 + 1) - (\lambda_2 + 1)^2 + \kappa \bmod 3\kappa$.

For $su(3)$, the recurrence formula for adjacency matrices N_i associated with irreps is

$$\begin{aligned} N_{\lambda,\mu} &= 0 && \text{if } \lambda < 0 \text{ or } \mu < 0 \\ N_{\lambda,0} &= N_{1,0}N_{\lambda-1,0} - N_{\lambda-2,1} \\ N_{\lambda,\mu} &= N_{1,0}N_{\lambda-1,\mu} - N_{\lambda-1,\mu-1} - N_{\lambda-2,\mu+1} && \text{if } \mu \neq 0 \\ N_{0,\lambda} &= N_{\lambda,0}^T \end{aligned}$$

Remember that fused adjacency matrices F_i , associated with any graph G of the same level, are determined by the same recurrence relations (but the seed is different: $F_1 = G_1$, the adjacency matrix of G).

In some cases the vector space generated by the vertices of a Di Francesco - Zuber graph is an algebra with positive integral structure constants (self fusion). In all cases it is a module over the algebra of type \mathcal{A} with the same Coxeter number. For an \mathcal{A} graph, the identity element is $(0,0)$; vertices $(1,0)$ and $(0,1)$, corresponding classically to the two representations of dimension 3, are the two complex conjugated generators. As always, a given diagram encodes the multiplication by the generators in the following sense: multiplication of an irrep (λ_1, λ_2) by the left generator $(1,0)$ is given by the sum of the irreps which are connected to (λ_1, λ_2) by an incoming arrow, whereas multiplication by the right generator $(0,1)$ is given by the sum of the irreps which are connected to (λ_1, λ_2) by an outgoing arrow. To label vertices, some readers may prefer Young frames (diagrams) rather than a notation using weights. The correspondance is as follows: (λ_1, λ_2) correspond to Young diagrams $Y(p = \lambda_1 + \lambda_2, q = \lambda_2)$ with two rows, p boxes on the first row, and q boxes on the second row. Graphs whose vector space possesses self fusion have a unit, and one of the two generators is located at the extremity of the (single) oriented edge that leaves the origin (reverse the arrows to get the other generator). Triality i.e., $\{0, 1, 2 \in \mathbb{Z}/3\mathbb{Z}\}$ is well defined and compatible with internal multiplication (if it exists) or with external multiplication by vertices of the corresponding \mathcal{A} graph; it is represented by different choices of “colors” of vertices on the pictures. There is also a conjugacy transformation $\sigma \rightarrow \sigma^c$, at the level of graph matrices, it corresponds to transposition. For \mathcal{A} graphs, it is represented by symmetry with respect to the inner bisectrix of the graph. The adjacency matrix is not symmetric, but it is normal, so that it can always be diagonalized.

In the following we illustrate the construction of the Ocneanu graphs of quantum symmetries, using our method based on the eigenvalues of the T operator, for the three genuine exceptional cases. Going through the whole list of Di Francesco -Zuber graphs would constitute a giant outgrowth of this paper... We shall give some more details on the \mathcal{E}_5 case than on the two others.

Notice that the genuine diagrams $\mathcal{E}_5, \mathcal{E}_9$ and \mathcal{E}_{21} are the only ones among exceptionals to admit self-fusion; this was first observed in [9].

4.2 First example: the \mathcal{E}_5 case

The \mathcal{E}_5 diagram is illustrated in Figure 8, together with the corresponding \mathcal{A}_5 diagram, with same norm, equal to $1 + \sqrt{2}$, since the altitude is $\kappa = 8$. Their respective adjacency matrices G_1 and N_1 are immediately determined (the adjacency matrix given in [10] is not typed correctly).

The \mathcal{E}_5 diagram admits self-fusion; 1_0 is the identity, 2_1 and 2_2 are the left and right generators. The multiplication table of the graph algebra of \mathcal{E}_5 reads:

$$\begin{aligned} 1_j \cdot 1_k &= 1_{j+k} \\ 1_j \cdot 2_k &= 2_{j+k} \\ 2_j \cdot 2_k &= 2_{j+k} + 2_{j+k-3} + 1_{j+k-3} \end{aligned}$$

This multiplication table allows one to compute easily the 12 square matrices G_a of the graph. The subset 1_i clearly forms a subalgebra of the graph algebra.

4.2.1 Restriction mechanism

We define an action of \mathcal{A}_5 on \mathcal{E}_5 in the same way as for the previous cases (see the discussion for \mathcal{E}_6), getting the following restrictions: $(0,0) \hookrightarrow 1_0$, $(1,0) \hookrightarrow 2_1$ and $(0,1) \hookrightarrow 2_2$. For the

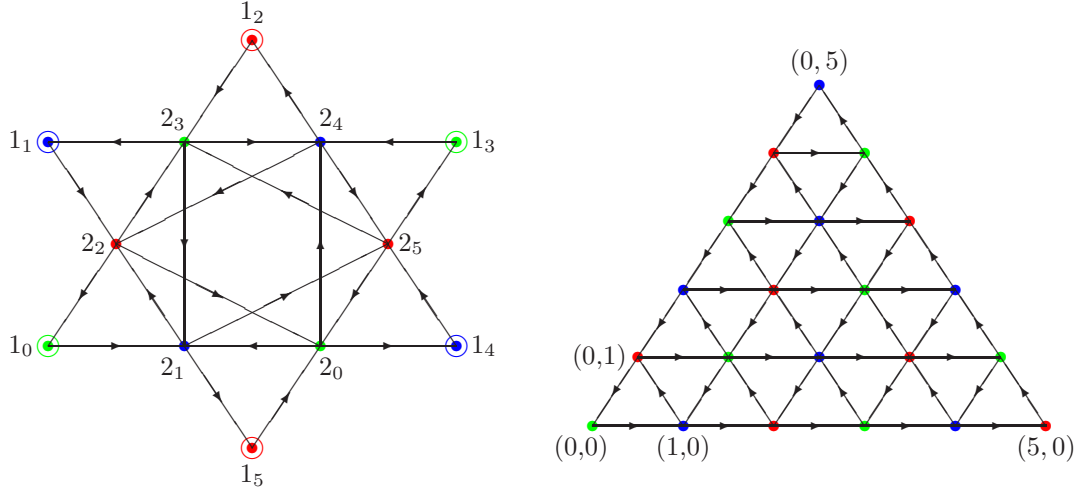


Figure 8: The \mathcal{E}_5 and \mathcal{A}_5 generalized Dynkin diagrams

others points, we compute the powers $(1,0)^\alpha(0,1)^\beta$ of the two fundamentals as well as the powers $(2_1)^\alpha(2_2)^\beta$ and compare them:

$$\begin{aligned}
(1,0)^2 &= (2,0) + (0,1), & (2_1)^2 &= 2_2 + 2_5 + 1_5, & \text{so } (2,0) &\hookrightarrow 1_5 + 2_5; \\
(0,1)^2 &= (1,0) + (0,2), & (2_2)^2 &= 2_1 + 2_4 + 1_1, & \text{so } (0,2) &\hookrightarrow 1_1 + 2_4; \\
(1,0) \cdot (0,1) &= (0,0) + (1,1), & 2_1 \cdot 2_2 &= 1_0 + 2_0 + 2_3, & \text{so } (1,1) &\hookrightarrow 2_0 + 2_3; \\
(1,0)^3 &= 2(1,1) + (3,0) + (0,0), & (2_1)^3 &= 1_0 + 32_0 + 22_3 + 1_3, & \text{so } (3,0) &\hookrightarrow 2_0 + 1_3;
\end{aligned}$$

and so on...

From these restriction rules, we obtain immediately the lines of essential matrix E_0 (intertwiner): it is a rectangular matrix with 12 columns, indexed by vertices of \mathcal{E}_5 and 21 rows indexed by vertices of \mathcal{A}_5 (i.e., by pairs of integers (λ_1, λ_2) with $\lambda_1 + \lambda_2 \leq 5$ or by Young frames $Y(p, q)$ with $5 \geq p \geq q$).

We could have, as well, calculated directly the 21 fused matrices F_i from G_1 alone by using the $su(3)$ recurrence relations; these matrices, in turn, determine the 12 essential (rectangular) matrices E_a .

4.2.2 Induction mechanism

From the branching rules $\mathcal{A}_5 \rightarrow \mathcal{E}_5$, we get the following induction rules:

$$\begin{aligned}
1_0 &\leftrightarrow (0,0), (2,2) & 2_1 &\leftrightarrow (1,0), (2,1), (1,3), (3,2) \\
1_1 &\leftrightarrow (0,2), (3,2) & 2_2 &\leftrightarrow (0,1), (1,2), (3,1), (2,3) \\
1_2 &\leftrightarrow (1,2), (5,0) & 2_3 &\leftrightarrow (1,1), (0,3), (2,2), (4,1) \\
1_3 &\leftrightarrow (3,0), (0,3) & 2_4 &\leftrightarrow (0,2), (2,1), (4,0), (1,3) \\
1_4 &\leftrightarrow (2,1), (0,5) & 2_5 &\leftrightarrow (2,0), (1,2), (3,1), (0,4) \\
1_5 &\leftrightarrow (2,0), (2,3) & 2_0 &\leftrightarrow (1,1), (3,0), (2,2), (1,4)
\end{aligned}$$

The same information can be gathered from the columns of matrix E_0 (see Fig 9: each triangle corresponds to a single column). The first rule can be interpreted as a manifestation of the existence of a non trivial quantum invariant of “degree” $(2, 2)$.

4.2.3 Quantum symmetries

For each 1_i , we can verify that the values of T on the two corresponding (λ_1, λ_2) coming from the induction are the same. This allows us to assign a fixed value of T to the 1_i ’s. We can also verify that we can not do the same for the other vertices 2_i ’s. We get in this way a characterization of the subalgebra J , spanned by the elements 1_i ’s.

We therefore expect the algebra of quantum symmetries of \mathcal{E}_5 to be $Oc(\mathcal{E}_5) = \mathcal{E}_5 \otimes_J \mathcal{E}_5$. Its dimension is $12 \cdot 12 / 6 = 24$. The left and right subalgebras are respectively spanned by $L = \{a \otimes 1_0\}$




Figure 9: Matrix E_0 for \mathcal{E}_5

and $R = \{1_0 \dot{\otimes} a\}$, with a equal to 2_j or 1_j . Both left and right chiral subgraphs have 12 points. The ambichiral subalgebra (of dimension 6) is spanned by $A = \{1_j \dot{\otimes} 1_0 = 1_0 \dot{\otimes} 1_j\}$ and the supplementary subspace (also 6 points) is spanned by $C = \{2_j \dot{\otimes} 2_k = 2_0 \dot{\otimes} 2_{j+k}\}$. The Ocneanu graph can be displayed on the (three dimensional) picture (Fig 10) as two superposed stars kissing each other along the six ambichiral points, with the vertices spanning the supplement displayed “inside” the others. As usual, bold lines — of two different colors — refer to the chiral parts and thin lines to the corresponding quotients. Left chiral graph is blue (bold lines); right chiral graph is red (bold lines). Ambichiral points are black and points belonging to the supplementary subspace are green. The action of the left generator $2_1 \dot{\otimes} 1_0$ (right generator $1_0 \dot{\otimes} 2_1$) on any point is a linear combination of blue (red) lines. Green lines (bold) are understood as both red and blue thin lines. This graph is oriented but we have not displayed the orientation of the edges in order not

(λ_1, λ_2)	$(0, 0)$	$(1, 0)$ $(0, 1)$	$(2, 0)$ $(0, 2)$	$(3, 0)$ $(0, 3)$	$(4, 0)$ $(0, 4)$	$(5, 0)$ $(0, 5)$	$(1, 1)$	$(2, 1)$ $(1, 2)$	$(3, 1)$ $(1, 3)$	$(4, 1)$ $(1, 4)$	$(2, 2)$	$(3, 2)$ $(2, 3)$
\hat{T}	5	1	19	11	1	13	20	13	4	17	5	19

Table 1: Values of \hat{T} on the vertices of the \mathcal{A}_5 graph

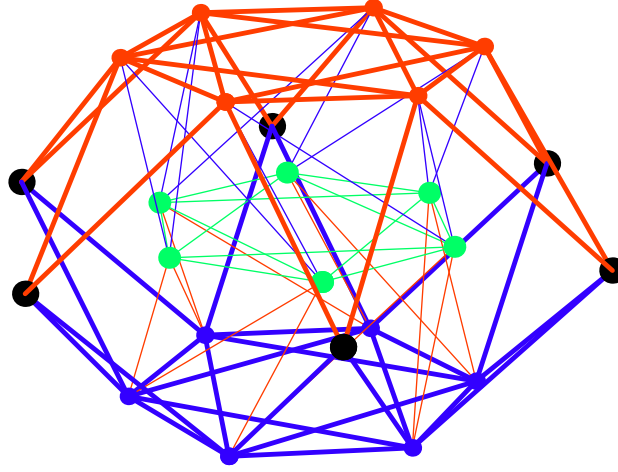


Figure 10: Ocneanu graph of \mathcal{E}_5

to clutter the picture; the interested reader should do it for himself.

4.2.4 Dimensions of blocks

The two multiplicative structures \circ and \star of the bialgebra \mathcal{BE}_5 can be diagonalized. Blocks corresponding to the first structure are labelled by the 21 points of the \mathcal{A}_5 diagram. Dimension d_i of the block i is obtained by summing the matrix elements of F_i . We order the blocks $i = (\lambda, \mu)$ according to the level, i.e., $(\lambda, \mu) < (\lambda', \mu')$ if $\lambda < \lambda'$ or $\lambda = \lambda'$ and $\mu < \mu'$, and find:

$$\{12\}, \{24, 24\}, \{36, 48, 36\}, \{36, 60, 60, 36\}, \{24, 48, 60, 48, 24\}, \{12, 24, 36, 36, 24, 12\}$$

Dimension of the bialgebra is obtained by summing the square of these 21 integers d_i : $\dim(\mathcal{BE}_5) = 29376$. Dimension of the vector space of essential paths (graded by the Young frames of \mathcal{A}_5) is $\sum_i d_i = 720$

Blocks corresponding to the second structure are labelled by the 24 points of the Ocneanu graph $Oc(\mathcal{E}_5)$. Dimension d_x of the block x is obtained by summing the matrix elements of matrices $S_x = G_a G_b$ when $x = a \otimes b$ runs over the points of $Oc(\mathcal{E}_5)$. One finds the following: the 6 ambichiral blocks have dimension 12, the six left chiral and the six right chiral blocks which are not ambichiral have dimension 24, the six complementary blocks have dimension 60. Dimension of the bialgebra is also obtained by summing the square of these 24 integers d_x and one finds the same total as before. Notice that writing 29376 in two different ways as a sum of 21 or 24 squares constitutes, of course, a rather non trivial check. Notice that we find also $\sum_x d_x = 720$.

We summarize the discussion as follows:

$$\dim(\mathcal{BE}_5) = \sum_{i \in \mathcal{A}_5} d_i^2 = \sum_{x \in Oc(\mathcal{E}_5)} d_x^2 = (2)^6 (3)^3 (17)^1 \quad \text{and} \quad \sum_{i \in \mathcal{A}_5} d_i = \sum_{x \in Oc(\mathcal{E}_5)} d_x = (2)^4 (3)^2 (5)^1$$

4.2.5 Toric matrices and twisted partition functions

From the essential matrices E_a , we easily calculate the toric matrices (square matrices of dimension 21) and the corresponding partition functions by the method described earlier. There is one such function for each point of the Ocneanu graph $Oc(\mathcal{E}_5)$. The one obtained from the identity $1_0 \otimes 1_0$

of the graph is the modular-invariant and agrees with the expression of [13] (there is a global shift of $(1, 1)$ due to our conventions):

$$\begin{aligned} \mathcal{Z}_{\mathcal{E}_5} \doteq \mathcal{Z}_{1_0 \dot{\otimes} 1_0} &= |\chi_{(0,0)} + \chi_{(2,2)}|^2 + |\chi_{(0,2)} + \chi_{(3,2)}|^2 + |\chi_{(2,0)} + \chi_{(2,3)}|^2 \\ &+ |\chi_{(2,1)} + \chi_{(0,5)}|^2 + |\chi_{(3,0)} + \chi_{(0,3)}|^2 + |\chi_{(1,2)} + \chi_{(5,0)}|^2 \end{aligned}$$

The others are interpreted as twisted partition functions (one defect line, in the interpretation of [31]). We give only the twisted partition functions associated with ambichiral points $1_0 \dot{\otimes} 1_i$, for $i \in \{1, 2, 3, 4, 5\}$:

$$\begin{aligned} \mathcal{Z}_{1_0 \dot{\otimes} 1_1} &= (\chi_{(0,3)} + \chi_{(3,0)}) \cdot (\bar{\chi}_{(0,5)} + \bar{\chi}_{2,1}) + (\chi_{(2,0)} + \chi_{(2,3)}) \cdot (\bar{\chi}_{(0,0)} + \bar{\chi}_{2,2}) + (\chi_{(0,5)} + \chi_{(2,1)}) \cdot (\bar{\chi}_{(2,0)} + \bar{\chi}_{2,3}) \\ &+ (\chi_{(1,2)} + \chi_{(5,0)}) \cdot (\bar{\chi}_{(0,3)} + \bar{\chi}_{3,0}) + (\chi_{(0,0)} + \chi_{(2,2)}) \cdot (\bar{\chi}_{(0,2)} + \bar{\chi}_{3,2}) + (\chi_{(0,2)} + \chi_{(3,2)}) \cdot (\bar{\chi}_{(1,2)} + \bar{\chi}_{5,0}) \\ \mathcal{Z}_{1_0 \dot{\otimes} 1_2} &= (\chi_{(1,2)} + \chi_{(5,0)}) \cdot (\bar{\chi}_{(0,5)} + \bar{\chi}_{2,1}) + (\chi_{(0,5)} + \chi_{(2,1)}) \cdot (\bar{\chi}_{(0,0)} + \bar{\chi}_{2,2}) + (\chi_{(0,3)} + \chi_{(3,0)}) \cdot (\bar{\chi}_{(2,0)} + \bar{\chi}_{2,3}) \\ &+ (\chi_{(0,2)} + \chi_{(3,2)}) \cdot (\bar{\chi}_{(0,3)} + \bar{\chi}_{3,0}) + (\chi_{(2,0)} + \chi_{(2,3)}) \cdot (\bar{\chi}_{(0,2)} + \bar{\chi}_{3,2}) + (\chi_{(0,0)} + \chi_{(2,2)}) \cdot (\bar{\chi}_{(1,2)} + \bar{\chi}_{5,0}) \\ \mathcal{Z}_{1_0 \dot{\otimes} 1_3} &= (\chi_{(0,2)} + \chi_{(3,2)}) \cdot (\bar{\chi}_{(0,5)} + \bar{\chi}_{2,1}) + (\chi_{(0,3)} + \chi_{(3,0)}) \cdot (\bar{\chi}_{(0,0)} + \bar{\chi}_{2,2}) + (\chi_{(1,2)} + \chi_{(5,0)}) \cdot (\bar{\chi}_{(2,0)} + \bar{\chi}_{2,3}) \\ &+ (\chi_{(0,0)} + \chi_{(2,2)}) \cdot (\bar{\chi}_{(0,3)} + \bar{\chi}_{3,0}) + (\chi_{(0,5)} + \chi_{(2,1)}) \cdot (\bar{\chi}_{(0,2)} + \bar{\chi}_{3,2}) + (\chi_{(2,0)} + \chi_{(2,3)}) \cdot (\bar{\chi}_{(1,2)} + \bar{\chi}_{5,0}) \\ \mathcal{Z}_{1_0 \dot{\otimes} 1_4} &= (\chi_{(0,0)} + \chi_{(2,2)}) \cdot (\bar{\chi}_{(0,5)} + \bar{\chi}_{2,1}) + (\chi_{(1,2)} + \chi_{(5,0)}) \cdot (\bar{\chi}_{(0,0)} + \bar{\chi}_{2,2}) + (\chi_{(0,2)} + \chi_{(3,2)}) \cdot (\bar{\chi}_{(2,0)} + \bar{\chi}_{2,3}) \\ &+ (\chi_{(2,0)} + \chi_{(2,3)}) \cdot (\bar{\chi}_{(0,3)} + \bar{\chi}_{3,0}) + (\chi_{(0,3)} + \chi_{(3,0)}) \cdot (\bar{\chi}_{(0,2)} + \bar{\chi}_{3,2}) + (\chi_{(0,5)} + \chi_{(2,1)}) \cdot (\bar{\chi}_{(1,2)} + \bar{\chi}_{5,0}) \\ \mathcal{Z}_{1_0 \dot{\otimes} 1_5} &= (\chi_{(2,0)} + \chi_{(2,3)}) \cdot (\bar{\chi}_{(0,5)} + \bar{\chi}_{2,1}) + (\chi_{(0,2)} + \chi_{(3,2)}) \cdot (\bar{\chi}_{(0,0)} + \bar{\chi}_{2,2}) + (\chi_{(0,0)} + \chi_{(2,2)}) \cdot (\bar{\chi}_{(2,0)} + \bar{\chi}_{2,3}) \\ &+ (\chi_{(0,5)} + \chi_{(2,1)}) \cdot (\bar{\chi}_{(0,3)} + \bar{\chi}_{3,0}) + (\chi_{(1,2)} + \chi_{(5,0)}) \cdot (\bar{\chi}_{(0,2)} + \bar{\chi}_{3,2}) + (\chi_{(0,3)} + \chi_{(3,0)}) \cdot (\bar{\chi}_{(1,2)} + \bar{\chi}_{5,0}) \end{aligned}$$

4.3 Second example: the \mathcal{E}_9 case

This diagram is illustrated on Fig 11 (notice that it would be better drawn three-dimensionally as a small starwars spaceship with two wings and a cockpit, because of the existing symmetries between the two wings, reminiscent of what happens for the D_{2n} Dynkin diagrams).

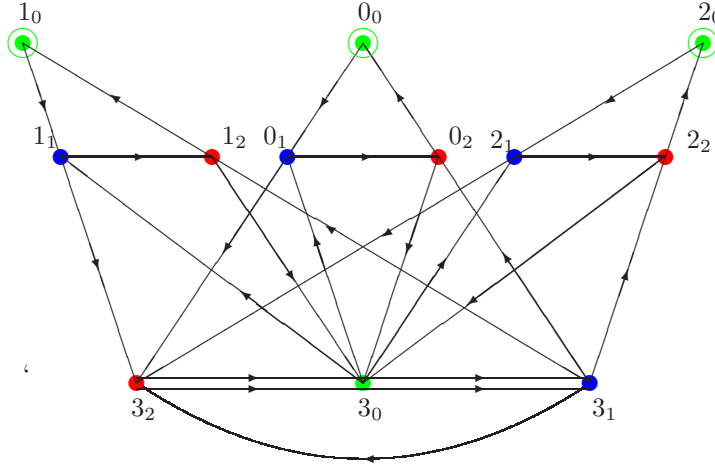


Figure 11: Diagramme de Dynkin généralisé \mathcal{E}_9

The corresponding diagram of the A series is \mathcal{A}_9 . Altitude of both is $\kappa = 9 + 3 = 12$. Their respective adjacency matrices are immediately read from the graphs. Their number of vertices are 12 and $10 \times 11/2 = 55$. Restriction and induction is studied as usual, and imposing constancy of the modular operator T singles out the three circled vertices of Fig 11 as elements of the vector subspace J that is used to characterize the ambichiral points of the Ocneanu graph. The fused adjacency matrices F_i are obtained from the $su(3)$ recurrence formula; this determines the essential matrices E_a . We give on Fig 12 the columns of the E_0 matrix indexed by the three special points (these are the “ambichiral columns” of the intertwiner E_0); a consistent value of T can be defined




Figure 12: Induction corresponding to the three upper vertices of \mathcal{E}_9

for these three points (and these three points only), one finds $\hat{T} = 9$ for the vertex 0_0 and $\hat{T} = 21$ for 1_0 and 2_0 .

Blocks of the bialgebra \mathcal{BE}_9 , for its first associative law (\circ), are labelled by the 55 vertices of \mathcal{A}_9 and their dimensions are given on Fig 13. The total dimension is the sum of corresponding squares: $\dim(\mathcal{BE}_9) = \sum_i d_i^2 = 518976 = (2)^6(3)^2(17)^1(53)^1$.




Figure 13: Dimension of space of blocks (law \circ) for \mathcal{E}_9

Something special happens however for this graph (again reminiscent of a similar situation in the D_{2n} case of Dynkin diagrams): first of all, the diagram itself is not sufficient to determine a unique associative algebra structure, and one has to impose positivity and integrality of the structure constants in order to determine a self-fusion structure (it is unique up to permutation of the two wings). Since the determination of the corresponding graph matrices is not totally straightforward, we give below the two matrices corresponding to the endpoints 1_0 and 2_0 . We choose the following order for the vertices : $0_0, 1_0, 2_0, 3_0; 0_1, 1_1, 2_1, 3_1; 0_2, 1_2, 2_2, 3_2$. We also give the adjacency matrix G_{0_1} whose determination is straightforward.

$$G_{0_1} = \begin{pmatrix} \cdot & \cdot & \cdot & \cdot & \cdot & \cdot & \cdot & \cdot & 1 & \cdot & \cdot & \cdot \\ \cdot & \cdot & \cdot & \cdot & \cdot & \cdot & \cdot & \cdot & \cdot & 1 & \cdot & \cdot \\ \cdot & \cdot & \cdot & \cdot & \cdot & \cdot & \cdot & \cdot & \cdot & \cdot & 1 & \cdot \\ \cdot & \cdot & \cdot & \cdot & \cdot & \cdot & \cdot & \cdot & 1 & 1 & 1 & 2 \\ 1 & \cdot & \cdot & 1 & \cdot & \cdot & \cdot & \cdot & \cdot & \cdot & \cdot & \cdot \\ \cdot & 1 & \cdot & 1 & \cdot & \cdot & \cdot & \cdot & \cdot & \cdot & \cdot & \cdot \\ \cdot & \cdot & 1 & 1 & \cdot & \cdot & \cdot & \cdot & \cdot & \cdot & \cdot & \cdot \\ \cdot & \cdot & \cdot & 2 & \cdot & \cdot & \cdot & \cdot & \cdot & \cdot & \cdot & \cdot \\ \cdot & \cdot & \cdot & \cdot & 1 & \cdot & \cdot & 1 & \cdot & \cdot & \cdot & \cdot \\ \cdot & \cdot & \cdot & \cdot & \cdot & 1 & \cdot & 1 & \cdot & \cdot & \cdot & \cdot \\ \cdot & \cdot & \cdot & \cdot & \cdot & \cdot & 1 & 1 & \cdot & \cdot & \cdot & \cdot \\ \cdot & \cdot & \cdot & \cdot & 1 & 1 & 1 & 1 & \cdot & \cdot & \cdot & \cdot \end{pmatrix}$$

$$G_{1_0} = \begin{pmatrix} \cdot & 1 & \cdot & \cdot & \cdot & \cdot & \cdot & \cdot & \cdot & \cdot & \cdot & \cdot \\ \cdot & \cdot & 1 & \cdot & \cdot & \cdot & \cdot & \cdot & \cdot & \cdot & \cdot & \cdot \\ 1 & \cdot & \cdot & \cdot & \cdot & \cdot & \cdot & \cdot & \cdot & \cdot & \cdot & \cdot \\ \cdot & \cdot & \cdot & 1 & \cdot & \cdot & \cdot & \cdot & \cdot & \cdot & \cdot & \cdot \\ \cdot & \cdot & \cdot & \cdot & 1 & \cdot & \cdot & \cdot & \cdot & \cdot & \cdot & \cdot \\ \cdot & \cdot & \cdot & \cdot & \cdot & 1 & \cdot & \cdot & \cdot & \cdot & \cdot & \cdot \\ \cdot & \cdot & \cdot & \cdot & \cdot & \cdot & 1 & \cdot & \cdot & \cdot & \cdot & \cdot \\ \cdot & \cdot & \cdot & \cdot & \cdot & \cdot & \cdot & 1 & \cdot & \cdot & \cdot & \cdot \\ \cdot & \cdot & \cdot & \cdot & \cdot & \cdot & \cdot & \cdot & 1 & \cdot & \cdot & \cdot \\ \cdot & \cdot & \cdot & \cdot & \cdot & \cdot & \cdot & \cdot & \cdot & 1 & \cdot & \cdot \\ \cdot & \cdot & \cdot & \cdot & \cdot & \cdot & \cdot & \cdot & \cdot & \cdot & 1 & \cdot \\ \cdot & \cdot & \cdot & \cdot & \cdot & \cdot & \cdot & \cdot & \cdot & \cdot & \cdot & 1 \end{pmatrix} \quad G_{2_0} = \begin{pmatrix} \cdot & \cdot & 1 & \cdot & \cdot & \cdot & \cdot & \cdot & \cdot & \cdot & \cdot & \cdot \\ 1 & \cdot & \cdot & \cdot & \cdot & \cdot & \cdot & \cdot & \cdot & \cdot & \cdot & \cdot \\ \cdot & 1 & \cdot & \cdot & \cdot & \cdot & \cdot & \cdot & \cdot & \cdot & \cdot & \cdot \\ \cdot & \cdot & \cdot & 1 & \cdot & \cdot & \cdot & \cdot & \cdot & \cdot & \cdot & \cdot \\ \cdot & \cdot & \cdot & \cdot & 1 & \cdot & \cdot & \cdot & \cdot & \cdot & \cdot & \cdot \\ \cdot & \cdot & \cdot & \cdot & \cdot & 1 & \cdot & \cdot & \cdot & \cdot & \cdot & \cdot \\ \cdot & \cdot & \cdot & \cdot & \cdot & \cdot & 1 & \cdot & \cdot & \cdot & \cdot & \cdot \\ \cdot & \cdot & \cdot & \cdot & \cdot & \cdot & \cdot & 1 & \cdot & \cdot & \cdot & \cdot \\ \cdot & \cdot & \cdot & \cdot & \cdot & \cdot & \cdot & \cdot & 1 & \cdot & \cdot & \cdot \\ \cdot & \cdot & \cdot & \cdot & \cdot & \cdot & \cdot & \cdot & \cdot & 1 & \cdot & \cdot \\ \cdot & \cdot & \cdot & \cdot & \cdot & \cdot & \cdot & \cdot & \cdot & \cdot & 1 & \cdot \\ \cdot & \cdot & \cdot & \cdot & \cdot & \cdot & \cdot & \cdot & \cdot & \cdot & \cdot & 1 \end{pmatrix}$$

Next, and as expected, the operator T does not distinguish between these two points, and we therefore expect, as in the D_{2n} case of the $su(2)$ system, that the algebra $Oc(\mathcal{E}_9)$ of quantum symmetries will possess a non-commutative 2×2 matrix component, encoding, in a “non-commutative geometrical spirit”, this indistinguishability. The presence of such a non commutative piece is also reflected in the presence of a coefficient 2 in the (known) modular invariant partition function. We note, however, that ambichiral points are bound to be, in any case, $0_0 \dot{\otimes} 0_0$, $1_0 \dot{\otimes} 0_0 = 0_0 \dot{\otimes} 1_0$ and $2_0 \dot{\otimes} 0_0 = 0_0 \dot{\otimes} 2_0$. The corresponding toric matrices W and partition functions \mathcal{Z} are computed as usual. We define the linear combination U and V of characters:

$$\begin{aligned} U &= \chi_{(2,2)} + \chi_{(2,5)} + \chi_{(5,2)} \\ V &= \chi_{(0,0)} + \chi_{(0,9)} + \chi_{(9,0)} + \chi_{(1,4)} + \chi_{(4,1)} + \chi_{(4,4)} \end{aligned}$$

and find:

$$\begin{aligned} \mathcal{Z}_{0_0 \dot{\otimes} 0_0} &= 2U\overline{U} + V\overline{V} \\ \mathcal{Z}_{1_0 \dot{\otimes} 0_0} &= \mathcal{Z}_{2_0 \dot{\otimes} 0_0} = U\overline{V} + V\overline{U} \end{aligned}$$

The first one is modular invariant and agrees with the expression of Gannon [13]. The other one should be interpreted as a twisted partition function in a BCFT with defect lines.

Unfortunately, in this case, as it was for D_{2n} , the data provided by the eigenvalues of the modular operator T does not seem to be sufficient to determine the full (non commutative in this case) structure of $Oc(\mathcal{E}_9)$ or the Ocneanu graph itself, and we decide to stop at this point.

4.4 Third example: the \mathcal{E}_{21} case

The \mathcal{E}_{21} diagram is illustrated in Fig 9. The corresponding \mathcal{A} diagram with same norm is \mathcal{A}_{21} . The altitude of both is $\kappa = 21 + 3 = 24$. Their respective adjacency matrices G_1 and N_1 are immediately obtained from the diagrams. The number of vertices of the two diagrams are respectively equal to 24 and $22 \times 23/2 = 253$.

4.4.1 Restriction and induction mechanism

The easiest method is to determine first the fused matrices F_i by using the recurrence formula for $su(3)$. Essential matrices E_a – and in particular E_0 – are then obtained in the usual way from the F_i ’s. The first column of E_0 gives the quantum invariants, it is displayed on the left array of Figure 15.

One can check that the values of the modular operator T , calculated for \mathcal{A}_{21} , are equal for all non-zero entries of this table. The same property is also true for the column of E_0 associated with the rightmost point of the \mathcal{E}_{21} graph (right array of Figure 15). However, T , when evaluated on non-zero entries of the 22 other columns of E_0 , is not constant. We conclude that the set J characterizing the ambichiral points of $Oc(\mathcal{E}_{21})$ is a set with two elements: the two extreme vertices of \mathcal{E}_{21} . The values of the modular exponent \hat{T} obtained for these two points are $\hat{T} = 21$ and $\hat{T} = 39$.

The dimensions d_j , with $j = (\lambda_1, \lambda_2)$ of the 253 blocks of the bialgebra \mathcal{BE}_{21} , for the first law determined by composition of endomorphisms, are obtained by summing matrix elements of matrices F_j . We obtain: $\dim(\mathcal{BE}_{21}) = \sum_j d_j^2 = 480701952 = (2)^9(3)^4(67)^1(173)^1$, and also $\sum_j d_j = 288576 = (2)^6(3)^3(167)^1$.

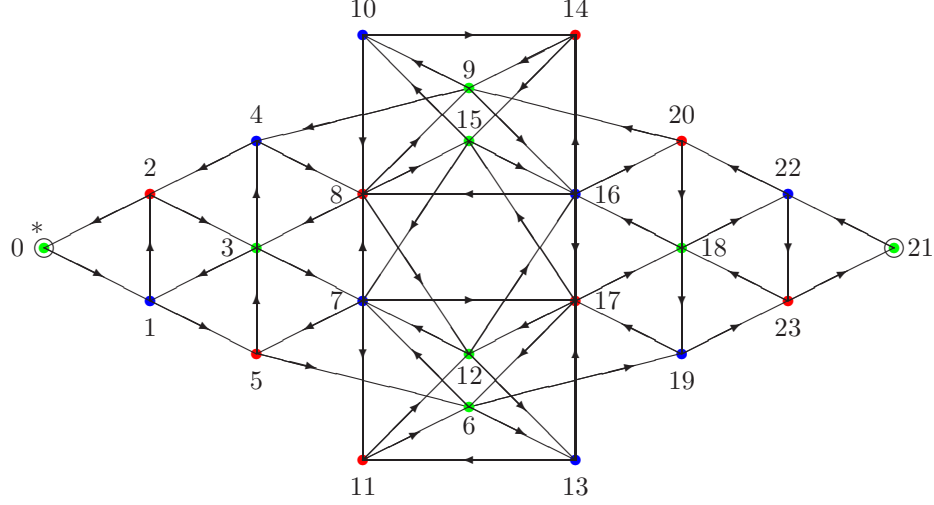


Figure 14: The \mathcal{E}_{21} generalized Dynkin diagram



Figure 15: Induction corresponding to the two extreme points of \mathcal{E}_{21}

4.4.2 Determination of the graph algebra and of matrices G_a

The determination of graph matrices G_a comes from the graph \mathcal{E}_{21} itself. To ease the calculation, it is worth noticing that graph matrices associated with points symmetric with respect to the horizontal symmetry axis of the graph are transposed. We have for example $G_5 = G_1 \cdot G_1 - G_2$ so that $G_4 = (G_5)^t = G_2 \cdot G_2 - G_1$. Their determination is straightforward from vertices 1 to 9. We then use the fact that $G_6 \cdot G_{21} = G_9$ to compute the matrix G_{21} associated with the rightmost point of the graph. Multiplying a vertex k by the vertex 21 gives a vertex which is the symmetric of k with respect to the center of the graph (the center of a star). In graph algebra terms, we get for example $G_5 \cdot G_{21} = G_{20}$ and $G_8 \cdot G_{21} = G_{17}$. It is then easy to compute the matrices associated with all the other vertices of the graph. The most important result, for what follows, is that $G_{21} \cdot G_{21} = G_0$.

4.4.3 Quantum symmetries

As already discussed, the subspace J of \mathcal{E}_{21} determining the algebra of quantum symmetries is spanned by 0 and 21; we set $Oc(\mathcal{E}_{21}) = \mathcal{E}_{21} \otimes_J \mathcal{E}_{21}$. This is a commutative algebra. The left and right subalgebras L and R are respectively spanned by $a \otimes 0$ and by $0 \otimes a$, where $a = 0, 1, \dots, 23$. Both left and right chiral subgraphs have 24 points. The ambichiral subalgebra A , of

24
60 60
108 144 108
168 252 252 168
240 384 432 384 240
312 528 636 636 528 312
384 672 852 912 852 672 384
444 804 1056 1188 1188 1056 804 444
492 912 1236 1440 1512 1440 1236 912 492
528 996 1380 1656 1800 1800 1656 1380 996 528
552 1056 1488 1824 2040 2112 2040 1824 1488 1056 552
552 1080 1548 1932 2208 2352 2352 2208 1932 1548 1080 552
528 1056 1548 1968 2292 2496 2568 2496 2292 1968 1548 1056 528
492 996 1488 1932 2292 2544 2676 2676 2544 2292 1932 1488 996 492
444 912 1380 1824 2208 2496 2676 2736 2676 2496 2208 1824 1380 912 444
384 804 1236 1656 2040 2352 2568 2676 2676 2568 2352 2040 1656 1236 804 384
312 672 1056 1440 1800 2112 2352 2496 2544 2496 2352 2112 1800 1440 1056 672 312
240 528 852 1188 1512 1800 2040 2208 2292 2292 2208 2040 1800 1512 1188 852 528 240
168 384 636 912 1188 1440 1656 1824 1932 1968 1932 1824 1656 1440 1188 912 636 384 168
108 252 432 636 852 1056 1236 1380 1488 1548 1548 1488 1380 1236 1056 852 636 432 252 108
60 144 252 384 528 672 804 912 996 1056 1080 1056 996 912 804 672 528 384 252 144 60
24 60 108 168 240 312 384 444 492 528 552 552 528 492 444 384 312 240 168 108 60 24

Figure 16: Dimensions of spaces of blocks (law \circ)

dimension 2 is spanned by $\{0 \dot{\otimes} 0 = 21 \dot{\otimes} 21\}$ and by $\{0 \dot{\otimes} 21 = 21 \dot{\otimes} 0\}$. The supplementary subspace C is spanned by $u \otimes a$, where $u \in \{1, 2, 3, 4, 5, 6, 7, 8, 10, 11, 12\}$ and a takes all possible values (but neither 0 nor 21). The total number of vertices of the Ocneanu graph is therefore $22 + 22 + 2 + 11 \times 22 = 288$, as expected from the naive dimension count $24 \times 24/2 = 288$. As usual, blocks corresponding to the second structure of the bialgebra \mathcal{BE}_{21} are labelled by the 288 points of the Ocneanu graph, and the dimension d_x of the block x is obtained by summing the matrix elements of matrices $S_x = G_a G_b$ when $x = a \dot{\otimes} b$ runs over the points of $Oc(\mathcal{E}_{21})$. We find (subscript give multiplicities of the blocks):

Ambichiral	:	$(24)_2$
Left (not ambichiral)	:	$(60)_4(108)_4(132)_4(144)_2(168)_2(216)_2(252)_4$
Right (not ambichiral)	:	$(60)_4(108)_4(132)_4(144)_2(168)_2(216)_2(252)_4$
Supplement	:	$(168)_8(312)_{16}(384)_{16}(420)_8(492)_8(600)_8(636)_8(744)_{32}(804)_8(936)_8$ $(948)_8(996)_8(1080)_2(1188)_8(1236)_8(1272)_4(1440)_{16}(1512)_2(1548)_8$ $(1656)_4(1800)_{16}(1932)_8(1968)_4(2292)_8(2568)_2(2988)_8(3480)_8$

The quadratic and linear sum rules read:

$$\begin{aligned} \sum d_x &= \sum d_i = 288576 = (2)^6(3)^3(167)^1 \\ \sum d_x^2 &= \sum d_i^2 = 480701952 = (2)^9(3)^4(67)^1(173)^1 \end{aligned}$$

4.4.4 Toric matrices and twisted partition functions

We define the linear combination U and V of characters as follows:

$$\begin{aligned} U &= \chi_{(0,0)} + \chi_{(0,21)} + \chi_{(1,10)} + \chi_{(4,4)} + \chi_{(4,13)} + \chi_{(6,6)} \\ &+ \chi_{(6,9)} + \chi_{(9,6)} + \chi_{(10,1)} + \chi_{(10,10)} + \chi_{(13,4)} + \chi_{(21,0)} \\ V &= \chi_{(0,6)} + \chi_{(0,15)} + \chi_{(4,7)} + \chi_{(4,10)} + \chi_{(6,0)} + \chi_{(6,15)} \\ &+ \chi_{(7,4)} + \chi_{(7,10)} + \chi_{(10,4)} + \chi_{(10,7)} + \chi_{(15,0)} + \chi_{(15,6)} \end{aligned}$$

The modular-invariant partition function $\mathcal{Z}_{\mathcal{E}_5}$ (associated with the vertex $0 \dot{\otimes} 0$) and the one associated with the vertex $0 \dot{\otimes} 21$, that we call $\mathcal{Z}'_{\mathcal{E}_5}$ are:

$$\begin{aligned} \mathcal{Z}_{\mathcal{E}_5} &\doteq \mathcal{Z}_{0 \dot{\otimes} 0} = U \cdot \overline{U} + V \cdot \overline{V} \\ \mathcal{Z}'_{\mathcal{E}_5} &\doteq \mathcal{Z}_{0 \dot{\otimes} 21} = U \cdot \overline{V} + V \cdot \overline{U} \end{aligned}$$

The first one agrees with the expression of [13], the other, as explained in section 2.2, should be interpreted as a twisted partition function in a BCFT with one defect line [29]. There are 286 other such functions for the \mathcal{E}_{21} diagram but these two are the only ones that are ambichiral.

5 Appendices

5.1 About modular invariance

The expressions for S and T can be taken from the theory of quantum groups $\mathcal{U}_q(\mathcal{G})$ at roots of unity, i.e., when $q = e^{\frac{i\pi}{\mu\kappa}}$. Here μ is half the length of a long root, so it is equal to 1 when the Lie algebra \mathcal{G} is simply laced, which is the case in particular for $su(2)$ and $su(3)$, and κ is an arbitrary positive integer, larger or equal to h , the dual Coxeter number of \mathcal{G} . The equation $\kappa = h + k$ defines the “level” k . One should consider a particular category whose objects are the so-called tilting modules of $\mathcal{U}_q(\mathcal{G})$ and whose morphisms are defined up to “negligible morphisms” (see for instance [1]); this is a semisimple ribbon and modular category. This implies, in particular, that a (projective) representation of $SL(2, \mathbb{Z})$ can be defined on the simple objects, thanks to two matrices s and t and a phase ζ which are such that $(st)^3 = \zeta^3 s^2$, $s^2 = C$, $Ct = tC$ and $C^2 = 1$. The matrix C is called “conjugation matrix” and t is the “modular twist”. For this category, $\zeta = e^{2i\pi c/24}$ with $c = (\kappa - h)\dim(\mathcal{G})/\kappa$. The expression for the t matrix, in the case of an arbitrary Lie algebra \mathcal{G} is $t_{mn} = \delta_{mn} q^{<<n, n+2\rho>>}$ where ρ is half the sum of positive roots and m, n are elements of the weight lattice of \mathcal{G} characterizing the representation τ_m and τ_n . Here $<< \cdot, \cdot >>$ is an invariant bilinear form on \mathcal{G} normalized by $<< \alpha, \alpha >> = 2$ for a short root α . The corresponding general expression for the s matrix is more involved and we do not need it in our paper. The same expressions for the modular generators can be obtained from the Kac-Peterson formulae [16] for the modular transformations of characters of the affine Lie algebra $\widehat{\mathcal{G}}$, evaluated at the same value $q = e^{\frac{i\pi}{\mu\kappa}}$. Here $k = \kappa - h$ is indeed equal to the usual level.

In the case of $su(2)$, the modular generators S, T , are as follows: $S = s$ and $T = t/\zeta$. The $SL(2, \mathbb{Z})$ relations read then $(ST)^3 = S^2 = 1$, with $s_{mn} = \sqrt{\frac{2}{\kappa}} \sin(\pi \frac{(m+1)(n+1)}{\kappa})$, for $0 \leq m, n \leq \kappa - 2$ and $t_{mn} = e^{\frac{i\pi}{2\kappa} n(n+2)} \delta_{mn}$. Still for $su(2)$ we have $c = 3 - 6/\kappa$, so that $\zeta = e^{i\pi/4} e^{-\frac{i\pi}{2\kappa}}$ and therefore

$$T_{mn} = \exp[2i\pi(\frac{(n+1)^2}{4\kappa} - \frac{1}{8})] \delta_{mn}$$

which is the expression used in the text. One can explicitly see that the previous $SL(2, \mathbb{Z})$ relations hold. It can be checked, from this expression that, $T^{8\kappa} = 1$ when κ is odd and $T^{4\kappa} = 1$ when κ is even. This, by itself, is not enough to imply the following property, which is nevertheless true, and was proven more than a hundred years ago [15]: the above representation of $SL(2, \mathbb{Z})$ factorizes over the finite group $SL(2, \mathbb{Z}/8\kappa\mathbb{Z})$ when κ is odd, and factorizes over $SL(2, \mathbb{Z}/4\kappa\mathbb{Z})$ when κ is even. So, in particular, $T^{40} = 1$ for the A_4 graph ($40 = 8 \times 5$), but $T^{48} = 1$ for the A_{11} graph ($48 = 4 \times 12$). In the text, we use (for $su(2)$) a “modular exponent” defined by $\hat{T} = (n+1)^2 \bmod 4\kappa$, but it is clear that we could use as well $n(n+2) \bmod 4\kappa$ or any other expression differing by a constant shift.

5.2 The general notion of essential paths on a graph G of type ADE

The following definitions are not needed if we only want to count the number of essential paths on a graph. They are necessary if we want to obtain explicit expressions for them. These definitions are adapted from [23], see also several comments made in [7] and [6]. Call β the norm of the graph G (the biggest eigenvalue of its adjacency matrix \mathcal{G}) and D_i the components of the (normalized) Perron Frobenius eigenvector. Call σ_i the vertices of G and, if σ_j is a neighbour of σ_i , call ξ_{ij} the oriented edge from σ_i to σ_j . If G is unoriented (the case for ADE and affine ADE diagrams), each edge should be considered as carrying both orientations. An elementary path can be written either as a finite sequence of consecutive (i.e., neighbours on the graph) vertices, $[\sigma_{a_1} \sigma_{a_2} \sigma_{a_3} \dots]$, or, better, as a sequence $(\xi(1)\xi(2)\dots)$ of consecutive edges, with $\xi(1) = \xi_{a_1 a_2} = \sigma_{a_1} \sigma_{a_2}$, $\xi(2) = \xi_{a_2 a_3} = \sigma_{a_2} \sigma_{a_3}$, etc. . Vertices are considered as paths of length 0. The length of the (possibly backtracking) path $(\xi(1)\xi(2)\dots\xi(p))$ is p . We call $r(\xi_{ij}) = \sigma_j$, the range of ξ_{ij} and $s(\xi_{ij}) = \sigma_i$, the source of ξ_{ij} . For all edges $\xi(n+1) = \xi_{ij}$ that appear in an elementary path, we set $\xi(n+1)^{-1} \doteq \xi_{ji}$. For every integer $n > 0$, the annihilation operator C_n , acting on the vector space generated by elementary

paths of length p is defined as follows: if $p \leq n$, C_n vanishes, whereas if $p \geq n + 1$ then

$$C_n(\xi(1)\xi(2)\dots\xi(n)\xi(n+1)\dots) = \sqrt{\frac{D_{r(\xi(n))}}{D_{s(\xi(n))}}} \delta_{\xi(n), \xi(n+1)^{-1}}(\xi(1)\xi(2)\dots\hat{\xi}(n)\hat{\xi}(n+1)\dots)$$

Here, the symbol “hat” (like in $\hat{\xi}$) denotes omission. The result is therefore either 0 or a linear combination of paths of length $p - 2$. Intuitively, C_n chops the round trip that possibly appears at positions n and $n + 1$.

A path is called essential if it belongs to the intersection of the kernels of the annihilators C_n 's. Here comes an example of calculation for the E_6 diagram (square brackets enclose q -numbers),

$$\begin{aligned} C_3(\xi_{01}\xi_{12}\xi_{23}\xi_{32}) &= \sqrt{\frac{1}{[2]}}(\xi_{01}\xi_{12}) \\ C_3(\xi_{01}\xi_{12}\xi_{25}\xi_{52}) &= \sqrt{\frac{[2]}{[3]}}(\xi_{01}\xi_{12}) \end{aligned}$$

The following difference of non essential paths of length 4 starting at σ_0 and ending at σ_2 is an essential path of length 4 on E_6 :

$$\sqrt{[2]}(\xi_{01}\xi_{12}\xi_{23}\xi_{32}) - \sqrt{\frac{[3]}{[2]}}(\xi_{01}\xi_{12}\xi_{25}\xi_{52}) = \sqrt{[2]}[0, 1, 2, 3, 2] - \sqrt{\frac{[3]}{[2]}}[0, 1, 2, 5, 2]$$

Remember the values of the q -numbers: $[2] = \frac{\sqrt{2}}{\sqrt{3}-1}$ and $[3] = \frac{2}{\sqrt{3}-1}$.

Acting on elementary path of length p , the creating operators C_n^\dagger are defined as follows: if $n > p + 1$, C_n^\dagger vanishes and, if $n \leq p + 1$ then, setting $j = r(\xi(n - 1))$,

$$C_n^\dagger(\xi(1)\dots\xi(n-1)\dots) = \sum_{d(j,k)=1} \sqrt{\left(\frac{D_k}{D_j}\right)}(\xi(1)\dots\xi(n-1)\xi_{jk}\xi_{kj}\dots)$$

The above sum is taken over the neighbours σ_k of σ_j on the graph. Intuitively, this operator adds one (or several) small round trip(s) at position n . The result is therefore either 0 or a linear combination of paths of length $p + 2$. For instance, on paths of length zero (i.e., vertices),

$$C_1^\dagger(\sigma_j) = \sum_{d(j,k)=1} \sqrt{\left(\frac{D_k}{D_j}\right)}\xi_{jk}\xi_{kj} = \sum_{d(j,k)=1} \sqrt{\left(\frac{D_k}{D_j}\right)}[\sigma_j\sigma_k\sigma_j]$$

Jones' projectors e_k can be realized (as endomorphisms of $Path^p$) by

$$e_k \doteq \frac{1}{\beta} C_k^\dagger C_k$$

The reader can check that all Jones-Temperley-Lieb relations between the e_i are satisfied. Essential paths can also be defined as elements of the intersection of the kernels of the Jones projectors e_i 's.

5.3 The structure of \mathcal{BG}

Paths on G generate a vector space $Paths(G)$ which comes with a grading: paths of homogeneous grade j are associated with Young diagrams of $SU(N)$. In the case of $su(2)$ this grading is just an integer (to be thought of as a length or as a point of a diagram of type \mathcal{A}).

What turns out to be most interesting is a particular vector subspace $\mathcal{E} = EssPaths(G)$ of $Paths$ whose elements are called “essential paths” (see above definition). This subspace is itself graded in the same way as $Paths$.

We then consider the graded algebra of endomorphisms of essential paths

$$\mathcal{B}G = \text{End}_{\sharp}(EssPaths) = \bigoplus_{j=0, r-1} \text{End}(EssPaths^j)$$

which, by definition, is an associative algebra. By using the fact that paths on the chosen diagram can be concatenated, one may define [23] *another* multiplicative associative structure on $\mathcal{B}G$ that we call convolution product (see our comments in the next subsection). This vector space with two algebra structures is called, by A. Ocneanu, the “Algebra of double triangles”.

Existence of a scalar product allows one to transmute one of the multiplications (for instance the convolution product) into a co-multiplication and it happens that the coproduct Δ is compatible with the product (in the sense that we have the homomorphism property $\Delta(uv) = \Delta u \otimes \Delta v$). $\mathcal{B}G$ is therefore a bialgebra. However, $\mathcal{B}G$ is not a Hopf algebra but a weak Hopf algebra (or quantum groupoid). This statement should be taken with a grain of salt: see our comments in the next subsection. General axioms for weak Hopf algebras are given in [3]. In the present case, the following axiom for Hopf algebras fails to be satisfied: the coproduct of the unit $\Delta \mathbf{1} = \mathbf{1}_1 \otimes \mathbf{1}_2$ is not equal to $\mathbf{1} \otimes \mathbf{1}$ (as usual, a summation is understood); several other axioms for Hopf algebras are also modified: the counit is not an homomorphism ($\epsilon(xy) = \epsilon(x\mathbf{1}_1)\epsilon(y\mathbf{1}_2)$) and, if $\Delta^2 x = x_1 \otimes x_2 \otimes x_3$, the compatibility axiom for the antipode is modified as follows $S(x_1)x_2 \otimes x_3 = \mathbf{1}_1 \otimes x\mathbf{1}_2$.

5.4 Remarks and open questions

Essential paths for *ADE* diagrams (i.e., the *su*(2) system) have been defined in several published papers but their analogues for higher systems (for instance the Di Francesco - Zuber diagrams), although reasonably well understood by a few people, have never been described, as far as we know, in the litterature.

The general definition of the convolution product of $\mathcal{B}G$, for *ADE* diagrams, was given “explicitly” by A. Ocneanu in [23] by a rather difficult formula involving several types of generalized quantum *6j* symbols. It is certainly interesting to know this general formula, but, in our opinion, this expression is not very helpful for a practical investigation of the different cases.

The fact that $\mathcal{B}G$ is a weak Hopf algebra is a claim that belongs to the folklore, but we are not aware of any general reference showing that all the axioms of [3] are indeed verified in this situation. The authors (together with A. Garcia and R. Trinchero) have however checked that it is so in a number of particular cases belonging to the *ADE* series and are working on a general proof.

Another possibility for defining the convolution product of $\mathcal{B}G$ is to make use of the notion of cell systems. This general notion was defined in [22]; it is also described in [12] and it is used, in a particular context by [32]. We cannot summarize this theory here. Let us just mention that a cell system involves four graphs (top, bottom, left and right) with matching properties and that, in the present case, the top and bottom graphs are the same *ADE* diagram G . Cells are rectangles with top and bottom edges which are also edges of the given graph(s). Macrocells have top and bottom edges (or “horizontal paths”) that coincide with the essential paths on G ; their left and right edges are called “vertical paths”. To every cell system one can associate “connections” which are particular maps associating complex numbers with cells or macrocells. These numbers, in turn, can be used to define the structure constants of the algebra we are looking for. For every point of the graph $Oc(G)$ there is an irreducible connection on the cell system (or an irreducible quantum symmetry). Although it seems to provide (at the time of this writing) the shortest road to the explicit construction of the bialgebra $\mathcal{B}G$, this construction is unfortunately not explicitly available in the litterature.

Among other results, and in the framework of statistical mechanics, the paper [31] gives many useful relations between the vertical product of $\mathcal{B}G$ (the product of endomorphisms acting on $EssPaths(G)$) and its horizontal product (or convolution product). There are indeed several families of numeral constants that appear as structure constants for these two products, or that appear as coefficients of a kind of Fourier transform relating the two. These constants look like generalized quantum *6j* symbols and obey different types of (mixed) pentagon equations which themselves generalize the quantum group version of the Biedenharn - Elliot identity. As discussed

in [3], any solution of this “Big Pentagon Equation” (involving six different types of generalized $6j$ symbols) determines the structural maps of a weak C^* Hopf algebra. Unfortunately, we do not know a single reference that describes a practical implementation of this general construction (and gives the values of these structure constants) for the bialgebras \mathcal{BG} associated with specific ADE diagrams or with their higher generalizations.

Graphs $Oc(G)$, encoding the structure of the algebra of quantum symmetries of the diagram G , have been “conceptually” defined by A. Ocneanu in terms of the block structure of \mathcal{BG} for its convolution product, but it is interesting to notice that, to our knowledge, they were never obtained in this way... Clearly, it would be interesting to do so. We repeat that our modest purpose, in the present paper, was to observe that known Ocneanu graphs (or algebras), in the ADE cases, could be recovered, in most cases, from the modular properties of the T matrix; we then used this observation to study several cases belonging to the $su(3)$ system. The problem of deducing Ocneanu graphs from the explicit structure of the bialgebra \mathcal{BG} , in the different cases, is a much more difficult and interesting program that it would be nice to investigate.

Here comes a short list of open questions that, we hope, may trigger the interest of the reader:

- Give a simple definition – valid in all cases – of the convolution product of \mathcal{BG} .
- Show that this bialgebra is indeed a weak Hopf algebra in all cases.
- Is it possible to find a kind of multiplication on $EssPaths(G)$ that would allow one to construct \mathcal{BG} in a functorial (and simple) way ?
- Determine explicitly the graphs $Oc(G)$ directly from the study of the corresponding bialgebra \mathcal{BG} .
- Find a simple algorithm allowing one to calculate all irreducible connections on cell systems (i.e., the values of cells) in all ADE or generalized ADE cases.
- Precise the relation (if any) between the generalized Coxeter-Dynkin systems and the finite subgroups of Lie groups.
- What is the interpretation of all these constructions in terms of the finite dimensional Hopf quotients of $U_q(SL2)$ at roots of unity ?
- Can one, in some sense, “supersymmetrize” these constructions ?
- What is the origin of the linear sum rules ?
- What is the origin of the quantum sum rules ?
- As we know, toric matrices (twisted or not) described in the text can be interpreted as partition functions (with or without defect lines) on a torus, at the critical point, for affine models (WZW models). Clearly this framework can be generalized in several directions: one may consider more general correlation functions, replace affine models by (generalized) minimal models, replace the torus by higher genus surfaces...
- We know explicitly how to generalize the ADE diagrams in the cases of $su(3)$ and $su(4)$ and a definition of what are the “generalized Coxeter-Dynkin systems” was briefly mentioned in [24] but a detailed description of this notion is clearly needed.
- What kind of algebraic structures (generalizing the notion of Lie algebras) can one associate with a diagram belonging to such a generalized system ?

Acknowledgments

We thank the referee for his careful reading of the manuscript and for his questions and comments. One of us (R.C.) wants to thank the Centro Brasileiro de Pesquisas Físicas (CBPF, Rio de Janeiro), where part of this work was done, for its hospitality.

G. Schieber would like to thank the Conselho Nacional de Desenvolvimento Científico e Tecnológico, CNPq, and the Coordenação de Aperfeiçoamento de Pessoal de Nível Superior, CAPES, Brazilian Research Agencies, for financial support.

References

- [1] B. Bakalov, A. Kirillov Jr., Lectures on tensor categories and modular functors, AMS, Univ. Lect. Notes Series Vol.21(2001).
- [2] J. Böckenhauer and D. Evans, Modular invariants, graphs and α induction for nets of subfactors II, Commun. Math. Phys. 197, 361-386(1998), 200, 57-103(1999), 205, 183-228(1999).
- [3] G. Böhm, K. Szlachanyi, A coassociative C^* -quantum group with non-integral dimensions, Lett. Math. Phys. 38 (1996) no 4, 437-456, q-alg/9509008.
- [4] A. Cappelli, C. Itzykson and J.B. Zuber, The ADE classification of minimal and $A_1^{(1)}$ conformal invariant theories, Comm. Math. Phys. 13(1987)1.
- [5] C. H. Otto Chui, C. Mercat, W. Orrick and P. A. Pearce, Integrable Lattice Realizations of Conformal Twisted Boundary Conditions, hep-th/0106182.
- [6] R. Coquereaux, Classical and quantum polyhedra: A fusion graph algebra point of view, AIP Conference Proceedings 589 (2001), 37th Karpacz Winter School of Theor. Phys., J. Lukierski and J. Rembielinski eds, 181-203, hep-th/0105239.
- [7] R. Coquereaux, Notes on the quantum tetrahedron, Moscow Math. J. vol2, n1, Jan.-March 2002, 1-40, hep-th/0011006.
- [8] R. Coquereaux, G. Schieber, Twisted partition functions for ADE boundary conformal field theories and Ocneanu algebras of quantum symmetries, J. of Geom. and Phys. 781 (2002), 1-43, hep-th/0107001.
- [9] P. Di Francesco, J.-B. Zuber, in Recent Developments in Conformal Field Theories, Trieste Conference 1989, S. Randjbar-Daemi, E Sezgin and J.-B. Zuber eds, World Scientific 1990; P. Di Francesco, Int. J. Mod. Phys. A7 (1992) 407-500.
- [10] P. Di Francesco, P. Matthieu, D. Senechal, Conformal Field Theory (Springer, 1997).
- [11] F. Di Francesco, J.-B. Zuber, SU(N) Lattice integrable models associated with graphs, Nucl. Phys B338 (1990) 602-646.
- [12] : D. Evans and Y. Kawahigashi, *Quantum symmetries and operator algebras*, Clarendon Press, 1998.
- [13] T. Gannon, The Classification of affine su(3) modular invariants, Comm. Math. Phys. 161, 233-263 (1994).
- [14] F.M. Goodman, P. de la Harpe and V.F.R. Jones, Coxeter graphs and towers of algebras, MSRI publications 14 (Springer, 1989).
- [15] A. Hurwitz, Über endliche Gruppen, welche in der Theorie der elliptischen Transzendenten auftraten; Math. Annalen 27, (1886), 183-233.
- [16] V.G. Kac and D.H. Peterson, Infinite dimensional Lie algebras, theta functions and modular forms, Adv in Maths. 53 (1984), no 2, 125-264.
- [17] A. Kirillov Jr. and V. Ostrik, On q-analog of McKay correspondence and ADE classification of $\widehat{sl}(2)$ conformal field theories, math.QA/0101219.
- [18] F. Klein, Lectures on the Icosahedron and the solution of the equation of the fifth degree, Reprog. Nachdr. d. Ausg. Leipzig (1884), Teubner. Dover Pub, New York, Inc IX, 289p (1956).
- [19] I. Kostov, Nucl. Phys. B300 (1988) 559;
P. Fendley, P. Ginsparg, Nucl. Phys. B324 (1989) 549;
P. Fendley, New exactly solvable models, J. Phys. A22 (1989) 4633.
- [20] J. McKay, Graphs, singularities and finite groups, Proc. Symp. Pure Math. 37(1980)183.
- [21] D. Nikshych, L. Vainerman, Finite Quantum Groupoids and Their Applications, math.QA/0006057.
- [22] A. Ocneanu; *Quantized groups, string algebras and Galois theory for algebras*. Warwick (1987), in Operator algebras and applications, Lond Math Soc Lectures note Series 136, CUP (1988).

- [23] A. Ocneanu, Paths on Coxeter diagrams: from Platonic solids and singularities to minimal models and subfactors, Talks given at the Centre de Physique Théorique, Luminy, Marseille, 1995.
Same title: notes taken by S. Goto, Fields Institute Monographs (Rajarama Bhat et al eds, AMS, 1999).
- [24] A. Ocneanu, Higher Coxeter systems, Talk given at MSRI,
<http://www.msri.org/publications/ln/msri/2000/subfactors/ocneanu>.
- [25] A. Ocneanu, The Classification of subgroups of quantum $SU(N)$, Lectures at Bariloche Summer School, Argentina, Jan.2000, AMS Contemporary Mathematics 294, R. Coquereaux, A. García and R. Trinchero eds.
- [26] V. Ostrik, Module categories, weak Hopf algebras, and modular invariance, math.QA/0111139.
- [27] V. Pasquier, Operator contents of the ADE lattice models, J. Phys A20 (1987) 5707.
- [28] V. Pasquier, Two-dimensional critical systems labeled by Dynkin diagrams, Nucl.Phys. B 285(1987)162.
- [29] V.B. Petkova and J.-B. Zuber, Generalized twisted partition functions, Phys. Lett. B 504 (1-2)(2001)157, hep-th/0011021.
- [30] V.B. Petkova and J.-B. Zuber, Conformal Field Theories, Graphs and Quantum Algebras, in MATHPHYS ODYSSEY2001, M. Kashiwara and T. Miwa eds, Progress in Math., Birkhauser, hep-th/0108236.
- [31] V.B. Petkova and J.-B. Zuber, The many faces of Ocneanu cells, Nucl. Phys. B 603(2001)449, hep-th/0101151.
- [32] Ph. Roche, Ocneanu cell calculus and integrable lattice models, Comm.Math.Phys. 127(1990)395.
- [33] P. Slodowy, A new A-D-E classification, Bayreuther Mathematische Schriften 33 (1990), 197-213.
- [34] E. Verlinde, Fusion rules and modular transformations in 2-D Conformal Field Theory, Nucl. Phys. B300: 360-376 (1988).
- [35] J.-B. Zuber, Graphs algebras, conformal field theories and integrable models, Nucl. Phys. B (Proc. Supplement) 18B (1990), 313-326.
- [36] J.-B. Zuber, Generalized Dynkin diagrams and root systems and their foldings, Proc. of the Taniguchi Symposium, Kyoto, Dec. 1996, hep-th/9708046.
- [37] J.-B. Zuber, Graphs and reflection graphs, Comm. Math. Phys. 179 (1996) 265-294.
- [38] J.-B. Zuber, CFT, BCFT, *ADE* and all that, Lectures at Bariloche Summer School, Argentina, Jan 2000, AMS Contemporary Mathematics 294, R. Coquereaux, A. García and R. Trinchero eds, hep-th/0006151.