# Search for SUSY at LHC: Precision Measurements

Frank E. Paige

Physics Department Brookhaven National Laboratory Upton, NY 11973 USA

### ABSTRACT

Methods to make precision measurements of SUSY masses and parameters at the CERN Large Hadron Collider are described.

To appear in the Proceedings of the International Europhysics Conference on High Energy Physics (Jerusalem, 1997)

This manuscript has been authored under contract number DE-AC02-76CH00016 with the U.S. Department of Energy. Accordingly, the U.S. Government retains a non-exclusive, royalty-free license to publish or reproduce the published form of this contribution, or allow others to do so, for U.S. Government purposes.

## 1814: Search for SUSY at LHC: Precision Measurements

Frank E. Paige (paige@bnl.gov)

Brookhaven National Laboratory, Upton, NY 11973 USA

Abstract. Methods to make precision measurements of SUSY masses and parameters at the CERN Large Hadron Collider are described.

#### 1 Introduction

It is quite easy to find signals for SUSY at the LHC.[1, 2] But every SUSY event contains two missing  $\tilde{\chi}_1^0$ 's, so it is not possible to reconstruct masses directly. A strategy developed recently [3, 4] is to start at the bottom of the SUSY decay chain and work up it, partially reconstructing specific final states and using kinematic endpoints to determine combinations of masses. These are then fit to a model to determine the SUSY parameters. This paper is limited to discussion of this approach; search limits and inclusive measurements are discussed by Abdullin.<sup>[5]</sup>

The LHCC (LHC Program Committee) selected five points in the minimal SUGRA model[2] for detailed study. The parameters of this model are  $m_0$ , the common scalar mass;  $m_{1/2}$ , the common gaugino mass;  $A_0$ , the common trilinear coupling;  $\tan \beta = v_2/v_1$ , the ratio of Higgs vacuum expectation values; and  $\operatorname{sgn} \mu$ , the sign of the Higgsino mass. These parameters are listed in Table 1, and representative masses are listed in Table 2. Point 3 is the

**Table 1.** Parameters for the five LHCSUGRA points.

	$m_0$	$m_{1/2}$	$A_0$	$\tan\beta$	$\operatorname{sgn}\mu$
	(GeV)	(GeV)	(GeV)		
1	400	400	0	2.0	+
<b>2</b>	400	400	0	10.0	+
3	200	100	0	2.0	_
4	800	200	0	10.0	+
5	100	300	300	2.1	+

**Table 2.** Representative masses for thefive LHC SUGRA points in Table 1.

	$M_{\tilde{g}}$	$M_{\tilde{u}_R}$	$M_{\tilde{W}_1}$	$M_{\tilde{e}_R}$	$M_h$
	(GeV)	$(\mathrm{GeV})$	(GeV)	(GeV)	$(\mathrm{GeV})$
1	1004	925	325	430	111
<b>2</b>	1008	933	321	431	125
3	298	313	96	207	68
4	582	910	147	805	117
5	767	664	232	157	104

"comparison" point; LEP would have already found the light Higgs at this point. Point 5 is constructed to give the right cold dark matter. Points 1 and 2 have heavy masses, while Point 4 has heavy squarks.

#### 2 Specific Final States

This section describes only a few of the final states that have been studied. For all of these studies, signal and background events were gener-

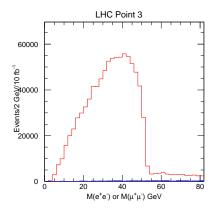


Fig. 1. Dilepton mass distribution at Point 3 and Standard Model background (shaded).[4]

ated using ISAJET[6] or PYTHIA[7], the response of the detector was simulated, and an analysis was done to select the signal from the background.

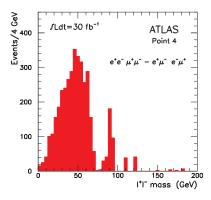
 $M(\tilde{\chi}_2^0) - M(\tilde{\chi}_1^0)$ : The prototype of precision measurements[3] is based on the decay  $\tilde{\chi}_2^0 \rightarrow \tilde{\chi}_1^0 \ell^+ \ell^-$  at Point 3. Point 3 has unusual branching ratios:

$$B(\tilde{g} \to b_1 b + \text{h.c.}) = 89\%$$
  

$$B(\tilde{b}_1 \to \tilde{\chi}_2^0 b) = 86\%$$
  

$$B(\tilde{\chi}_2^0 \to \tilde{\chi}_1^0 \ell^+ \ell^-) = 2 \times 17\%$$

Events were selected with an  $\ell^+\ell^$ pair with  $p_{T,\ell} > 10 \text{ GeV}$  and  $\eta < 2.5$  and at least two jets tagged as b's with  $p_T > 15 \text{ GeV}$  and  $\eta < 2$ . Efficiencies of 60% for tagging b's and 90% for lepton identification were included. No  $\not{E}_T$  cut was used. The resulting dilepton mass distribution, Figure 1, has a spectacular edge at the  $M(\tilde{\chi}_2^0) - M(\tilde{\chi}_1^0)$ endpoint with almost no Standard



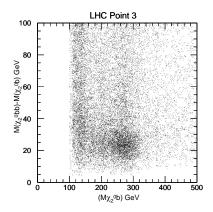
**Fig. 2.** Dilepton mass distribution for Point 4.[8]

Model background. Determining the position of the edge is much easier than measuring  $M_W$  at the Tevatron, and the statistics are huge. The estimated error for 10 fb<sup>-1</sup> is  $\Delta(M(\tilde{\chi}_2^0) - M(\tilde{\chi}_1^0)) = 50$  MeV.

The low masses and unusual branching ratios make Point 3 particularly easy. But there is a similar edge at Point 4 plus a Z peak coming from decays of the heavier gauginos, as can be seen in Figure 2.[8] In this case the estimated error is  $\Delta \left( M(\tilde{\chi}_2^0) - M(\tilde{\chi}_1^0) \right) = \pm 1 \text{ GeV}.$ A scan of the SUGRA parameter space[10] finds an observable signal for  $m_{1/2} \lesssim 200 \text{ GeV}$  and for a region of small  $m_0$  in which the sleptons are light.

 $\tilde{g}$  and  $\tilde{b}_1$ : The next step at Point 3 is to combine an  $\ell^+\ell^-$  pair near edge with jets. Events are selected as before. If the  $\ell^+\ell^-$  pair has a mass near the endpoint, then the  $\tilde{\chi}_1^0$  must be soft in  $\tilde{\chi}_2^0$  rest frame, so

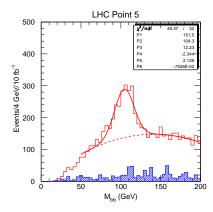




**Fig. 3.** Scatter plot of  $M(\tilde{g}) - M(\tilde{b})$  vs.  $M(\tilde{b})$ . [4]

$$\mathbf{p}(\tilde{\chi}_2^0) \approx \left(1 + \frac{M(\tilde{\chi}_1^0)}{M(\ell\ell)}\right) \mathbf{p}(\ell\ell)$$

where  $M(\tilde{\chi}_1^0)$  must be determined. Lepton pairs were selected with masses within 10 GeV of the endpoint and were combined with one b to make  $M(\tilde{b}_1)$  and then with a second b to make  $M(\tilde{g})$ . Figure 3 shows a scatter plot of all combinations. Since the  $\bar{b}$  jet from  $\tilde{g} \rightarrow \tilde{b}\bar{b}$  is soft, there is good resolution on the  $M(\tilde{g}) - M(\tilde{b}_1)$  mass difference — c.f.  $D^* \rightarrow D\pi$ . Varying the assumed  $\tilde{\chi}_1^0$  mass gives  $\Delta M(\tilde{b}_1) = \pm 1.5 \Delta M(\tilde{\chi}_1^0) \pm 3 \text{ GeV}$  and  $\Delta(M(\tilde{g}) - M(\tilde{b}_1)) = \pm 2 \text{ GeV}.$ 



**Fig. 4.** M(bb) at Point 5 and Standard Model background (shaded).[4]

stantial SUSY background and small Standard Model background.

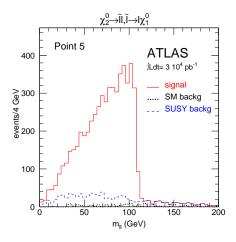
The two jets from  $h \to b\bar{b}$  can be combined with one of the two hardest jets in the event to determine the squark mass: the smaller of the two  $b\bar{b}q$  masses must be less than a function of the squark mass and the other masses in the decay  $\tilde{q} \to \tilde{\chi}_2^0 q \to \tilde{\chi}_1^0 h q$ .

 $\ell^+\ell^-$  Again: For Point 5 after standard cuts one finds an edge in Figure 5[9] for  $> M_Z$ . Since the twobody decay  $\tilde{\chi}_2^0 \to \tilde{\chi}_1^0 h$  has been reconstructed at this point, this edge cannot come from the three-body decay  $\tilde{\chi}_2^0 \to \tilde{\chi}_1^0 \ell^+ \ell^-$ , since the phase space is much smaller. It must come instead from  $\tilde{\chi}_2^0 \to \tilde{\ell}^\pm \ell^\mp \to \tilde{\chi}_1^0 \ell^\pm \ell^\mp$ . Thus the edge determines

$$M_{\tilde{\chi}^0_2} \sqrt{1 - \frac{M_{\tilde{\ell}}^2}{M_{\tilde{\chi}^0_2}^2}} \sqrt{1 - \frac{M_{\tilde{\chi}^0_1}^2}{M_{\tilde{\ell}}^2}}$$

with an error of  $\pm 1 \,\text{GeV}$ .

It is possible to have both  $\tilde{\chi}_2^0 \rightarrow \tilde{\ell}_R \ell$  and  $\tilde{\chi}_2^0 \rightarrow \tilde{\chi}_1^0 \ell \ell$  edges for some



**Fig. 5.**  $\ell^+\ell^-$  mass distribution for Point 5.[9]

choices of the SUGRA parameters. An example is shown in Figure 6.[10]

It should in principle be possible to extract the  $\tilde{\chi}_2^0$ ,  $\tilde{\ell}$ , and  $\tilde{\chi}_1^0$  masses from a fit to all the dilepton data. This has not been studied, but as a first step the distribution for the ratio  $p_{T,2}/p_{T,1}$  of lepton  $p_T$ 's has been examined for  $m_0 = 100, 120 \text{ GeV}$ . This distribution is clearly exhibits sensitivity to the slepton mass. The same distribution can also be used to distinguish two-body and three-body decays.

 $M(\tilde{g}) - M(\tilde{\chi}_1^0), M(\tilde{\chi}_1^{\pm})$ : Gluino production dominates at Point 4. Previously, an  $\ell^+\ell^-$  edge was found at this point, determining  $M(\tilde{\chi}_2^0) - M(\tilde{\chi}_1^0)$ . The strategy for this analysis is to select

$$\tilde{g} + \tilde{g} \to \tilde{\chi}_2^0 q \bar{q} + \tilde{\chi}_1^{\pm} q \bar{q}$$

using leptonic decays to identify  $\tilde{\chi}_2^0$ and  $\tilde{\chi}_1^{\pm}$  and so to reduce the combinatorial background. Then the jet-

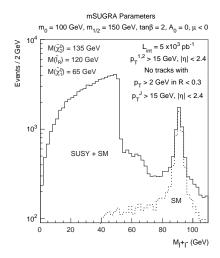


Fig. 6. SUGRA  $\ell^+ \ell^-$  distribution showing edges from both  $\tilde{\chi}_2^0 \to \tilde{\ell} \ell$  and direct  $\tilde{\chi}_2^0 \to \tilde{\chi}_1^0 \ell \ell$  decays.[10]

jet mass should have a common endpoint since  $M(\tilde{\chi}_2^0) \approx M(\tilde{\chi}_1^{\pm})$ .

The analysis[8] requires three isolated leptons with  $p_T > 20$ , 10, 10 GeV and  $|\eta| < 2.5$ , one oppositesign, same-flavor pair with  $M_{\ell\ell} <$ 72 GeV, four jets with  $p_T > 150$ , 120, 70, 40 GeV,  $|\eta| < 3.2$ , and no additional jets with  $p_T > 40$  GeV and  $|\eta| < 5$  to minimize combinatorics. There are three pairings per event. The pairing of the two highest and the two lowest  $p_T$  jets is unlikely and is discarded. The distribution for the remaining pairings, Figure 7, shows an edge at about the right endpoint.

## 3 Fitting SUGRA Parameters

Points were generated in SUGRA parameter space, and the masses were calculated and compared with the



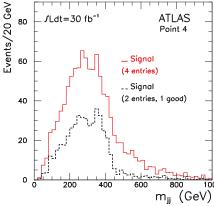
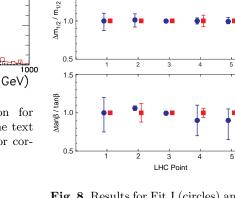


Fig. 7. Jet-jet mass distribution for Point 4 after cuts described in the text and corresponding distribution for correct pairing (dotted).[8]



Δm<sub>0</sub>/m<sub>0</sub>

0.5

1.5

1.0

combinations of masses determined by precision measurements. Fit I[4] uses a smaller set of such measurements, assumes that the Higgs mass can be related to the SUGRA parameters with an error of 3 GeV, and uses an integrated luminosity of  $10 \, \text{fb}^{-1}$ . Fit II[11] uses a larger set of precision measurements plus a few other measurements, e.g., from changing squark mass and seeing the effect on the highest  $p_T$  jet, assumes a negligible theoretical error on the Higgs mass, and uses an integrated luminosity of  $300 \,\mathrm{fb}^{-1}$ .

For both fits the SUGRA parameter space was scanned to determine the 68% confidence interval for each parameter. The results are summarized in Figure 8. Clearly the parameters are quite well determined. No disconnected regions of parameter space were found. In particular,  $\operatorname{sgn} \mu$  could always be determined. The gluino and squark masses are in-

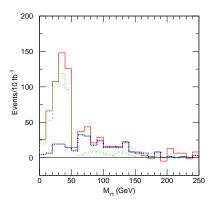
Fig. 8. Results for Fit I (circles) and Ultimate Fit II (squares).

5

sensitive to  $m_0$  at Points 1 and 2, so Fit I gives large  $m_0$  errors. Finally,  $A_0$  is poorly constrained in all cases. It is possible to determine the weak scale parameters  $A_t$  and  $A_b$ , but these are insensitive to  $A_0$ .

#### 4 $\tau$ Modes at Large tan $\beta$

For large  $\tan\beta$  the  $\tilde{\tau}_1$  can be relatively light. At the SUGRA point  $m_0 = m_{1/2} = 200 \,\text{GeV}, \ A_0 = 0,$  $\tan \beta = 45', \ \mu < 0, \ \text{the decays } \tilde{\chi}_2^0 \rightarrow \tilde{\tau}_1^{\pm} \tau^{\mp} \ \text{and} \ \tilde{\chi}_1^{\pm} \rightarrow \tilde{\tau}_1^{\pm} \nu_{\tau} \ \text{are dominant.}$ Discovery is still straightforward, but all the analyses discussed in Section 2 do not apply. One possible approach is to select 3-prong  $\tau$  decays to enhance the visible  $\tau$ - $\tau$  mass. This is shown in Figure 9; it has a clear endpoint at  $M(\tilde{\chi}_2^0) - M(\tilde{\chi}_1^0)$  plus a continuum from heavier gauginos. This



**Fig. 9.** Visible  $\tau$ - $\tau$  mass at a large  $\tan \beta$  point and contributions from  $\tilde{\chi}_2^0$  decays (dashed) had heavy gaugino decays (dash-dotted).

example shows that the five LHCC points do not exhaust the possibilities even of the minimal SUGRA model.

### 5 Summary

If SUSY exists at electroweak scale, it should be easy to find signals for it at the LHC. The new result described here is that it is possible in many cases to make precision measurements of combinations of SUSY masses, and these measurements can at least in favorable cases determine the underlying SUSY parameters. While these results are quite encouraging, it seems likely that some SUSY particles — including heavy gauginos, sleptons unless  $\tilde{\chi}_2^0 \rightarrow \tilde{\ell}\ell$ or  $M(\tilde{\ell}) \lesssim 200 \,\text{GeV}$  to allow substantial Drell-Yan production, and heavy Higgs bosons — will be hard to study at the LHC, so a future leptonlepton collider could make an important contribution.

This work was supported in part by the United States Department of Energy under Contract DE-AC02-76CH00016.

#### References

 For general reviews of SUSY, see H.P. Nilles, Phys. Rep. **111**, 1 (1984);
 H.E. Haber and G.L. Kane,

Phys. Rep. **117**, 75 (1985).

- [2] For a review of SUSY phenomenology see H. Baer, et al., FSU-HEP-950401 (1995).
- [3] A. Bartl, et al., in New Directions for High Energy Physics (Snowmass, 1996) p. 693.
- [4] I. Hinchliffe, et al., Phys. Rev. D55, 5520 (1997).
- [5] S. Abdullin, these Proceedings.
- [6] H. Baer, F.E. Paige, S.D. Protopopescu, and X. Tata, *Physics* at *Current Accelerators and Supercolliders*, ed. J. Hewett, A. White and D. Zeppenfeld, (Argonne National Laboratory, 1993).
- [7] T. Sjostrand, LU-TP-95-20 (1995);
   S. Mrenna, Comput. Phys.

Comm. **101**, 232 (1997).

- [8] F. Gianotti, ATLAS Phys-No-110 (1997).
- [9] G. Polesello, L. Poggioli, E. Richter-Was, and J. Soderqvist, ATLAS Phys-No-111 (1997).
- [10] A. Kharchilava, CMS CR 1997/012 (1997).
- [11] D. Froidevaux, ATLAS Phys-No-112 (1997).