

Resolving θ_{23} Degeneracy by Accelerator and Reactor Neutrino Oscillation Experiments

K. Hiraide^{1,*} H. Minakata^{2,†} T. Nakaya^{1,‡} H. Nunokawa^{3,§}
H. Sugiyama^{4,¶} W. J. C. Teves^{5,**} and R. Zukanovich Funchal^{5,††}

¹*Department of Physics, Kyoto University, 606-8502, Kyoto, Japan*

²*Department of Physics, Tokyo Metropolitan University, Hachioji, Tokyo 192-0397, Japan*

³*Departamento de Física, Pontifícia Universidade Católica do Rio de Janeiro,
C. P. 38071, 22452-970, Rio de Janeiro, Brazil*

⁴*Theory Group, KEK, Tsukuba, Ibaraki 305-0801, Japan*

⁵*Instituto de Física, Universidade de São Paulo,
C. P. 66.318, 05315-970 São Paulo, Brazil*

(Dated: May 25, 2006)

Abstract

If the lepton mixing angle θ_{23} is not maximal, there arises a problem of ambiguity in determining θ_{23} due to the existence of two degenerate solutions, one in the first and the other in the second octant. We discuss an experimental strategy for resolving the θ_{23} octant degeneracy by combining reactor measurement of θ_{13} with accelerator ν_μ disappearance and ν_e appearance experiments. The robustness of the θ_{23} degeneracy and the difficulty in lifting it only by accelerator experiments with conventional ν_μ (and $\bar{\nu}_\mu$) beam are demonstrated by analytical and numerical treatments. Our method offers a way to overcome the difficulty and can resolve the degeneracy between solutions $\sin^2 \theta_{23} = 0.4$ and $\sin^2 \theta_{23} = 0.6$ if $\sin^2 2\theta_{13} \gtrsim 0.05$ at 95% CL by assuming the T2K phase II experiment and a reactor measurement with an exposure of 10 GW·kt·yr. The dependence of the resolving power of the octant degeneracy on the systematic errors of reactor experiments is also examined.

PACS numbers: 14.60.Pq, 3.15.+g, 28.41.-i

*Electronic address: hiraide@scphys.kyoto-u.ac.jp

†Electronic address: minakata@phys.metro-u.ac.jp

‡Electronic address: nakaya@scphys.kyoto-u.ac.jp

§Electronic address: nunokawa@fis.puc-rio.br

¶Electronic address: hiroaki@post.kek.jp

**Electronic address: teves@fma.if.usp.br

††Electronic address: zukanov@if.usp.br

I. INTRODUCTION

The atmospheric neutrino observation by Super-Kamiokande (SK), which discovered neutrino oscillation, established that the mixing angle θ_{23} is large, which may be even close to the maximum [1]. Then, it became clear that the solar mixing angle θ_{12} is also large, though not maximal, as indicated by accumulation of the solar and the reactor data [2, 3]. Curiously enough, the third angle θ_{13} is known to be small [4, 5]. Comprehending the structure of lepton mixing described by the Maki-Nakagawa-Sakata (MNS) matrix [6] which is composed of a nearly maximal, a large, and a small angle should reveal the key to understand the underlying physics of lepton flavor mixing.

Toward the explanation of the coexistence of nearly maximal and small mixing angles some symmetries [7] which are motivated by more phenomenological $\mu \leftrightarrow \tau$ exchange symmetries [8] are discussed. Interestingly, most of them share an attractive feature that $\theta_{23} = \pi/4$ and $\theta_{13} = 0$ in the symmetry limit, suggesting a possible common origin of the two small quantities in the lepton flavor mixing, θ_{13} and $D_{23} \equiv \frac{1}{2} - \sin^2 \theta_{23}$, the parameter which measures deviation from the maximal mixing. The quark-lepton complementarity [9], if extends to the 2-3 sector, might be relevant for maximal or nearly maximal θ_{23} . If these small quantities take non-vanishing values it should give us a further hint for deciding if the symmetries are the right explanation for the two small quantities, and if so, for identifying the correct symmetry.

In this paper, we describe an experimental strategy for determining θ_{23} following [10], where it was proposed that the θ_{23} octant degeneracy can be lifted by combining reactor measurement of θ_{13} with accelerator appearance and disappearance measurement of certain combinations of θ_{23} and θ_{13} . See Ref. [11] for an earlier suggestion of this possibility. We thoroughly examine this method by taking a concrete (and probably the best thinkable) setting for accelerator experiments, phase II of the T2K experiment [12], with Hyper-Kamiokande as a detector [13] and a 4 MW neutrino beam from the J-PARC facility. For knowledges of reactor measurement, we are benefited by the outcome of the world-wide effort [14]. We carry out a detailed quantitative analysis to obtain the region of θ_{13} and θ_{23} in which the θ_{23} octant degeneracy can be resolved by our method. For a related analysis, see [15].

The θ_{23} octant degeneracy is a part of a larger structure called the parameter degeneracy. It may be understood as the intrinsic degeneracy [16] duplicated by the unknown sign of Δm_{31}^2 [17] and θ_{23} octant ambiguity [11], which lead to the total eight-fold degeneracy [18]. (See [19] for exposition of analytic structure of the degeneracies.) Then, one has to address a problem; Is it possible to resolve only the θ_{23} degeneracy, leaving the other two types of degeneracies untouched? We will answer in the positive this question in the context of conventional ν_μ beam experiments. In short, in modest baseline distances for which perturbative treatment of the matter effect is valid, the θ_{23} degeneracy is decoupled from the other degeneracies and can be resolved independently in the presence of them.

The current bounds on these small quantities in the lepton flavor mixing are rather mild,

$$-0.14 \leq D_{23} \equiv \frac{1}{2} - \sin^2 \theta_{23} \leq 0.14, \quad (1)$$

at 90% CL [1], which is nothing but a translation of the bound $\sin^2 2\theta_{23} \geq 0.92$. At present, there is neither indication of deviation from the maximal θ_{23} , nor preference of the particular octant (apart from very slight preference of the 2nd octant) in the analysis by the SK group with their current data set [20]. On the other hand, the bound on θ_{13} is much stronger if

one uses the same variable,

$$\sin^2 \theta_{13} \leq 0.022 \text{ (0.047)} \quad (2)$$

at 90% (3σ) CL for 1 degree of freedom, as obtained by the global analysis [21] with use of all the data including the Chooz, the atmospheric, and the K2K [22] one. As discussed in [23] (see also [24]), one of the major difficulties for accurate measurement of θ_{23} with accelerator neutrinos is the θ_{23} degeneracy. Hence, we expect that our method will help to improve the situation.

In Sec. II, we explain how the θ_{23} octant degeneracy can be resolved by our method. In Sec. III, we discuss how robust is the θ_{23} octant degeneracy by indicating the difficulties in resolving it only by accelerator measurement. In Sec. IV, we fully explain the statistical procedure of our analysis. In Sec. V, we present the results of our analysis. In Sec. VI, we give concluding remarks. In Appendix A, we describe some details of how the referred numbers of events are computed in our paper.

II. THE METHOD AND WHAT IS NEW?

For completeness of the presentation, we start by reviewing the method for solving θ_{23} octant degeneracy described in [10]. At the end of this section, we will try to elucidate the difference between this work and the reference [10]. We invite the readers to look at Fig. 1, and first focus on the upper four panels, the case where the input value of θ_{23} is in the first octant. (The upper four and the lower four panels of Fig. 1 are for input values of $s_{23}^2 = 0.458$ and 0.542 , respectively.) Fig. 1a describes the constraints imposed by each accelerator experiment, ν_μ (and $\bar{\nu}_\mu$) disappearance and ν_e (and $\bar{\nu}_e$) appearance measurement. Although these contours come from our full analysis whose details will be explained in Secs. IV and V, the main features of Fig. 1 can be understood by the vacuum oscillation approximation, and essentially it is all that we need.

The ν_μ disappearance and ν_e appearance probabilities in one Δm^2 dominance approximation [25], which may be justified by $\Delta m_{21}^2/\Delta m_{31}^2 \simeq 1/30 \ll 1$, are given by

$$P(\nu_\mu \rightarrow \nu_\mu) = 1 - \sin^2 2\theta_{23} \sin^2 \left(\frac{\Delta m_{31}^2 L}{4E} \right), \quad (3)$$

$$P(\nu_\mu \rightarrow \nu_e) = s_{23}^2 \sin^2 2\theta_{13} \sin^2 \left(\frac{\Delta m_{31}^2 L}{4E} \right), \quad (4)$$

where E denotes the neutrino energy and L is the baseline distance. We use the standard notation of the MNS matrix including the symbol s_{ij} for $\sin \theta_{ij}$ [26]. Δm_{ji}^2 is defined as $\Delta m_{ji}^2 \equiv m_j^2 - m_i^2$ by using the neutrino masses m_i ($i = 1-3$). In this approximation $P(\nu_\alpha \rightarrow \nu_\beta) = P(\bar{\nu}_\alpha \rightarrow \bar{\nu}_\beta)$. Accelerator disappearance measurement is expected to determine both Δm_{31}^2 and $\sin^2 2\theta_{23}$ with high accuracies. It is obvious that, if $\theta_{23} \neq \pi/4$, one has two-fold solutions of θ_{23} for a given value of $\sin^2 2\theta_{23}$; $s_{23}^2 = \frac{1}{2} \left[1 \pm \sqrt{1 - \sin^2 2\theta_{23}} \right]$. This is a simple illustration of how θ_{23} octant degeneracy arises. The almost horizontal two lines in Fig. 1a are nothing but these two solutions of s_{23}^2 for a given value of $\sin^2 2\theta_{23} = 0.993$.

On the other hand, accelerator appearance measurement determines a particular combination of two angles, $s_{23}^2 \sin^2 2\theta_{13}$, as seen in (4) for a given value of Δm_{31}^2 . The latter quantity is expected to be well determined by disappearance measurement. The curved

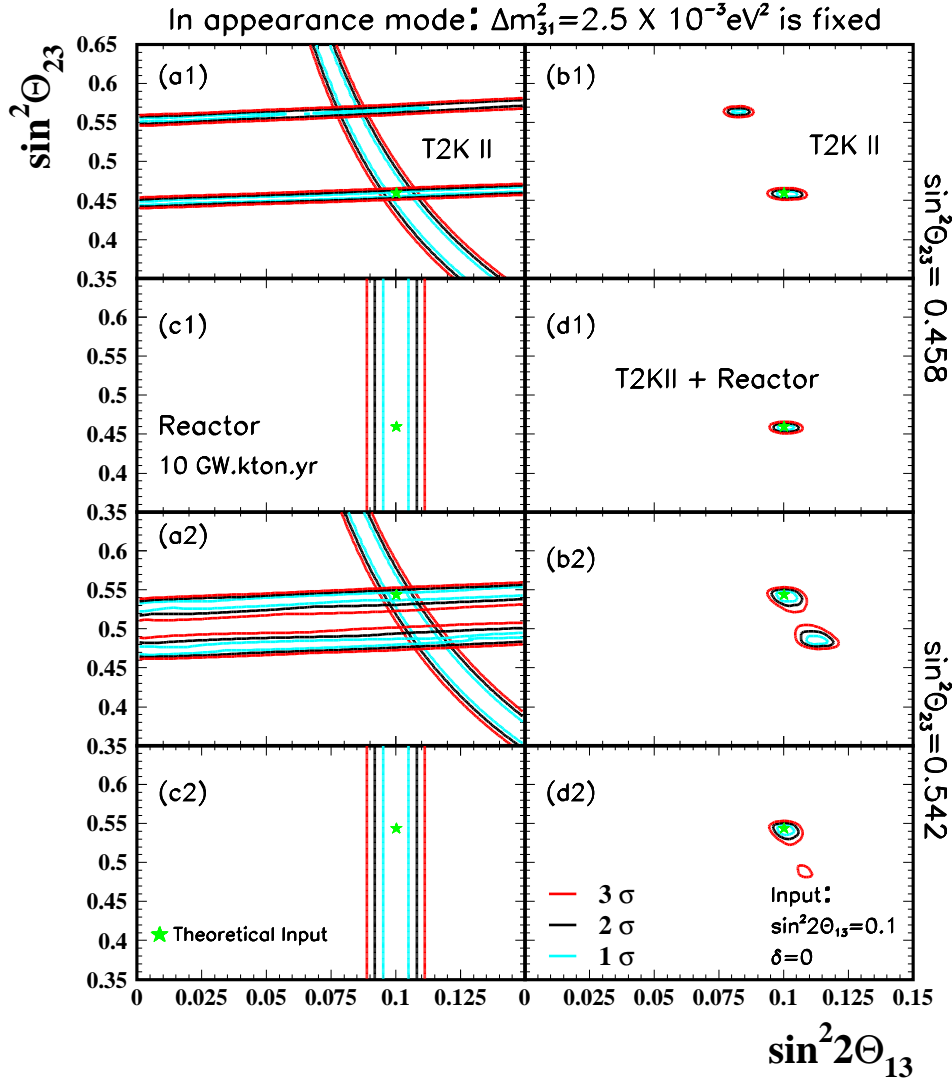


FIG. 1: The upper (lower) four panels describe the process of how the θ_{23} octant degeneracy can be resolved for the case where the true value of $\sin^2 \theta_{23} = 0.458$ (0.542), corresponding to $\sin^2 2\theta_{23} = 0.993$. The other input mixing parameters are given as $\Delta m_{31}^2 = 2.5 \times 10^{-3} \text{ eV}^2$, $\sin^2 2\theta_{13} = 0.1$ and $\delta = 0$, $\Delta m_{21}^2 = 8.0 \times 10^{-5} \text{ eV}^2$, $\sin^2 \theta_{12} = 0.31$ (the input values of $\sin^2 2\theta_{13}$ and $\sin^2 \theta_{23}$ are indicated by the symbol of star in the plot). (a) The regions enclosed by the solid and the dashed curves are allowed regions only by the results of appearance and disappearance accelerator measurement, respectively. (b) The regions that remain allowed when results of appearance and disappearance measurement are combined. (c) The regions allowed by reactor measurement. (d) The regions allowed after combining the results of appearance and disappearance accelerator experiments with the reactor measurement. The exposures for accelerator are assumed to be 2 (6) years of neutrino (anti-neutrino) running with 4 MW beam power with Hyper-Kamionande whose fiducial volume is 0.54 Mt, whereas for the reactor we assume an exposure of 10 GW·kt·yr. The case of optimistic systematic error is taken. (See Secs. IV and Appendix A for details.)

strip in Fig. 1a, which takes the approximate form $s_{23}^2 \sin^2 2\theta_{13} = \text{constant}$, is the outcome of the ν_e and $\bar{\nu}_e$ appearance measurement. In Fig. 1b we combine the disappearance and appearance measurement and we end up with a pair of degenerate solutions of θ_{13} and θ_{23} .

Now, we combine the information from reactor experiments. In a very good approximation what they measure is equal to the vacuum oscillation probability $P(\bar{\nu}_e \rightarrow \bar{\nu}_e)$ which is

given again in the one Δm^2 dominance approximation as

$$P(\bar{\nu}_e \rightarrow \bar{\nu}_e) = 1 - \sin^2 2\theta_{13} \sin^2 \left(\frac{\Delta m_{31}^2 L}{4E} \right). \quad (5)$$

Given the value of Δm_{31}^2 by disappearance measurement, the reactor experiments determine θ_{13} independent of other mixing parameters. This is illustrated in Fig. 1c. When we combine the accelerator disappearance and appearance experiments as well as reactor measurement, one of the two allowed solutions in Fig. 1b disappears as shown in Fig. 1d. Thus, the θ_{23} octant degeneracy can be lifted.

Though using the same method as proposed in [10], our analysis goes beyond that given in the reference in a number of ways. We have taken into account errors in accelerator disappearance and appearance as well as background so that the event number distributions roughly reproduce those obtained by the experimental group [27, 28]. Our treatment of the reactor measurement of θ_{13} is elaborated to include uncorrelated and correlated errors in order to treat the so called phase II type high statistics measurement. By using the highest sensitivity reactor and accelerator experiments, we aim at revealing the ultimate sensitivity for resolution of the θ_{23} octant degeneracy achievable by this method. Differences between this paper and [10] exist not only in the method for the analysis but also in some features of the results. For the particular set of parameters used in Fig. 1, the resolving power of the θ_{23} degeneracy is greater for the case with true values of θ_{23} in the first octant than for the case in the second octant. It is in disagreement with the naive expectation in [10] based on the difference between θ_{23} of a true and a fake solutions. See Sec. V for more details.

III. THE θ_{23} OCTANT DEGENERACY IS HARD TO RESOLVE BY ACCELERATOR EXPERIMENTS

We illustrate how difficult is to resolve the octant degeneracy by accelerator experiments with conventional neutrino beam. Apparently, this fact has been recognized by people in the community, but to our knowledge, a coherent discussion of why it is so has never been given. Therefore, we try to fill the gap. As a byproduct, the argument illuminates the nature of the θ_{23} degeneracy and may indicate a unique feature of our approach. We note that, strictly speaking, our following discussion in this section is valid under circumstances that the matter effect can be treated perturbatively, and hence for baseline shorter than $L \simeq 1000$ km. (See below.)

A. The octant degeneracy is robust

Robustness of the degeneracy is obvious from Fig. 1a and Fig. 1b, but we want to elaborate the discussion to bring our understanding to a little deeper level. The reasons for the robustness are mainly twofold:

- The difference in energy spectra predicted by degenerate solutions in either the appearance or disappearance channels is too small to distinguish between the first- and the second-octant solutions.
- The matter effects in the disappearance channels are not strong enough to lift the octant degeneracy, unless one goes to very long baseline.

To explain the first point, we introduce the quantity $\Delta P_{12}(\nu_\alpha \rightarrow \nu_\beta)$,

$$\Delta P_{12}(\nu_\alpha \rightarrow \nu_\beta) \equiv P(\nu_\alpha \rightarrow \nu_\beta; \theta_{23}^{1st}, \theta_{13}^{1st}) - P(\nu_\alpha \rightarrow \nu_\beta; \theta_{23}^{2nd}, \theta_{13}^{2nd}), \quad (6)$$

the difference between probabilities with parameters of two degenerate solutions, θ_{23}^i and θ_{13}^i (i=1st, 2nd), determined at a particular value of energy in this exercise. In Fig. 2, plotted are $\Delta P_{12}(\nu_\mu \rightarrow \nu_e)$ (left upper panel), $\Delta P_{12}(\nu_\mu \rightarrow \nu_\mu)$ (right upper panel), and their antineutrino counterparts in the lower two panels. As one can see in Fig. 2, ΔP_{12} 's are less than $\sim 0.2\%$ in most of the energy region. In this exercise, the CP phase δ^i (i=1st, 2nd) is kept equal and we did not try to adjust it to make ΔP_{12} smaller. We have also examined three other values of delta, $\delta = \pi/2, \pi, 3\pi/2$, in addition to the $\delta = 0$ case in Fig. 2, and reached the same conclusion.

The smallness of $\Delta P_{12}(\nu_\mu \rightarrow \nu_e)$ and $\Delta P_{12}(\nu_\mu \rightarrow \nu_\mu)$ discourages the possibility of resolution of the θ_{23} octant degeneracy by using spectrum informations. This is in sharp contrast to the case of intrinsic degeneracy of θ_{13} - δ , for which the spectrum analysis is proved to be powerful in the presently discussed original T2K setting provided that θ_{13} is not too small [29].

B. Approximate analytic treatment of the θ_{23} octant degeneracy

We present an analytic framework to understand better the reasons for the robustness of the θ_{23} octant degeneracy. We restrict ourselves to baselines where the earth matter effect can be treated as perturbation in the appearance channel. For a consistent treatment we start from the expression of the disappearance probability $P(\nu_\mu \rightarrow \nu_\mu)$ in the one Δm^2 dominant vacuum oscillation approximation but with leading order s_{13}^2 correction¹

$$1 - P(\nu_\mu \rightarrow \nu_\mu) = [\sin^2 2\theta_{23} + 4s_{13}^2 s_{23}^2 (2s_{23}^2 - 1)] \sin^2 \left(\frac{\Delta m_{31}^2 L}{4E} \right). \quad (7)$$

Then, a disappearance measurement determines s_{23}^2 to first order in s_{13}^2 as $(s_{23}^2)^{(1)} = (s_{23}^2)^{(0)}(1 + s_{13}^2)$ where $(s_{23}^2)^{(0)}$ is the solution obtained by ignoring s_{13}^2 . By reading off the coefficient of sine squared term in (7), one can determine $\sin^2 2\theta_{23}$ and s_{23}^2 is given by $(s_{23}^2)^{(0)} = \frac{1}{2} \left[1 \pm \sqrt{1 - \sin^2 2\theta_{23}} \right]$ as noted before. We note that the linear dependence of $(s_{23}^2)^{(1)}$ on s_{13}^2 is clearly seen in Fig. 1a.

For the appearance channel, we use the ν_e ($\bar{\nu}_e$) appearance probability with first-order matter effect [30]

$$\begin{aligned} P[\nu_\mu(\bar{\nu}_\mu) \rightarrow \nu_e(\bar{\nu}_e)] &= \sin^2 2\theta_{13} s_{23}^2 \left[\sin^2 \left(\frac{\Delta m_{31}^2 L}{4E} \right) - \frac{1}{2} s_{12}^2 \left(\frac{\Delta m_{21}^2 L}{2E} \right) \sin \left(\frac{\Delta m_{31}^2 L}{2E} \right) \right. \\ &\quad \left. \pm \left(\frac{4Ea(x)}{\Delta m_{31}^2} \right) \sin^2 \left(\frac{\Delta m_{31}^2 L}{4E} \right) \mp \frac{a(x)L}{2} \sin \left(\frac{\Delta m_{31}^2 L}{2E} \right) \right] \\ &\quad + 2J_r \left(\frac{\Delta m_{21}^2 L}{2E} \right) \left[\cos \delta \sin \left(\frac{\Delta m_{31}^2 L}{2E} \right) \mp 2 \sin \delta \sin^2 \left(\frac{\Delta m_{31}^2 L}{4E} \right) \right]. \end{aligned} \quad (8)$$

¹ Notice that the solar oscillation effect which is ignored in (7) is small because of the suppression by a factor of $\sim (\Delta m_{21}^2 / \Delta m_{31}^2)^2$ at around the first oscillation maximum.

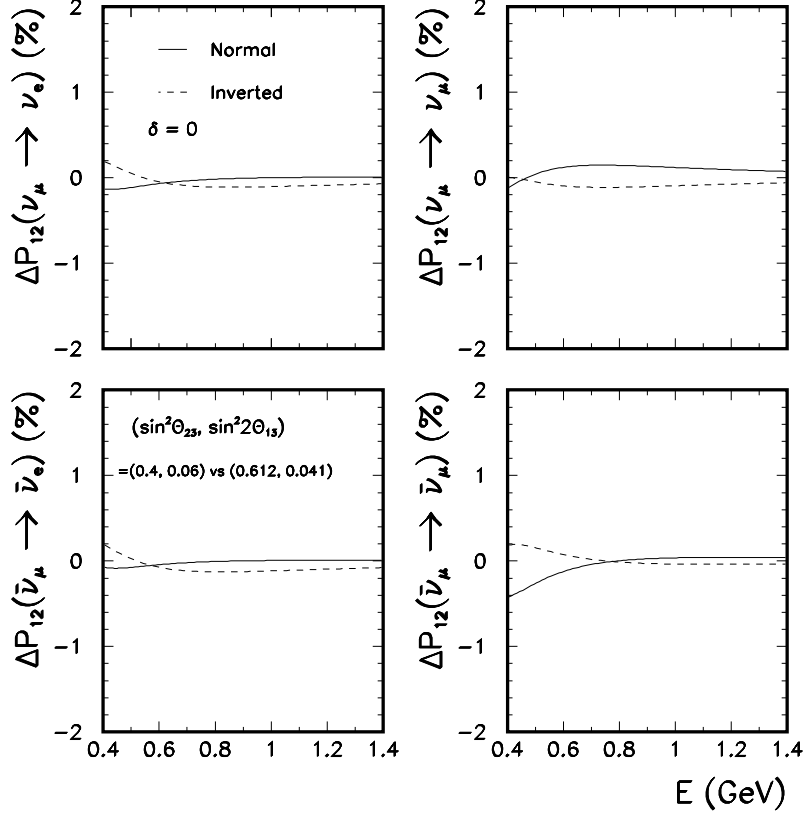


FIG. 2: Two examples of the θ_{23} degenerate solutions are shown to have almost the same energy spectrum in Kamioka with baseline of 295 km from J-PARC. In the upper (lower) panels, we show the difference of the probabilities of two degenerate solutions for neutrino (anti-neutrino) channels. The solid and the dashed lines are for normal ($\Delta m_{31}^2 > 0$) and the inverted ($\Delta m_{31}^2 < 0$) mass hierarchies, respectively.

In (8), $a(x) = \sqrt{2}G_F N_e(x)$ [31] where G_F is the Fermi constant, $N_e(x)$ denotes the electron number density at the point x in the earth, $J_r (= c_{12}s_{12}c_{13}^2s_{13}c_{23}s_{23})$ denotes the reduced Jarlskog factor, and the upper and the lower sign \pm refer to the neutrino and anti-neutrino channels, respectively.

We make an approximation of ignoring terms of order $(\Delta m_{21}^2/\Delta m_{31}^2)J_r \cos 2\theta_{23}$. Note that keeping only the leading order in this quantity is reasonable because $J_r < 0.04$, $\Delta m_{21}^2/\Delta m_{31}^2 \simeq 1/30$, and $\cos 2\theta_{23} = \pm 0.2$ for $\sin^2 2\theta_{23} = 0.96$. Then, the two degenerate solutions obey an approximate relationship

$$(\sin^2 2\theta_{13}s_{23}^2)^{1st} = (\sin^2 2\theta_{13}s_{23}^2)^{2nd}, \quad (9)$$

or, $s_{13}^{1st}s_{23}^{1st} = s_{13}^{2nd}s_{23}^{2nd}$ ignoring higher order terms in s_{13} . We can neglect the leading order correction in s_{13}^2 to s_{23}^2 in these relations because it gives $O(s_{13}^4)$ terms.

C. Appearance channel; $\nu_\mu \rightarrow \nu_e$

With our machinery well oiled we can understand better the behavior of $\Delta P_{12}(\nu_\mu \rightarrow \nu_e)$ and $\Delta P_{12}(\nu_\mu \rightarrow \nu_\mu)$ given in Fig. 2, in particular their small values, $\sim 10^{-3}$. We also note that even if we switch off the matter effect, there is no visible change in $\Delta P_{12}(\nu_\mu \rightarrow \nu_e)$ and $\Delta P_{12}(\bar{\nu}_\mu \rightarrow \bar{\nu}_e)$ in Fig. 2. Now, these features can be understood in our analytic framework.

Noting that $J_r^{1st} - J_r^{2nd} = \cos 2\theta_{23}^{1st} J_r^{1st}$ in leading order in $\cos 2\theta_{23}$, the difference between probabilities with the first and the second octant solutions can be given by

$$\begin{aligned} & \Delta P_{12}(\nu_\mu \rightarrow \nu_e) \\ &= 2J_r^{1st} \cos 2\theta_{23}^{1st} \left(\frac{\Delta m_{21}^2 L}{2E} \right) \left[\cos \delta \sin \left(\frac{\Delta m_{31}^2 L}{2E} \right) \mp 2 \sin \delta \sin^2 \left(\frac{\Delta m_{31}^2 L}{4E} \right) \right]. \end{aligned} \quad (10)$$

The size of ΔP_{12} is about $\simeq 10^{-3}$ for $\cos 2\theta_{23} = 0.2$, which is roughly consistent with the results given in Fig. 2. The remarkable feature of (10) is that the leading-order matter effect terms drops out completely, because they depend upon θ_{23} and θ_{13} only though the invariant combination (9). Therefore, we suspect that our statement about robustness of the θ_{23} octant degeneracy may apply not only to the T2K experiment but also to experiments with longer baseline, including the NO ν A project [32].

D. Disappearance channel; $\nu_\mu \rightarrow \nu_\mu$

Does the disappearance channel $\nu_\mu \rightarrow \nu_\mu$ help? Using the approximate relationship (9) and the first order (in s_{13}^2) corrected formula for s_{23}^2 mentioned after (7), we obtain the expression of $\Delta P_{12}(\nu_\mu \rightarrow \nu_\mu)$ to first order in matter effect as a sum of the vacuum and the matter effect contributions, $\Delta P_{12}(\nu_\mu \rightarrow \nu_\mu) = \Delta P_{12}(\nu_\mu \rightarrow \nu_\mu)_{\text{vac}} + \Delta P_{12}(\nu_\mu \rightarrow \nu_\mu)_{\text{matter}}$. The vacuum term

$$\begin{aligned} & \Delta P_{12}(\nu_\mu \rightarrow \nu_\mu)_{\text{vac}} = \\ & 2 \cos 2\theta_{23}^{1st} \left[- (s_{13}^2 s_{23}^2)^{1st} + \sqrt{2} s_{23}^{1st} J_r^{1st} \cos \delta \right] \left(\frac{\Delta m_{21}^2 L}{2E} \right) \sin \left(\frac{\Delta m_{31}^2 L}{2E} \right) \end{aligned} \quad (11)$$

is small, $\sim 10^{-3}$, because of the suppression by either one of s_{13}^2 or J_r , and $\Delta m_{21}^2 / \Delta m_{31}^2$.

The matter term is given by [30]

$$\Delta P_{12}(\nu_\mu \rightarrow \nu_\mu)_{\text{matter}} = 2P(\nu_\mu \rightarrow \nu_\mu)_{\text{matter}} = 2(aL) \sin^2 2\theta_{13} s_{23}^2 D_{23} F(x), \quad (12)$$

where $D_{23} \equiv \frac{1}{2} - s_{23}^2$, $x \equiv \frac{\Delta m_{31}^2 L}{2E}$ and the function F is defined as $F(x) \equiv \frac{4}{x} \sin^2 \left(\frac{x}{2} \right) - \sin x$. Since the term flips sign under the transformation $\theta_{23} \rightarrow \pi/2 - \theta_{23}$, it may be used to discriminate if $\theta_{23} < \pi/4$ or $\theta_{23} > \pi/4$ [33]. Unfortunately, the size of (12) and hence its contribution to $\Delta P_{12}(\nu_\mu \rightarrow \nu_\mu)$ is small,

$$(\Delta P_{12})_{\text{matter}} \simeq 5.2 \times 10^{-3} F(x) \left(\frac{\sin^2 2\theta_{13}}{0.1} \right) \left(\frac{D_{23}}{0.1} \right) \left(\frac{\rho}{2.8 \text{ gcm}^{-3}} \right) \left(\frac{L}{1000 \text{ km}} \right). \quad (13)$$

Note that F is a monotonically increasing function of x in $0 < x \lesssim 4$, and $F(\pi) = 4/\pi = 1.273$. Thus, the difference $(\Delta P_{12})_{\text{matter}}$ is of order 10^{-3} at $L = 300 \text{ km}$ (less than 1% even at $L = 1000 \text{ km}$) with θ_{13} at around the Chooz limit [4].

It should be noticed that ΔP_{12} flips sign not only under $D_{23} \rightarrow -D_{23}$ but also under $\Delta m_{31}^2 \rightarrow -\Delta m_{31}^2$. Therefore, measurement of the sign of ΔP_{12} determines the combined sign, $\Delta m_{31}^2 \times D_{23}$. Hence, the use of this effect to resolve the θ_{23} degeneracy requires prior knowledge of the neutrino mass hierarchy, i.e., the sign of Δm_{31}^2 .

Thus, ΔP_{12} is small, typically 0.1% level in the T2K setting, both in the appearance and the disappearance channels. This feature explains well the behavior shown in Fig. 2.

E. Approximate decoupling of the θ_{23} octant degeneracy

Under the approximation of ignoring ΔP_{12} in the appearance and the disappearance channels, there is no way to resolve the θ_{23} degeneracy by spectrum analysis. But, on the other hand, it implies that the octant degeneracy decouples from the other types of degeneracies, Δm_{31}^2 -sign and the intrinsic ones. The desirable feature prevails after the θ_{23} degeneracy is resolved because it is executed by combining the reactor measurement of θ_{13} in our method, which is free from any degeneracies. We cannot lift the Δm_{31}^2 -sign degeneracy by the method we explore in this paper, but we can resolve the θ_{23} octant degeneracy independent of the sign of Δm_{31}^2 . We will explicitly verify this point in Sec. V by performing the analysis under assumptions of the right and the wrong mass hierarchies.

A simple remark on the intrinsic degeneracy of θ_{13} - δ ; The coupling between the θ_{23} and the intrinsic degeneracy can be avoided by doing measurement at the oscillation maximum, or more precisely the “thinnest ellipse” limit [34]. Or, if necessary, it can be resolved relatively easily (compared to the Δm_{31}^2 -sign degeneracy) by doing the spectrum analysis, as demonstrated in the T2K setting in [29].

IV. ANALYSIS METHOD

In this section, we summarize the statistical method and the procedure of our analysis. We ask the readers to refer to Appendix A for any details of how the numbers of events are computed. We use the full three-flavor oscillation formulas in our analysis. They are obtained by numerically solving the neutrino evolution equation with the constant electron number density.

For concreteness, we consider for accelerator experiment the phase II of the T2K project [12] where the beam power is upgraded to 4 MW and the far detector will be Hyper-Kamiokande with 0.54 Mt fiducial volume. We consider the 2.5 degree off axis ν_μ beam which has a peak at around 0.65 GeV. We assume the exposures of 2 and 6 years of neutrino and anti-neutrino running, respectively [12]. For the reactor experiment, we consider the exposure of 10 GW·kt·yr.

A. $\nu_\mu \rightarrow \nu_e$ ($\bar{\nu}_\mu \rightarrow \bar{\nu}_e$) appearance mode

The $\nu_\mu \rightarrow \nu_e$ ($\bar{\nu}_\mu \rightarrow \bar{\nu}_e$) appearance mode is important to determine precisely the value of $\sin^2 \theta_{23} \sin^2 2\theta_{13}$, provided that Δm_{23}^2 is well determined, which is possible by the disappearance mode. As discussed in Ref. [34], if the experiment is done at or close to the oscillation maximum, we can determine well the quantity $\sin^2 \theta_{23} \sin^2 2\theta_{13}$, even if we do not know the value of the CP phase δ . Since information on the energy dependence of this channel cannot

be important in resolving θ_{23} degeneracy (as we saw in the previous section), we consider only the total number of events and define χ^2 for the appearance channel as follows,

$$\chi_{\text{app}}^2 \equiv \frac{(N_{\text{sig}}^{\text{obs}} + N_{\text{BG}}^{\text{obs}} - N_{\text{sig}}^{\text{theo}} - N_{\text{BG}}^{\text{theo}})^2}{N_{\text{sig}}^{\text{obs}} + N_{\text{BG}}^{\text{obs}} + (\sigma_{\text{sig}} N_{\text{sig}}^{\text{obs}})^2 + (\sigma_{\text{BG}} N_{\text{BG}}^{\text{obs}})^2}, \quad (14)$$

where N^{obs} and N^{theo} are the number of events to be observed and the theoretically expected one, respectively, for given values of the oscillation parameters. We note that background events come mainly from neutral current interactions as well as the events induced by ν_e ($\bar{\nu}_e$) which is inevitably contained in the initial flux. We assume optimistic systematic errors, $\sigma_{\text{sig}} = \sigma_{\text{BG}} = 2\%$ for the T2K II experiment.

TABLE I: Number of events in the appearance mode with and without oscillation. We assume 2 (6) years of neutrino (anti-neutrino) running with the T2K phase II set up. For the case with oscillation, we set $\Delta m_{31}^2 = 2.5 \times 10^{-3} \text{ eV}^2$, $\Delta m_{21}^2 = 0$, $\sin^2 2\theta_{23} = 1$, and $\sin^2 2\theta_{13} = 0.1$, with the matter density $\rho = 2.3 \text{ g/cm}^3$ and the electron fraction (number of electron per nucleon) being $Y_e=0.5$. Numbers in parentheses correspond to the case where the matter effect is switched off.

Case 1 ($\nu_\mu \rightarrow \nu_e$)	Signal events	BG NC events	BG beam events
No Oscillation	0	542	785
Oscillation	8683 (8016)	542	724 (728)
Case 2 ($\bar{\nu}_\mu \rightarrow \bar{\nu}_e$)			
No Oscillation	0	624	817
Oscillation	7340 (7990)	624	761 (757)

In Table I, we show the expected number of events for the T2K phase II for the 2 (6) years of exposure for neutrino (anti-neutrino) running with and without oscillation effect. For the case with oscillation, we assumed the oscillation parameters $\Delta m_{31}^2 = 2.5 \times 10^{-3} \text{ eV}^2$, $\Delta m_{21}^2 = 0$, $\sin^2 2\theta_{23} = 1$, and $\sin^2 2\theta_{13} = 0.1$. The choice is to compare the number of events to the one quoted in Ref. [27] for T2K I after properly scaling the fiducial volume, exposure time and the beam power. We have confirmed that our results agree reasonably well with the numbers quoted in [27].

Although we do not use the spectrum informations in our analysis, we present in Fig. 3 some examples of the energy distribution of the ν_e appearance events for completeness. For this plot, we set the oscillation parameter $\Delta m_{31}^2 = 2.5 \times 10^{-3} \text{ eV}^2$, $\sin^2 \theta_{23} = 0.4$, $\sin^2 2\theta_{13} = 0.1$, $\Delta m_{21}^2 = 8.0 \times 10^{-5} \text{ eV}^2$, $\sin^2 \theta_{12} = 0.31$, $\delta = 0$. Throughout our analysis, we fix the solar neutrino mixing parameters Δm_{21}^2 and $\sin^2 \theta_{12}$ to these values. One can observe in the figure that background is quite small in size and has similar shape as the signal events. Notice also that the modulation of energy spectrum by neutrino oscillation is rather modest.

B. $\nu_\mu \rightarrow \nu_\mu$ ($\bar{\nu}_\mu \rightarrow \bar{\nu}_\mu$) disappearance mode

The $\nu_\mu \rightarrow \nu_\mu$ ($\bar{\nu}_\mu \rightarrow \bar{\nu}_\mu$) disappearance mode is important to determine $\sin^2 2\theta_{23}$ as well as Δm_{31}^2 accurately. In Fig. 4, we show the expected event number distribution as a function

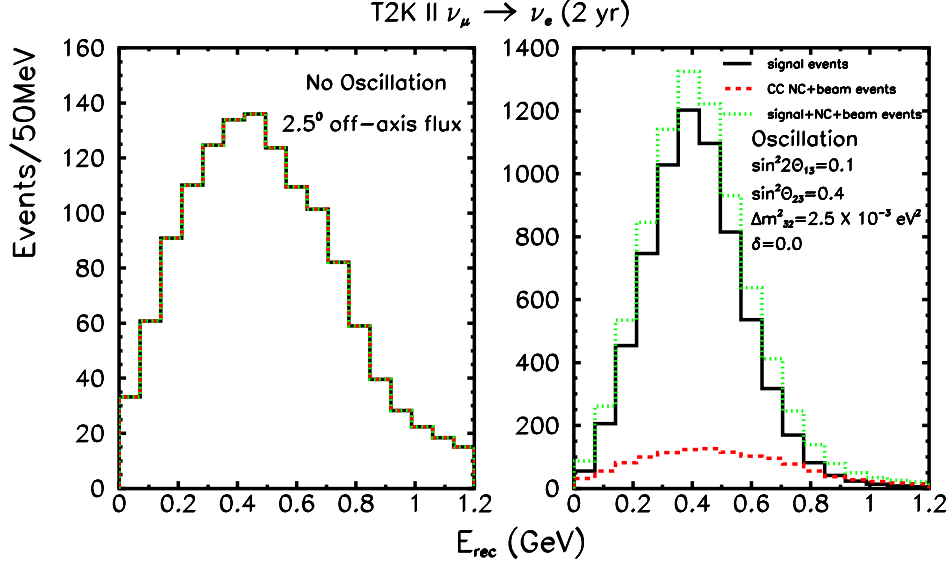


FIG. 3: Examples of event number distributions are plotted as a function of the reconstructed neutrino energy for the appearance mode with and without oscillations. In the latter, the following values of the oscillation parameters are used: $\Delta m_{31}^2 = 2.5 \times 10^{-3} \text{ eV}^2$, $\sin^2 \theta_{23} = 0.4$, $\sin^2 2\theta_{13} = 0.1$, $\Delta m_{21}^2 = 8.0 \times 10^{-5} \text{ eV}^2$, $\sin^2 \theta_{12} = 0.31$, $\delta = 0$.

of the reconstructed neutrino energy in the absence (left panel) and in the presence (right panel) of oscillation with the mixing parameters, $\sin^2 \theta_{23} = 0.4$, $\Delta m_{23}^2 = 2.5 \times 10^{-3} \text{ eV}^2$, $\sin^2 2\theta_{13} = 0.1$, and $\delta = 0$. Unlike the case of the appearance channel, the energy distribution is significantly modified by the oscillation effect.

For the disappearance mode, we consider 36 bins with 50 MeV width from 0.2 GeV to 2.0 GeV in terms of the reconstructed neutrino energy. The χ^2 function is defined as follows,

$$\chi_{\text{dis}}^2 \equiv \min_{\alpha_{\text{sig}}, \alpha_{\text{BG}}} \sum_i \frac{[N_i^{\text{obs}} + N_{i,\text{BG}}^{\text{obs}} - (1 + \alpha_{\text{sig}})N_i^{\text{theo}} - (1 + \alpha_{\text{BG}})N_{i,\text{BG}}^{\text{theo}}]^2}{N_i^{\text{obs}} + N_{i,\text{BG}}^{\text{obs}}} + \left(\frac{\alpha_{\text{sig}}}{\sigma_{\text{sig}}}\right)^2 + \left(\frac{\alpha_{\text{BG}}}{\sigma_{\text{BG}}}\right)^2, \quad (15)$$

where $N_{\text{sig},i}^{\text{obs}}$ and $N_{\text{sig},i}^{\text{theo}}$ are, the number of signal events to be observed and the theoretically expected one, respectively for the i -th bin, and $N_{\text{BG},i}^{\text{obs}}$ and $N_{\text{BG},i}^{\text{theo}}$ are the corresponding background event numbers. We assume the optimistic values for the systematic errors, $\sigma_{\text{sig}} = \sigma_{\text{BG}} = 2\%$ for the T2K phase II.

In Fig.5, we show the expected sensitivity for $\sin^2 2\theta_{23}$ assuming the pure 2 flavor oscillation ($\theta_{13} = 0$) as a function of the true value of Δm_{23}^2 , which compares reasonably well with that of [28]. We have checked that this simple χ^2 can reproduce the expected T2K sensitivity based on more realistic calculations obtained by Monte Carlo simulation given in Ref. [28].

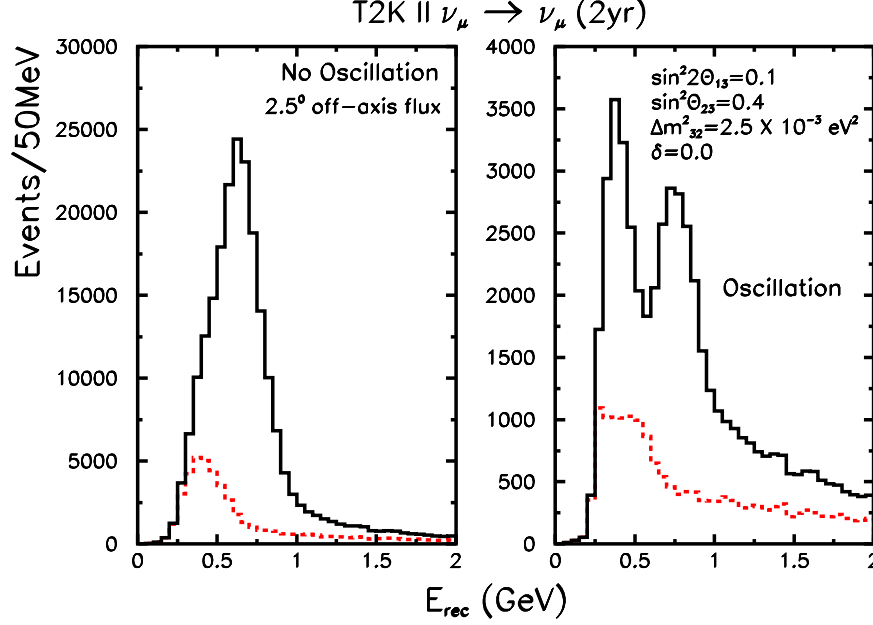


FIG. 4: Examples of event number distributions are plotted as a function of the reconstructed neutrino energy for the disappearance mode without oscillation (left panel) and with oscillation (right panel) with the mixing parameters $\Delta m_{31}^2 = 2.5 \times 10^{-3} \text{ eV}^2$, $\sin^2 \theta_{23} = 0.4$, $\sin^2 2\theta_{13} = 0.1$, $\Delta m_{21}^2 = 8.0 \times 10^{-5} \text{ eV}^2$, $\sin^2 \theta_{12} = 0.31$ and $\delta = 0$. The histogram by the solid lines indicate the sum of the signal and background events whereas the ones by the dashed line indicate only the background events.

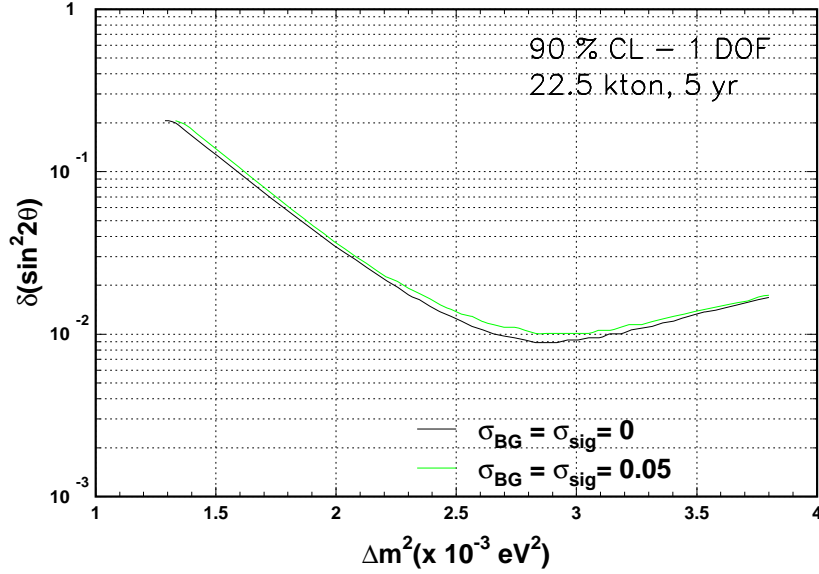


FIG. 5: Expected sensitivity on $\sin^2 2\theta_{23}$ as a function of the true value of Δm_{23}^2 obtained with the χ^2 defined in (15) assuming the pure 2 flavor oscillation.

C. $\bar{\nu}_e \rightarrow \bar{\nu}_e$ disappearance mode

For the reactor experiment, we use the same χ^2 function used in our previous works [35, 36], which is defined as,

$$\chi_{\text{reac}}^2 \equiv \min_{\alpha\text{'s}} \sum_{a=f,n} \left[\sum_{i=1}^{17} \left\{ \frac{(N_{ai}^{\text{theo}} - (1 + \alpha_i + \alpha_a + \alpha)N_{ai}^{\text{obs}})^2}{N_{ai}^{\text{obs}} + \sigma_{\text{db}}^2(N_{ai}^{\text{obs}})^2} + \frac{\alpha_i^2}{\sigma_{\text{Db}}^2} \right\} + \frac{\alpha_a^2}{\sigma_{\text{dB}}^2} \right] + \frac{\alpha^2}{\sigma_{\text{DB}}^2}, \quad (16)$$

where N_{ai}^{theo} represents the theoretical number of events at a near ($a = n$) or a far ($a = f$) detector within the i -th bin whose width is 0.425 MeV. We set the distance to the near and the far detectors to be 300 m and 1500 m, respectively. N_{ai}^{obs} are number of events to be observed. We consider four types of systematic error: σ_{DB} , σ_{Db} , σ_{dB} and σ_{db} . The subscript D (d) represents the fact that the error is correlated (uncorrelated) between detectors. The subscript B (b) represents the fact that the error is correlated (uncorrelated) among bins. The α 's are parameters to be varied freely in order to take into account these systematic errors. In this work, we consider the high precision reactor experiments whose sensitivity can go beyond the ones currently expected by experiments such as Double-Chooz [37] and KASKA [38]. Namely, we assume sensitivities below $\sin^2 2\theta_{13} = 0.01$, the one expected to be achievable by phase-II type experiments such as the Braidwood [39], the Daya Bay [40], and the Angra [41] projects.

Computation of the event number is done in the same way as in Ref. [36]. We ignore the possible contribution from geo-neutrinos. It is demonstrated recently by KamLAND that its flux is consistent with the one expected by geo-chemical earth models [42]. In this case, the effect of geo-neutrinos is negligibly small at the baseline of ~ 1 km, as one can easily guess by extrapolation of the situation in a reactor θ_{12} experiment with baseline of ~ 60 km [36].

To characterize reactor measurement, we use GW·kt·yr, the “total exposure” unit, which is defined as the product of the net values of the reactor thermal power (in GW), detector fiducial volume (in kton) and running time (in year). We consider the reactor measurement for 10 GW·kt·yr. The total number of events at the far detector is 1.63×10^6 . We consider two different sets of systematic errors: a relatively conservative choice and an optimistic one. For the conservative choice, we adopt similar values of the systematic errors used in Ref. [35, 36], $\sigma_{\text{DB}} = \sigma_{\text{Db}} = 2.0$ % and $\sigma_{\text{dB}} = \sigma_{\text{db}} = 0.5$ %, and for the optimistic one, we set $\sigma_{\text{DB}} = \sigma_{\text{Db}} = 1.0$ % and $\sigma_{\text{dB}} = 0.2$ % and $\sigma_{\text{db}} = 0.2$ %. The latter extremely small errors may be difficult to reach, but they are used to estimate the upper limit of resolving power of the θ_{23} degeneracy by the present method. The sensitivity limit of θ_{13} (assuming no depletion) at $\Delta m_{31}^2 = 2.5 \times 10^{-3}$ eV² is $\sin^2 2\theta_{13} = 1.14 \times 10^{-2}$ (2.63×10^{-2}) at 1σ (3σ) CL for the relatively conservative errors, and $\sin^2 2\theta_{13} = 5.39 \times 10^{-3}$ (1.25×10^{-2}) at 1σ (3σ) CL for the optimistic ones.

D. Combined analysis

For the combined analysis, we simply sum all the χ^2 functions defined in Eqs. (14), (15) and (16),

$$\chi^2 = \chi_{\text{app}}^2 + \chi_{\text{dis}}^2 + \chi_{\text{reac}}^2. \quad (17)$$

The allowed region in the $\sin^2 2\theta_{13} - \sin^2 \theta_{23}$ plane is determined by the usual condition, $\Delta\chi^2 \equiv \chi^2 - \chi_{\text{min}}^2 < 2.3, 6.18$ and 11.83 for 1, 2 and 3 σ CL for two degrees of freedom. We

will establish the parameter regions where we can resolve the θ_{23} octant degeneracy for 1 degree of freedom by imposing the condition $|\chi_{\min}^2(\theta_{23}^{\text{true}}) - \chi_{\min}^2(\theta_{23}^{\text{false}})| > 2.71, 4$ and 6.63 for 90, 95 and 99% CL, respectively, where $\theta_{23}^{\text{true}}$ and $\theta_{23}^{\text{false}}$ are, respectively, the true and the false value of θ_{23} .

V. ANALYSIS RESULTS

In this section, we show our results based on our analysis with the combined χ^2 of all channels. To remind the readers, our analysis is based on the T2K II experiment of 2 (6) years running of neutrino (anti-neutrino) modes with 4MW beam power with the Hyper-Kamiokande detector whose fiducial volume is 0.54 Mt [12]. For the reactor experiment, the exposure of 10 GW·kt·yr is assumed.

We assume throughout this section that the mass hierarchy (determined by nature) is normal type ($\Delta m_{31}^2 > 0$) unless otherwise stated. Even if we repeat the same procedure with the true mass hierarchy of inverted type ($\Delta m_{31}^2 < 0$), the region in which the degeneracy is solved is remarkably similar. Therefore, we decided to concentrate on the normal hierarchy case. Of course, we examine the stability of our results by assuming the wrong hierarchy in the analysis.

In Fig. 6, we show the allowed regions in the $\sin^2 2\theta_{13} - \sin^2 \theta_{23}$ plane at 1 σ (light blue curve), 2 σ (black curve), and 3 σ (red curve) CL for 2 degree of freedom, for 8 different sets of input parameters; $(\sin^2 2\theta_{13}, \sin^2 \theta_{23}) = (0.08, 0.4), (0.08, 0.6), (0.08, 0.45), (0.08, 0.55), (0.04, 0.4), (0.04, 0.6)$ and $(0.04, 0.45), (0.04, 0.55)$, which are indicated by the symbol of a star. They are determined by the combined χ^2 analysis using all the channels, $\nu_\mu \rightarrow \nu_e$ ($\bar{\nu}_\mu \rightarrow \bar{\nu}_e$) appearance mode, by $\nu_\mu \rightarrow \nu_\mu$ ($\bar{\nu}_\mu \rightarrow \bar{\nu}_\mu$) disappearance mode and by $\bar{\nu}_e \rightarrow \bar{\nu}_e$ disappearance mode. The relatively conservative values of the systematic errors are taken for the reactor measurement; $\sigma_{\text{DB}} = \sigma_{\text{Db}} = 2.0\%$ and $\sigma_{\text{dB}} = \sigma_{\text{db}} = 0.5\%$. In our χ^2 analysis, for given values of input parameters, we vary not only θ_{23} and θ_{13} but also δ and Δm_{31}^2 , as these parameters should be determined by the fit. Note, however, that the range of Δm_{31}^2 and θ_{23} are restricted to the ones constrained by atmospheric neutrino experiments [1].

For a larger value of $\sin^2 2\theta_{13} = 0.08$, the octant degeneracy is resolved for $\sin^2 2\theta_{23} = 0.96$ (see Fig. 6a1 and b1), whereas for $\sin^2 2\theta_{23} = 0.99$, the degeneracy can be resolved only at 1 σ CL but not at 2 σ CL or higher (see Fig. 6c1 and d1). For a smaller value of $\sin^2 2\theta_{13} = 0.04$, for $\sin^2 2\theta_{23} = 0.96$, the octant degeneracy is resolved only at 1 σ CL (see Fig. 6a2 and b2) and for $\sin^2 2\theta_{23} = 0.99$, the degeneracy can not be resolved even at 1 σ CL (see Fig. 6c2 and d2).

In Fig. 7, we show the same quantities but for the small systematic errors for reactor experiments, $\sigma_{\text{DB}} = \sigma_{\text{Db}} = 1\%$, $\sigma_{\text{dB}} = \sigma_{\text{db}} = 0.2\%$, the very optimistic ones. In this case, the octant degeneracy is completely resolved for a large θ_{13} , $\sin^2 2\theta_{13} = 0.08$ both for $\sin^2 2\theta_{23} = 0.96$ and 0.99 (see Fig. 7a1, b1, c1, and d1). For a small value of θ_{13} , $\sin^2 2\theta_{13} = 0.04$, however, we have a mixed result; For $\sin^2 2\theta_{23} = 0.96$, the θ_{23} degeneracy is resolved both for $\sin^2 2\theta_{23} = 0.96$ and 0.99 apart from a tiny 3σ CL region in Fig. 7a2. For $\sin^2 2\theta_{23} = 0.99$, the degeneracy is not lifted, except in Fig. 7d2 where the clone solution disappears at 1 σ CL.

In Fig. 8 and Fig. 9, we show the region bounded by the solid and the dashed curves in which we can resolve the θ_{23} octant degeneracy in the $\sin^2 \theta_{13}$ - $\sin^2 \theta_{23}$ plane at 90% (thin green curves) and 99% (thick red curves) CL for 1 degree of freedom for the conservative and the optimistic values of the reactor systematic errors, respectively. Namely, the region

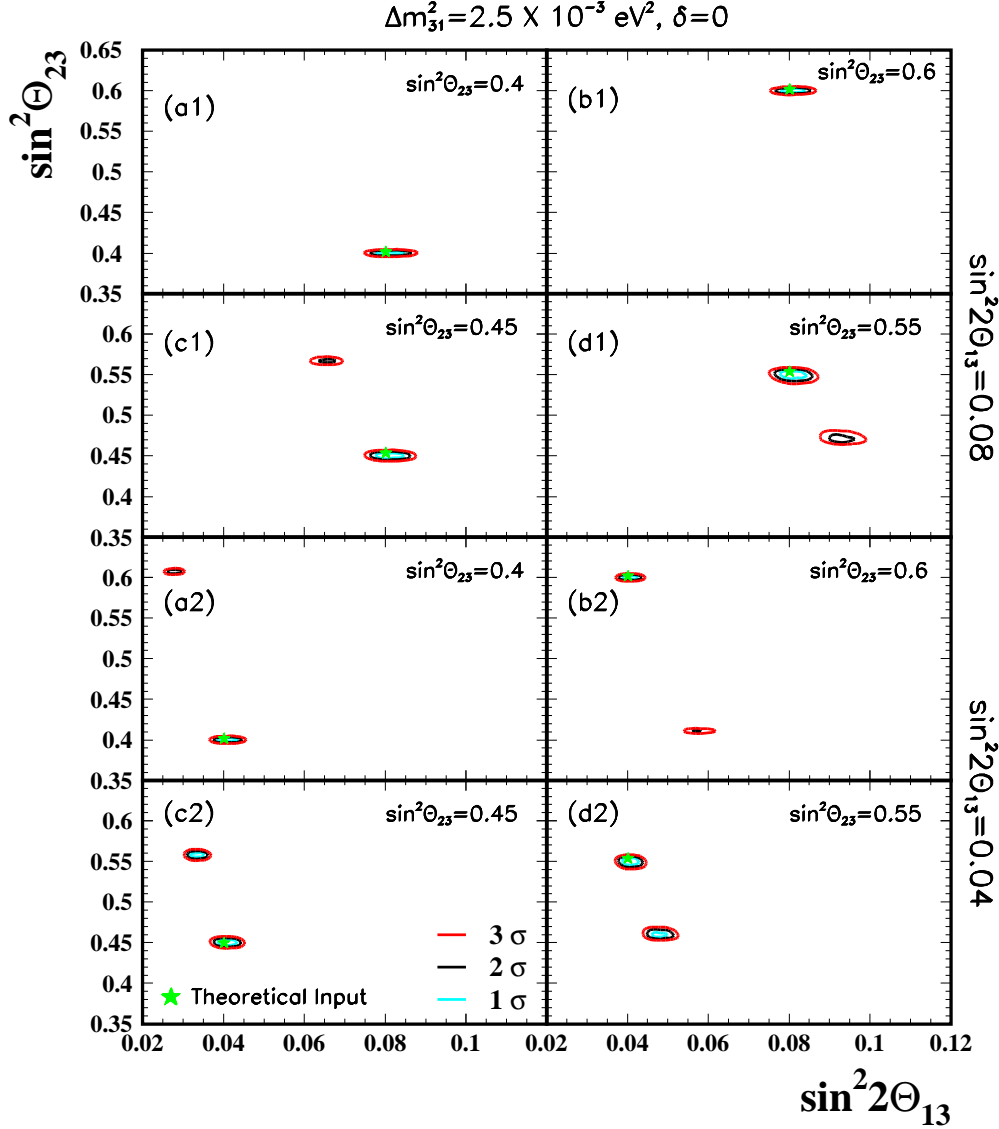


FIG. 6: Some examples of the allowed regions in the $\sin^2 \theta_{13} - \sin^2 \theta_{23}$ plane determined by the combined analysis for various different input parameters. For all plots, the input values of $\Delta m_{31}^2 = 2.5 \times 10^{-3} \text{eV}^2$ and the CP phase $\delta = 0$. The input value of θ_{13} for the upper (lower) four panels is $\sin^2 \theta_{23} = 0.08$ (0.04). The input values of θ_{23} are (a) $\sin^2 \theta_{23} = 0.4$, (b) $\sin^2 \theta_{23} = 0.6$, (c) $\sin^2 \theta_{23} = 0.45$ and (d) $\sin^2 \theta_{23} = 0.55$. The conservative values of the systematic errors are taken for reactor measurement; $\sigma_{\text{DB}} = \sigma_{\text{Db}} = 2.0 \%$ and $\sigma_{\text{dB}} = \sigma_{\text{db}} = 0.5 \%$.

inside the bands correspond to the parameters which satisfies $|\chi_{\min}^2(\theta_{23}^{\text{true}}) - \chi_{\min}^2(\theta_{23}^{\text{false}})| > 2.71$ and 6.63 where $\theta_{23}^{\text{true}}$ and $\theta_{23}^{\text{false}}$ are the true and the false values of θ_{23} , respectively. The solid (dashed) curves in Fig. 8 and Fig. 9 are for cases that we fit the data set generated with $\Delta m_{31}^2 > 0$ under the hypothesis of right hierarchy, $\Delta m_{31}^2 > 0$ (wrong hierarchy, $\Delta m_{31}^2 < 0$). If we are ignorant about the mass hierarchy the case of worse sensitivity (wrong hierarchy) must be considered as the sensitivity region. The fact that the solid and the dashed curves come close to each others proves that the resolution of the θ_{23} octant degeneracy can be carried out independent of the lack of knowledge on the neutrino mass hierarchy, the decoupling of the two degeneracies as argued in Sec. III E.

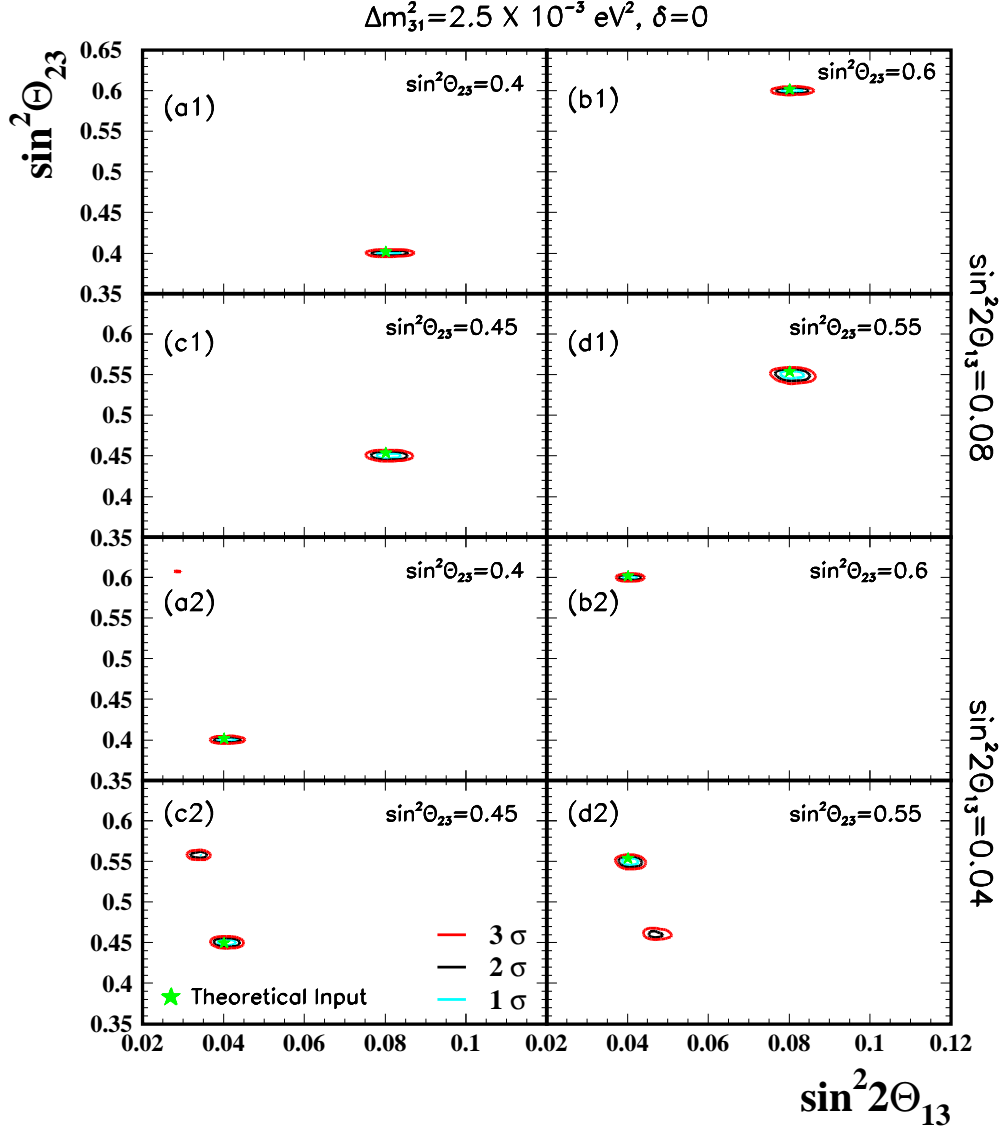


FIG. 7: Same as Fig. 6 but for smaller systematic errors for the reactor experiment, $\sigma_{\text{DB}} = \sigma_{\text{Db}} = 1$ %, $\sigma_{\text{db}} = 0.2$ % and $\sigma_{\text{dB}} = 0.2$ %.

The figures indicate that our method of combining reactor measurement of θ_{13} with the accelerator disappearance and appearance experiments allows to resolve the θ_{23} octant degeneracy to a reasonable level. This is highly nontrivial because it is quite a robust degeneracy which is hard to lift by using only relatively short-baseline (~ 1000 km) accelerator measurement, as we saw in Sec. III. We can observe by comparison between Fig. 8 and Fig. 9 that improvement of the systematic errors in reactor measurement is the key to the better resolving power of the octant degeneracy. It should also be mentioned that the results in Fig. 9 are obtained with the extremely small systematic errors. Hence, the results may be interpreted as the limit achievable by the present method.

So far we have assumed that the input mass hierarchy is normal while examining the true and the false mass hierarchies in analyzing data. In order to verify that resolving power of θ_{23} degeneracy is not affected by the unknown sign of Δm_{31}^2 , we tried the converse. Namely, we tried to fit the data set generated with the inverted hierarchy $\Delta m_{31}^2 < 0$ under the hypothesis of the right and the wrong hierarchies. We do not show the results because they are very

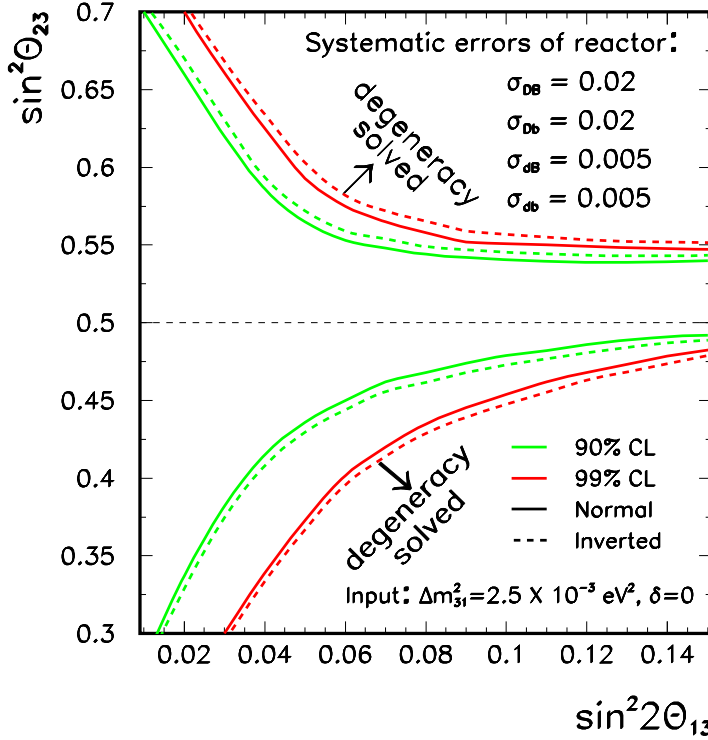


FIG. 8: The region in $\sin^2 2\theta_{13} - \sin^2 \theta_{23}$ space where the θ_{23} octant degeneracy can be resolved at 90% (thin green) and 99% (thick red) CL. The solid (dashed) curve is for the case of taking the normal (inverted) hierarchy to perform the fit, assuming the normal hierarchy as input. Conservative systematic errors, as indicated in the figure, are considered here.

similar to those for the input normal mass hierarchy. Of course, this is expected because the experimental setting we consider in this work is not sensitive to the sign of Δm_{31}^2 , which in turn implies that our results must be insensitive to the mass hierarchy confusion. This point was discussed in depth in Sec. III.

We note that globally our results in Fig. 8 and Fig. 9 are similar to what we can find in Fig. 7 of Ref. [10], which was obtained by a much more simplified analysis. However, there are some notable differences. In Fig. 7 of Ref. [10], it is always true that the θ_{23} degeneracy is easier to lift in the second octant, $\theta_{23} > \pi/4$. But, we observe that it is true only for relatively small θ_{13} , $\sin^2 2\theta_{13} \lesssim 0.06$. For relatively large θ_{13} , $\sin^2 2\theta_{13} \gtrsim 0.06$, the octant degeneracy is easier to be resolved for the first octant case $\theta_{23} < \pi/4$ than for the second octant.

It appears that at large θ_{13} , the two effects which were not taken into account in the treatment in [10] come into play, as indicated in Fig. 1; The width of the appearance strip, which comes from δ -dependent terms in the oscillation probability (see Eq. (8) in Sec. IIIB), is narrower at smaller $\theta_{13}^{\text{fake}}$, which is the case of true θ_{23} in the first octant, making rejection of the fake solution easier. Also, the two disappearance “lines” come closer in the case of true θ_{23} in the second octant, which produces the similar effect. As a result of the two effects which simultaneously act toward the same direction, the degeneracy turns out to be easier to resolve for the case of true θ_{23} in the first octant. We, however, want to note that the feature of first-second octants asymmetry, in particular in Fig. 8, depends upon the systematic errors and its full understanding may require much more subtle discussions.

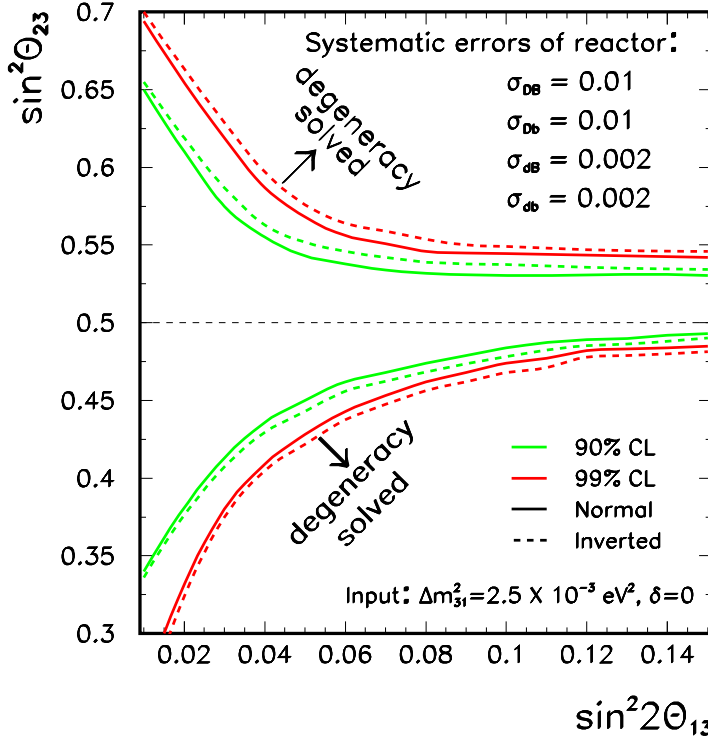


FIG. 9: The same as in Fig. 8 but with optimistic systematic errors.

VI. CONCLUDING REMARKS

In this paper, we have explored the possibility of resolving the θ_{23} octant degeneracy by combining reactor measurement of θ_{13} with the possible highest accuracy accelerator disappearance and appearance measurement, as proposed in [10]. It utilizes the nature of the reactor experiment as a pure measurement of θ_{13} to resolve the degeneracy. It is nice to see that the reactor measurement can contribute to explore the two small quantities in lepton flavor mixing, θ_{13} and a deviation of θ_{23} from the maximal value. The results of our quantitative analysis indicates reasonably high performance of the method. As shown in the summary figures of the resolving capabilities, Fig. 8 and Fig. 9, the degeneracy is resolved in region of relatively large θ_{13} and a sizable deviation of θ_{23} from the maximal.

Prior to the quantitative analysis based on our method, we have discussed the robustness of the θ_{23} octant degeneracy and illuminated the difficulty in resolving it only by accelerator experiments. In particular, we have demonstrated by showing a sample figure, Fig. 2, that neither the spectral information nor the matter effect enables us to resolve the degeneracy. This feature was also understood on the basis of analytic treatment using the approximate formulas for appearance and disappearance probabilities valid to first order in matter effect. Considering the robustness of the degeneracy, the opportunity of resolution offered by our reactor-accelerator method is highly nontrivial.

Finally, several remarks are in order:

- (1) As indicated in Fig. 1, the sensitivity of our method for resolving the θ_{23} degeneracy is limited mainly by the accuracy of θ_{13} determination by reactor experiments. The region without resolving power which remains in Fig. 9 must be taken as the intrinsic limitation

of our method for resolving the θ_{23} degeneracy in its current form, because we have already assumed a rather optimistic values of systematic errors in the reactor measurement, in addition to the extreme accuracies of accelerator experiments.

(2) In this paper, we have considered the setting of T2K experiment originally described in [12]. It would be interesting to examine how the sensitivity of resolution of θ_{23} degeneracy changes if we adopt the Kamioka-Korea identical two-detector setting by which the degeneracy related to the neutrino mass hierarchy and the intrinsic one can be resolved [29].

(3) Our method for resolving θ_{23} degeneracy is by no means unique. The other possibilities include: accelerator measurement with silver channel ($\nu_e \rightarrow \nu_\tau$) [43] which has a different θ_{23} dependence, and detection of the solar oscillation term by either atmospheric neutrino observation, [44, 45, 46] or very long baseline accelerator experiments [47]. Combination of the accelerator and the atmospheric neutrino experiments can also be pursuit [48]. The ultimate possibility would, of course, be the “everything at once” approach [49] which combines measurement by superbeam and neutrino factories with golden and silver channels.

APPENDIX A: CALCULATION OF NUMBER OF EVENTS

In this appendix, we provide some detailed informations about how the number of events are computed. For clarity of notation we denote the neutrino energy (E in the text) as E_ν in this appendix.

(i) **Appearance channel** $\nu_\mu \rightarrow \nu_e$ (or $\bar{\nu}_\mu \rightarrow \bar{\nu}_e$)

As we mentioned in sec. IV, since the information on the energy spectrum of the appearance channel is not important in resolving θ_{23} degeneracy, for this channel, we do not try to make binning but use the expected total number of events, which is computed as,

$$N_{\text{sig}} = n_N T \int_{E_\nu^{\text{min}}}^{E_\nu^{\text{max}}} dE_\nu \phi_{\nu_\mu}(E_\nu) P(\nu_\mu \rightarrow \nu_e; E_\nu) \sigma_{\text{tot}}^{\nu_e}(E_\nu) \epsilon_{\nu_e}(E_\nu), \quad (\text{A1})$$

where E_ν is the (true) neutrino energy, n_N is the number of target nucleons in the detector, T is the running (exposure) time, $\phi_{\nu_\mu}(E_\nu)$ is the flux spectrum of the 2.5 degree off axis ν_μ beam $\sigma_{\text{tot}}^{\nu_e}(E_\nu)$ is the total cross section and $\epsilon_{\nu_e}(E_\nu)$ is the detection efficiency, which is given as a function of the neutrino energy. The detection efficiency we used takes into account all the cut imposed to reduce background, which enables us to obtain the signal distribution in the range between 0.35 and 0.85 GeV in terms of reconstructed neutrino energy [27].

We consider two kinds of background events,

$$N_{\text{total}}^{\text{BG}} = N_{\text{total}}^{\text{BG(NC)}} + N_{\text{total}}^{\text{BG(beam)}}, \quad (\text{A2})$$

where $N_{\text{total}}^{\text{BG(NC)}}$ comes from neutral current interactions and $N_{\text{total}}^{\text{BG(beam)}}$ implies the event induced by the ν_e neutrino existed in the original beam. As for the signal, we used the efficiency functions which correspond to the cuts found in Ref. [27] in order to compute the background.

(ii) **Disappearance channel** $\nu_\mu \rightarrow \nu_\mu$ (or $\bar{\nu}_\mu \rightarrow \bar{\nu}_\mu$)

For the disappearance mode, it is essential to make binning in order to take into account

the information on the energy spectrum. The expected number of signal events for the i -th bin is computed as follows

$$N_{\text{sig},i} = n_N T \int_{E_{\text{rec}}^{i;\text{min}}}^{E_{\text{rec}}^{i;\text{max}}} dE_{\text{rec}} \int_{E_{\nu}^{\text{min}}}^{E_{\nu}^{\text{max}}} dE_{\nu} \phi_{\nu_{\mu}}(E_{\nu}) P(\nu_{\mu} \rightarrow \nu_{\mu}; E_{\nu}) \sigma_{\text{CCQE}}^{\nu_{\mu}}(E_{\nu}) \epsilon_{\nu_{\mu}}^{\text{rec}}(E_{\text{rec}}) R(E_{\nu}, E_{\text{rec}}), \quad (\text{A3})$$

where E_{rec} implies reconstructed neutrino energy, $\sigma_{\text{CCQE}}^{\nu_{\mu}}(E_{\text{rec}})$ implies charged current quasi elastic (CCQE) reaction cross section, $\epsilon_{\nu_{\mu}}^{\text{rec}}(E_{\text{rec}})$ is the detection efficiency as a function of the reconstructed neutrino energy, which corresponds to the one used in Ref. [28], $R(E_{\nu}, E_{\text{rec}})$ is the Gaussian-like resolution function,

$$R(E_{\nu}, E_{\text{rec}}) = \frac{1}{\sqrt{2\pi}\sigma_E} \exp \left[-\frac{1}{2} \left(\frac{E_{\nu} - E_{\text{rec}}}{\sigma_E} \right)^2 \right], \quad (\text{A4})$$

where we set $\sigma_E = 80$ MeV.

For this mode, we consider two kinds of background,

$$N_i^{\text{BG}} = N_i^{\text{BG(NC)}} + N_i^{\text{BG(CC-NQE)}}, \quad (\text{A5})$$

where $N_i^{\text{BG(NC)}}$ is the events coming from neutral current reaction and $N_i^{\text{BG(CC-NQE)}}$ is the one coming from the charged current non-quasi elastic (CC-NQE) reactions. We note that $N_i^{\text{BG(NC)}}$ do not depend on oscillation parameters, whereas $N_i^{\text{BG(CC-NQE)}}$ depend on oscillation parameters in a non-trivial way. For the background coming from CC-NQE reactions, $E_{\text{rec}} = E_{\text{true}}$ is not a good approximation because events induced by higher energy neutrinos mimic the signal induced by lower energy ones. However, we observe that it is a good approximation to take that $E_{\text{rec}} - E_{\text{true}} = 300$ MeV or $N_i^{\text{BG(CC-NQE)}}(E_{\text{rec}}) \simeq N_i^{\text{BG(CC-NQE)}}(300 \text{ MeV} + E_{\text{true}})$. This allows us to compute $N_i^{\text{BG(CC-NQE)}}(E_{\text{rec}})$ in the presence of oscillation provided that we know the distribution $N_i^{\text{BG(CC-NQE)}}$ as a function of reconstructed neutrino energy in the absence of oscillation for the 2.5 degree beam.

(iii) Disappearance channel $\bar{\nu}_e \rightarrow \bar{\nu}_e$

We compute the expected number of $\bar{\nu}_e$ events in the i -th energy bin, $N_i^{\text{theo}} = N_i^{\text{reac}}$, where N_i^{reac}

$$N_i^{\text{reac}}(\sin^2 \theta_{12}, \Delta m_{21}^2) = N_p T \times \int dE_{\nu} \epsilon \phi(E_{\nu}) P(\bar{\nu}_e \rightarrow \bar{\nu}_e; L, E_{\nu}) \sigma(E_{\nu}) \int_i dE \epsilon_{\text{det}} R(E, E'), \quad (\text{A6})$$

where N_p is the number of target protons in the detector fiducial volume, T is the exposure time, and $\phi(E_{\nu})$ is the neutrino flux spectrum from the nuclear power plant (NPP) expected at its maximal thermal power operation. ϵ denotes the averaged operation efficiency of the NPP for a given exposure period and it is taken to be 100% here under the understanding that the unit we use $\text{GW}_{\text{th}} \cdot \text{kt} \cdot \text{yr}$ refers the actual thermal power generated, not the maximal value. $P(\bar{\nu}_e \rightarrow \bar{\nu}_e, L, E_{\nu})$ is the familiar antineutrino survival probability in vacuum, which is given by Eq.(5) and it explicitly depends on Δm_{21}^2 and $\sin^2 \theta_{12}$. $\sigma(E_{\nu})$ is the $\bar{\nu}_e$ absorption cross-section on proton, $\epsilon_{\text{det}} = 0.898$ is the detector efficiency and $R(E, E')$ is the energy resolution function, which is assumed to have a Gaussian form with E ($= E_{\text{prompt}}$) the observed prompt energy (total e^+ energy) and $E' = E_{\nu} - 0.8$ MeV the true one.

ACKNOWLEDGMENTS

Two of us (H.M. and H.N.) thank Takaaki Kajita with whom our understanding on parameter degeneracies has been deepened through the collaboration for [29]. This work was supported in part by the Grant-in-Aid for Scientific Research, No. 16340078, Japan Society for the Promotion of Science (JSPS), Fundação de Amparo à Pesquisa do Estado de São Paulo (FAPESP), Fundação de Amparo à Pesquisa do Estado de Rio de Janeiro (FAPERJ) and Conselho Nacional Nacional de Ciência e Tecnologia (CNPq). H.S. thanks JSPS for support. R.Z.F. is grateful to the Abdus Salam International Center for Theoretical Physics where part of this work was done.

-
- [1] Y. Fukuda *et al.* [Kamiokande Collaboration], Phys. Lett. B **335**, 237 (1994); Y. Fukuda *et al.* [Super-Kamiokande Collaboration], Phys. Rev. Lett. **81**, 1562 (1998) [arXiv:hep-ex/9807003]; Y. Ashie *et al.* [Super-Kamiokande Collaboration], Phys. Rev. Lett. **93** (2004) 101801 [arXiv:hep-ex/0404034]; Y. Ashie *et al.* [Super-Kamiokande Collaboration], Phys. Rev. D **71**, 112005 (2005) [arXiv:hep-ex/0501064].
 - [2] B. T. Cleveland *et al.*, Astrophys. J. **496**, 505 (1998); J. N. Abdurashitov *et al.* [SAGE Collaboration], Phys. Rev. C **60**, 055801 (1999) [arXiv:astro-ph/9907113]; W. Hampel *et al.* [GALLEX Collaboration], Phys. Lett. B **447**, 127 (1999); S. Fukuda *et al.* [Super-Kamiokande Collaboration], Phys. Lett. B **539**, 179 (2002) [arXiv:hep-ex/0205075]; M. B. Smy *et al.* [Super-Kamiokande Collaboration], Phys. Rev. D **69**, 011104 (2004) [arXiv:hep-ex/0309011]; Q. R. Ahmad *et al.* [SNO Collaboration], Phys. Rev. Lett. **87**, 071301 (2001) [arXiv:nucl-ex/0106015]; *ibid.* **89**, 011301 (2002) [arXiv:nucl-ex/0204008]; B. Aharmim *et al.* [SNO Collaboration], Phys. Rev. C **72**, 055502 (2005) [arXiv:nucl-ex/0502021].
 - [3] K. Eguchi *et al.* [KamLAND Collaboration], Phys. Rev. Lett. **90**, 021802 (2003) [arXiv:hep-ex/0212021]; T. Araki *et al.* [KamLAND Collaboration], Phys. Rev. Lett. **94**, 081801 (2005) [arXiv:hep-ex/0406035].
 - [4] M. Apollonio *et al.* [CHOOZ Collaboration], Phys. Lett. B **420**, 397 (1998) [arXiv:hep-ex/9711002]; *ibid.* B **466**, 415 (1999) [arXiv:hep-ex/9907037]. See also, The Palo Verde Collaboration, F. Boehm *et al.*, Phys. Rev. D **64** (2001) 112001 [arXiv:hep-ex/0107009].
 - [5] M. H. Ahn *et al.* [K2K Collaboration], Phys. Rev. Lett. **93**, 051801 (2004) [arXiv:hep-ex/0402017].
 - [6] Z. Maki, M. Nakagawa and S. Sakata, Prog. Theor. Phys. **28**, 870 (1962). See also, B. Pontecorvo, Zh. Eksp. Teor. Fiz. **53**, 1717 (1967) [Sov. Phys. JETP **26**, 984 (1968)].
 - [7] E. Ma and G. Rajasekaran, Phys. Rev. D **64**, 113012 (2001) [arXiv:hep-ph/0106291]; E. Ma, Mod. Phys. Lett. A **17**, 2361 (2003) [hep-ph/0211393]; K. S. Babu, E. Ma, and J. W. F. Valle, Phys. Lett. B **552**, 207 (2003) [hep-ph/0206292]; W. Grimus and L. Lavoura, JHEP **0107**, 045 (2001) [arXiv:hep-ph/0105212]; Acta. Phys. Polon. **B34**, 5393 (2003) [arXiv:hep-ph/0310050]; J. Kubo, A. Mondragon, M. Mondragon and E. Rodriguez-Jauregui, Prog. Theor. Phys. **109**, 795 (2003) [arXiv:hep-ph/0302196]; J. Kubo, Phys. Lett. B **578**, 156 (2004) [arXiv:hep-ph/0309167]; K. S. Babu and J. Kubo, Phys. Rev. D **71**, 056006 (2005) [arXiv:hep-ph/0411226]; W. Grimus, A. S. Joshipura, S. Kaneko, L. Lavoura and M. Tanimoto, JHEP **0407**, 078 (2004) [arXiv:hep-ph/0407112]. W. Grimus, A. S. Joshipura, S. Kaneko, L. Lavoura, H. Sawanaka and M. Tanimoto, Nucl. Phys. B **713**, 151 (2005)

- [arXiv:hep-ph/0408123].
- [8] T. Fukuyama and H. Nishiura, arXiv:hep-ph/9702253; R. N. Mohapatra and S. Nussinov, Phys. Rev. D **60**, 013002 (1999) [arXiv:hep-ph/9809415]; E. Ma and M. Raidal, Phys. Rev. Lett. **87**, 011802 (2001) [Erratum-ibid. **87**, 159901 (2001)] [arXiv:hep-ph/0102255]; C. S. Lam, Phys. Lett. B **507**, 214 (2001) [arXiv:hep-ph/0104116]; P. F. Harrison and W. G. Scott, Phys. Lett. B **547**, 219 (2002) [arXiv:hep-ph/0210197]; Y. Koide, Phys. Rev. D **69**, 093001 (2004) [arXiv:hep-ph/0312207]; T. Kitabayashi and M. Yasue, Phys. Rev. D **67**, 015006 (2003) [arXiv:hep-ph/0209294]. Phys. Lett. B **621**, 133 (2005) [arXiv:hep-ph/0504212]. R. N. Mohapatra, JHEP **0410**, 027 (2004) [arXiv:hep-ph/0408187]; R. N. Mohapatra and W. Rodejohann, Phys. Rev. D **72**, 053001 (2005) [arXiv:hep-ph/0507312]; S. Choubey and W. Rodejohann, Eur. Phys. J. C **40**, 259 (2005) [arXiv:hep-ph/0411190]; K. Matsuda and H. Nishiura, Phys. Rev. D **72**, 033011 (2005) [arXiv:hep-ph/0506192]; arXiv:hep-ph/0511338.
 - [9] M. Raidal, Phys. Rev. Lett. **93**, 161801 (2004) [arXiv:hep-ph/0404046]; H. Minakata and A. Y. Smirnov, Phys. Rev. D **70**, 073009 (2004) [arXiv:hep-ph/0405088].
For further references, see e.g., H. Minakata, arXiv:hep-ph/0505262.
 - [10] H. Minakata, H. Sugiyama, O. Yasuda, K. Inoue and F. Suekane, Phys. Rev. D **68**, 033017 (2003) [Erratum-ibid. D **70**, 059901 (2004)] [arXiv:hep-ph/0211111].
 - [11] G. Fogli and E. Lisi, Phys. Rev. D **54**, 3667 (1996); [arXiv:hep-ph/9604415].
 - [12] Y. Itow *et al.*, arXiv:hep-ex/0106019.
For an updated version, see: <http://neutrino.kek.jp/jhfnu/loi/loi.v2.030528.pdf>
 - [13] K. Nakamura, Talk at Next Generation of Nucleon Decay and Neutrino Detectors (NNN05), Aussois, Savoie, France, April 7-9, 2005. <http://nnn05.in2p3.fr/>
 - [14] K. Anderson *et al.*, White Paper Report on Using Nuclear Reactors to Search for a Value of θ_{13} , arXiv:hep-ex/0402041.
 - [15] K. B. McConnell and M. H. Shaevitz, arXiv:hep-ex/0409028.
 - [16] J. Burguet-Castell, M. B. Gavela, J. J. Gomez-Cadenas, P. Hernandez and O. Mena, Nucl. Phys. B **608**, 301 (2001) [arXiv:hep-ph/0103258].
 - [17] H. Minakata and H. Nunokawa, JHEP **0110**, 001 (2001) [arXiv:hep-ph/0108085]; Nucl. Phys. Proc. Suppl. **110**, 404 (2002) [arXiv:hep-ph/0111131].
 - [18] V. Barger, D. Marfatia and K. Whisnant, Phys. Rev. D **65**, 073023 (2002) [arXiv:hep-ph/0112119];
 - [19] H. Minakata, H. Nunokawa and S. Parke, Phys. Rev. D **66**, 093012 (2002) [arXiv:hep-ph/0208163].
 - [20] T. Kajita, Talk at An International Workshop on a Far Detector in Korea for the J-PARC Neutrino Beam, Seoul, Korea, November 18 and 19, 2005;
<http://newton.kias.re.kr/~hepph/J2K/>
 - [21] M. Maltoni, T. Schwetz, M. A. Tortola and J. W. F. Valle, New J. Phys. **6**, 122 (2004) [arXiv:hep-ph/0405172];
G. L. Fogli, E. Lisi, A. Marrone and A. Palazzo, arXiv:hep-ph/0506083.
 - [22] M. H. Ahn *et al.* [K2K Collaboration], Phys. Rev. Lett. **90**, 041801 (2003) [arXiv:hep-ex/0212007]; E. Aliu *et al.* [K2K Collaboration], Phys. Rev. Lett. **94**, 081802 (2005) [arXiv:hep-ex/0411038].
 - [23] H. Minakata, M. Sonoyama and H. Sugiyama, Phys. Rev. D **70**, 113012 (2004) [arXiv:hep-ph/0406073].
 - [24] S. Antusch, P. Huber, J. Kersten, T. Schwetz and W. Winter, Phys. Rev. D **70**, 097302 (2004) [arXiv:hep-ph/0404268]; P. Huber, M. Lindner, M. Rolinec, T. Schwetz and W. Winter, Phys.

- Rev. D **70**, 073014 (2004) [arXiv:hep-ph/0403068].
- [25] H. Minakata, Phys. Rev. D **52**, 6630 (1995) [arXiv:hep-ph/9503417]; Phys. Lett. B **356**, 61 (1995) [arXiv:hep-ph/9504222]; S. M. Bilenky, A. Bottino, C. Giunti, and C. W. Kim, Phys. Lett. B **356**, 273 (1995) [arXiv:hep-ph/9504405]; K. S. Babu, J. C. Pati, and F. Wilczek, Phys. Lett. B **359**, 351 (1995) [arXiv:hep-ph/9505334]; G. L. Fogli, E. Lisi, and G. Scioscia, Phys. Rev. D **52**, 5334 (1995) [arXiv:hep-ph/9506350].
 - [26] S. Eidelman *et al.* [Particle Data Group Collaboration], Phys. Lett. B **592**, 1 (2004).
 - [27] T. Kobayashi, J. Phys. G **29**, 1493 (2003); S. Mine, talk presented at the Neutrino Session of NP04 workshop, Aug. 2004, KEK, Tsukuba, Japan (<http://jnusrv01.kek.jp/jhfnu/NP04nu/>); T. Kobayashi, talk presented at the 8th Neutrino Workshop (in Japanese), Nov. 2001, ICRR, Kashiwa, Japan.
 - [28] K. Hiraide, Master Thesis, Kyoto University, February 2005 (in Japanese), <http://jnusrv01.kek.jp/jhfnu/thesis/>
 - [29] M. Ishitsuka, T. Kajita, H. Minakata and H. Nunokawa, Phys. Rev. D **72**, 033003 (2005) [arXiv:hep-ph/0504026].
 - [30] J. Arafune, M. Koike and J. Sato, Phys. Rev. D **56** (1997) 3093 [*Erratum-ibid.* D **60** (1997) 119905], [arXiv:hep-ph/9703351].
 - [31] L. Wolfenstein, Phys. Rev. D **17**, 2369 (1978). S. P. Mikheev and A. Yu. Smirnov, Yad. Fiz. **42**, 1441 (1985) [Sov. J. Nucl. Phys. **42**, 913 (1985)]; Nuovo Cim. C **9**, 17 (1986).
 - [32] D. Ayres *et al.* [Nova Collaboration], arXiv:hep-ex/0503053.
 - [33] S. Choubey and P. Roy, Phys. Rev. Lett. **93**, 021803 (2004) [arXiv:hep-ph/0310316].
 - [34] T. Kajita, H. Minakata and H. Nunokawa, Phys. Lett. B **528**, 245 (2002) [arXiv:hep-ph/0112345].
 - [35] H. Minakata and H. Sugiyama, Phys. Lett. B **580**, 216 (2004) [arXiv:hep-ph/0309323].
 - [36] H. Minakata, H. Nunokawa, W. J. C. Teves and R. Zukanovich Funchal, Phys. Rev. D **71**, 013005 (2005) [arXiv:hep-ph/0407326]; Nucl. Phys. Proc. Suppl. **145**, 45 (2005) [arXiv:hep-ph/0501250].
 - [37] F. Ardellier *et al.* [Double-Chooz Collaboration], arXiv:hep-ex/0405032.
 - [38] F. Suekane [KASKA Collaboration], arXiv:hep-ex/0407016.
 - [39] T. Bolton [Braidwood Collaboration], Nucl. Phys. Proc. Suppl. **149**, 166 (2005).
 - [40] J. Cao [Daya Bay Collaboration], arXiv:hep-ex/0509041.
 - [41] J. C. Anjos *et al.*, [Angra Collaboration], arXiv:hep-ex/0511059.
 - [42] T. Araki *et al.* [KamLAND Collaboration], Nature **436**, 499 (2005).
 - [43] A. Donini, D. Meloni and P. Migliozzi, Nucl. Phys. B **646**, 321 (2002) [arXiv:hep-ph/0206034].
 - [44] T. Kajita, Talk at Next Generation of Nucleon Decay and Neutrino Detectors (NNN05), Aussois, Savoie, France, April 7-9, 2005. <http://nnn05.in2p3.fr/>
 - [45] O. L. G. Peres and A. Y. Smirnov, Phys. Lett. B **456**, 204 (1999) [arXiv:hep-ph/9902312]; Nucl. Phys. B **680**, 479 (2004) [arXiv:hep-ph/0309312]; M. C. Gonzalez-Garcia, M. Maltoni and A. Y. Smirnov, Phys. Rev. D **70**, 093005 (2004) [arXiv:hep-ph/0408170].
 - [46] S. Choubey and P. Roy, Phys. Rev. D **73**, 013006 (2006) [arXiv:hep-ph/0509197].
 - [47] D. Beavis *et al.*, arXiv:hep-ex/0205040; M. V. Diwan *et al.*, Phys. Rev. D **68**, 012002 (2003) [arXiv:hep-ph/0303081].
 - [48] P. Huber, M. Maltoni and T. Schwetz, Phys. Rev. D **71**, 053006 (2005) [arXiv:hep-ph/0501037].
 - [49] A. Donini, AIP Conf. Proc. **721**, 219 (2004) [arXiv:hep-ph/0310014].