

Fermion Mass Hierarchy and Electric Dipole Moments

K.S. Babu¹ and Ts. Enkhbat²

*Department of Physics, Oklahoma State University
Stillwater, OK 74078, USA*

Abstract

We show that in supersymmetric models with a gauged flavor symmetry explaining the hierarchy of fermion masses and mixings, the electron, muon and the neutron acquire sizable electric dipole moments (EDM) through loop diagrams involving the flavor gaugino/gauge boson near the Planck scale. These EDMs are proportional to the phases in the fermion Yukawa couplings and are typically much larger than the neutrino seesaw induced EDM for the leptons. In a popular class of models based on anomalous $U(1)$ flavor symmetry of string origin, we find $d_e \sim (10^{-26} - 10^{-27}) e$ cm, $d_\mu \sim (10^{-23} - 10^{-24}) e$ cm and $d_n \sim 10^{-27} e$ cm, which are within reach of next generation experiments.

¹E-mail address: babu@okstate.edu

²E-mail address: enkhbat@okstate.edu

1 Introduction

The observed hierarchy in the masses and mixings of quarks and leptons is one of the most puzzling features of Nature. A plausible explanation is provided by flavor-dependent gauge symmetries. In a popular class of such models one extends the Standard Model (SM) to include a family-dependent $U(1)$ factor. Upon spontaneous breaking of the $U(1)$ symmetry effective Yukawa couplings of the form $y_{ij}\epsilon^{n_{ij}}\bar{f}_i f_j H$ are induced, where $\epsilon \sim 0.2$ is a small parameter, and n_{ij} are positive integers related to the family dependent $U(1)$ charges. Even when the fundamental Yukawa couplings y_{ij} are all of order one, a hierarchical spectrum is realized due to the suppression in powers of ϵ [1]. Such flavor $U(1)$ symmetries can be naturally identified with the anomalous $U(1)_A$ symmetry of string theory [2]. Models using anomalous $U(1)_A$ symmetry for fermion mass and mixing hierarchy abound in the literature [3]–[6]. Most models of this type also assume low energy supersymmetry (SUSY) to stabilize the Higgs boson mass. Novel phenomena which are amenable to experimental tests can arise in such contexts. The purpose of this paper is to analyze one such effect, viz., the electric dipole moments of elementary fermions [7].

Low energy supersymmetry can potentially induce excessive flavor violation in processes such as $K^0 - \bar{K}^0$ mixing and $\mu \rightarrow e\gamma$ decay if the soft supersymmetry breaking Lagrangian takes its most general form. This potential problem is usually avoided by assuming a universal form for the soft SUSY breaking terms. Even with universality, the CP -violating phases present in the soft SUSY breaking Lagrangian can induce electric dipole moments (EDM) for the neutron and the electron at a level exceeding the current experimental limits. These effects have been extensively studied in the literature [8]–[14]. We will assume in the present work a universal SUSY breaking spectrum that is also CP -invariant so that excessive EDMs are not induced from the fundamental soft SUSY breaking parameters.

The EDMs that we find in the context of models of fermion mass hierarchy are induced purely by complex Yukawa couplings. The phases in the Yukawa couplings are believed to be the source for the observed CP -violation in the K and B meson systems (CKM CP -violation). It is thus reasonable to assume all Yukawa couplings, including the leptonic Yukawa couplings, to be complex. As we will see, it is natural that the flavor $U(1)$ gauge symmetry responsible for explaining the fermion mass hierarchy breaks spontaneously at a scale M_F slightly below the fundamental Planck (or string) scale, $M_F \sim M_{st}/50$. In the momentum regime $M_F < \mu < M_{st}$ the flavor gauge sector will be active and will contribute

to flavor violation in the squark and slepton sectors. These effects would survive down to the SUSY breaking scale and can lead to observable phenomena. In a previous paper we have studied leptonic rare decays $\mu \rightarrow e\gamma$ and $\tau \rightarrow \mu\gamma$ induced by the flavor gauge sector [6]. With complex Yukawa couplings, this flavor violation will also lead to EDMs for the electron (d_e), muon (d_μ) and the neutron (d_n), even with universal and CP -conserving soft SUSY breaking terms at the string scale. In a popular class of anomalous $U(1)$ models which explains the fermion mass hierarchy, including bi-large neutrino mixing, we find $d_e \sim (10^{-26} - 10^{-27}) e \text{ cm}$, $d_\mu \sim (10^{-23} - 10^{-24}) e \text{ cm}$ and $d_n \sim 10^{-27} e \text{ cm}$, which are within reach of next generation experiments. There are proposals to improve the current limit on electron EDM, $|d_e| \leq 1.6 \times 10^{-27} e \text{ cm}$ [15], by about two to four orders of magnitude [16, 17]. It is expected that the current limit on the muon EDM, $|d_\mu| \leq 1.9 \times 10^{-18} e \text{ cm}$, will be improved by six orders of magnitude or even more in the not too distant future [18]. There are also proposals which would improve the current neutron EDM limit from $|d_n| \leq 6.3 \times 10^{-26} e \text{ cm}$ [19] by a factor of 5 [20]. Supersymmetry may reveal itself in these experiments before direct discovery at LHC, if the current ideas of solving the fermion mass hierarchy problem are correct.

Lepton EDMs may arise even without flavor gauge symmetry from complex neutrino Yukawa couplings responsible for the seesaw mechanism in the context of low energy SUSY. This effect has received much attention recently [14, 21, 22]. We have computed such effects for d_e and d_μ , but found them to be much less significant compared to the flavor $U(1)$ induced effects. For example, we find $d_e \sim 3 \times 10^{-29} e \text{ cm}$ for large $\tan\beta$ from the neutrino Yukawa coupling effects, to be compared with $d_e \sim 10^{-26} e \text{ cm}$ from the flavor $U(1)$ sector. Similar effects from GUT threshold has been studied in Ref. [23].

The paper is organized as follows. In Section 2 we review the class of models based on anomalous $U(1)_A$ symmetry for fermion mass hierarchy [6]. In Section 3 the EDMs induced by the flavor $U(1)_A$ gauge sector is analyzed. In 3.1 a qualitative discussion of the radiative corrections to the soft masses and A -terms is given. In 3.2 we present our full numerical results for the EDMs. Section 4 has our conclusions. In Appendix A.1 we give the relevant expressions for the β -functions for the soft SUSY breaking parameters including corrections from the $U(1)_A$ gauge sector. In Appendix A.2 the fermion mass fit for the model used in the numerical analysis is presented. Appendix A.3 lists the formulas needed for the calculation of EDMs.

2 Fermion Masses and Anomalous $U(1)$ Symmetry

In this section we review briefly the idea of explaining fermion mass hierarchy with a flavor dependent $U(1)$ symmetry. We focus on a specific class of anomalous $U(1)_A$ models discussed in Ref. [6] to address the fermion EDM. Most models of Ref. [3]–[5] will also fall into this category and will lead to similar results. In these models families are distinguished by their anomalous $U(1)$ charges. The $U(1)_A$ symmetry is broken spontaneously by an MSSM singlet flavon field S which acquires a vacuum expectation value (VEV) slightly below the string scale M_{st} . This provides a small expansion parameter $\epsilon = \langle S \rangle / M_{st}$ needed for explaining the fermion mass hierarchy. $U(1)$ invariance forbids renormalizable Yukawa couplings for the light families, but would allow them through effective nonrenormalizable couplings suppressed by a factor $(S/M_{st})^{n_{ij}}$ (for the fermion mass operator connecting flavors i and j) with n_{ij} being positive integers. Even with all couplings being of order one, hierarchical masses for different flavors are naturally realized [1]. Although this mechanism will work with any flavor $U(1)$, anomalous $U(1)$ models are attractive since they would also provide a natural understanding for the smallness of $\epsilon \sim 0.2$ [3], which arises from the one-loop induced Fayet–Illiopoulos D -term [24].

Consider the following fermion mass matrices studied in Ref [6]:

$$\begin{aligned}
 M_u &\sim \langle H_u \rangle \begin{pmatrix} \epsilon^8 & \epsilon^6 & \epsilon^4 \\ \epsilon^6 & \epsilon^4 & \epsilon^2 \\ \epsilon^4 & \epsilon^2 & 1 \end{pmatrix}, & M_d &\sim \langle H_d \rangle \epsilon^p \begin{pmatrix} \epsilon^5 & \epsilon^4 & \epsilon^4 \\ \epsilon^3 & \epsilon^2 & \epsilon^2 \\ \epsilon & 1 & 1 \end{pmatrix}, \\
 M_e &\sim \langle H_d \rangle \epsilon^p \begin{pmatrix} \epsilon^5 & \epsilon^3 & \epsilon \\ \epsilon^4 & \epsilon^2 & 1 \\ \epsilon^4 & \epsilon^2 & 1 \end{pmatrix}, & M_{\nu_D} &\sim \langle H_u \rangle \epsilon^s \begin{pmatrix} \epsilon^2 & \epsilon & \epsilon \\ \epsilon & 1 & 1 \\ \epsilon & 1 & 1 \end{pmatrix}, \\
 M_{\nu^c} &\sim M_R \begin{pmatrix} \epsilon^2 & \epsilon & \epsilon \\ \epsilon & 1 & 1 \\ \epsilon & 1 & 1 \end{pmatrix} \Rightarrow M_{\nu}^{light} \sim \frac{\langle H_u \rangle^2}{M_R} \epsilon^{2s} \begin{pmatrix} \epsilon^2 & \epsilon & \epsilon \\ \epsilon & 1 & 1 \\ \epsilon & 1 & 1 \end{pmatrix}. \tag{1}
 \end{aligned}$$

Here M_u , M_d and M_e are the up-quark, the down-quark and the charged lepton mass matrices in the basis $f^c M_f f$ ($f = u, d, e, \nu$). Complex order one coefficients multiplying each entry of the matrices are not shown. M_{ν_D} and M_{ν^c} are the neutrino Dirac and Majorana mass matrices. The light neutrino mass matrix M_{ν}^{light} is derived from the seesaw mechanism. p and s are integers and are chosen differently for different values of $\tan \beta = \langle H_u \rangle / \langle H_d \rangle$. The choice of $p = 0, 1, 2$ corresponds to large (~ 50), medium

Field	$U(1)_A$ Charge	Charge notation
Q_1, Q_2, Q_3	4, 2, 0	q_i^Q
L_1, L_2, L_3	$1 + s, s, s$	q_i^L
u_1^c, u_2^c, u_3^c	4, 2, 0	q_i^u
d_1^c, d_2^c, d_3^c	$1 + p, p, p$	q_i^d
e_1^c, e_2^c, e_3^c	$4 + p - s, 2 + p - s, p - s$	q_i^e
$\nu_1^c, \nu_2^c, \nu_3^c$	1, 0, 0	q_i^ν
H_u, H_d, S	0, 0, -1	(h, \bar{h}, q_s)

Table 1: The flavor $U(1)_A$ charge assignment for the MSSM fields and the flavon field S in the normalization where $q_s = -1$. In the third column we list the notation for the charges used in the paper.

(~ 20) and small (~ 5) values of $\tan \beta$ respectively. The quark and lepton masses and mixings arising from Eq. (1) are fully consistent with experimental observations if $\epsilon \sim 0.2$. Note that the CKM mixing angles are small, while the leptonic mixing angles relevant for solar and atmospheric neutrino oscillations are of order unity. The lopsided nature of the matrices M_d and M_e of Eq. (1) enables such a disparity to be realized [25].

The superpotential which would lead to the Yukawa coupling structure in Eq. (1) has the following general form near fundamental scale M_{st} :

$$W = \sum_f \frac{y_{ij}^f}{n_{ij}^f!} f_i^c H f_j \left(\frac{S}{M_{st}} \right)^{n_{ij}^f} + \frac{M_{Rij}}{2 n_{ij}^{\nu^c}!} \nu_i^c \nu_j^c \left(\frac{S}{M_{st}} \right)^{n_{ij}^{\nu^c}} + \mu H_u H_d + W_A(S, X_k) . \quad (2)$$

Here $i, j = 1, 2, 3$ are the generation indices and n_{ij}^f ($f = u, d, e, \nu$) are positive integers fixed by the choice of the $U(1)_A$ charge assignment. We choose all charges to be integers with the charge of S being negative. y_{ij}^f are the Yukawa couplings which we take to be complex and of order one for all i, j . H stands for the MSSM Higgs doublets H_u and H_d . S is the MSSM singlet flavon field whose VEV determines the expansion parameter ϵ . W_A in Eq. (2) contains MSSM singlet fields X_k which would be needed for anomaly cancelation. The $U(1)$ charge assignment shown in Table 1 will lead to the texture of Eq. (1).

The $U(1)_A$ anomalies are cancelled by the Green–Schwarz mechanism [2] which requires

$$\frac{A_1}{k_1} = \frac{A_2}{k_2} = \frac{A_3}{k_3} = \frac{A_F}{3k_F} = \frac{A_{gravity}}{24} . \quad (3)$$

Here A_1, A_2, A_3, A_F and $A_{gravity}$ are $U(1)_Y^2 \times U(1)_A, SU(2)_L^2 \times U(1)_A, SU(3)_C^2 \times U(1)_A,$

$U(1)_A^3$ and $(Gravity)^2 \times U(1)_A$ anomaly coefficients. All other anomalies (such as $U(1)_A^2 \times U(1)_Y$) must vanish. k_i ($i = 1, 2, 3$), k_F are the Kac-Moody levels, with the Non-Abelian levels k_2 and k_3 being integers. The factor $1/3$ in front of the cubic anomaly A_F has a combinatorial origin owing to the three $U(1)_A$ gauge boson legs.

We require string unification of all the gauge couplings including that of the $U(1)_A$, g_F , at the fundamental scale M_{st} [26]:

$$k_i g_i^2 = k_F g_F^2 = 2g_{st}^2. \quad (4)$$

For a clear discussion of the coefficients in Eqs. (3)–(4) see Ref. [27]. Here g_i are the $U(1)_Y$, $SU(2)_L$ and $SU(3)_C$ gauge couplings for $i = 1, 2, 3$. With the choice $k_2 = k_3 = 1$, consistency with the observed unification of gauge couplings within MSSM would require $k_1 = 5/3$, corresponding to the $SU(5)$ normalization of hypercharge. This will be an automatic consequence of the Green-Schwarz anomaly cancelation conditions with our choice of texture. The small discrepancy (in the absence of a covering GUT group) between the unification scale derived from low energy data and the string scale may be understood in the context of M -theory by making use of the radius of the eleventh dimension [28].

With $k_2 = k_3 = 1$ we find from Table 1, $A_2 = (19 + 3s)/2$ and $A_3 = (19 + 3p)/2$. Eq. (3) then requires $p = s$, i.e., a common exponent for the charged lepton and the neutrino Dirac Yukawa coupling matrices. With $p = s$, the condition $A_1/k_1 = A_2/k_2$ fixes k_1 to be $5/3$, consistent with $SU(5)$ unification. Note also that the charges given in Table 1 become compatible with $SU(5)$ unification. Since $\text{Tr}(Y) = 0$ for the fermion multiplets of $SU(5)$, and since the Higgs doublets carry zero $U(1)_A$ charge, the anomaly coefficient $[U(1)_A]^2 \times U(1)_Y$ vanishes, as required. The last equality in Eq. (3) requires

$$A_{gravity} = \text{Tr}(q) = 12(19 + 3p). \quad (5)$$

This cannot be satisfied with the MSSM fields alone, since $\text{Tr}(q)_{MSSM} = 5(13 + 3p)$, which does not match Eq. (5). We cancel this anomaly by introducing MSSM singlet fields X_k obeying $\text{Tr}(q)_X = A_{gravity} - \text{Tr}(q)_{MSSM} = 163 + 21p$. If all the X_k fields have the same charge equal to $+1$, they will acquire masses of order $M_{st}\epsilon^2$ through the coupling $X_k X_k S^2/M_{st}$ and will decouple from low energy theory. For other choices of the charge of X_k these masses can be different. For example, if the charge is equal to $+1/2$, their masses will be of order $M_{st}\epsilon$; if the charge is $+2$ the masses will be of order $M_{st}\epsilon^4$. We will consider only the case where the X_k fields have charge $+1$.

With the charges of all fields fixed, we are now in a position to determine the $U(1)_A$ charge normalization so that $g_F^2 = g_2^2 = g_3^2$ at the string scale, (We take $k_2 = k_3 = 1$.) This normalization factor, which we denote as $|q_s|$, is given by $|q_s| = 1/\sqrt{k_F}$. All the charges given in Table 1 are to be multiplied by $|q_s|$. From the Green–Schwarz anomaly cancelation condition $A_F/(3k_F) = A_2/k_2$, we have

$$\frac{\text{Tr}(q^3)}{3k_F} = \frac{19 + 3p}{2k_2}, \quad (6)$$

from which we find the normalization of the $U(1)_A$ charge $|q_s| = 1/\sqrt{k_F}$ to be

$$|q_s| = (0.179, 0.186, 0.181) \text{ for } p = (0, 1, 2). \quad (7)$$

The Fayet–Iliopoulos term for the anomalous $U(1)_A$, generated through the gravitational anomaly, is given by [24]

$$\xi = \frac{g_{st}^2 M_{st}^2}{192\pi^2} |q_s| A_{gravity}, \quad (8)$$

where g_{st} is the unified gauge coupling at the string scale (see Eq. (4)). By minimizing the potential from the $U(1)_A$ D -term

$$V = \frac{|q_s|^2 g_F^2}{8} \left(\frac{\xi}{|q_s|} - |S|^2 + \sum_a q_a^f |\tilde{f}_a|^2 + \sum_k q_k^X |X_k|^2 \right)^2, \quad (9)$$

in such a way that supersymmetry remains unbroken, one finds for the VEV of S

$$\epsilon = \langle S \rangle / M_{st} = \sqrt{g_{st}^2 A_{gravity} / 192\pi^2}. \quad (10)$$

For the fermion mass texture in Eq. (1), corresponding to the $U(1)_A$ charges given in Table 1, we find

$$\epsilon = (0.177, 0.191, 0.204) \text{ for } p = (0, 1, 2). \quad (11)$$

The masses of the $U(1)_A$ gauge boson and the corresponding gaugino are obtained from $M_F = |q_s| g_F \langle S \rangle / \sqrt{2}$ and found to be

$$M_F = \left(\frac{M_{st}}{54.5}, \frac{M_{st}}{52.5}, \frac{M_{st}}{53.9} \right) \text{ for } p = (0, 1, 2). \quad (12)$$

In the momentum range below M_{st} and above M_F , these gauge particles will be active and will induce flavor dependent corrections to the sfermion soft masses and the A -terms. It is these effects which induce EDMs for the electron, muon and the neutron at low energies.

3 Electric Dipole Moments from Anomalous $U(1)$

In the Standard Model the electric dipole moments of the electron, muon and the neutron are predicted to be extremely small and beyond reach of planned experiments. In the presence of low energy supersymmetry these EDMs can exceed the current experimental limits if soft SUSY breaking parameters are complex [8]–[14]. To focus on the anomalous $U(1)$ induced effects we shall adopt the minimal supergravity scenario with universal and CP -conserving soft SUSY breaking parameters. Specifically, at the string scale we assume a universal scalar mass m_0 , a common gaugino mass $M_{1/2}$, and trilinear A -terms proportional to their respective Yukawa couplings. We assume m_0 , $M_{1/2}$ and A_0 , and the Higgs mass parameters μ and $B\mu$ to be real. Thus the only source of CP -violation is in the complex Yukawa couplings. This is needed for the CKM CP -violation in the quark sector and it is natural to assume that the leptonic Yukawa couplings are complex as well. In this section we give a qualitative estimate of the EDMs induced by the radiative corrections involving the $U(1)_A$ gauge sector in such a SUSY context.

3.1 $U(1)_A$ Correction to the Soft Parameters and EDM

We now give approximate expressions for the $U(1)_A$ gauge sector RGE corrections to the soft parameters between the string scale and the $U(1)_A$ breaking scale M_F . The full RGE expressions for the soft parameters in the presence of higher dimensional operators as in Eq. (2) have been derived in Ref. [6]. In Appendix A.1 we summarize the relevant expressions. The $U(1)_A$ corrections to the soft masses for the left-handed slepton are obtained from Eq. (21) to be

$$\delta \left(m_{\tilde{L}}^2 \right)_{ij}^A \simeq \left(4(q_i^L M_{\lambda_F})^2 - q_i^L m_0^2 \text{Tr}(q) \right) (|q_s| g_F)^2 \delta_{ij} \frac{\log(M_{st}/M_F)}{8\pi^2}, \quad (13)$$

and a similar expression for the right-handed slepton masses with the interchange $(\tilde{L}, q^L) \rightarrow (\tilde{e}, q^e)$. There are analogous corrections in the squark sector. The corrections to the A -terms are obtained from Eq. (24) as

$$\delta A_{ij}^e \simeq -M_{\lambda_F} g_F^2 Y_{ij}^e Z_{ij}^e \frac{\log(M_{st}/M_F)}{4\pi^2}, \quad (14)$$

where Z_{ij} are bilinear combinations of the flavor charges given by [6]

$$Z_{ij}^e = q_j^L q_i^e + q_j^L \bar{h} + q_i^e \bar{h} + n_{ij}^e q_s (q_j^L + q_i^e + \bar{h}) + \frac{1}{2} n_{ij}^e (n_{ij}^e - 1) q_s^2. \quad (15)$$

Numerical values of Z_{ij} for our model are given in Eq. (26) of Appendix A.1. Note that these corrections, Eqs. (13) and (14), are flavor dependent. Due to the flavor dependent nature of these corrections, the fermion and the corresponding sfermion mass matrices cannot be diagonalized simultaneously. This was the source of the flavor violation studied in Ref. [6]. For the same reason, with complex Yukawa couplings Y_{ij}^f , nonzero EDMs for the fermions will be induced.

Let us now estimate the EDM of the electron arising from the corrections in Eqs. (13) and (14). There are three flavor dependent matrices in the leptonic sector, not including the neutrino Yukawa matrix Y^ν . They are the leptonic Yukawa matrix Y^e and the matrices of $U(1)_A$ charges $\hat{Q}^L = \text{diag}(1+p, p, p)$ and $\hat{Q}^e = \text{diag}(4, 2, 0)$ for the lepton doublets and singlets (see Table 1). In the mass eigenbasis for the charged leptons \hat{Q}^L and \hat{Q}^e will develop complex off diagonal entries, with the phases arising from Y^e through the unitary matrices that diagonalize Y^e . This is the basic source for the EDM. The corrections given in Eq. (13) will generate EDM of the electron through the product of slepton mixings in $(i1)_{LL}$, $(ii)_{LR}$ and $(i1)_{RR}$ (for $i = 2, 3$). The induced EDM will be $d_e \propto \text{Im} \left[\left(U^\dagger \hat{Q}^L Y^e \hat{Q}^e V^\dagger \right)_{11} \right]$, where U and V are unitary matrices which diagonalize Y^e , $Y^e = U Y_{diag}^e V^\dagger$. There are additional corrections which are quadratic in \hat{Q}^L and \hat{Q}^e . The corrections to the A -terms in Eq. (14) will also induce EDM directly through (LR) mixings. Combining these effects with the formula for the EDM given in Eq. (42) of Appendix A.3 we arrive at the following approximate expression for d_e :

$$d_e/e \simeq \frac{\alpha v_d M_{\tilde{B}}}{8\pi \cos^2 \theta_W} \frac{1}{m_{\tilde{l}}^2} A \left(\frac{M_{\tilde{B}}^2}{m_{\tilde{l}}^2} \right) \frac{(|q_s|g_F)^2 \log(M_{st}/M_F)}{8\pi^2} \sum_{i=2,3} [C_i^m + C_i^A] \text{Im} \left[\frac{Y_{1i}^e Y_{i1}^e}{Y_{ii}^e} \right], \quad (16)$$

where C_i^m and C_i^A denote the contributions from the soft masses and the A -terms respectively. They are given by

$$\begin{aligned} C_i^m &= \frac{(|q_s|g_F)^2 \log(M_{st}/M_F)}{8\pi^2} \frac{m_0^4 (A_0 - |\mu| \tan \beta)}{m_{\tilde{l}}^6} H_i^L H_i^R, \\ H_i^L &= 4 \left(M_{1/2}/m_0 \right)^2 \left((q_i^L)^2 - (q_1^L)^2 \right) - (q_i^L - q_1^L) \text{Tr} q, \\ C_i^A &= 2 \frac{M_{1/2}}{m_{\tilde{l}}^2} (Z_{i1}^e - Z_{11}^e). \end{aligned} \quad (17)$$

Here H_i^R is obtained from H_i^L by the replacement $q_i^L \rightarrow q_i^e$. $m_{\tilde{l}}$ is the average slepton mass and $M_{\tilde{B}}$ is the Bino mass. The function $A(X)$ is given in Eq. (43) in Appendix A.3. We see explicitly that the complex Yukawa couplings along with nonuniversal $U(1)_A$ charges lead to nonzero EDM.

To estimate the size of this effect we choose the approximations $m_0 = M_{1/2} \simeq M_{SUSY}$. Following the mass matrices given in Eq. (1) we take $|Y_{ij}^e| \simeq \epsilon^{n_{ij}^e + p}$. We consider here only the contribution from the (13) mixing, since the $U(1)_A$ charge difference is the largest between the first and the third generations in \hat{Q}^e . Then we find

$$d_e/e \sim (10^{-27} \text{cm}) \times \left(\frac{500 \text{GeV}}{m_{\tilde{t}}} \right)^2 \times M_{\tilde{B}} \left(O(10) \frac{M_{SUSY}^4 (|\mu| \tan \beta)}{m_{\tilde{t}}^6} + O(1) \frac{M_{SUSY}}{m_{\tilde{t}}^2} \right) \text{Arg}[Y_{13}^e Y_{31}^e]. \quad (18)$$

From this estimate we see that the electron EDM induced by the $U(1)_A$ gauge corrections is in the experimentally interesting range and already puts constraint on the soft SUSY breaking parameters. The actual numerical result is quite sensitive to the choice of m_0 and $M_{1/2}$. In our numerical calculations we have chosen $m_0 = M_{1/2}/4.4$ for low $\tan \beta$ for cosmological reason. In this case the $O(10)$ coefficient in Eq. (18) will be reduced to an $O(1)$ number. For large $\tan \beta$ this coefficient will remain as $O(10)$.

Let us now compare the anomalous $U(1)$ induced EDM with the right-handed neutrino induced effects pointed out in Ref. [14] and studied further in Ref. [21, 22]. The latter effects induce EDM which are given by

$$d_i \propto [(Y^\nu)^\dagger \Lambda Y^\nu, (Y^\nu)^\dagger Y^\nu], \quad (19)$$

where $\Lambda_k = \log(M_{GUT}/(M_{\nu^c})_k)$. Here $(M_{\nu^c})_k$ is the mass of the right-handed neutrino of flavor k . With our texture for the neutrino mass matrices dictated by $U(1)_A$ symmetry we find the right-handed neutrino induced EDM to be $d_e \sim 10^{-29} e \text{ cm}$, which is two to three orders magnitude smaller than the anomalous $U(1)_A$ induced effects. In our numerical analysis we present separately our results for the electron EDM arising from the right-handed neutrino effects.

3.2 Numerical Results

In this sub-section we present our numerical results for the electron, muon and the neutron electric dipole moments. We adopt the minimal supergravity scenario for supersymmetry breaking. At the string scale, taken to be $M_{st} = 10^{17} \text{ GeV}$, we assume a universal scalar mass m_0 and a common gaugino soft mass $M_{1/2}$. All SUSY breaking parameters $(m_0, M_{1/2}, A_0, B_0)$ and the μ term are taken to be real at the string scale. We choose $\mu > 0$. The anomalous $U(1)$ gauge coupling g_F is chosen to be $g_F^2/4\pi = 1/24$, consistent

with string unification. The soft SUSY breaking parameters are evolved from M_{st} to the $U(1)_A$ breaking scale $M_F \simeq M_{st}/50$ (see Eq. (12)) including the $U(1)_A$ gaugino/gauge boson corrections.

We present our results for the EDM for three values of the parameter $\tan\beta$, small (5), medium (20) and large (50). We take $m_0 = M_{1/2}/4.4$ for low and medium values of $\tan\beta$. This is motivated by generating the right abundance of cosmological cold dark matter. With $m_0 = M_{1/2}/4.4$, the right-handed charged sleptons will have masses slightly above that of the neutralino LSP. The relic abundance of neutralinos is in the right range with such a spectrum, as a result of coannihilation [29]. For large $\tan\beta$ we also allow the choice $m_0 = M_{1/2}$, since alternative mechanisms for reproducing the right relic abundance of LSP become available in this case [30].

We vary $M_{1/2}$ in the range 250 GeV to 1 TeV. The results are presented for two different values of A_0 , 0 and 300 GeV. The EDMs induced by the $U(1)$ gaugino/gauge boson contribution are plotted against the universal gaugino mass $M_{1/2}$ in Figures 1-3. In Figure 4 the electron EDM induced purely by the right-handed neutrino effects is plotted.

As input at M_{st} we choose the Yukawa coupling matrices given in Eqs. (37)–(40) of Appendix A.2 (for $\tan\beta = 5$). These are obtained by extrapolating the low energy Yukawa couplings to M_{st} and applying bi-unitary transformations at M_{st} to generate the texture given in Eq. (1). The low energy Yukawa couplings and their extrapolation are discussed in Appendix A.2. As for the neutrino Dirac Yukawa couplings, we choose $M_{\nu^c} = M_R^0 \epsilon^p Y^\nu$, with $M_R^0 = 4 \times 10^{14}$ GeV, and Y^ν chosen to have a symmetric form. With this choice, the light neutrino mass matrix will have a simple form, $M_\nu^{light} = \langle H_u \rangle^2 Y^\nu / (M_R^0 \epsilon^p)$. With a hierarchical light neutrino spectrum, Y^ν can then be determined from the information available on the leptonic mixing matrix. Similar procedure is followed for medium and large values of $\tan\beta$. It should be noted that the unitary rotations applied on the diagonal Yukawa matrices at M_{st} are not unique, except that they should conform to the fermion mass matrix structure shown in Eq. (1). So our fits should be taken only as indicative, and not definitive. We expect differences of order one in our numerical results on EDM arising from the arbitrariness in these unitary matrices.

In Figure 1 the electron EDM induced by the $U(1)_A$ gaugino/gauge boson contributions to the soft masses and A -terms are plotted as a function of $M_{1/2}$ for three values of $\tan\beta$. We see that some parts of the parameter space are already excluded by the current experimental upper bound $d_e \leq 1.6 \times 10^{-27}$ e cm and that the other parts are in the range which will be tested by next generation electron EDM experiments [16].

In Figure 2 we plot the muon EDM as a function of SUSY breaking parameters. We find d_μ to be in the range $(10^{-25} - 10^{-26}) e \text{ cm}$ for most of the parameter space. This value is somewhat smaller than $d_e(m_\mu/m_e)$, which would be the naive expectation based on the scaling of lepton masses. This happens for the following reason. The second and third family left-handed charged sleptons have the same $U(1)_A$ charge, so the flavor gauge bosons/gauginos will not generate any mass splitting between these sleptons. The mixing in the right-handed charged slepton sector is suppressed by a factor ϵ^2 for all $\tan\beta$, compared to the suppression factor ϵ between the first and the second generations. On the other hand, we find quite an enhancement of the muon EDM for the choice $m_0 = M_{1/2}$ and $\tan\beta = 50$. For this choice, the electron EDM is well above the experimental bound. Since the two EDMs are induced by independent phases, it is possible to choose the parameters such that the electron EDM is below the experimental limit and at the same time the muon EDM is at the level of $\sim (10^{-24} - 10^{-23}) e \text{ cm}$, although we do not attempt such an explicit solution here. It should also be pointed out that parts of the parameter space where d_μ is large is already ruled out by the experimental upper limit for the radiative decay $\mu \rightarrow e\gamma$ for the numerical fits shown [6]. The remaining regions will be put to experimental scrutiny by future experiments [18].

In Figure 3 we plot the neutron EDM versus $M_{1/2}$. Here again our numerical result is in the interesting range which should be accessible to proposed experiments in the near future. We find the contributions from the CKM phase to be of the same order as the contributions from the $U(1)_A$ gaugino/gauge boson sector. Figure 3 includes both these effects. For the values of the Yukawa couplings given in Eq. (37)–(40) these two contributions come with the opposite signs. As a consequence, for the choice $m_0 = M_{1/2}$ and $\tan\beta = 50$ they become approximately equal and opposite and lead to a relatively small net effect. The flavor sector contribution to the neutron EDM is somewhat smaller compared to the leptonic EDM due to the gluino focusing effect. (The squarks receive flavor universal contributions for their masses below M_F from the gluino, which tends to suppress flavor violation and thus d_n .)

We have also studied the constraint on the chromoelectric dipole moment for the strange quark d_s^C arising from ^{199}Hg EDM [31, 32]. This bound reads as $|d_s^C| \leq 5.8 \times 10^{-25} e \text{ cm}$. This constraint is easily satisfied in our model. The down-type squark mixing in the (23) sector is suppressed by a factor ϵ^2 for the right-handed squarks, and is vanishing to leading order for the left-handed squarks, similar to the case of $\mu - \tau$ mixing. Consequently, we find the chromoelectric EDM of the strange quark to be about two to

three orders of magnitude below the experimental limit.

In Figure 4 we present for comparison, the electron EDM arising solely from the right-handed neutrino threshold effects [14]. With the proper decoupling of the right-handed neutrinos [22] we find our results to be in rough agreement with those in Ref. [14, 21, 22]. Nevertheless these effects, which yield at most $d_e \sim 3 \times 10^{-29} e \text{ cm}$, are much smaller compared to the $U(1)_A$ effects.

The soft SUSY breaking bilinear B -term and the gaugino masses will develop complex phases via the one-loop and two-loop RGE corrections respectively arising from the A -term contributions. In our model we find these corrections to be negligible compared to the $U(1)_A$ flavor gaugino/gauge boson effects.

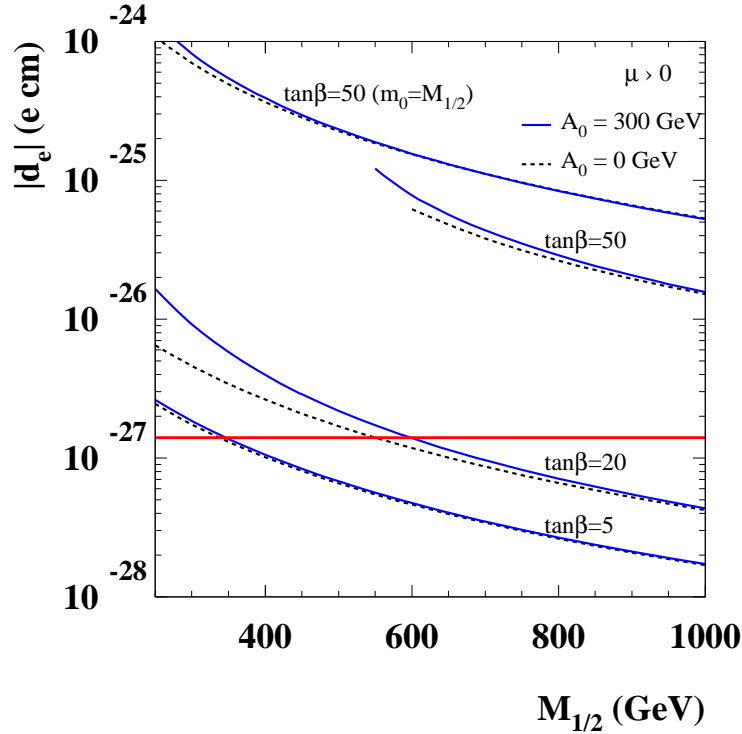


Figure 1: Electric Dipole Moment of the electron induced by the flavor gaugino/gauge boson. The (red) horizontal line shows the current experimental limit on d_e . We have chosen here $m_0 = M_{1/2}/4.4$. For $\tan \beta = 50$ we show an additional case with $m_0 = M_{1/2}$ (the uppermost curve).

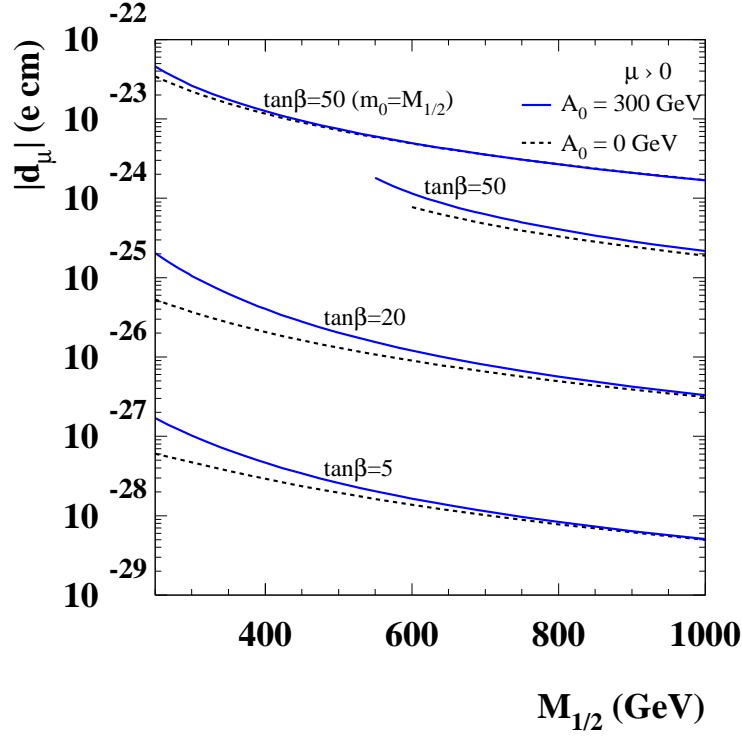


Figure 2: Electric Dipole Moment of the muon induced by the flavor gauge corrections. Here $m_0 = M_{1/2}/4.4$. For $\tan \beta = 50$, we also present results for the case $m_0 = M_{1/2}$.

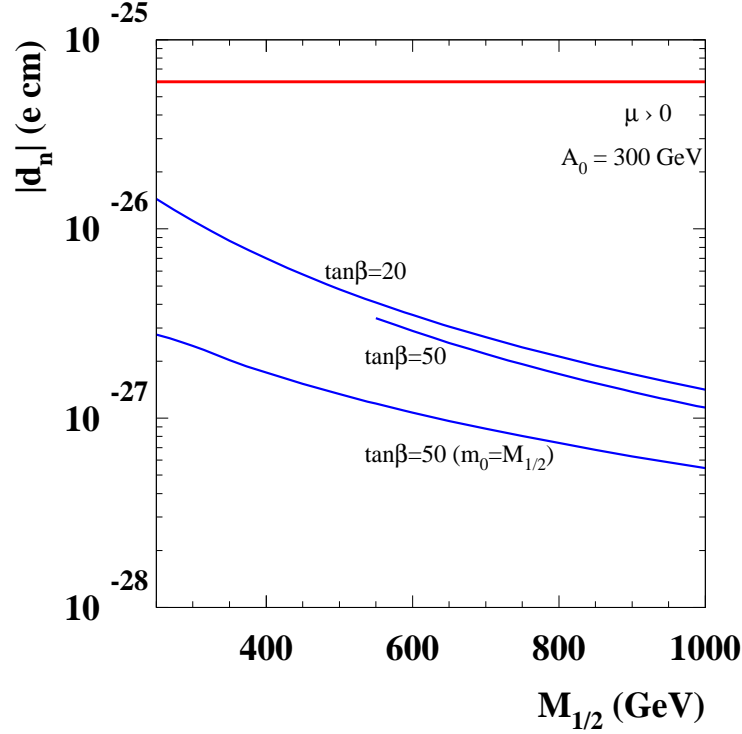


Figure 3: Electric Dipole Moment of the neutron induced by the flavor gaugino/gauge boson corrections. Here $m_0 = M_{1/2}/4.4$, with an additional case $m_0 = M_{1/2}$ shown for $\tan \beta = 50$. The horizontal line is the current experimental limit.

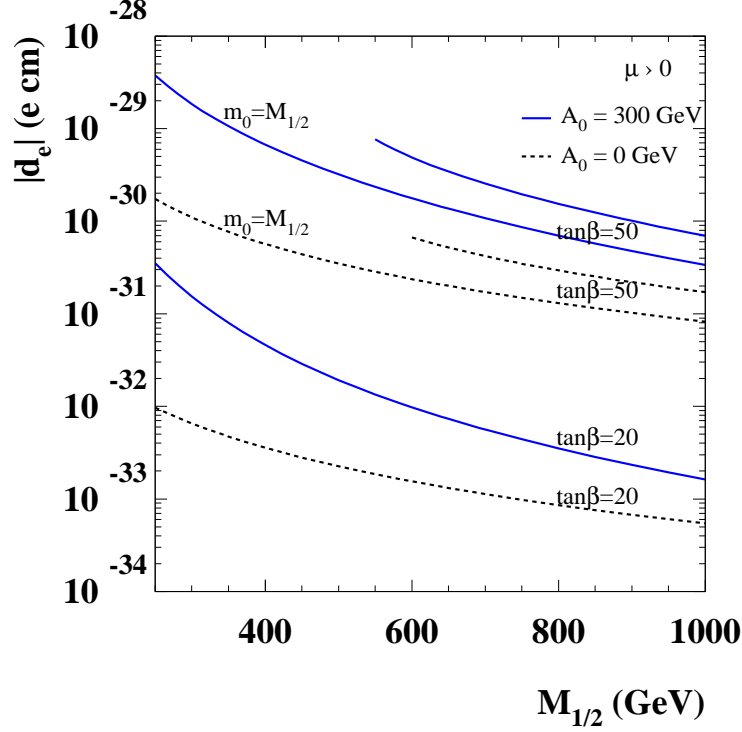


Figure 4: Electric Dipole Moment of the electron induced purely by the right-handed neutrino threshold corrections. The notation is the same as in Fig. 1.

4 Conclusions

In this paper we have studied the electric dipole moments of the electron, muon and the neutron induced by a flavor dependent $U(1)$ symmetry which explains the hierarchy of fermion masses and mixings in a natural way via the Froggatt-Nielsen mechanism. This $U(1)$ symmetry may be identified as the anomalous $U(1)$ of string theory. This symmetry is broken spontaneously at a scale M_F slightly below the string scale, $M_F \sim M_{st}/50$. In the momentum regime $M_F \leq \mu \leq M_{st}$, the flavor $U(1)_A$ gauge boson sector will be active and will contribute to the soft SUSY breaking parameters in a flavor dependent fashion. We adopt the minimal supergravity scenario for SUSY breaking, and assume that the soft SUSY breaking parameters are universal and real. The complex Yukawa couplings will still induce phases in the soft SUSY masses and the A -parameters, leading to the generation of EDM. This is the main source of the EDM that we have studied here.

We have presented our numerical results for the electron, muon and the neutron EDMs in Figures 1–3 as functions of supersymmetry breaking parameters. d_e and d_n are very close to the current experimental limits, $d_e \sim (10^{-26} - 10^{-27}) e \text{ cm}$ and $d_n \sim 10^{-27} e \text{ cm}$. For the case of the muon, although d_μ is rather small for low $\tan \beta$, in the case of large

$\tan \beta \sim 50$, for certain choices of phases in the Yuakawa couplings, we have found the induced EDM to be as large as $d_\mu \sim (10^{-23} - 10^{-24}) e \text{ cm}$, which might be accessible to future experiments [18]. In the leptonic sector, these EDMs are much larger than the ones induced by the neutrino seesaw sector, which yields, for example, $d_e \sim 3 \times 10^{-29} e \text{ cm}$ with our texture of fermion mass matrices dictated by flavor symmetries. In Figure 4 we present our results for the induced d_e arising from the neutrino seesaw sector. Discovery of electric dipole moments for the electron, muon and the neutron can shed light on one of the fundamental puzzles of Nature, viz., the origin mass for elementary particles.

Acknowledgments

We thank professor Lee Roberts and the Physics Department of Boston University for hospitality during our participation in the International Symposium “LEPTON MOMENTS”, Cape Cod, MA. Ts. E. also acknowledges financial support for participation. This work is supported in part by DOE Grant # DE-FG02-04ER46140, and an award from the Research Corporation.

A Appendix

A.1 RGE for Soft Parameters including $U(1)_A$ Corrections

Here we list all the β -functions for the soft masses and A -terms including contributions from the anomalous $U(1)$ gaugino/gauge boson sector (see Ref. [6] for details).

The one-loop β -functions for the soft sfermion masses are given by

$$\beta \left(m_{\tilde{f}}^2 \right)_{ij} = \beta \left(m_{\tilde{f}}^2 \right)_{ij}^{MSSM} + \beta \left(m_{\tilde{f}}^2 \right)_{ij}^A + \beta \left(m_{\tilde{f}}^2 \right)_{ij}^N, \quad (20)$$

where the superscripts $MSSM$, A and N denote the contributions from the MSSM sector, the anomalous $U(1)$ gauge sector, and the right-handed neutrino sector respectively. $\beta \left(m_{\tilde{f}}^2 \right)_{ij}^N$ are present only for the left-handed slepton and the sneutrino soft masses and their explicit form is given elsewhere. The anomalous $U(1)$ part $\beta \left(m_{\tilde{f}}^2 \right)_{ij}^A$ is [34]

$$\beta \left(m_{\tilde{f}}^2 \right)_{ij}^A = \frac{1}{16\pi^2} 2q_i^f g_F^2 \delta_{ij} \left(\sigma - 4q_i^f (M_{\lambda_F})^2 \right). \quad (21)$$

Here σ is defined as

$$\sigma = 3 \text{Tr} \left(2q^Q \tilde{m}_Q^2 + q^u \tilde{m}_u^2 + q^d \tilde{m}_d^2 \right) + \text{Tr} \left(2q^L \tilde{m}_L^2 + q^e \tilde{m}_e^2 + q^\nu \tilde{m}_\nu^2 \right)$$

$$+q_s\tilde{m}_s^2 + \sum_k q_k^X \tilde{m}_{X_k}^2, \quad (22)$$

where \tilde{m}_{X_k} are the soft masses of the extra particles X_k introduced for anomaly cancellation via the Green–Schwarz mechanism. The trace is taken over family space. Here $\beta(\tilde{m}_L^2)_{ij}^{MSSM}$ etc., stand for the MSSM β -functions without the neutrino and the flavor $U(1)_A$ contributions.

Introducing a notation

$$A_{ij}^f \equiv a_{ij}^f \epsilon^{n_{ij}^f}, \quad (23)$$

the $U(1)$ gaugino part of A -term β -functions is given by

$$\beta(A^f)_{ij}^A = -\frac{1}{8\pi^2} g_F^2 A_{ij}^f \left((q_i^f)^2 + (q_j^{f^c})^2 + h^2 \right) + \frac{1}{4\pi^2} g_F^2 Z_{ij}^f Y_{ij}^f M_{\lambda_F}, \quad (24)$$

where g_F and M_{λ_F} are the $U(1)_A$ gauge coupling and the gaugino mass respectively. h is the $U(1)_A$ charge of the up-type (down-type) higgs doublet if f^c is up-type (down-type). Here we defined the combination of the $U(1)_A$ charges Z_{ij}^f as

$$Z_{ij}^f = q_i^{f^c} q_j^f + q_i^{f^c} h + q_j^f h + n_{ij}^f q_s (q_i^{f^c} + q_j^f + h) + \frac{1}{2} n_{ij}^f (n_{ij}^f - 1) q_s^2. \quad (25)$$

From the $U(1)_A$ charge assignments for the MSSM fields as given in Table 1 one has

$$Z^e = - \begin{pmatrix} (11, 13, 16) & (4, 6, 9) & (1, 3, 6) \\ (10, 11, 13) & (3, 4, 6) & (0, 1, 3) \\ (10, 11, 13) & (3, 4, 6) & (0, 1, 3) \end{pmatrix}, \quad (26)$$

$$Z^d = - \begin{pmatrix} (11, 13, 16) & (9, 10, 12) & (9, 10, 12) \\ (4, 6, 9) & (3, 4, 6) & (3, 4, 6) \\ (1, 3, 6) & (0, 1, 3) & (0, 1, 3) \end{pmatrix}, \quad (27)$$

$$Z^\nu = - \begin{pmatrix} (2, 4, 7) & (1, 3, 6) & (1, 3, 6) \\ (1, 2, 4) & (0, 1, 3) & (0, 1, 3) \\ (1, 3, 4) & (0, 1, 3) & (0, 1, 3) \end{pmatrix}, \quad (28)$$

for the three different values of $p = (0, 1, 2)$ and

$$Z^u = - \begin{pmatrix} 20 & 13 & 10 \\ 13 & 6 & 3 \\ 10 & 3 & 0 \end{pmatrix}, \quad (29)$$

independent of p .

The terms we are interested in are the ones proportional to the $U(1)_A$ gaugino mass M_{λ_F} and the term proportional to σ in the β -functions. Beside these, the A -term β -functions contain a flavor dependent piece which arises from the wave-function renormalization. Since the corresponding Yukawa β -functions contain the same terms, these are simultaneously diagonalized, and do not lead to flavor violation.

A.2 Fermion Mass Fit

Here we present the numerical fits to the fermion masses and mixings adopted for the calculation of the EDMs. As input at low energy we choose the following values for the running quark masses [33]:

$$\begin{aligned} m_u(1 \text{ GeV}) &= 5.1 \text{ MeV}, & m_c(m_c) &= 1.27 \text{ GeV}, & m_t(m_t) &= 167 \text{ GeV}, \\ m_d(1 \text{ GeV}) &= 8.9 \text{ MeV}, & m_s(1 \text{ GeV}) &= 130 \text{ MeV}, & m_b(m_b) &= 4.25 \text{ GeV}. \end{aligned} \quad (30)$$

The CKM mixing matrix is chosen in the standard parametrization with $\theta_{12} = 0.221$, $\theta_{13} = 0.005$, $\theta_{23} = 0.043$ and the complex phase $\delta = 0.86$. We Use two-loop QED and QCD renormalization group equations to evolve these masses from the low energy scale to the scale of SUSY breaking. We obtain the following running factor $r_f \equiv m_f(M_{SUSY})/m_f(m_f)$ for the fermion masses at the SUSY breaking scale M_{SUSY} , initially chosen to be 500 GeV with $\alpha_s(M_Z) = 0.118$:

$$(r_t, r_b, r_\tau, r_u, r_c, r_{d,s}, r_{e,\mu}) = (0.943, 0.605, 0.991, 0.395, 0.442, 0.395, 0.398). \quad (31)$$

Then these masses at M_{SUSY} are used to calculate the Yukawa couplings in \overline{DR} scheme. Using one-loop SUSY RGE evolution above M_{SUSY} we obtain the Yukawa couplings at the $U(1)_A$ breaking scale ($M_F \sim 10^{15} \text{ GeV}$) to be

$$\begin{aligned} (Y_u, Y_c, Y_t) &= (5.2803 \times 10^{-6}, 1.4663 \times 10^{-3}, 0.55636), \\ (Y_d, Y_s, Y_b) &= (3.4465 \times 10^{-5}, 5.0294 \times 10^{-4}, 2.8292 \times 10^{-2}), \\ (Y_e, Y_\mu, Y_\tau) &= (1.0390 \times 10^{-5}, 2.1484 \times 10^{-3}, 3.6245 \times 10^{-2}), \\ (Y_{\nu_1}, Y_{\nu_2}, Y_{\nu_3}) &= (1.2107 \times 10^{-3}, 1.9662 \times 10^{-3}, 3.2170 \times 10^{-2}), \end{aligned} \quad (32)$$

for $\tan \beta = 5$,

$$\begin{aligned} (Y_u, Y_c, Y_t) &= (5.0995 \times 10^{-6}, 1.4161 \times 10^{-3}, 0.53199), \\ (Y_d, Y_s, Y_b) &= (1.3851 \times 10^{-4}, 2.0213 \times 10^{-3}, 0.11524), \end{aligned}$$

$$\begin{aligned}
(Y_e, Y_\mu, Y_\tau) &= (4.1780 \times 10^{-5}, 8.6437 \times 10^{-3}, 0.14818), \\
(Y_{\nu_1}, Y_{\nu_2}, Y_{\nu_3}) &= (5.8781 \times 10^{-3}, 9.5054 \times 10^{-3}, 0.15647),
\end{aligned} \tag{33}$$

for $\tan \beta = 20$ and

$$\begin{aligned}
(Y_u, Y_c, Y_t) &= (5.2880 \times 10^{-6}, 1.4686 \times 10^{-3}, 0.59327), \\
(Y_d, Y_s, Y_b) &= (4.2275 \times 10^{-4}, 6.1693 \times 10^{-3}, 0.41255), \\
(Y_e, Y_\mu, Y_\tau) &= (1.2722 \times 10^{-4}, 2.6479 \times 10^{-2}, 0.51817), \\
(Y_{\nu_1}, Y_{\nu_2}, Y_{\nu_3}) &= (3.0041 \times 10^{-2}, 4.8554 \times 10^{-2}, 0.8260),
\end{aligned} \tag{34}$$

for $\tan \beta = 50$.

We have determined the Dirac neutrino Yukawa couplings as follows. The right-handed Majorana neutrino mass matrix is taken to be proportional to the Dirac neutrino Yukawa coupling $M_{\nu^c} = Y_\nu M_R^0 \epsilon^p$. Y_ν is determined from a fit to the light neutrino oscillation parameters with $M_R^0 = 4 \times 10^{14}$ GeV. This corresponds to $m_{\nu_e} = 2.7 \times 10^{-3}$ eV, $m_{\nu_\mu} = 6.4 \times 10^{-3}$ eV and $m_{\nu_\tau} = 8.6 \times 10^{-2}$ eV and the lepton mixing matrix given by

$$V_{MNS} = \begin{pmatrix} 0.8494 & -0.5262 & -0.04 \\ 0.3915 & 0.5775 & 0.7164 \\ -0.3539 & -0.6242 & 0.6965 \end{pmatrix}. \tag{35}$$

In the following, we present our fits to the texture of Eq. (1) which have been used in our numerical calculations for $\tan \beta = 5$ (We have similar fits upto an overall factor for $\tan \beta = 20, 50$). This fit is not unique, and so can lead to order one uncertainty in our EDM results. The following fit is found by applying bi-unitary transformations with complex phases on the diagonal Yukawa coupling matrices. We introduce a notation for the Yukawa couplings:

$$Y_{ij}^f \equiv y_{ij}^f \epsilon^{n_{ij}^f}. \tag{36}$$

At the $U(1)_A$ breaking scale we have the following fit (for $\tan \beta = 5$):

$$Y^u = \begin{pmatrix} (-0.231 + 0.242 i) \epsilon^8 & (-1.66 + 0.792 i) \epsilon^6 & (-0.159 - 0.127 i) \epsilon^4 \\ (-1.89 + 2.33 i) \epsilon^6 & (-0.796 + 2.25 i) \epsilon^4 & (-0.262 + 2.95 \times 10^{-2} i) \epsilon^2 \\ (3.75 - 3.76 i) \epsilon^4 & (3.94 - 3.93 i) \epsilon^2 & 0.510 - 1.22 \times 10^{-5} i \end{pmatrix}, \tag{37}$$

$$Y^d = \epsilon^2 \begin{pmatrix} (2.17 + 0.841 i) \epsilon^5 & (0.377 - 6.49 \times 10^{-2} i) \epsilon^4 & (1.36 + 0.425 i) \epsilon^4 \\ (1.93 - 0.668 i) \epsilon^3 & (0.354 - 0.944 i) \epsilon^2 & (1.34 - 1.50 i) \epsilon^2 \\ (0.225 - 0.131 i) \epsilon & 0.223 - 0.119 i & 0.635 - 7.12 \times 10^{-3} i \end{pmatrix}, \tag{38}$$

$$Y^e = \epsilon^2 \begin{pmatrix} (1.86 + 2.28 i) \epsilon^5 & (-0.275 - 0.364 i) \epsilon^3 & (0.786 + 0.359 i) \epsilon \\ (-0.355 + 2.03 i) \epsilon^4 & (0.955 + 7.82 \times 10^{-2} i) \epsilon^2 & 0.449 + 0.435 i \\ (1.19 + 0.792 i) \epsilon^4 & (-3.09 + 3.54 i) \epsilon^2 & 0.632 - 1.49 \times 10^{-3} i \end{pmatrix}, \quad (39)$$

$$Y^\nu = \epsilon^2 \begin{pmatrix} (1.30 - 9.53 \times 10^{-3} i) \epsilon^2 & (-0.247 - 2.62 \times 10^{-2} i) \epsilon & (-8.42 - 3.26 i) \times 10^{-2} \epsilon \\ (-0.247 - 2.62 \times 10^{-2} i) \epsilon & 0.625 + 1.89 \times 10^{-3} i & 0.540 + 2.99 \times 10^{-3} i \\ (-8.42 - 3.26 i) \times 10^{-2} \epsilon & 0.540 + 2.99 \times 10^{-3} i & 0.593 + 2.62 \times 10^{-3} i \end{pmatrix}. \quad (40)$$

A.3 Formulas for Electric Dipole Moments

We list here the formulas for the electric dipole moments of leptons and quarks in the MSSM from Ref. [10], which we have used in our numerical analysis.

The EDMs of elementary fermions are sum of neutralino, chargino and for quarks gluino contributions which we denote as d_f^N , d_f^C and d_f^G . In addition to these, the quarks receive contributions from chromoelectric and purely gluonic dimension-six operators [35] which we have not considered here, since these effects turn out to be small. The effective EDM operator d_f for a spin- $\frac{1}{2}$ particle is given by

$$\mathcal{L} = -\frac{i}{2} d_f \bar{\psi} \sigma_{\mu\nu} \gamma_5 \psi F^{\mu\nu} \quad (41)$$

The EDM d_f in general has the following components in a supersymmetric theory:

$$\begin{aligned} d_{f_i}^N/e &= \frac{\alpha}{8\pi \sin^2 \theta_W} \sum_{x=1}^6 \sum_{a=1}^4 \text{Im} \left(N_{xa}^{f_i} \right) \frac{M_{\tilde{\chi}_a^0}}{m_{\tilde{f}_x}^2} Q_{\tilde{f}_x} A \left(\frac{M_{\tilde{\chi}_a^0}^2}{m_{\tilde{f}_x}^2} \right), \\ d_u^C/e &= \frac{-\alpha}{8\pi \sin^2 \theta_W} \sum_{x=1}^6 \sum_{b=1}^2 \text{Im} \left(C_{xb}^u \right) \frac{M_{\tilde{\chi}_b^+}}{m_{\tilde{d}_x}^2} \left(B \left(\frac{M_{\tilde{\chi}_b^+}^2}{m_{\tilde{d}_x}^2} \right) - \frac{1}{3} A \left(\frac{M_{\tilde{\chi}_b^+}^2}{m_{\tilde{d}_x}^2} \right) \right), \\ d_d^C/e &= \frac{-\alpha}{8\pi \sin^2 \theta_W} \sum_{x=1}^6 \sum_{b=1}^2 \text{Im} \left(C_{xb}^d \right) \frac{M_{\tilde{\chi}_b^+}}{m_{\tilde{u}_x}^2} \left(\frac{2}{3} A \left(\frac{M_{\tilde{\chi}_b^+}^2}{m_{\tilde{u}_x}^2} \right) - B \left(\frac{M_{\tilde{\chi}_b^+}^2}{m_{\tilde{u}_x}^2} \right) \right), \\ d_{q_i}^G/e &= -\frac{\alpha_s}{3\pi} \sum_{x=1}^6 \text{Im} \left(G_x^{q_i} \right) \frac{M_{\tilde{g}}}{m_{\tilde{q}_x}^2} Q_{\tilde{q}_i} A \left(\frac{M_{\tilde{\chi}_b^+}^2}{m_{\tilde{u}_x}^2} \right), \end{aligned} \quad (42)$$

where

$$\begin{aligned} A(X) &= \frac{1 - X^2 + 2X \log X}{(1 - X)^3}, \\ B(X) &= \frac{3 - 4X + X^2 + 2 \log X}{(1 - X)^3}. \end{aligned} \quad (43)$$

Here $M_{\tilde{\chi}_a^0}$, $M_{\tilde{\chi}_b^+}$ and $M_{\tilde{g}}$ are the neutralino, chargino and the gluino masses respectively. $m_{\tilde{f}_x}^2$ ($x = 1, \dots, 6$) are the eigenvalues of the sfermion mass matrices. The coefficients N_{xa}^f ,

C_{xb}^f and G_x^q are given by

$$\begin{aligned}
N_{xa}^{f_i} &= \left[\sqrt{2} \tan \theta_W Q_{f_i} (O^N)_{1a} U_{i+3,x}^f - K_f (O^N)_{a'a} U_{i,x}^f \right] \\
&\times \left[-\sqrt{2} \left\{ \tan \theta_W (Q_{f_i} - T_{f_i}) (O^N)_{a1} + T_{3f_i} (O^N)_{a2} \right\} U_{i,x}^{f*} \right. \\
&\quad \left. - K_f (O^N)_{a'a} U_{i+3,x}^{f*} \right], \\
C_{xb}^u &= K_u (O_R^C)_{b2}^* U_{1,x}^d \left[(O_L^C)_{b1} U_{4,x}^d - K_d (O_L^C)_{b2} U_{4,x}^d \right]^*, \\
C_{xb}^d &= K_d (O_L^C)_{b2}^* U_{i1}^u \left[(O_R^C)_{b1} U_{1,x}^u - K_u (O_R^C)_{b2} U_{4,x}^u \right]^*, \\
G_x^{q_i} &= U_{i,x}^q U_{i+3,x}^{q*},
\end{aligned} \tag{44}$$

where $K_u = m_u/(\sqrt{2}M_W \sin \beta)$ and $K_{l,d} = m_{l,d}/(\sqrt{2}M_W \cos \beta)$. O^N and O_L^C , O_R^C matrices diagonalize the neutralino and chargino mass matrices respectively. The index a' of O^N in the neutralino contribution formula takes value of 3(4) for $T_{3f} = -\frac{1}{2}(\frac{1}{2})$. We use the naive quark model to estimate the neutron EDM, which is given by

$$d_n = \frac{\eta^E}{3} (4_d - d_u), \tag{45}$$

with the running factor $\eta^E \simeq 1.4$ [11] from the electroweak scale down to hadronic scale ($\simeq 1.19$ GeV).

References

- [1] C.D. Froggatt and H.B. Nielsen, Nucl. Phys. **B147**, 277 (1979).
- [2] M.B. Green and J.H. Schwarz, Phys. Lett. **B149**, 117 (1984); Nucl. Phys. **B255**, 93 (1985); M.B. Green, J.H. Schwarz and P. West, Nucl. Phys. **B254**, 327 (1985).
- [3] L. E. Ibanez, G. G. Ross, Phys. Lett. **B332**, 100 (1994); P. Binetruy and P. Ramond, Phys. Lett. **B350**, 49 (1995); P. Binetruy, S. Lavignac and P. Ramond, Nucl. Phys. **B477**, 353 (1996).
- [4] K.S. Babu and R.N. Mohapatra, Phys. Rev. Lett. **74**, 2418 (1995); Y. Nir, Phys. Lett. **B354**, 107 (1995); E. Dudas, S. Pokorski and C.A. Savoy, Phys. Lett. **B356**, 45 (1995); E. J. Chun, A. Lukas, Phys. Lett. **B387**, 99 (1996); Y. Nir and R. Rattazzi, Phys. Lett. **B382**, 363 (1996); A. H. Chamseddine and H. K. Dreiner, Phys. Lett. **B389**, 533 (1996); K. Choi, E. J. Chun and H. D. Kim, Phys. Lett. **B394**, 89 (1997); Z. Berezhiani and Z. Tavartkiladze, Phys. Lett. **B396**, 150 (1997), Phys. Lett. **B409**, 220 (1997); P. Binetruy, S. Lavignac, S.T. Petcov and P. Ramond, Nucl. Phys. **B496**, 3 (1997); P. Binetruy, E. Dudas, S. Lavignac and C.A. Savoy, Phys. Lett. **B422**, 171 (1998); J. K. Elwood, N. Irges and P. Ramond, Phys. Rev. Lett. **81**, 5064 (1998); Y. Grossman, Y. Nir and Y. Shadmi, JHEP **9810**, 007 (1998); G. Altarelli and F. Feruglio, JHEP **9811**, 021 (1998), Phys. Rept. **320**, 295 (1999); Q. Shafi and Z. Tavartkiladze, Phys. Lett. **B451**, 129 (1999), Phys. Lett. **B482**, 145 (2000); G. Eyal, Phys. Lett. **B461**, 71 (1999); M. E. Gomez, G. K. Leontaris, S. Lola and J. D. Vergados, Phys. Rev. **D59**, 116009 (1999); K. Choi, K. Hwang and E. J. Chun, Phys. Rev. **D60**, 031301 (1999); J. Feng and Y. Nir, Phys. Rev. **D61**, 113005 (2000); A.S. Joshipura, R. Vaidya and S.K. Vempati, Phys. Rev. **D62**, 093020 (2000); M.S. Berger, K. Siyeon, Phys. Rev. **D62**, 033004 (2000), Phys. Rev. **D64**, 053006 (2001); N. Maekawa, Prog. Theor. Phys. **106**, 401 (2001); J. Sato and K. Tobe, Phys. Rev. **D63**, 116010 (2001); M. Tanimoto, Phys. Lett. **B501**, 231 (2001); I. Gogoladze and A. Perez-Lorenzana, Phys. Rev. **D65**, 095011 (2002); I. Jack, D.R.T. Jones and R. Wild, Phys. Lett. **B535**, 193 (2002); T. Ohlsson and G. Seidl, Nucl. Phys. **B643**, 247 (2002); S.M. Barr and I. Dorsner, Phys. Rev. **D65**, 095004 (2002).
- [5] T. Kobayashi, H. Nakano, H. Terao and K. Yoshioka, Prog. Theor. Phys. **110**, 247 (2003); K.S. Babu, I. Gogoladze and K. Wang, Nucl. Phys. **B660**, 322 (2003); H.K.

- Dreiner, M. Thormeier, arXiv:hep-ph/0305270; H.K. Dreiner, H. Murayama and M. Thormeier, arXiv:hep-ph/0312012.
- [6] K.S. Babu, Ts. Enkhbat and I. Gogoladze, Nucl. Phys. **B678**, 233 (2004).
 - [7] For a recent review see N. Fortson, P. Sandars and S. Barr, Phys. Today **56N6**, 33 (2003).
 - [8] J.R. Ellis and D.V. Nanopoulos, Phys. Lett. **B110**, 44 (1982); J.R. Ellis, S. Ferrara and D.V. Nanopoulos, Phys. Lett. **B114**, 231 (1982); W. Buchmuller and D. Wyler, Phys. Lett. **B121**, 321 (1983); J. Polchinski, Phys. Lett. **B125**, 393 (1983).
 - [9] F. del Aguila, M.B. Gavela, J.A. Grifols and A. Mendez, Phys. Lett. **B126**, 71 (1983), Erratum-ibid. **B129** 473 (1983); E. Franco and M. L. Mangano, Phys. Lett. **B135**, 445 (1984); P. Nath, Phys. Rev. Lett. **66**, 2565 (1991); Y. Kizukuri and N. Oshimo, Phys. Rev. **D45**, 1806 (1992); R. Garisto and G. L. Kane, arXiv:hep-ph/9302282; C. Hamzaoui and M.E. Pospelov, Phys. Lett. **B357**, 616 (1995); T. Inui, Y. Mimura, N. Sakai and T. Sasaki, Nucl. Phys. **B449**, 49 (1995); T. Falk and K.A. Olive, Phys. Lett. **375**, 196 (1996); T. Falk, K.A. Olive and M. Pospelov, Nucl. Phys. **B560**, 3 (1999); D. Chang, W. Y. Keung and A. Pilaftsis, Phys. Rev. Lett. **82**, 900 (1999) [Erratum-ibid. **83**, 3972 (1999)]; D. A. Demir, O. Lebedev, K. A. Olive, M. Pospelov and A. Ritz, Nucl. Phys. B **680**, 339 (2004).
 - [10] T. Ibrahim and P. Nath, Phys. Rev. **D57**, 478 (1997); Erratum-*ibid.* **D58**, 019901 (1998); Erratum-*ibid.* **D60** 079903 (1999); Erratum-*ibid.* **D60** 119901 (1999); Phys. Rev. **D58**, 111301 (1998); Erratum-*ibid.* **D60**, 099902 (1999); Phys. Lett. **418**, 98 (1998); Phys. Rev. **D61**, 093004 (2000).
 - [11] R. Arnowitt, J.L. Lopez and D.V. Nanopoulos, Phys. Rev. **D42**, 2423 (1990).
 - [12] V.D. Barger, T. Falk, Tao Han, J. Jiang, T. Li and T. Plehn, Phys. Rev. **D64**, 056007 (2001); A. Pilaftsis, Nucl. Phys. **B644**, 263 (2002); A. Bartl, W. Majerotto, W. Porod and D. Wyler, Phys. Rev. **D68**, 053005 (2003).
 - [13] K.S. Babu, B. Dutta and R.N. Mohapatra, Phys. Rev. Lett. **85** 5064 (2000); E. Accomando, R. Arnowitt and B. Dutta, Phys. Rev. **D61**, 115003 (2000); K.S. Babu, S.M. Barr and I. Dorsner, Phys. Rev. **D64**, 053009 (2001); S. Abel, S. Khalil and O. Lebedev, Nucl. Phys. **B606**, 151 (2001).

- [14] J. Ellis, J. Hisano, M. Raidal and Y. Shimizu, Phys. Lett. **B528**, 86 (2002).
- [15] B.C. Regan, E.D. Commins, C.J. Schmidt and D. DeMille, Phys. Rev.Lett. **88**, 071805 (2002).
- [16] D. Kawall, F. Bay, S. Bickman, Y. Jiang and D. DeMille, Phys. Rev. Lett. **92**, 133007 (2004).
- [17] S.K. Lamoreaux, Talk at “Lepton–Moments”, Cape Cod, 9–12 June 2003.
- [18] Y.K. Semertzidis et al, Int. J. Mod. Phys. **A16S1B**, 690 (2001).
- [19] P.G. Harris et al., Phys. Rev. Lett. **82**, 904 (1999).
- [20] See for example, T. Soldner, arXiv:hep-ex/0405062.
- [21] I. Masina, Nucl. Phys. B **671**, 432 (2003).
- [22] Y. Farzan and M.E. Peskin, arXiv:hep-ph/0405214.
- [23] F. Borzumati and A. Masiero, Phys. Rev. Lett. **57**, 961 (1986); L. J. Hall, V. A. Kostelecky and S. Raby, Nucl. Phys. B **267**, 415 (1986); S. Dimopoulos and L. J. Hall, Phys. Lett. B **344**, 185 (1995).
- [24] M. Dine, N. Seiberg and E. Witten, Nucl. Phys. **B289**, 589 (1987); J. Atick, L. Dixon and A. Sen, Nucl. Phys. **B292**, 109 (1987).
- [25] K. S. Babu and S. M. Barr, Phys. Lett. B **381**, 202 (1996); C. H. Albright, K. S. Babu and S. M. Barr, Phys. Rev. Lett. **81**, 1167 (1998); T. Yanagida and J. Sato, Nucl. Phys. Proc. Suppl. **77**, 293 (1999); N. Irges, S. Lavignac and P. Ramond, Phys. Rev. D **58**, 035003 (1998);
- [26] P. Ginsparg, Phys. Lett. **B197**, 139 (1987); V. S. Kaplunovsky, Nucl. Phys. **B307**, 145 (1988), Erratum-*ibid.* **B382**, 436 (1992);
- [27] H. K. Dreiner, H. Murayama and M. Thormeier, arXiv:hep-ph/0312012; M. Cvetič, L. L. Everett and J. Wang, Phys. Rev. **D59**, 107901 (1999).
- [28] E. Witten, Nucl. Phys. **B471**, 135 (1996).
- [29] See for example, J. Ellis, T. Falk, K. Olive and M. Srednicki, Astropart. Phys. **13**, 181 (2000); R. Arnowitt, B. Dutta and Y. Santoso, Nucl. Phys. **B606**, 59 (2001).

- [30] See for example, H. Baer, C. Balazs, A. Belyaev and J. O’Farrill, JCAP **0309**, 007 (2003).
- [31] M.V. Romalis, W.C. Griffith and E.N. Fortson, Phys. Rev. Lett. **86**, 2505 (2001).
- [32] J. Hisano and Y. Shimizu, Phys. Lett. **B581**, 224 (2004); M. Endo, M. Kakizaki and M. Yamaguchi, arXiv:hep-ph/0311072.
- [33] See for example J. Gasser and H. Leutwyler, Phys. Rept. **87**, 77 (1982).
- [34] S.P. Martin, Phys. Rev. **D61**, 035004 (2000).
- [35] S. Weinberg, Phys. Rev. Lett. **63**, 2333 (1989); E. Braaten, C.S. Li and T.C. Yuan, *ibid.* **64**, 1709 (1990); J. Dai, H. Dykstra, R.G. Leigh, S. Paban and D.A. Dicus, Phys. Lett. **B237**, 216 (1991).