

# Decisive role of fragmentation functions in hard hadron production

Xiaofei Zhang\* and George Fai†

Center for Nuclear Research, Department of Physics, Kent State University  
Kent, Ohio 44242, USA

Péter Lévai‡

KFKI Research Institute for Particle and Nuclear Physics, P.O. Box 49, Budapest 1525, Hungary

It is demonstrated that the fragmentation functions at large momentum fraction play a key role in hard hadron production from relativistic proton-proton collisions. We find that this region of the fragmentation functions is not strongly constrained by the electron-positron data. This freedom can be used (together with the transverse momentum distribution of partons) to reproduce hard pion-to-proton ratio data in relativistic proton-proton collisions.

PACS Numbers: 25.75-q, 13.85.-t, 13.87.Fh

Hadron spectra at large transverse momentum ( $p_T$ ), where perturbative Quantum Chromodynamics (pQCD) has good predictive power, are very important for our understanding of the physics at the Relativistic Heavy Ion Collider (RHIC) and at the planned Large Hadron Collider (LHC). Various experiments at these colliders focus on hard (high  $p_T$ ) hadron spectra. Jet “tomography” (the study of the strongly-interacting medium via energy loss of hard partons) has been proposed to detect the quark-gluon plasma (QGP), using high- $p_T$  hadron production [1,2].

Suppression of total charged hadron production in  $Au + Au$  collisions relative to a nucleon-nucleon reference is reported at RHIC [3,4]. However, for the proton-to-pion ( $p/\pi$ ) ratio the PHENIX experiment reports an anomalous enhancement in  $Au + Au$  collisions at  $\sqrt{s} = 130$  GeV [5]. An explanation for the  $p/\pi$  enhancement was proposed recently, combining pQCD with soft physics and jet quenching [6]. It should be kept in mind in this context that, while pQCD is quite successful for total charged hadron ( $h^+ + h^-$ ) and pion production at large  $p_T$  in  $pp$  collisions, proton production in  $pp$  is not well understood using the language of pQCD. In fact, pQCD underestimates the  $p/\pi^+$  ratio by a factor of 3-10 in  $pp$  collisions (see Fig. 3(a) of this work for  $\sqrt{s} = 27.4$  GeV, and e.g. Ref. [6] for Tevatron energy).

In this Letter we look into how pQCD is used to calculate  $p_T$  spectra in  $pp$  collisions. We focus on the role of a non-perturbative ingredient, the *fragmentation function* (obtained by fitting data) in the production of hadronic final states. Most of the information included in the fits

comes from  $h^+ + h^-$  data. The fragmentation function (FF) of pions is studied in some detail. Less direct information is available on kaons, and the FF of protons is even less well-known. In the following, we concentrate on the proton FF as an example of the role of the FF in the hadroproduction of hard particles. We find (for all types of hadrons) that the value of the FF in a region of phase space where it is least constrained plays a decisive role for hadron production at RHIC and LHC.

To predict the  $p_T$  spectra of final state hadrons in the framework of pQCD, perturbative partonic cross sections need to be convoluted with parton distribution functions (PDF-s) and fragmentation functions (FF-s) according to the factorization theorem [7]. Perturbative QCD has nothing to say about the details of FF-s, apart from describing their scale evolution. The FF-s are assumed to be *universal*, meaning that once extracted from a limited set of data via a fitting procedure, they can then be used with predictive power in other reactions [8–11]. The situation is conceptually identical to that of the PDF-s. We will work with this formalism in the present paper. As an alternative, phenomenological models (e.g. string or cluster models) can of course be implemented in Monte Carlo programs [12,13].

The available fragmentation functions are obtained by fitting mostly  $e^+e^-$  data. The FF-s extracted this way are preferred to using information also from  $pp$  ( $p\bar{p}$ ) data to avoid the complication introduced by  $k_T$  smearing [14,15] in the latter case. Note, however, that the phase space for hadronic collisions is different from that of  $e^+e^-$  reactions. This manifests itself in different values for  $z$ ,

\*electronic mail: xiaofei@cnr4.physics.kent.edu

†electronic mail: fai@cnr4.physics.kent.edu

‡electronic mail: plevai@rmki.kfki.hu

the momentum fraction of the fragmenting parton carried by the final hadron. In order to study the role of different regions of  $z$  in the FF, we define the ratio  $R_z$  as

$$R_z(p_T) = \int_0^z dz' \frac{d\sigma}{p_T dp_T dz'} \bigg/ \int_0^1 dz' \frac{d\sigma}{p_T dp_T dz'} \quad , \quad (1)$$

where the cross section  $d\sigma/(p_T dp_T dz)$  is differential in  $p_T$  and in  $z$ , and the ratio depends on the upper limit of the integration in the numerator.

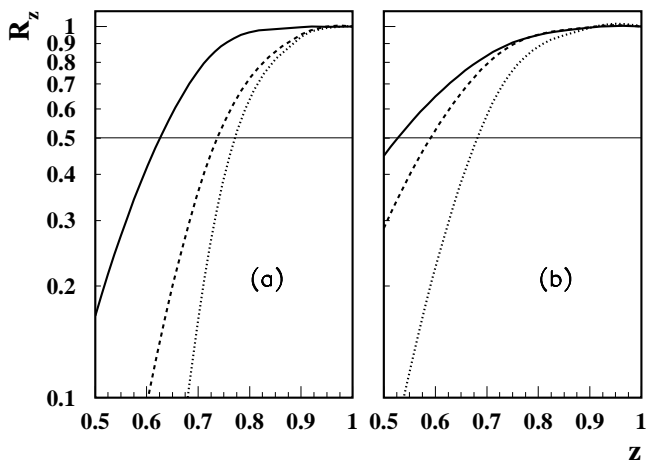


FIG. 1. The ratio  $R_z(p_T)$  defined in Eq. (1) as a function of  $z$  for different  $p_T$  values (a) at  $\sqrt{s} = 27.4$  GeV with  $p_T = 2$  GeV (solid line),  $p_T = 4$  GeV (dashed), and  $p_T = 6$  GeV (dotted), and (b) at  $\sqrt{s} = 130$  GeV with  $p_T = 4$  GeV (solid),  $p_T = 8$  GeV (dashed), and  $p_T = 16$  GeV (dotted).

Figure 1 displays  $R_z(p_T)$  as a function of  $z$  for three different values of  $p_T$  in the case of proton production in  $pp$  collisions at center-of-mass (cm) energies  $\sqrt{s} = 27.4$  GeV (part (a)) and  $\sqrt{s} = 130$  GeV (part (b)). In Fig. 1(a) we show  $p_T = 2$  GeV (solid line), 4 GeV (dashed) and 6 GeV (dotted). In Fig. 1(b), where the higher cm energy allows higher  $p_T$  values, the solid line corresponds to  $p_T = 4$  GeV, dashed means  $p_T = 8$  GeV, and dotted represents  $p_T = 16$  GeV. It can be read off from Fig. 1(a) that when  $p_T = 4$  GeV, about 90% of the cross section comes from the contribution of  $z > 0.6$  at  $\sqrt{s} = 27.4$  GeV. When  $p_T = 6$  GeV, 90% of the cross section arises from  $z > 0.7$ . Fig. 1(b) shows that at  $\sqrt{s} = 130$  GeV, when  $p_T = 4$  GeV, approximately 60% of the cross section comes from the contribution of  $z > 0.5$ ; when  $p_T = 8$  (16) GeV, 70% (95%) of the cross section is from  $z > 0.5$ .

In summary, the large  $z$  part of the fragmentation function dominates the proton production cross section in hadronic collisions. When  $p_T$  increases, the effect becomes even more pronounced. This conclusion is consistent with results for Drell-Yan processes [16].

The above results depend on the shape of the FF. If the corresponding FF-s fall less steeply (are “harder”) than the KKP proton FF-s, the dominance of the large  $z$  region is even more significant. Thus, the above effect is

also very important for the hadroproduction of pions and kaons, which have harder FF-s. Let us examine, therefore, what kind of constraints are placed on the FF-s in the large  $z$  region by  $e^+e^-$  data.

In  $e^+e^-$  collisions, the hadron production cross section (differential in incoming momentum fraction  $x$ ) is given by [8]

$$\frac{d\sigma^h}{dx} = \sum_a \int_x^1 \frac{dz}{z} \frac{d\hat{\sigma}_a}{dy}(y, \mu_F, \mu_R) D_a^h(z, \mu_F) \quad , \quad (2)$$

where  $d\hat{\sigma}_a/dy$  is the differential cross section of a partonic sub-process producing parton  $a$  (as a function of  $y = x/z$ , of the factorization scale  $\mu_F$ , and of the renormalization scale  $\mu_R$ ), and  $D_a^h(z, \mu_F)$  is the FF for parton  $a$  to fragment into hadron  $h$  with momentum fraction  $z$ . The contributions from different partons (quarks of flavor  $i$  and gluons  $g$ ) are summed over.

Through next-to-leading order (NLO), in the  $\overline{MS}$  scheme, the partonic sub-process cross section for quark flavor  $i$  can be written as [8]

$$\frac{d\hat{\sigma}_{q_i}}{dy} = \sigma_0 N_c e_{q_i}^2 \left[ \delta(1-y) + \frac{\alpha_s(\mu_R^2)}{2\pi} \left( P_{qq}^{0,T}(y) \ln \frac{s}{\mu_F^2} + K_q^T(y) + K_q^L(y) \right) \right] \quad , \quad (3)$$

where  $\sigma_0$  is the corresponding total cross section for  $e^+e^- \rightarrow \gamma^* \rightarrow \mu^+\mu^-$ ,  $N_c$  is the number of colors,  $e_{q_i}$  is the charge of the quark,  $\alpha_s$  is the strong coupling constant, and the interested reader is referred to [8] for the functions  $P$  and  $K$ . The corresponding expression including the  $Z^0$  contribution is similar, but more complicated due to the weak coupling of the  $Z^0$  [17].

For gluons,

$$\frac{d\hat{\sigma}_g}{dy} = \sigma_0 N_c \sum_{i=1}^2 N_f e_{q_i}^2 \frac{\alpha_s(\mu_R^2)}{2\pi} \times \left( P_{gg}^{0,T}(y) \ln \frac{s}{\mu_F^2} + K_g^T(y) + K_g^L(y) \right) \quad , \quad (4)$$

in a similar notation ( $N_f$  is the number of active flavors).

The usual parameterization of the fragmentation functions at an input scale  $\mu_0$  is [8–11]

$$D(z, \mu_0^2) = N z^\alpha (1-z)^\beta \quad , \quad (5)$$

where  $\alpha$  and  $\beta$  are fixed by fitting to a given set of data. The parameter  $\alpha$  describes the behavior of the FF in the small  $z$  region, while  $\beta$  determines the behavior in the large  $z$  region. The FF-s are not as well studied as the PDF-s. The KKP fragmentation functions [9] provide one of the few sets that contain FF-s for protons. Since we are particularly interested in proton production, we will use KKP FF-s [9] in the following calculations. Figure 2 illustrates how arbitrary changes in the value of  $\beta$  modify the proton FF-s in  $e^+e^-$  collisions in the large  $z$

region, and how these modifications influence the agreement with the experimental data at  $\sqrt{s} = 91$  GeV [18].

In the leading order approximation, one has  $x = z$ . Therefore, at sufficiently high cm energies,  $e^+e^-$  data points at large  $x$  should constrain the fragmentation function at large  $z$ . It can be seen from Fig. 2 that the number of available data points at large  $x$  is quite limited, and that the uncertainty associated with the highest- $x$  point in particular is rather large. This is not surprising, since this point is close to the phase space limit of the experiment. Since there is no reason to expect that a NLO calculation would change the state of affairs at the high energies considered here, we use the leading order pQCD results in the following discussion. We use  $\mu_F = \sqrt{s}$  (this sets the log terms in (3) and (4) to zero).

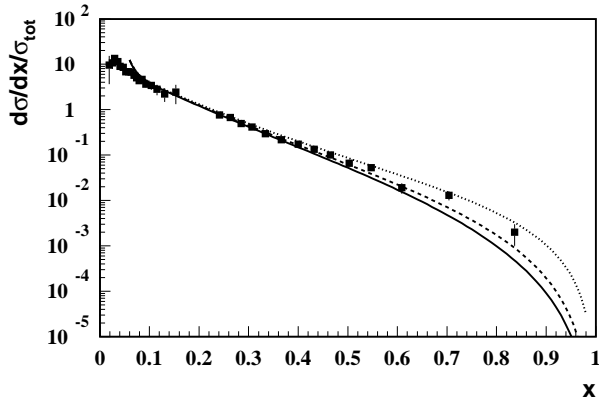


FIG. 2. Perturbative QCD calculations using FF-s with different large  $z$  behavior compared to  $e^+e^-$  data at  $\sqrt{s} = 91$  GeV [18]. The solid line is the result with  $\beta = \beta_{KKP}$  [9]. The dashed (dotted) line represents  $\beta = 0.8\beta_{KKP}$  ( $\beta = 0.5\beta_{KKP}$ ) for modified  $u, d$  ( $\bar{u}, \bar{d}$ ) quark and gluon FF-s.

Figure 2 illustrates that there is significant freedom in the choice of the large  $z$  behavior of FF-s based on  $e^+e^-$  experiments. To clearly display the point that these data can be fitted by FF-s being very different in the large  $z$  region, we show the cross section calculated with the KKP value [9] of  $\beta$  in Eq. (5) (solid line), together with results with  $\beta = 0.8\beta_{KKP}$  (dashed) and  $\beta = 0.5\beta_{KKP}$ . We conclude from Fig. 2 that taking  $\beta = 0.8\beta_{KKP}$  does not change the quality of the fit to the  $e^+e^-$  data at this energy. It is also clear from the above discussion, how different parameterizations of FF-s [8–11] can be rather different in the large  $z$  region even for  $h^+ + h^-$  fragmentation (the FF-s studied in most detail).

The situation concerning gluon FF-s at large  $z$  is even less certain than it is for quarks. The contribution of gluon fragmentation to the  $e^+e^-$  hadron production cross section appears only as a NLO correction. In hadronic collision, the contribution from gluon processes is much more important than in  $e^+e^-$  [16]. Since the probability of finding a gluon in the proton (the gluon PDF) increases

rapidly as  $x \sim 2p_T/\sqrt{s}$  decreases, gluon fragmentation plays an amplified role at RHIC and LHC energies, compared to fixed target energies. It is thus very important to note that the large  $z$  gluon FF for  $h^+ + h^-$  obtained including some  $pp$  data can be an order of magnitude larger than the one not including  $pp$  information [11].

As we have seen, the  $e^+e^-$  data do not strongly constrain the FF-s in the large  $z$  region. It is therefore felt that one has some freedom to fit the proton  $p_T$  spectra in  $pp$  collisions by modifying the large  $z$  behavior of the proton fragmentation functions. To illustrate this idea, we compare the results for the  $p/\pi^+$  ratio calculated using the KKP form of the proton FF-s, but varying the value of the parameter  $\beta$ . In addition, the transverse momentum distribution of the partons in the proton needs to be taken into account in a more complete calculation. As long as no first-principles treatment of this effect is available, the width of the transverse-momentum distribution ( $\langle k_T^2 \rangle$ ) provides another phenomenologically adjustable parameter.

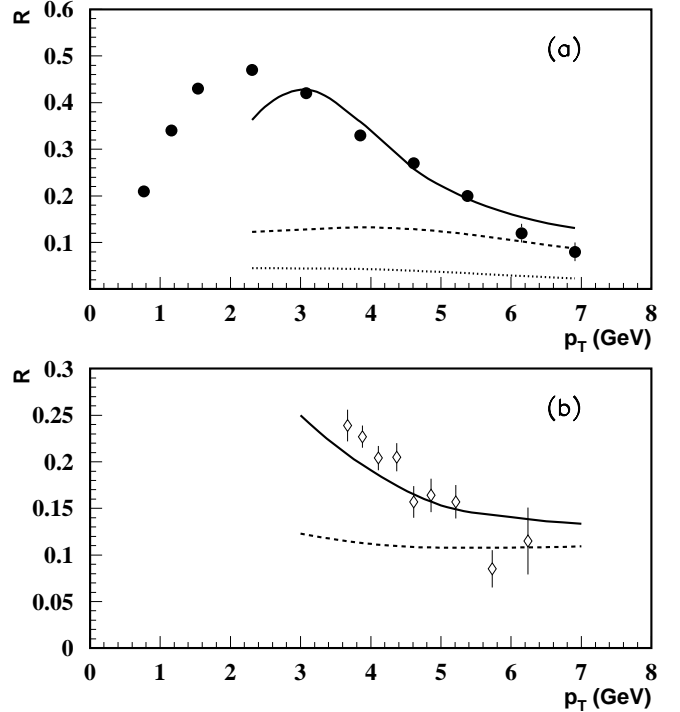


FIG. 3. Comparison of  $p/\pi$  ratio data and pQCD results in  $pp$  collisions: (a) at  $\sqrt{s} = 27.4$  GeV (dotted line is  $\beta = \beta_{KKP}$ , dashed is  $\beta = 0.8\beta_{KKP}$ , solid line is calculated with different  $\langle k_T^2 \rangle$  values for the pion and the proton as described in the text; data are from Ref. [19]), (b) at  $\sqrt{s} = 61$  GeV (ISR data [22]) and prediction for RHIC at  $\sqrt{s} = 130$  GeV (dashed line).

Figure 3 demonstrates that the remaining pQCD freedom represented by the above parameters may be sufficient to achieve a better description of the available data on  $p/\pi^+$  ratios, without invoking any other mechanism. Our goal here is not to fit the data; Fig. 3 serves only as

an illustration. The dotted line in Fig. 3(a) shows that the calculated  $R = p/\pi^+$  ratio using the original KKP proton FF-s underestimates the data (dots) [19] at  $\sqrt{s} = 27.4$  GeV by up to a factor of 10. However, if we set  $\beta = 0.8\beta_{KKP}$  in the proton FF (dashed line), the pQCD result for the  $p/\pi^+$  ratio comes close to the experimental data for  $p_T > 6$  GeV. In the above calculation, we used  $\langle k_T^2 \rangle = 0.9$  GeV<sup>2</sup> for both proton and pion production. However, it is not clear that the input  $\langle k_T^2 \rangle$  for proton and pion production needs to be identical. Due to the large mass of the proton, the effective  $\hat{s}$  (the energy involved in the partonic cross section) is larger for proton production than for pion production at the same  $p_T$ . Large  $\hat{s}$  leads to more room for a dynamical intrinsic  $k_T$ , just like in the Drell-Yan case, where the larger  $Q^2$  of the lepton pair leads to a larger  $k_T^2$ . Therefore it is conceivable that a larger input  $\langle k_T^2 \rangle$  is needed for proton production than for pion production [20].

Using  $\langle k_T^2 \rangle_p = 2.6$  GeV<sup>2</sup> for the proton and keeping the value  $\langle k_T^2 \rangle_\pi = 0.9$  GeV<sup>2</sup> for the pion in the calculation, we obtain the solid line in Fig. 3(a) for the  $p/\pi^+$  ratio in  $pp$  collisions. It is fair to say that the result of this calculation is in satisfactory agreement with the data for  $p_T \gtrsim 3$  GeV. (Below  $p_T \approx 2$ -3 GeV pQCD is not considered reliable, and non-perturbative effects may become important [21].) We obtain similar results comparing to data at  $\sqrt{s} = 38.8$  GeV.

In Fig. 3(b) we explore the energy dependence of the above proposition. Here, the solid line is the result of a pQCD calculation for the  $p/\pi^+$  ratio in  $pp$  collisions at  $\sqrt{s} = 61$  GeV, with  $\beta = 0.8\beta_{KKP}$  and  $\langle k_T^2 \rangle_p = 3$  GeV<sup>2</sup> (while keeping  $\langle k_T^2 \rangle_\pi$  constant). The calculated results are compared to ISR data (open symbols) [22]. We also give the prediction for RHIC energy,  $\sqrt{s} = 130$  GeV, with  $\langle k_T^2 \rangle_p = 3$  GeV<sup>2</sup> (dashed line).

The main purpose of this paper is to call attention to the importance of the behavior of fragmentation functions in the large  $z$  region for hard hadron production. Recently, similar ideas were considered for bottom hadroproduction at the Tevatron in terms of the moments of the fragmentation function (higher moments emphasizing the importance of large  $z$ ) [23].

In conclusion, since the large  $z$  details of the fragmentation functions are very important for pQCD predictions of high  $p_T$  hadron production in both  $pp$  and  $AA$  collisions at RHIC and LHC, a comprehensive study of these fragmentation functions with particular attention to the large  $z$  region is strongly warranted. Additional complications not addressed in the present note include e.g. the effect of changing  $\beta$  on the scale dependence, a first-principles treatment of the transverse momentum degree of freedom, and various nuclear effects. These are left for

future work. It appears that available  $p/\pi$  ratios from  $pp$  collisions at high  $p_T$  can be reproduced by adjusting the large  $z$  behavior of the fragmentation functions and the width of transverse momentum distributions.

We are grateful to M. Gyulassy, S. Kretzer, and J. W. Qiu for stimulating discussions. This work was supported in part by the U.S. DOE under DE-FG02-86ER-40251, by the NSF under INT-0000211, and by Hungarian OTKA under T025579 and T032796.

- 
- [1] M. Gyulassy, P. Levai, I. Vitev, nucl-th/0112071
  - [2] E. Wang and X.-N. Wang, hep-ph/0202105.
  - [3] K. Adcox *et al.*, Phys. Rev. Lett. **88**, 022301 (2002).
  - [4] J. Harris, Nucl. Phys. A698, 64c (2002).
  - [5] K. Adcox *et al.*, nucl-ex/0112006.
  - [6] I. Vitev and M. Gyulassy, Phys. Rev. C **65**, 041902 (2002).
  - [7] R.D. Field, *Applications of Perturbative QCD*, Addison-Wesley, 1995.
  - [8] J. Binnewies, B.A. Kniehl, and G. Kramer, Z. Phys. C **65**, 471 (1995).
  - [9] B.A. Kniehl, G. Kramer, and B. Pötter, Nucl. Phys. B **597**, 337 (2001).
  - [10] S. Kretzer, E. Leader, and E. Christova, Eur. Phys. J. C **22**, 269, (2001).
  - [11] L. Bourhis, M. Fontannaz, J.P. Guillet, and M. Werlen Eur.Phys.J.C **19**, 89 (2001).
  - [12] G. Marchesini *et al.*, Comp. Phys. **67**, 465 (1992); T. Sjostrand, Comp. Phys. **82**, 74 (1994); S. Chun and C. Buchanan, Phys. Rep. **292**, 239 (1998).
  - [13] X.-N. Wang and M. Gyulassy, Phys. Rev. Lett. **68**, 1480 (1992).
  - [14] J.F. Owens, Rev. Mod. Phys. **59**, 465 (1987).
  - [15] Y. Zhang, G. Fai, G. Papp, G.G. Barnafoldi, and P. Levai, Phys. Rev. C **65**, 034903 (2002).
  - [16] E. Berger, J. W. Qiu, and X. F. Zhang, Phys. Rev. **D65**, 034006 (2002).
  - [17] P. J. Rijken and W. L. van Neerven, Nucl. Phys. **B487**, 233 (1997).
  - [18] K. Abe, *et al.*, (SLD collaboration), Phys. Rev. **D59**, 052001 (1999).
  - [19] D. Antreasyan, *et al.*, Phys. Rev. **D19**, 764 (1979).
  - [20] J.W. Qiu and X.F. Zhang, Phys. Rev. Lett. **86**, 2724 (2001); Phys. Rev. D **63**, 114011 (2001).
  - [21] C. Adler *et al.*, Phys. Rev. Lett. **87**, 112303 (2001); G. C. Rossi and G. Veneziano, Phys. Rep. **63**, 153 (1980); D. Kharzeev, Phys. Lett. **B 378**, 238 (1996).
  - [22] A. Breakstone *et al.*, Z. Phys. C **36**, 567 (1987).
  - [23] M. Cacciari and P. Nason, hep-ph/0204025.