Probing Non-Standard Couplings of Neutrinos at the Borexino Detector

Zurab Berezhiani a,b,1 , R. S. Raghavan c,2 and Anna Rossi d,3

^a Dipartimento di Fisica, Università di L'Aquila, I-67010 Coppito, AQ, and INFN, Laboratori Nazionali del Gran Sasso, I-67010 Assergi, AQ, Italy

^b The Andronikashvili Institute of Physics, Georgian Academy of Sciences,

380077 Tbilisi, Georgia

^c Bell Laboratories, Lucent Technologies, Murray Hill, New Jersey 07974.

^d Dipartimento di Fisica, Università di Padova and INFN Sezione di Padova, I-35131 Padova, Italy.

Abstract

The present experimental status does not exclude weak-strength non-standard interactions of neutrinos with electrons. These interactions can be revealed in solar neutrino experiments. Our discussion covers several aspects related to this issue. First, we perform an analysis of the Super Kamiokande and SNO data to investigate their sensitivity to such interactions. In particular, we show that the ν_e oscillation into sterile neutrinos can be still allowed if ν_e has extra interactions of the proper strength. Second, we suggest that the Borexino detector can provide good signatures for these non-standard interactions. Indeed, in Borexino the shape of the recoil electron spectrum from the $\nu e \rightarrow \nu e$ scattering essentially does not depend on the solar neutrino conversion details, since most of the signal comes from the mono-energetic ⁷Be neutrinos. Hence, the partial conversion of solar ν_e into a a nearly equal mixture of ν_{μ} and ν_{τ} , as is indicated by the atmospheric neutrino data, offers the chance to test extra interactions of ν_{τ} , or of ν_e itself.

¹ E-mail address: berezhiani@fe.infn.it

² E-mail address: raju@physics.bell-labs.com

³ E-mail address: arossi@pd.infn.it

1 Introduction

The present experimental data on solar and atmospheric neutrinos provide a compelling evidence that neutrinos are massive and mixed. In particular, in the context of three standard neutrino states $\nu_{e,\mu,\tau}$, the following paradigm arises for their mixing and mass pattern:

(i) the $\nu_{\mu} \rightarrow \nu_{\tau}$ oscillation is the dominant mechanism for the atmospheric neutrino anomaly (ANA) [1]; ν_{μ} and ν_{τ} are nearly maximally mixed, $\theta_{23} \sim 45^{\circ}$, and $\delta m_{23}^2 \equiv \delta m_{\rm atm}^2 \sim 3 \times 10^{-3} {\rm eV}^2$;

(ii) the solar neutrino anomaly (SNA) can be interpreted in terms of the conversion $\nu_e \rightarrow \nu_a$, with ν_a being ν_{μ} or ν_{τ} or a combination of them. This fact is clearly confirmed by the combined results of the Super-Kamiokande (SK) [2] and the Sudbury Neutrino Observatory (SNO) [3]. The concrete oscillation scheme is less clear and different conversion mechanisms can be invoked. Namely, the ν_e and ν_a states can be either strongly or tinily mixed, $25^{\circ} \leq \theta_{12} \leq 60^{\circ}$ or $\theta_{12} \sim 2^{\circ}$, depending on the specific solution adopted, with a corresponding $\delta m_{12}^2 = \delta m_{sol}^2$ ranging from 10^{-12} up to 10^{-4} eV^2 [4, 5];

(iii) the combined analysis of the atmospheric and solar neutrino data points to a small 13 mixing, $\theta_{13} \leq 0.1$, which is also in agreement with the data of the CHOOZ experiment [6].

In this view, the lepton mixing matrix V connecting the neutrino flavour eigenstates $(\nu_e, \nu_\mu, \nu_\tau)$ with the mass eigenstates (ν_1, ν_2, ν_3) , viz. $\nu_\alpha = V_{\alpha i}\nu_i$, can be presented as:

$$V = \begin{pmatrix} c_{12} & s_{12} & 0\\ -s_{12}c_{23} & c_{12}c_{23} & s_{23}\\ s_{12}s_{23} & -c_{12}s_{23} & c_{23} \end{pmatrix}, \quad (\alpha = e, \mu, \tau, i = 1, 2, 3), \tag{1}$$

where $s_{ij} = \sin \theta_{ij}$, $c_{ij} = \cos \theta_{ij}$, and $s_{13} = 0$ has been assumed. Hence, ν_e is mixed with a combination $\nu_a = (c_{23}\nu_\mu - s_{23}\nu_\tau) \simeq \frac{1}{\sqrt{2}}(\nu_\mu - \nu_\tau)$, which means that solar neutrinos are converted into a nearly equal mixture of ν_μ and ν_τ . In this way, the Sun appears to be a copious source of both *muon* and *tau* neutrinos. However, the solar neutrino detectors are not sensitive to the ν_μ and ν_τ fraction individually, since in the framework of the Standard Model (SM) the neutral current (NC) interactions of these states are indistinguishable. In particular, experiments like SK which detect the $\nu_a e$ elastic-scattering, should not be sensitive to the mixing angle θ_{23} .

However, the present experimental limits still allow neutrinos to have some extra (and not necessarily flavour-universal) interactions with the electrons or nucleons. It is very interesting that recently some hint for 'non-standard' physics of neutrinos has shown up. Namely, the NuTeV results on the determination of electroweak parameters show a discrepancy with the SM expectation that suggests that muon neutrinos have some non-standard couplings with quarks [7]. Therefore, the occurrence of extra non-standard (NS) interactions of neutrinos with the matter constituents is an open issue which in our opinion deserves some attention.

The present experimental data exclude that ν_{μ} can have extra NS couplings, at least in the range of sensitivity of the solar neutrino detectors. However, ν_e and ν_{τ} are still "experimentally" allowed to have significant NS interactions, with strength comparable to the Fermi constant G_F (for a recent analysis, see [8]). For example, extra interactions of ν_{τ} could differentiate its contribution from that of ν_{μ} and thus could allow to 'identify' the flavour content of ν_a in solar neutrino experiments (or, in other words, to test the large $\nu_{\mu} - \nu_{\tau}$ mixing angle required by atmospheric neutrinos). Their impact on the detection cross section of "solar" ν_{τ} 's was discussed in ref. [9] some years ago in the context of the long wavelength oscillation solution to the SNA. In the context of other solutions, one should bear in mind that non-standard (flavour-diagonal or flavour-changing) interactions of ν_e or ν_{τ} would also affect the neutrino oscillations in matter [10]. Their possible implications for solar neutrinos have been discussed long ago [11, 12, 13]. (For a more recent analysis, see for example [14].)

In the present paper we concentrate on the NS interactions of neutrinos with electrons and discuss their implications for solar neutrino experiments. We also discuss another nonstandard possibility, namely the existence of a light sterile neutrino ν_s which is mixed to ordinary neutrinos. In this case the solar ν_e could oscillate into some state ν' which is a mixture of $\nu_{\mu,\tau}$ and ν_s . In the standard picture, the comparison between the charged-current (CC) measurements performed by SNO and the SK data strongly disfavours SNA solutions due to the ν_e conversion exclusively into ν_s . However, the conversion $\nu_e \rightarrow \nu'$ is not excluded even for pretty large mixing angle θ_{as} [3, 5].

Here, first we study the impact of neutrino NS interactions on the present solar neutrino phenomenology. The neutrino NS interactions with electrons can affect the detection reaction $\nu e \rightarrow \nu e$ in Super-Kamiokande. Therefore it is necessary to explore the features that may emerge in this case when comparing the SK and SNO data. We show that this leads to significant constraints on the NS couplings of both ν_e and ν_{τ} .

Finally, we would like to put forward the possibility to reveal non-standard NC interactions of ν_e or ν_{τ} with the electron in solar neutrino detectors like Super-Kamiokande and Borexino, which are sensitive to the νe elastic scattering. It is well-known that the measurement of the neutrino energy spectrum in solar neutrino experiments may be used to discriminate the several SNA solutions as it does not depend on the solar-model theory. In general the deformation of the energy spectrum is expected to arise from the energy dependence of the neutrino survival probability P(E) (E is the neutrino energy). The effect of spectral deformation due to NS interactions would then be superimposed to that induced by the energy dependence of P. The advantage of the Borexino experiment is that its signal is mainly sensitive to mono-energetic Beryllium neutrino flux. This makes easier to detect the deformation of the recoil electron energy spectrum: the effect induced by P(E) on the energy spectrum can be nicely 'factorised out', and thus any specific spectral deformation can only be attributed to the ν non-standard interactions involved in the detection reaction $\nu e \rightarrow \nu e$. Therefore, the capability of Borexino experiment is unique in that it could be very sensitive to the spectral distortions induced by ν NS interactions. This experimental evidence would be complementary to that achieved by SK and DONUT experiments which both claim to have observed charged current ν_{τ} events [15, 16].

The paper is organized as follows. In Sect. 2 we present the effective Lagrangian describing the neutrino NS interactions with electrons, and discuss how they could modify the differential cross section of νe scattering relevant for solar neutrino experiments. In Sect. 3 we consider the relevance of NS interactions in confronting the SNO and Super Kamiokande data. We shall consider the case of active conversion $\nu_e \rightarrow \nu_a$ assuming that ν_{τ} or ν_e have NS interactions with electrons and study the allowed parameter space. We also analyse the neutrino neutrino into the sterile-active admixture, and in particular, show that the purely sterile conversion $\nu_e \rightarrow \nu_s$ is not excluded if ν_e has NS interactions with the electrons in the range allowed by the present experimental limits. In Sec. 4 we discuss the implications for the Borexino experiment which is aimed to detect ⁷Be neutrinos. Finally, in Sec. 5 we summarize our findings.

2 Non-standard interactions and solar ν detection

In the Standard Model, the neutrino elastic scattering $\nu_{\alpha} e \rightarrow \nu_{\alpha} e$ is described at low energies by the following four-fermion operator ($\nu_{\alpha} = \nu_{e}, \nu_{\mu}, \nu_{\tau}$):

$$\mathcal{L}_{\rm SM} = -2\sqrt{2}G_F(\overline{\nu}_{\alpha}\gamma^{\mu}P_L\nu_{\alpha}) \left[g_R(\overline{e}\gamma_{\mu}P_Re) + g_L(\overline{e}\gamma_{\mu}P_Le) \right],\tag{2}$$

where $P_{L,R} = (1 \mp \gamma^5)/2$ are the chiral projectors and $g_R = \sin^2 \theta_W$, $g_L = \sin^2 \theta_W \pm \frac{1}{2}$, where the lower sign applies for $\nu_{\mu,\tau}$ (from Z-boson exchange) and the upper one for ν_e (from Z and W-boson exchange).

We assume on phenomenological grounds that neutrinos have also extra weak-strength interactions with the electron described by the following four-fermion operator:¹

$$\mathcal{L}_{\rm NS} = -2\sqrt{2}G_F(\overline{\nu}_{\alpha}\gamma^{\mu}P_L\nu_{\alpha})\left[\varepsilon_{\alpha R}(\overline{e}\gamma_{\mu}P_R e) + \varepsilon_{\alpha L}(\overline{e}\gamma_{\mu}P_L e)\right],\tag{3}$$

where the dimensionless constants $\varepsilon_{\alpha L,R}$ parameterise the strength of the new interactions with respect to G_F . These interactions are not necessarily flavour universal, and can be different for $\nu_{\alpha} = \nu_e, \nu_{\mu}, \nu_{\tau}$. As for low energy $\nu_{\alpha}e \rightarrow \nu_{\alpha}e$ scatterings are concerned, the NS interaction effects entail the following redefinition of the coupling constants g_R, g_L in (2):

$$g_R \to \tilde{g}_{\alpha R} = g_R + \varepsilon_{\alpha R} , \qquad g_L \to \tilde{g}_{\alpha L} = g_L + \varepsilon_{\alpha L} .$$

$$\tag{4}$$

Sometimes the four-fermion interaction (2) is parameterised in terms of the vector and axial constants $g_V = g_L + g_R$, $g_A = g_L - g_R$. In a similar way, we can define the NS couplings, $\varepsilon_{\alpha V} = \varepsilon_{\alpha L} + \varepsilon_{\alpha R}$ and $\varepsilon_{\alpha A} = \varepsilon_{\alpha L} - \varepsilon_{\alpha R}$ and consequently $\tilde{g}_{\alpha V} = \tilde{g}_{\alpha L} + \tilde{g}_{\alpha R}$, $\tilde{g}_{\alpha A} = \tilde{g}_{\alpha L} - \tilde{g}_{\alpha R}$.

Let us discuss now the experimental bounds on the NS interactions (3). At present, the strongest limits are posed by $\nu_{\mu}e$ scattering experiments, which constrain NS interactions of ν_{μ} with electrons, $|\varepsilon_{\mu R,L}| < 0.02$ or so [17]. However, regarding the electron neutrino, the existing laboratory bounds from low-energy $\nu_e e$ and $\bar{\nu}_e e$ scattering are rather weak and allow significant deviations from the SM predictions, while for ν_{τ} there are no direct limits from low-energy experiments. As was recently discussed in [8], neutrino NS interactions with electrons can be constrained by the LEP measurements of the $e^+e^- \rightarrow \nu\bar{\nu}\gamma$ cross section. However, these limits still allow neutrino NS interactions to have a strength comparable to the Fermi constant G_F .

Finally, phenomenological bounds on neutrino NS interactions of ν_{τ} can be also obtained from the atmospheric neutrino data. These bounds apply only to the NS vector-coupling $\varepsilon_{\tau V} = \varepsilon_{\tau L} + \varepsilon_{\tau R}$ which would induce matter effects in the $\nu_{\mu} \rightarrow \nu_{\tau}$ oscillation. Depending on the method adopted to analyse the data, for the flavour-diagonal coupling with electrons the bounds obtained in the literature are $\varepsilon_{\tau V} \leq 0.2$ at 99% C.L. [18] and $\varepsilon_{\tau V} \leq 0.5$ at 90% C.L. [19]. However, all these limits are not valid if ν_{τ} has also some NS interactions with quarks which could cancel out the effects of non-zero $\varepsilon_{\tau V}$. Thereby, in the following we prefer to keep an open mind and consider $\varepsilon_{eL,R}$ and $\varepsilon_{\tau L,R}$ to be constrained only by laboratory neutrino experiments.

The existing experimental limits on the parameters $\varepsilon_{eR,L}$ and $\varepsilon_{\tau R,L}$ are shown in Fig. 3. Here we also draw the solid line (denoted by g_V^{SM}) along which $\varepsilon_{e(\tau)V} = 0$, and thus the neutrino vector coupling to electrons is the same as in the SM. Therefore, along this direction of the

¹ We focus on flavour diagonal NS interactions, though in general we could also include flavour-changing interactions.

parameter space long-baseline experiments would not be sensitive to such NS interactions since the neutrino potential in matter is the same as in the SM. For the same reason, $\varepsilon_{\tau V} = 0$ implies no matter effects on the atmospheric $\nu_{\mu} \rightarrow \nu_{\tau}$ oscillation pattern.

Due to the SM multiplet structures, the NS interactions of neutrinos (3) in general emerge with other interactions involving their charged partners in the weak isodoublets [20] (for more details and a more model independent approach see [8]). As a matter of fact, the most severe laboratory bounds rather apply to the charged lepton NS interactions, and their strength can be at most several percents of G_F . However, as it was shown in ref. [8], these limits cannot be directly translated into limits for the NS couplings of neutrinos, for some conspiracy among the contributions of different operators cannot be excluded and neutrino NS couplings can be sizeable while charged-lepton NS interactions can be properly suppressed.

Now we discuss the role of the extra interactions (3) for the detection of solar neutrinos via their elastic scattering off electrons, which is relevant for Super-Kamiokande and Borexino experiments. For the sake of completeness, we consider the most general case when the solar ν_e oscillates into the active-sterile combination $\nu' = s_{as}\nu_a + c_{as}\nu_s$ ($s_{as} = \sin\theta_{as}, c_{as} = \cos\theta_{as}$), where the active component is $\nu_a = c_{23}\nu_{\mu} - s_{23}\nu_{\tau}$. The case $s_{as} = 1$ corresponds to the $\nu_e \rightarrow \nu_a$ (fully active) conversion, whereas $s_{as} = 0$ corresponds to the $\nu_e \rightarrow \nu_s$ (fully sterile) conversion.² The expected energy spectrum of the recoil electrons is given by the following expression:

$$S(T) = \sum_{i} \phi_i \int dE \lambda_i(E) \left[\frac{d\tilde{\sigma}_{\nu_e}}{dT} P(E) + s_{as}^2 \left(c_{23}^2 \frac{d\tilde{\sigma}_{\nu_\mu}}{dT} + s_{23}^2 \frac{d\tilde{\sigma}_{\nu_\tau}}{dT} \right) [1 - P(E)] \right], \tag{5}$$

where ϕ_i are the fluxes of the solar neutrino sources which can be relevant for the signal $(i = {}^8\text{B}, {}^7\text{Be}, pp \text{ etc.}), \lambda_i(E)$ are the corresponding energy spectra (normalized to unity), and P(E) is the generic survival probability of solar ν_e with the energy E. The differential cross sections are $(\alpha = e, \mu, \tau)$:

$$\frac{d\tilde{\sigma}_{\nu_{\alpha}}(E,T)}{dT} = \frac{2}{\pi} G_F^2 m_e \int_0^{T'_{\text{max}}} dT' \ \rho(T,T') \left[\tilde{g}_{\alpha L}^2 + \tilde{g}_{\alpha R}^2 \left(1 - \frac{T'}{E} \right)^2 - \tilde{g}_{\alpha L} \tilde{g}_{\alpha R} \frac{m_e T'}{E^2} \right], \tag{6}$$

where T is the 'reconstructed' recoil electron kinetic energy, T' is the 'true' value given by the kinematics and ranging as $0 \leq T' \leq T'_{\text{max}} = \frac{E}{1+m_e/2E}$, and $\rho(T,T')$ is the resolution function (explicitly given below). The possible non-standard interactions are included in the coupling constants $\tilde{g}_{\alpha L}$ and $\tilde{g}_{\alpha R}$ according to the re-definition shown in eq. (4). In the evaluation of S(T) we also include the standard radiative corrections to the SM couplings (2) [21].

3 SNO versus Super-Kamiokande

The SNO and SK experiments are both dominated by the ⁸B neutrinos (neglecting the smaller flux of the *hep* neutrinos). The SNO experiments detects solar neutrinos with most significance via the CC reaction $\nu_e d \rightarrow ppe^-$ which is sensitive only to the ν_e , while the SK is sensitive to all neutrino flavours through the $\nu_{\alpha}e \rightarrow \nu_{\alpha}e$ scattering, though the contribution of $\nu_{\mu,\tau}$ is about

² As far as the solar neutrino detection via νe scattering, the admixture of the sterile neutrino with the active state ν_a can be regarded as a formal redefinition of the SM couplings both for ν_{μ} and ν_{τ} , i.e $g_{R,L}^2 \rightarrow \tilde{g}_{R,L}^2 = s_{as}^2 g_{R,L}^2$, and then can mimic the presence of NS couplings, $\varepsilon_{\mu(\tau)R,L} = -(1-s_{as})g_{R,L}$.

a factor 6 smaller than that of ν_e . The measured fluxes normalized to the SSM prediction, $\phi_B^{\text{SSM}} = 5.05 \times 10^6 \text{ cm}^{-2} \text{s}^{-1}$ [22], are:

$$Z_{\rm SK} = 0.459 \pm 0.017, \qquad Z_{\rm SNO} = 0.347 \pm 0.027,$$
 (7)

from where we infer that the relative gap between the two signals may be filled by $\nu_{\mu,\tau}$ -induced events in SK due to the solar neutrino conversion $\nu_e \rightarrow \nu_a$. This is the feature which disfavours the ν_e depletion exclusively into sterile neutrinos, in which case $Z_{\rm SK} = Z_{\rm SNO}$ would be expected.

To discuss the impact of the NS interactions we take the following point of view. First, in view of the absence of a significant spectral deformation as reported by both SK and SNO experiments, we assume that the ν_e survival probability P does not depend on the energy, at least in the range explored by SK and SNO ($E_e > 5$ MeV).³ Second, as the ⁸B flux is determined by the SSM with an accuracy of 20% or so, we treat it as a free parameter and parameterise it as $\phi_B = f_B \phi_B^{\text{SSM}}$. Then the expected signals can be expressed as follows:

$$Z_{\rm SK} = f_B \left[r_e P + R_{\mu/e}^{\rm SM} s_{as}^2 \left(c_{23}^2 r_\mu + s_{23}^2 r_\tau \right) (1 - P) \right], \qquad Z_{\rm SNO} = f_B P, \tag{8}$$

where the 'averaged' cross section R_{α} :

$$R_{\alpha} = \int dE \lambda_B(E) \tilde{\sigma}_{\nu_{\alpha}}(E), \qquad \tilde{\sigma}_{\nu_{\alpha}} = \int_{T_{\rm th}}^{T_{\rm max}} dT \ \frac{d\tilde{\sigma}_{\nu_{\alpha}}(E,T)}{dT}$$
(9)

are understood to include also the contributions from neutrino NS interactions, and the resolution function accounted in $\tilde{\sigma}_{\nu_{\alpha}}$ is

$$\rho(T,T') = \frac{1}{\sqrt{2\pi\sigma}} \exp\left[-\frac{(T-T')^2}{2\sigma^2}\right], \qquad \sigma = \sigma_0 \left(\frac{T'}{\text{MeV}}\right)^{1/2}.$$
 (10)

For Super-Kamiokande $\sigma_0 = 0.47$ MeV, and the 'reconstructed' kinetic energy T ranges between the threshold value $T_{\rm th} = (5 \text{ MeV} - m_e)$ and $T_{\rm max} = (20 \text{ MeV} - m_e)$. In eq. (8) the factors $r_{\alpha} = R_{\alpha}/R_{\alpha}^{\rm SM}$ ($\alpha = e, \mu, \tau$) parameterise the cross section deviation from the SM expectation $R_{\alpha}^{\rm SM}$ (i.e. from the limit $\varepsilon_{\alpha L,R} \to 0$), and $R_{\mu/e}^{\rm SM} = R_{\mu}^{\rm SM}/R_e^{\rm SM}$.⁴ In particular, for the electron energy threshold $E_e = 5$ MeV it is $R_{\mu/e}^{\rm SM} \approx 0.158$.

For given values of the parameters r_e and $r' = s_{as}^2 (c_{23}^2 r_\mu + s_{23}^2 r_\tau)$, the combination of the SK and SNO signals determines both the ν_e survival probability and the Boron neutrino flux:

$$P^{-1} = 1 + \frac{1}{r' R_{\mu/e}^{\rm SM}} \left(\frac{Z_{\rm SK}}{Z_{\rm SNO}} - r_e \right), \qquad f_B = P^{-1} Z_{\rm SNO}. \tag{11}$$

In particular, in the system of three standard neutrinos, with $s_{as} = 1$ and $r_{e,\mu,\tau} = 1$, we get $P = 0.33 \pm 0.10$ and $f_B = 1.06 \pm 0.42$, in agreement with the SSM prediction $f_B = 0.84 - 1.2$.

Below we analyse both the case of ν_e conversion into the pure active state ν_a ($s_{as} = 1$), and the case of ν_e conversion into the admixture of ν_a and ν_s ($s_{as} < 1$). For simplicity, we assume that either ν_e or ν_{τ} have NS interactions, though in general ν_e and ν_{τ} may both have NS interactions.

 $^{^{3}}$ This assumption is indeed well justified in the context of the averaged vacuum oscillation solution or the large mixing angle MSW solution.

⁴ As it was already mentioned, due to the severe experimental limits on $\varepsilon_{\mu L,R}$ [12], we assume that ν_{μ} have only SM interactions and thus we take $r_{\mu} = 1$.

3.1 Without sterile neutrino $(s_{as} = 1)$

• Consider first the case when only ν_e has extra NS interactions: $\varepsilon_{eR,L} \neq 0$, $\varepsilon_{\tau R,L} = 0$. Then the SK signal is insensitive to the flavour content of ν_a (i.e. to 23 mixing angle) and so we have $Z_{\text{SK}} = f_B[r_e P + R_{\mu/e}^{\text{SM}}(1-P)]$. Since the standard ν_a contribution to the SK signal is small, $R_{\mu/e}^{\text{SM}} \approx 0.16$, we expect that too a big deviation from $r_e = 1$, i.e. a ν_e -induced contribution to the SK signal too far from the standard expectation, would cause an unacceptable mismatch between the SNO and SK signals. The results are shown in Fig. 1 (left panel). By comparing the 1σ allowed range of the SNO and SK signals, we see that within the SSM uncertainties for f_B (delimited by dashed vertical lines), we obtain rather strong upper and lower bounds on r_e : $0.85 \leq r_e \leq 1.25$. The allowed range for r_e can be translated into allowed space for the parameters $\varepsilon_{eR,L}$. This is visualized in Fig. 3 (left panel). The parameter space allowed by the SK/SNO analysis is that delimited by the elliptical contours $r_e = 0.85$ and $r_e = 1.25$.

On the same Fig. 3 we also show the LSND limits obtained from the $\nu_e e$ elastic scattering (shaded area) and the LEP limits derived from $e^+e^- \rightarrow \nu \bar{\nu} \gamma$ process (area between dotted circles). We observe that the limits from the solar neutrino experiments are complementary to those from laboratory experiments, and in combination with the latter, provide very strong constraints on the extra interactions of ν_e . Namely, there are two 'disconnected' allowed regions. The upper one, an horizontally elongated strip localized around the SM point ($\varepsilon_{eR}, \varepsilon_{eL}$)=(0,0) delimited as:

$$-0.06 \le \varepsilon_{eL} \le 0.15, \qquad (\text{any } \varepsilon_{eR}), -0.5 \le \varepsilon_{eR} \le 0.8, \qquad (\text{any } \varepsilon_{eL}).$$
(12)

The range for ε_{eR} is in fact reduced to $-0.5 \leq \varepsilon_{eR} \leq 0.6$ (for any ε_{eL}) if also the reactor $\bar{\nu}_e$ bounds are considered [8]. In the following we shall most focus on the SM neighborhood $(\varepsilon_{eR}, \varepsilon_{eL}) = (0, 0)$ and so consider as allowed region⁵ that parameterised by $\varepsilon_{eL} = 0, |\varepsilon_{eR}| \leq 0.5$. The lower region is the smaller strip elongated along the direction $\varepsilon_{eL} \sim -1.4$, with minor statistical significance. In addition, it is not appropriate for the MSW solution since strongly diminishes (or even makes negative) the matter potential of ν_e . Therefore, in the following analysis we disregard this parameter region.

• The same procedure can be applied when only ν_{τ} has NS interactions: $\varepsilon_{\tau R,L} \neq 0$, $\varepsilon_{eR,L} = 0$. In this case we have $Z_{SK} = f_B[P + r'R_{\mu/e}^{SM}(1-P)]$, where the ν_{τ} contribution depends on the 2-3 mixing angle of neutrinos, $r' = c_{23}^2 + s_{23}^2 r_{\tau}$. For the sake of definiteness, we consider the case of maximal 2-3 mixing, as motivated by the atmospheric neutrino observations, which results in $\nu_a = (\nu_{\mu} - \nu_{\tau})/\sqrt{2}$, and thus $r' = \frac{1}{2}(1 + r_{\tau})$. The results are shown in Fig. 1 (right panel). We observe that for large enough Boron flux, $f_B \gtrsim 1.2$, r_{τ} could go to zero as the SK signal would be recovered by the standard contribution of ν_{μ} . Therefore, in this case ν_{τ} is allowed to behave like a 'sterile' state ($r_{\tau} = 0$ means that the standard couplings to electrons are exactly canceled by the NS couplings, $\varepsilon_{\tau R,L} = -g_{R,L}$). On the contrary, for $f_B < 1.3$ the ν_{τ} cross section could be larger than the SM one. We observe that within the SK/SNO signal

⁵ In Fig. 3 we superimpose the parameter space allowed by LSND and LEP data at 99% C.L. with that allowed by SK/SNO data at 68% C.L. Though the corresponding comparison may look unsatisfactory, notice that it may be acceptable for the bounds inferred on $\varepsilon_{eR,L}$, especially around the SM point, we are mostly interested in. On the other hand, we are aware that by taking the SK/SNO 99% C.L. contours for $\varepsilon_{\tau R,L}$ would yield looser lower bound on $\varepsilon_{\tau L}$ than that reported below in eq. (13). However, we are not interested in the negative range of $\varepsilon_{\tau L}$.

and the SSM uncertainties, r_{τ} could vary in the range from 0 to about 3. Correspondingly, the allowed range⁶ of r' is $0.5 \leq r' \leq 2$.

The contours of r_{τ} as a function of $\varepsilon_{\tau R,L}$, are shown in Fig. 3 (left panel). The comparison with the LEP limits shown on the same Fig. 3 (shaded region) demonstrates that the 1 σ -limit $r_{\tau} \leq 3$ inferred from the SK/SNO signal analysis, considerably restricts the allowed parameter space of $\varepsilon_{\tau R,L}$. Most conservatively, ignoring any correlation, the allowed range for individual parameters is

$$-0.23 \le \varepsilon_{\tau L} \le 0.45 \qquad (\text{any } \varepsilon_{\tau R}), -0.45 \le \varepsilon_{\tau R} \le 0.65, \qquad (\text{any } \varepsilon_{\tau L}).$$
(13)

In conclusion, even if the bounds on ν_{τ} NS interactions obtained by solar neutrino experiments are comprehensively much weaker than the LEP bounds, they are complementary and, in particular, cut out the parameter space corresponding to large negative values of $\varepsilon_{\tau L}$.

3.2 The active-sterile conversion $(s_{as} < 1)$

• Let us first analyse the conversion $\nu_e \rightarrow \nu' = s_{as}\nu_a + c_{as}\nu_s$, where ν_e and ν_{τ} are assumed to have only SM interactions. Hence in eq. (8) the SK signal gets simplified into $Z_{\rm SK} = f_B[P + s_{as}^2(1-P)R_{\mu/e}^{\rm SM}]$. So upon comparing the SNO and SK signals, for a given f_B we can constrain the magnitude of the active fraction, s_{as}^2 . In Fig. 2 we show the allowed 1σ region in the plane (f_B, s_{as}^2) (left panel). As we could expect, s_{as}^2 cannot vanish even in the asymptotic regime of very large f_B , and so the pure sterile conversion is strongly disfavoured. For the 'central value' of the Boron flux $(f_B = 1)$ we find $s_{as}^2 \ge 0.7$, while for $f_B = 1.2$ also $s_{as}^2 = 0.5$ can be allowed which would correspond to maximal $\nu_a - \nu_s$ mixing.⁷ As for the ν_e survival probability, $P = Z_{\rm SNO}/f_B$, the SSM range $f_B = 0.84 - 1.2$ implies that $0.32 \le P \le 0.38$ (at $1-\sigma$).

• Let us now assume that ν_e have some NS couplings with the electron, i.e. $\varepsilon_{eR,L} \neq 0$. Now we have to refer to the more general expression for $Z_{\rm SK}$ displayed in eq. (8), with $r' = s_{as}^2$. Then for given f_B , we have $P = Z_{\rm SNO}/f_B$, and so the first equation in eq. (11)) describes the correlation between r_e and $r' = s_{as}^2$. The corresponding isocontours are presented in Fig. 2 (right panel).⁸ Now we observe that by increasing the ν_e cross section, in the range $r_e \sim 1.2 - 1.5$, the completely sterile conversion ($s_{as} = 0$) can be also allowed. Notice that for $s_{as}^2 \to 0$ all curves in Fig. 2, corresponding to different values of f_B , are attracted to the 'fixed' points, $r_e = 1.2, 1.5$. The reason is that for r' = 0, the two eqs. (8) degrade to $Z_{\rm SNO} = f_B P$ and $Z_{\rm SK} = f_B P r_e$, which can be satisfied, independently of f_B , if and only if $r_e = Z_{\rm SK}/Z_{\rm SNO}$. For the central values of $Z_{\rm SK}$ and $Z_{\rm SNO}$ this would correspond to $r_e = 1.32$, while within 1σ uncertainty in (7), we can have $r_e = 1.2 - 1.5$. As we see from the Fig. 3, this possibility is still allowed by the LSND data on $\nu_e e$ scattering and the collider data on $e^+e^- \to \nu_e \bar{\nu}_e \gamma$ cross section.

The same exercise has been repeated by allowing ν_{τ} to have the NS interactions. However, in this case we do not get more information than what we obtained in Sec. 3.1. The admixture

⁶ This bounds on r' can be directly translated into bounds on r_{τ} for arbitrary θ_{23} and θ_{as} mixing angles. In particular, in case of the exclusively $\nu_e \rightarrow \nu_{\tau}$ conversion, $r' = r_{\tau}$.

⁷Our allowed region somewhat differs from other analyses as that in [5] because of different 'fitting' procedure. ⁸Notice, that in fact the same correlation can be used for understanding the case when both ν_e and ν_{τ} have NS coolings, e.g. when $r_e \neq 1$ and $r' = (1 + r_{\tau})/2 \neq 1$.

with the sterile neutrino simply re-scales the allowed range for the parameter $r' = (1 + r_{\tau})/2$, viz. $0.5 \leq r' \leq 2$, just by the factor s_{as}^{-2} .

3.3 Spectral deformation at Super-Kamiokande

We have seen that the solar neutrino experiments contribute further in constraining the parameter ε_{eL} , with respect to the LSND experiment. For example, for $\varepsilon_{eR} = 0$, the values $r_e = 0.85, 1, 1.25, 1.5$ correspond to $\varepsilon_{eL} = -0.05, 0, 0.07, 0.16$, respectively, to be compared with the LSND limits $-0.04 < \varepsilon_L^e < 0.08$ (68% C.L.) and $-0.15 < \varepsilon_L^e < 0.17$ (99% C.L.). On the other hand, the SK/SNO analysis provides much looser limits on ε_{eR} . Therefore, as already discussed, we consider the range $|\varepsilon_{eR}| \leq 0.5$ obtained by comparing the LSND and LEP data with the data from $\bar{\nu}_e e$ scattering at reactors [8]. The different sensitivity of the solar neutrino experiments to ε_{eL} and ε_{eR} (or analogously to $\varepsilon_{\tau L}$ and $\varepsilon_{\tau R}$) is easy to understand. The magnitude of the total signal in SK, as well as of the cross section measured at LSND, is mostly controlled by the \tilde{g}_{eL}^2 -term in the cross section. As a matter of fact both the LSND data and the SK/SNO analysis imply, around the point $(\varepsilon_{eR}, \varepsilon_{eL}) = (0, 0)$, that \tilde{g}_{eL} should not deviate too much from the SM prediction $g_L = \sin^2 \theta_W + 1/2$. On the other hand, as one can see from eq. (6), the parameter \tilde{g}_{eR} controls the energy dependence of the recoil electron spectrum. Therefore, at this point, we may wonder about the implications of NS interactions with electrons for the energy spectrum measured at SK (since in the above we have considered only the global rates). Without entering into a detailed χ^2 analysis, which is beyond our scope, we have performed a scanning of the $\varepsilon_{eR}, \varepsilon_{eL}$ and P space, and we have realized that ε_{eR} is poorly constrained. For the sake of demonstration, in Fig. 4 (left panel) we show the spectral deformation expected at SK for several values of ε_{eR} in the interval $-0.4 \div 0.4$, taking $\varepsilon_{eL} = 0$. We can observe quite small deviations from the SM case. On the right panel of the same Fig. 4 we show the spectral deformations for different values of $\varepsilon_{\tau R}$ within the experimentally allowed interval. The reason of this poor sensitivity of the SK recoil electron spectrum to $\varepsilon_{e(\tau)R}$ is that it is smoothed out by the integration over the *continuous* Boron neutrino spectrum. We will see in next section that the *mono-energetic* character of the Beryllium neutrinos makes the Borexino detector more sensitive to these NS couplings.

4 Predictions for Borexino

We consider as prototype for our discussion the Borexino experiment which is aimed to detect mono-energetic ⁷Be neutrinos via νe elastic scattering [23]. Eq. (5) shows the advantage of using mono-energetic neutrinos, with $\lambda(E) = \delta(E - E_0)$ and E_0 is the neutrino line energy. In this case the smearing of the electron energy distribution due to the integration over the neutrino spectrum is absent. Therefore, while the expected global rate substantially depends on the ν_e survival probability $P = P(E_0)$, the shape of the recoil electron spectrum does not get substantially deformed in the SM scenario ($\varepsilon_{\alpha L,R} = 0$). Thus, for mono-energetic neutrinos a distortion of the electron energy distribution would be an unambiguous evidence of neutrino non-standard interactions. This would represent a unique signature of new physics that may be provided by solar neutrino experiments.

The Beryllium neutrino flux, with $E_0 = 0.862$ MeV, can be measured by exploring the energy window T = 0.25 - 0.66 MeV for the recoil electron: 0.25 is the attainable detection threshold and 0.66 is the Compton edge. In this window, 80% of the signal is from the ⁷Be

neutrinos, while the rest comes from the CNO and *pep* neutrinos. In fact, both the edges get smeared when the energy resolution is taken into account and the lower part of the spectrum is arisen by the *pp* and ⁷Be(0.38MeV) neutrinos. These features are clearly apparent in Fig. 5 (upper left panel) where the energy distributions of the expected events are plotted. The resolution function used is of the form given in eq. (10) with width $\sigma_0 = 57.7$ KeV [24]. We see that in the interval T = 0.3 - 0.6 MeV the spectral shape is quite regular with almost constant slope.

Now let us turn to neutrino oscillations. The several scenarios proposed to explain the SNA predict different survival probabilities for the beryllium neutrinos.⁹ For example the suppression can be quite strong, $P \leq 0.2$ in case of small-mixing angle MSW conversion, but can be weaker, $P \sim 0.3 - 0.7$ in case of vacuum oscillation or large-mixing angle MSW conversion. On the other hand, as mentioned, neutrino conversions are expected not to distort the energy distribution as long as $\nu_{\mu,\tau}$ have only SM interactions. Then the energy spectrum will be just re-scaled with a slope which will be in between that of the SSM distribution and that expected in case of complete depletion of solar ν_e . The energy distributions shown in the upper right panel of Fig. 5 for different values of P, assuming that all neutrinos have the standard model couplings, can help to figure out the standard situation. Notice that when all ν_e 's are converted into ν_a (P = 0) the distribution becomes flatter in the range T = (0.3 - 0.6) MeV (lowest curve).

We now discuss how this picture gets modified when NS interactions of neutrinos are switched on. In the following, in view of the results obtained in the previous section, the parameters $\varepsilon_{e,\tau L}$ are set to zero, whereas the parameters $\varepsilon_{e,\tau R}$ are varied into the corresponding allowed ranges. The lower plots in Fig. 5 represent the expected event distribution at Borexino as a result of $\nu_e \rightarrow (\nu_\mu - \nu_\tau)/\sqrt{2}$ transition for different values of P and for $\varepsilon_{eR} = 0.4, -0.3$ and $\varepsilon_{\tau R} = 0.6, -0.3$. By comparing the analogous SM cases (upper plots), we observe for positive $\varepsilon_{e,\tau R}$ a strong deformation of the energy distribution, with a noticeable negative slope accompanied by an increase of the number of events. We also see that the case in which only ε_{eR} is switched on can be distinguished by the one in which only $\varepsilon_{\tau R}$ is on. In the former case the decreasing of the spectrum is even sharper. The presence of the background in the lower-energy end may render hard to observe the part mostly deformed. However, due to the exponential decay of the background¹⁰ it is still possible to reveal the deformation above (0.4 - 0.45) MeV. On the other hand, for negative $\varepsilon_{e,\tau R}$ the previous strong spectral deformation is lost, but the spectrum becomes flatter as P becomes smaller.

We have then made more apparent the comparison between the SM picture and that in which neutrinos have also NS interactions. We have compared the electron energy spectra obtained for different $\varepsilon_{e,\tau R}$ but normalized to the same number of total events N_{tot} in the energy window T = 0.3 - 0.6 MeV (where essentially only ⁷Be neutrinos contribute). For definiteness, we have $N_{\text{tot}} = 23$ corresponding to P = 0.5 and $\varepsilon_{e,\tau R} = 0$. Then for each value of $\varepsilon_{e,\tau R}$ the corresponding ν_e or ν_{τ} cross section is evaluated, i.e the parameter $r_{e,\tau}$, while Pis determined by imposing $N_{\text{tot}} = 23$. The energy spectra (divided by the SSM prediction, i.e. taking P = 1, $\varepsilon_{e,\tau R} = 0$) are displayed in Fig. 6 (upper panels). For example, for $\varepsilon_{eR} > 0$ (left panel) the spectrum is very deformed with a negative slope. On the other hand, for $\varepsilon_{eR} \sim -0.3$

⁹In order to avoid confusion, we must note that the ⁷Be neutrino survival probability P of this section in general should be different from the ⁸B neutrino survival probability also denoted by P in the previous section.

¹⁰The shape of the background increases from 0.25 up to 0.4 MeV and for $T \gtrsim 0.4$ MeV exponentially decay [25].

the slope becomes positive, though the deformation is less pronounced.

Notice that in the case of the SK spectra, analysed in Fig. 4 the slope never becomes positive, even for negative values of either ε_{eR} or $\varepsilon_{\tau R}$. This different behaviour can be qualitatively understood by considering the derivative of the νe differential cross section:

$$\frac{d}{dT} \left[\frac{d\sigma_{\nu_{\alpha}}(E,T)}{dT} \right] \propto -2 \left(1 - \frac{T}{E} \right) - \frac{\tilde{g}_{\alpha L}}{\tilde{g}_{\alpha R}} \frac{m_e}{E}.$$
(14)

This is understood to be convoluted with the neutrino spectrum $\lambda(E)$. Then the slope becomes less negative as the second term dominates over the first, i.e. for $E \sim T$ and $\tilde{g}_{\alpha L}/\tilde{g}_{\alpha R} < 0$, and at the same time the width of the neutrino spectrum is narrow enough to resolve this term, that is $\lambda(E) \leq |\frac{\tilde{g}_{\alpha L}}{\tilde{g}_{\alpha R}}|\frac{m_e}{2E}$. Notice that in the SM case, $g_L/g_R > 0$ for ν_e and $g_L/g_R < 0$ for ν_{τ} . Then the derivative (14) cannot become positive for the continuous ⁸B spectrum. On the other hand, for the mono-energetic ⁷Be neutrinos it can even for $\varepsilon_{\alpha R,L} = 0$ when, for example, P is small enough so that the contribution to the signal of ν_a gets increased and the role of the interference term in the differential cross section gets enhanced. Clearly, by switching on the NS couplings this effect can be further emphasized as the spectra displayed in Fig. 6 show. The spectral deformation can be experimentally probed by sub-dividing the energy window considered so far into the two symmetric windows which visually emerge from these plots, $\Delta T_1 = 3 - 4.5$ MeV and $\Delta T_2 = 4.5 - 6$ MeV, and comparing the respective number of events N_1 and N_2 .¹¹ For this purpose, we have introduced the asymmetry parameter δ :

$$\delta = \frac{N_1 - N_2}{N_1 + N_2}.$$
(15)

From the upper plots of Fig. 6, we can see that the asymmetry δ is 0.046 for $\varepsilon_R = 0$ and further diminishes for negative values of ε_{eR} , while it increases for positive ε_{eR} , up to 11% for $\varepsilon_{eR} = 0.4$. The same behaviour occurs when $\varepsilon_{\tau R}$ are non-vanishing, though both the increasing and the decreasing is less dramatic. Finally, the lower panel of Fig. 6 shows the correlation between the total signal $N_{\text{tot}} = N_1 + N_2$ and the event difference $N_1 - N_2$ (i.e. the asymmetry δ) for different values of ε_{eR} (solid lines) and $\varepsilon_{\tau R}$ (dashed lines) and for comparison with the SM case (dotted line). These curves demonstrate that the joint measurement of $N_{\rm tot}$ and $N_1 - N_2$ could reveal the presence of neutrino NS interactions. In the SM case, the asymmetry is almost independent of $N_{\rm tot}$ in the interval $N_{\rm tot} = 17 - 38$, (corresponding to the survival probability in the range P = 0.3 - 1) as it varies from $\delta \simeq 0.044$ to $\delta \simeq 0.046$, and it approaches the minimal value $\delta \simeq 0.037$ for $N_{\rm tot} = 8.3$ (P = 0), when the signal is only contributed by the $\nu_{\mu,\tau}e$ scattering. For non-vanishing ε_{eR} , the variation of the parameter δ with respect to $N_{\rm tot}$ is more pronounced. Namely, in the interval $N_{\rm tot} = 17 - 38$ (corresponding incidentally to the same interval P = 0.3 - 1) the asymmetry varies from 0.10 to 0.13 and for smaller $N_{\rm tot}$ it sharply decreases. This asymmetry parameter or, equivalently, the measurement of the difference $N_1 - N_2$ should be statistically significant for one-year of data taking. For example, by taking P = 0.5, we expect in the SM case $N_{\rm tot} \simeq 8400$ per year and a difference of events $N_1 - N_2 \simeq 380$ which is larger than the statistical fluctuation. Analogously for $\varepsilon_{eR} = 0.4$, we find the same $N_{\rm tot}$ per year, but an even more statistically significant difference of events, $N_1 - N_2 \simeq 940$. The cases with non-vanishing $\varepsilon_{\tau R}$ show a less dramatic effect with respect to

¹¹ Our choice of the energy windows ΔT_1 , ΔT_2 is somehow arbitrary. The choice should be better motivated by background considerations.

the SM case, unless $\varepsilon_{\tau R} \gtrsim 0.2$. Notice, that it may be essential to make use of the interplay between the measurement of the the energy spectrum S(T) and the corresponding asymmetry δ to better disentangle scenarios with different NS couplings (either ε_{eR} or $\varepsilon_{\tau R}$ or both non zero).

5 Conclusions

Extensions of the Standard Model generally include new neutral current interactions that can be flavour changing as well as flavour conserving. In this respect, the recent NuTeV data are very encouraging and should be further considered.

In this paper, we have re-examined the implications for solar neutrino detection of nonstandard flavour conserving interactions of neutrinos with the electron. In particular, we have payed special attention to the case in which ν_{τ} and ν_{e} have non-standard couplings with the electron. In the light of the atmospheric neutrino data pointing to a large mixing between ν_{μ} and ν_{τ} , the solar neutrino deficit can now be regarded as the 'conversion' of ~ 65% of solar ν_e 's into an equal amount of ν_{μ} and ν_{τ} . We have found that present solar neutrino experiments show a complementary sensitivity in the parameter space with respect to that achieved by laboratory neutrino experiments. We have so tried to reverse the point of view by looking for some signature of such NS interactions within the allowed parameter space. We have demonstrated that the allowed range for these neutrino non-standard interactions could be tested by Borexino experiment, aimed to detect the monochromatic ⁷Be-line. Indeed, neutrino NS interactions could manifest especially through an unexpected spectral deformation and in some cases with an 'anomalous' increase of the number of total events. Therefore, the Borexino experiment can be a unique tool to test solar neutrinos as well as the Standard Model itself. Now we would like to comment on an issue related to future low-energy neutrino experiments. For the sake of simplicity, we consider only ⁷Be neutrinos. Then we consider the following function, normalized to the SSM expectation:

$$F(T) = \frac{c_{23}^2 \frac{d\tilde{\sigma}_{\nu_{\mu}}(E,T)}{dT} + s_{23}^2 \frac{d\tilde{\sigma}_{\nu_{\tau}}(E,T)}{dT}}{\frac{d\tilde{\sigma}_{\nu_{e}}(E,T)}{dT}}.$$
(16)

This observable F(T) can be in fact built up by subtracting from the energy distribution S(T)measured at Borexino the survived ν_e contribution as 'directly' measured by a low-energy neutrino experiment such as LENS – sensitive *only* to the ν_e flavour [26]. In this way we would more directly test the ν_{μ}, ν_{τ} contribution to the energy distribution and so test ν_{τ} NS interactions. This complementary role between these two kinds of experiments is analogous to that presently played by SK and SNO for the high-energy ⁸B neutrinos.

Finally, we would like to comment about the possibility, which is usually neglected, to solve the solar neutrino deficit with matter oscillations induced by flavour-changing and flavourconserving NS interactions of neutrinos with electrons (with massless neutrinos) [12]. Indeed, also such flavour-changing NS interactions (the relevant flavour-changing parameters would be $\varepsilon_{e\beta V}$, $\beta = \mu, \tau$) are not strongly constrained [8] and, jointly with the flavour-diagonal NS ones, can give rise to a sizeable mixing angle in matter. Therefore, it could be worth re-considering such conversion mechanism.¹²

¹² This possibility was discussed in [27]; however, the effect of neutrino NS interactions with electrons was

Acknowledgments We thank L. Girlanda and P. Ronchese for 'graphics' assistance. The work of Z. B. was in part supported by the MURST Research Grant "Astroparticle Physics" and that of A. R. by the European Union under the contracts HPRN-CT-2000-00148 (Across the Energy Frontier).

References

- [1] T. Toshito [SuperKamiokande Collaboration], arXiv:hep-ex/0105023.
- [2] S. Fukuda et al. [Super-Kamiokande Collaboration], Phys. Rev. lett. 86 (2001) 5651.
- [3] Q. Ahmad et al. [SNO Collaboration], Phys. Rev. lett. 87 (2001) 071301.
- [4] For a recent review, see for example: M. C. Gonzalez-Garcia, M. Maltoni, C. Pena-Garay and J. W. F. Valle, Phys. Rev. D 63 (2001) 033005;
 G. L. Fogli, E. Lisi, A. Marrone, D. Montanino and A. Palazzo, hep-ph/0104221.
- [5] V. Barger, D. Marfatia and K. Whisnant, hep-ph/0106207;
 J. N. Bahcall, M. C. Gonzalez-Garcia and C. Pena-Garay, hep-ph/0106258;
 P. I. Krastev and A. Y. Smirnov, hep-ph/0108177
- [6] M. Apollonio et al. [CHOOZ Collaboration], Phys. Lett. B 466 (1999) 415.
- [7] G. P. Zeller *et al.* [NuTeV Collaboration], hep-ex/0110059.
- [8] Z. Berezhiani and A. Rossi, hep-ph/0111137.
- [9] Z. Berezhiani and A. Rossi, Phys. Rev. D 51 (1995) 5229.
- [10] S. P. Mikheev and A. Yu. Smirnov, Nuovo Cim. C 9 (1986) 17;
 L. Wolfenstein, Phys. Rev. D 17 (1978) 2369.
- [11] L. Wolfenstein, ref. [11];
 J. W. F. Valle, Phys. Lett. B **199** (1987) 432;
 E. Roulet, Phys. Rev. D **44** (1991) 935;
 M. M. Guzzo, A. Masiero and S. T. Petcov, Phys. Lett. B **260** (1991) 154.
- [12] V. Barger, R. J. Phillips and K. Whisnant, Phys. Rev. D 44 (1991) 1629.
- Z. G. Berezhiani and A. Rossi, Proc. of the 5th Int. Workshop on 'Neutrino Telescopes', p. 123-135, ed. by M. Baldo Ceolin, Venice, Italy, 1993; hep-ph/9306278; Nucl. Phys. Proc. Suppl. 35 (1994) 469.
- [14] S. Bergmann, M. M. Guzzo, P. C. de Holanda, P. I. Krastev and H. Nunokawa, Phys. Rev. D 62 (2000) 073001 and references therein.
- [15] C. McGrew [Super-Kamiokande Collaboration], Proc. of the 9th Int. Workshop on 'Neutrino Telescopes', vol.1, p.93, ed. by M. Baldo Ceolin, Venice, Italy, 2001.

disregarded in the detection cross section.

- [16] M. Nakamura [DONUT Collaboration], Nucl. Phys. Proc. Suppl. 77 (1999) 259. B. Lundberg [DONUT Collaboration], Nucl. Phys. Proc. Suppl. 91 (2001) 233.
- [17] P. Vilain et al. [CHARM-II Collaboration], Phys. Lett. B 335 (1994) 246.
- [18] N. Fornengo et al., hep-ph/0108043.
- [19] G. L. Fogli, E. Lisi and A. Marrone, Phys. Rev. D 63 (2001) 053008; hep-ph/0105139.
- [20] S. Bergmann, Y. Grossman and D. M. Pierce, Phys. Rev. D 61 (2000) 053005;
 S. Bergmann *et al.* Phys. Rev. D 62 (2000) 073001.
- [21] J. N. Bahcall, M. Kamionkowski and A. Sirlin, Phys. Rev. D 51 (1995) 6146.
- [22] J. Bahcall, M. Pinsonneault and S. Basu, astro-ph/0010346.
- [23] C. Arpesella *et al.* [BOREXINO Collaboration], Proposal of Borexino, 1991 (unpublished);
 G. Ranucci *et al.* [BOREXINO Collaboration], Nucl. Phys. Proc. Suppl. **91** (2001) 58.
- [24] G. Bellini [BOREXINO Collaboration], Nucl. Phys. Proc. Suppl. 48 (1996) 363.
- [25] E. Meroni [BOREXINO Collaboration], Nucl. Phys. Proc. Suppl. 100 (2001) 42; G. Alimonti et al. [BOREXINO Collaboration], Astropart. Phys. 16 (2002) 205.
- [26] R. S. Raghavan, Phys. Rev. Lett. **78**, 3618 (1997).
- [27] M. M. Guzzo, H. Nunokawa, P. C. de Holanda and O. L. Peres, Phys. Rev. D 64 (2001) 097301.

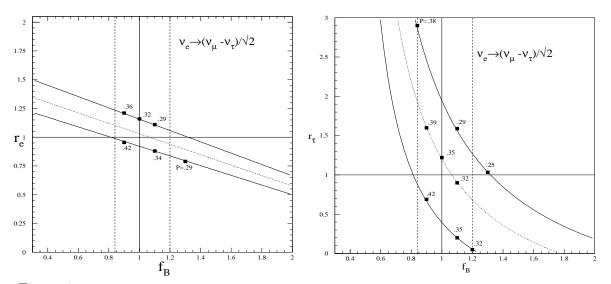


Figure 1: Analysis of the SK and SNO data for the conversion $\nu_e \rightarrow \nu_a = c_{23}\nu_{\mu} - s_{23}\nu_{\tau}$. In the left panel only ν_e is considered to have the NS couplings with electrons $(r = r_e)$, while in the right panel only ν_{τ} $(r = r_{\tau})$, and maximal mixing is assumed, $\theta_{23} = 45^{\circ}$. The contours of the 1σ allowed region are shown by solid curves (the dotted lines in the middle refers to the central values of SK and SNO data). The range of f_B allowed by the SSM uncertainties is delimited by vertical dashed lines $(f_B = 1$ corresponds to the reference SSM model). As a guideline for the reader we have drawn (black squares) some points for the ν_e survival probability which for given f_B is fixed by the SNO signal, $P = Z_{\text{SNO}}/f_B$.

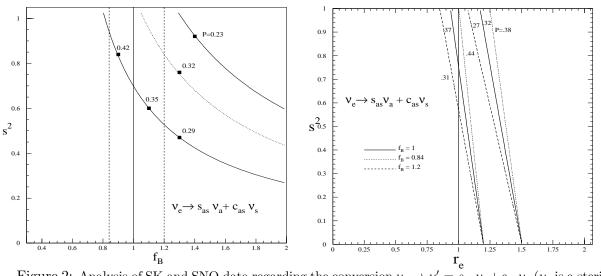


Figure 2: Analysis of SK and SNO data regarding the conversion $\nu_e \rightarrow \nu' = s_{as}\nu_a + c_{as}\nu_s$ (ν_s is a sterile neutrino). On the left panel the standard case ($\varepsilon_{R,L} = 0$) is illustrated in the plane scanned by the parameters f_B and $s^2 = s_{as}^2$; the solid contours delimit the region allowed by the SK/SNO signals (8) at 1σ , the dotted curve in the middle corresponds to the central values of Z_{SK} and Z_{SNO} . The values of P are indicated by black squares. On the right panel the effect of NS interactions of ν_e is accounted in the plane (r_e, s^2). The 'oblique' solid lines delimit the parameter space allowed by SK/SNO for $f_B = 1$, while the effect of varying f_B within 0.84 - 1.2 is accounted by dot- and dash-lines respectively. The corresponding survival probabilities $P = Z_{SNO}/f_B$ are also indicated along these lines.

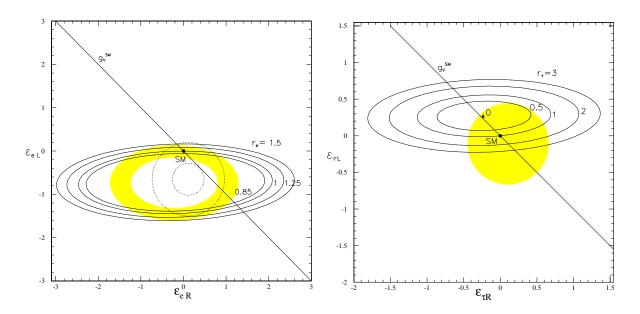


Figure 3: Left panel: experimental bounds on the NS interactions of ν_e . The shaded area and the annulus (delimited by dotted lines) represent the parameter spaces for ε_{eR} , ε_{eL} allowed by data on $\nu_e e$ elastic scattering cross section and $e^+e^- \rightarrow \nu\bar{\nu}\gamma$ cross-section, respectively, at 99% C.L. [8]. Right panel: bounds on the NS interactions of ν_{τ} . The shaded area encloses the parameter space for $\varepsilon_{\tau R}$, $\varepsilon_{\tau L}$ allowed by data the $e^+e^- \rightarrow \nu\bar{\nu}\gamma$ cross-section at 99% C.L. [8]. On both panels, the contours for different values of r_e and r_{τ} in the SK signal are also shown (solid curves). The SM case itself ($\varepsilon_{R,L} = 0$) is indicated by filled circles, and g_V^{SM} labels the lines along which $\varepsilon_{e(\tau)V} = 0$.

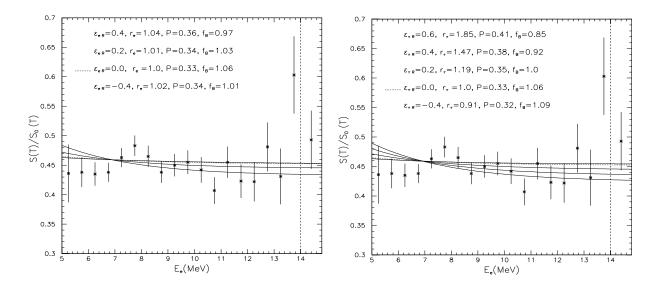


Figure 4: Left panel: SK energy spectra (divided by the SSM expectation) versus the recoil electron energy E_e for different values of ε_{eR} in the allowed range ($\varepsilon_{eR} = 0.4, 0.2, -0.2, -0.4$), and $\varepsilon_{eL} = 0$. The SK experimental data (with the corresponding error) are also shown [2]. Right panel: the same but for different values of $\varepsilon_{\tau R}$ ($\varepsilon_{\tau L} = 0$). All spectra are normalized to the central value of Z_{SK} through the constraints (see eq. (11)) imposed on P and f_B by the experimental central values of Z_{SK} and Z_{SNO} for given $\varepsilon_{eR}(\varepsilon_{\tau R})$ i.e. $r_e(r_{\tau})$ (as indicated). The inferred values of P, f_B are also shown.

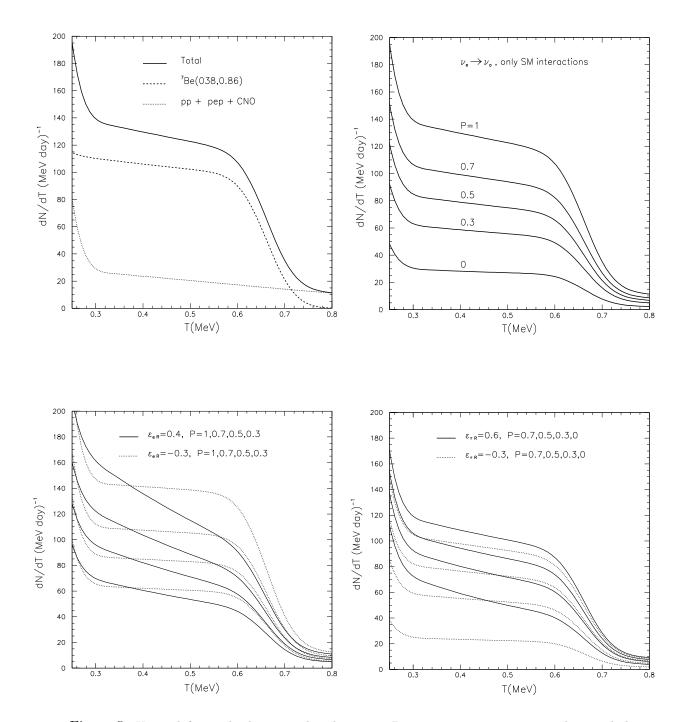


Figure 5: Upper left panel: the event distribution in Borexino experiment versus the recoil electron kinetic energy T, as expected for the SSM predicted fluxes (P = 1) and with no extra interactions ($\varepsilon_{L,R} = 0$). The dotted curve shows the signal due to only ⁷Be neutrinos (E = 0.38, 0.86 MeV), while the dashed curve indicates the contribution from all other relevant solar ν_e sources (pp, pep, CNO etc.). The total expected signal is shown by the solid curve. Upper right panel: the effect on the energy distribution of the events due to the neutrino conversion $\nu_e \rightarrow \nu_a$ for different survival probabilities P. Lower panels show how the event distribution gets modified for non-zero ε_{eR} (left) or $\varepsilon_{\tau R}$ (right) for different survival probabilities ($\varepsilon_{e,\tau L} = 0$ is understood everywhere).

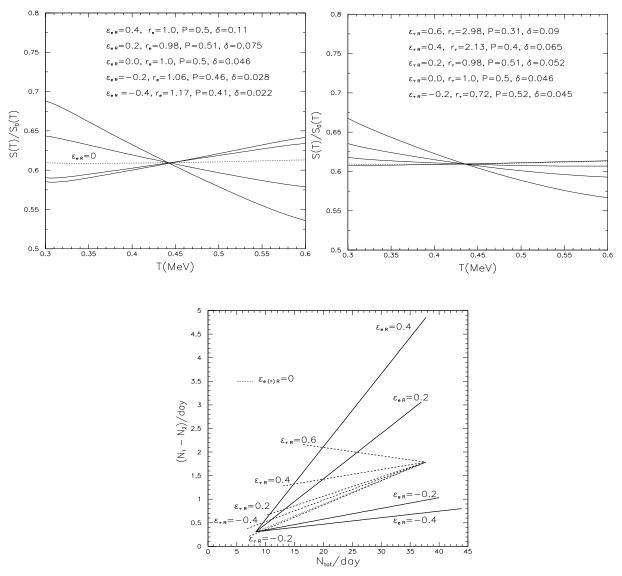


Figure 6: Upper panels: $S(T)/S_0(T)$ is the ratio of the electron energy spectrum for non-vanishing ε_{eR} (left panel) and $\varepsilon_{\tau R}$ (right panel) with that expected from the SSM (and $\varepsilon_{e,\tau R} = 0$) at Borexino. All curves are normalized in such a way that the total number of events be $N_{\text{tot}} = 23$ per day in the interval T = 0.3 - 0.6 MeV (obtained with P = 0.5 in the SM case, $\varepsilon_R = 0$). The corresponding values of r_e (or r_{τ}), P and the asymmetry δ are also indicated. Lower panel: The correlation between the expected N_{tot} and the difference of events $N_1 - N_2$ in the energy windows $\Delta T_1 = (0.3 - 0.45)$ MeV, $\Delta T_2 = (0.45 - 0.6)$ MeV, for several values of NS couplings ε_{eR} (solid lines) and $\varepsilon_{\tau R}$ (dashed lines). The SM case ($\varepsilon_{e,\tau R} = 0$) is depicted by dotted line. For $\varepsilon_{eR} \neq 0$, the variation of N_{tot} from $\simeq 8.3$ to $\simeq 38 - 44$ is due to the corresponding to $\varepsilon_{\tau R} - \text{e.g.}$ $N_{\text{tot}} \simeq 13$ or 10 for $\varepsilon_{\tau R} = 0.6$ or 0.2, respectively. In this case, all curves clearly converge to $N_{\text{tot}} \simeq 38$ for P = 1.