Highlights of Short Baseline Physics at a Neutrino Factory

Stefano Forte¹

INFN, Sezione di Roma III, via della Vasca Navale 84, I-00146 Roma, Italy

Abstract

We review the physics potential for experiments with intense neutrino beams at the front-end of a muon storage ring, stressing the way the spin and flavour structure of neutrino interactions with matter can be used to shed light on the structure of the strong and electroweak interactions. Specifically, we discuss precision tests of the standard model, studies of polarized and unpolarized structure functions of the nucleon, and several new and exotic physics items.

> Invited plenary talk at **NuFact 01** Tsukuba, Japan, May 2001 to be published in the proceedings

¹ On leave from INFN, Sezione di Torino, Italy

1 Probing Matter with Intense Neutrino Beams

Front-end physics at a neutrino factory is based on the realization that, because of the flavour and spin structure of the coupling of neutrinos to weak currents, a neutrino beam is a unique probe of the structure of the standard model and of the structure of the nucleon. A neutrino beam thus has a greater physics potential than conventional electron or muon beams, provided the intensity of the beam is high enough. An accurate assessment of the physics potential of the experiments which could be performed with an intense neutrino beam cannot abstract from the fact that the time scale for the construction of a neutrino factory is of order of ten years: clearly, it is difficult to envisage what the 'standard model' will be ten years from now. Here, we will discuss the physics case for these experiments based on present-day knowledge. This is interesting not only because many of the measurements that we will discuss would only be possible at a neutrino factory (for instance, those related to polarized parton distributions), but also because comparison with what we already know will allow us to highlight the peculiar features of physics with neutrino beams.

This brief review is largely based on a recent detailed quantitative study performed by a CERN working group [1]; quantitative estimates given here are taken from there unless otherwise stated. Previous studies on the physics potential of neutrino factories have been performed by working groups at Fermilab [2] and Brookhaven [3]. General background on neutrino experiments is in Ref. [4]. Even though we will usually describe the energy and luminosity dependence of our results, we will assume the 'CERN reference scenario' [5]: specifically, a 50 GeV μ beam, with 10²⁰ muon decays per year along a 100 m straight section.

2 Neutrino interactions with matter

The most interesting neutrino-induced reactions in matter are neutrino-electron elastic scattering, and neutrino-nucleon (deep)-inelastic scattering (DIS), i.e. neutrino-quark scattering. The former is a clean purely weak interaction process, while the latter allows one to probe strongly-interacting matter with weak currents.

The cross section for elastic neutrino– or antineutrino–electron scattering is

$$\frac{d\sigma}{dy} = \frac{2G_F^2 m_e E_\nu}{\pi} \left[g_L^2 + g_R^2 (1-y)^2 \right]; \tag{1}$$

where $y \equiv E_e/E_{\nu}$, $0 \leq y \leq 1$, so the total cross section is obtained replacing $(1-y)^2 \rightarrow \frac{1}{3}$. The couplings for neutral-current (NC) processes are $g_L = \frac{1}{2}(g_V + \lambda_{\nu}g_A)$, $g_R = \frac{1}{2}(g_V - \lambda_{\nu}g_A)$, with $\lambda_{\nu} = -1$ ($\lambda_{\bar{\nu}} = 1$), and for charged-current (CC) processes $g_L = 1$ ($g_L = 0$), $g_R = 0$ ($g_R = 1$) for neutrinos (antineutrinos). The total couplings are listed in the following table (the numerical values are computed with $\sin^2 \theta_W = 0.23$):

Reaction	g_L	g_R	$g_L^2 + \frac{1}{3}g_R^2$
$ \nu_{\mu}e^{-} \rightarrow \nu_{\mu}e^{-} (\text{NC}) $	$-\frac{1}{2}+\sin^2\theta_W$	$\sin^2 heta_W$	0.091
$\overline{\nu_{\mu}}e^{-} \rightarrow \overline{\nu_{\mu}}e^{-} (\text{NC})$	$\sin^2 heta_W$	$-\frac{1}{2}+\sin^2\theta_W$	0.077
$\nu_e e^- \rightarrow \nu_e e^- (\text{NC+CC})$	$\frac{1}{2} + \sin^2 \theta_W$	$\sin^2 heta_W$	0.551
$\overline{\nu_e}e^- \to \overline{\nu_e}e^- (\text{NC+CC})$	$\sin^2 heta_W$	$\frac{1}{2} + \sin^2 \theta_W$	0.231

The total cross-section is tiny, of order $\sigma \sim 10^{-3} \times (g_L^2 + \frac{1}{3}g_R^2)$ pb for 50 GeV neutrinos. Yet at a neutrino factory with a 20 ton liquid argon TPC or a fully active 2 ton liquid methane target one expects integrated luminosities of order of $8.6 \cdot 10^{10} \text{pb}^{-1}$, leading to rates of order of $\sim 10^7$ events per year with a μ^+ beam (half with a μ^- beam).

The neutrino–nucleon DIS cross section is by a factor $\sim m_p/m_e$ larger: for charged–current interactions, up to corrections suppressed by powers of m_p^2/Q^2

$$\frac{d^2 \sigma^{\lambda_p \lambda_\ell}(x, y, Q^2)}{dx dy} = \frac{G_F^2}{2\pi (1 + Q^2/m_W^2)^2} \frac{Q^2}{xy} \left\{ \left[-\lambda_\ell y \left(1 - \frac{y}{2} \right) x F_3(x, Q^2) + (1 - y) F_2(x, Q^2) + y^2 x F_1(x, Q^2) \right] - 2\lambda_p \left[-\lambda_\ell y (2 - y) x g_1(x, Q^2) - (1 - y) g_4(x, Q^2) - y^2 x g_5(x, Q^2) \right] \right\},$$
(2)

where λ are the lepton and proton helicities (assuming longitudinal proton polarization), and the kinematic variables are $y = \frac{p \cdot q}{p \cdot k}$ (lepton fractional energy loss), $x = \frac{Q^2}{2p \cdot q}$ (Bjorken x). The neutral-current cross-section is found from eq. (2) by letting $m_W \to m_Z$ and multiplying by an overall factor $[\frac{1}{2}(g_V - \lambda_\ell g_A)]^2$.

At a neutrino factory, structure functions could be measured for $0.01 \leq x \leq 1$ and $1 \leq Q^2 \leq 100 \text{ GeV}^2$ (note the kinematic limit $s \equiv \frac{Q^2}{xy} \leq 2m_p E_{\mu} = 100 \text{ GeV}^2$). Because $y = Q^2/(2xm_p E_{\nu})$, at fixed x and Q^2 , y only varies with the neutrino energy. At a neutrino factory with a broad-band beam, neutrinos of various energies (measurable on an event-by-event basis) are available. It is then possible to disentangle all structure functions F_i (unpolarized) or g_i (polarized) by fitting the y dependence of the data for

fixed x and Q^2 . One expects statistical errors of order of 1% or better on all three structure functions for $x \ge 0.1$ when $Q^2 \le 15 \text{ GeV}^2$, and for $x \ge 0.3$ when $Q^2 \le 80 \text{ GeV}^2$, and of order 10% otherwise.

Information on the structure of the nucleon target is encoded in the structure functions, whose leading parton content in terms of the unpolarized and polarized quark distribution for the *i*-th flavor $q_i \equiv q_i^{\uparrow\uparrow} + q_i^{\uparrow\downarrow}$ and $\Delta q_i \equiv q_i^{\uparrow\uparrow} - q_i^{\uparrow\downarrow}$ is summarized in the following table, where for comparison we also give the standard result for charged–lepton scattering via virtual photon exchange:

$$\begin{array}{ll} \text{NC} & F_{1}^{\gamma} = \frac{1}{2} \sum_{i} e_{i}^{2} \left(q_{i} + \bar{q}_{i} \right) & g_{1}^{\gamma} = \frac{1}{2} \sum_{i} e_{i}^{2} \left(\Delta q_{i} + \Delta \bar{q}_{i} \right) \\ \text{NC} & F_{1}^{Z} = \frac{1}{2} \sum_{i} (g_{V}^{2} + g_{A}^{2})_{i} \left(q_{i} + \bar{q}_{i} \right) & g_{1}^{Z} = \frac{1}{2} \sum_{i} (g_{V}^{2} + g_{A}^{2})_{i} \left(\Delta q_{i} + \Delta \bar{q}_{i} \right) \\ \text{NC} & F_{3}^{Z} = 2 \sum_{i} (g_{V}g_{A})_{i} \left(q_{i} + \bar{q}_{i} \right) & g_{1}^{Z} = -\sum_{i} (g_{V}g_{A})_{i} \left(\Delta q_{i} + \Delta \bar{q}_{i} \right) \\ \text{CC} & F_{1}^{W^{+}} = \bar{u} + d + s + \bar{c} & g_{1}^{W^{+}} = \Delta \bar{u} + \Delta d + \Delta s + \Delta \bar{c} \\ \text{CC} & -F_{3}^{W^{+}}/2 = \bar{u} - d - s + \bar{c} & g_{5}^{W^{+}} = \Delta \bar{u} - \Delta d - \Delta s + \Delta \bar{c} \\ F_{2} = 2xF_{1} & g_{4} = 2xg_{5} \end{array}$$

Here e_i are the electric charges and $(g_V)_i$, $(g_A)_i$ are the weak charges of the *i*-th quark flavour. If $W^+ \to W^-$ (incoming $\bar{\nu}$ beam), then $u \leftrightarrow d$, $c \leftrightarrow s$. The structure functions F_3 , g_4 and g_5 are parity-violating, and therefore not accessible in virtual photon scattering. Of course, beyond leading order in the strong coupling each quark or antiquark flavor's contribution receives $O(\alpha_s)$ corrections proportional to itself and to all other quark, antiquark and gluon distributions. This last correction is flavor-blind, and thus decouples from the parity-violating structure functions F_3 , g_4 and g_5 .

3 Tests of the Standard Model

3.1 The weak mixing angle

The weak mixing angle can be determined from the leptonic weak couplings g_L and g_R , which can be cleanly extracted from the measurement of the elastic cross-section eq. (1). The main background for this process is quasielastic neutrino-nucleon scattering. Because the transverse momentum of the outgoing electron is $p_t \sim \sqrt{m_e E_{\nu}}$, but $p_t \sim \sqrt{m_p E_{\nu}}$ for scattering off nucleons, the background can be removed with a p_t cut. The current best determination from this process is

$$\sin^2 \theta_W = 0.2324 \pm 0.0058 \,(\text{stat}) \pm 0.0059 \,(\text{syst}) \tag{3}$$

from the CHARMII experiment [6].

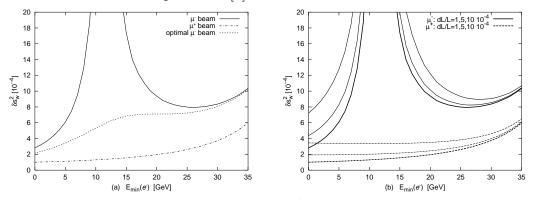


Fig. 1. (a) Statistical uncertainty (in units 10^{-4}) in the extraction of $\sin^2 \theta_W$ from νe scattering as a function of the minimum electron energy. (b) Impact of luminosity measurement at the level of 10^{-3} , $5 \ 10^{-4}$, $1 \cdot 10^{-4}$ on the same $\sin^2 \theta_W$ sensitivities.

At a neutrino factory, events without a muon in the final state originating from ν_{μ} or $\bar{\nu}_{e}$ (in a μ^{-} beam) cannot be distinguished and must be considered together. With the luminosity discussed above, one then gets the statistical accuracy shown in Fig. 1a. The main systematic uncertainty is the determination of the incoming neutrino flux (see Fig. 1b), which can be done by normalizing to the inverse muon decay, namely the process $\bar{\nu}_{e}e^{-} \rightarrow \mu^{-}\bar{\nu}_{\mu}$ or $\nu_{\mu}e^{-} \rightarrow \mu^{-}\nu_{e}$.

An independent determination of $\sin^2 \theta_W$ can be obtained from DIS. This has the advantage of larger statistics, but the disadvantage of systematic uncertainties related to knowledge of the nucleon structure. The value of $\sin^2 \theta_W$ is extracted from the quark weak couplings: in ratios of NC to CC DIS crosssections eq. (2) the lepton couplings cancel. Also, such ratios are less sensitive to details of nucleon structure, in that the leading–order dependence on parton distributions can be made to cancel. In particular, the Paschos–Wolfenstein [7] ratio

$$R^{-} = \frac{\sigma_{NC}(\nu_{\mu}) - \sigma_{NC}(\bar{\nu}_{\mu})}{\sigma_{CC}(\nu_{\mu}) - \sigma_{CC}(\bar{\nu}_{\mu})} = \frac{1}{2} - \sin^{2}\theta_{W}$$
(4)

has been used to obtain a determination [8]

$$\sin^2 \theta_W(\text{OS}) = 0.2255 \pm 0.0018(\text{stat}) \pm 0.0010(\text{syst}).$$
(5)

At a neutrino factory, one can only measure combinations where ν_{μ} and $\bar{\nu}_{e}$ do not have to be disentangled on an event-by-event basis, such as $R^{\mu^{-}} = \frac{\sigma_{NC}(\nu_{\mu}) + \sigma_{NC}(\bar{\nu}_{e})}{\sigma_{CC}(\nu_{\mu}) + \sigma_{CC}(\bar{\nu}_{e})}$, $R^{\mu^{+}} = \frac{\sigma_{NC}(\bar{\nu}_{\mu}) + \sigma_{NC}(\nu_{e})}{\sigma_{CC}(\bar{\nu}_{\mu}) + \sigma_{CC}(\nu_{e})}$, or $P = \frac{\sigma_{NC}(\mu^{-}) - \sigma_{NC}(\mu^{+})}{\sigma_{CC}(\mu^{-}) - \sigma_{CC}(\mu^{+})}$, or linear combination thereof. These combinations give a good handle on $\sin^{2} \theta_{W}$, but are more dependent on nucleon structure: in fact, it is convenient to construct

an optimal combination, which maximizes the dependence on $\sin^2 \theta_W$ while minimizing the uncertainty due to parton distributions. The uncertainties on $\sin^2 \theta_W$ in units of 10^{-4} for various combinations are given in the following table:

observable	stat. error	PDF
R^{μ^-}	0.4	~ 12
R^{μ^+}	0.5	~ 15
$R^{\mu^-} - 0.8 R^{\mu^+}$	2.2	~ 2
Р	4.9	~ 4

In summary, at a neutrino factory the weak mixing angle could be measured to an accuracy of about 10^{-4} , in two different ways. This is comparable to the best presently available determination of $\sin^2 \theta_W$, namely [9] $\sin^2 \theta_W = 0.23098 \pm 0.00026$ from all available asymmetry measurements. Furthermore, the two measurements from neutrino elastic scattering and DIS undergo different radiative corrections from each other and from the asymmetry measurements. This would therefore be a very competitive test of the standard model, or its violation.

3.2 The strong coupling

The strong coupling can be extracted from DIS data either by considering combinations which do not depend on parton structure (sum rules), or by performing global fits where both α_s and all parton distributions are simultaneously determined. In both cases neutrino beams are superior to conventional charged lepton beams because of the availability of more independent combinations of individual parton distributions.

Specifically, if both proton and neutron targets are available, one may construct two combinations which only depend on the total number of up plus down valence quarks (Gross–Lewellyn Smith sum rule [10]) or up minus down valence quarks (unpolarized Bjorken sum rule [11]), up to an α_s –dependent factor which is currently known to $O(\alpha_s^3)$:

$$S_{\text{GLS}}^{N}(Q^{2}) = \frac{1}{2} \int_{0}^{1} dx \left(F_{3}^{\nu p}(x,Q^{2}) + F_{3}^{\nu n}(x,Q^{2}) \right)$$
$$= C_{\text{GLS}}(Q^{2}) \int_{0}^{1} dx \left[u(x,Q^{2}) - \overline{u}(x,Q^{2}) + d(x,Q^{2}) - \overline{d}(x,Q^{2}) \right]$$

$$= 3\left(1 - \frac{\alpha_s(Q^2)}{\pi} - 3.25\left[\frac{\alpha_s(Q^2)}{\pi}\right]^2 - 12.2\left[\frac{\alpha_s(Q^2)}{\pi}\right]^3 + \ldots\right) + \frac{h_{\text{GLS}}}{Q^2}$$

$$S_{\text{BjU}}^N(Q^2) = \frac{1}{2}\int_0^1 dx \left(F_1^{\nu p}(x,Q^2) - F_1^{\nu n}(x,Q^2)\right) \tag{6}$$

$$= C_{\text{BjU}}(Q^2)\int_0^1 dx \left[u(x,Q^2) - \overline{u}(x,Q^2) - \left(d(x,Q^2) - \overline{d}(x,Q^2)\right)\right]$$

$$= 1\left(1 - \frac{2}{3}\frac{\alpha_s(Q^2)}{\pi} - 2.65\left[\frac{\alpha_s(Q^2)}{\pi}\right]^2 - 13.38\left[\frac{\alpha_s(Q^2)}{\pi}\right]^3 + \ldots\right) + \frac{h_{\text{BjU}}}{Q^2},$$

where the coefficients of the power corrections h_{GLS} and h_{BiU} are unknown and must be fitted. The disadvantage of this way of determining α_s is the need to extrapolate over the full range $0 \le x \le 1$ the data which are only available in a limited range of x. The accessible x range is larger at lower Q^2 , where however power suppressed corrections are larger. At present, a determination of $\alpha_s(M_Z)$ with an error $\Delta \alpha_s(M_Z) = \frac{+0.009}{-0.012}$ has been obtained from the GLS sum rule with the CCFR neutrino beam [12], while the BjU integral has never been measured because of the impossibility of disentangling F_1 and F_2 from present-day neutrino DIS data. At the neutrino factory, one could reach an uncertainty $\Delta \alpha_s(M_Z) = 0.0035$, which is completely dominated by limited kinematic coverage in either Q^2 (power corrections) or x (small x extrapolation) and could only be improved if a higher energy beam were available.

l

A very competitive determination could be obtained by performing a global fit to structure functions: interestingly, because more structure functions are available, at a neutrino factory the full set of parton distributions could be determined in a single experiment (see Sect. 4 below). One could then achieve a statistical accuracy on α_s of order $\Delta \alpha_s(M_Z) = 0.0003$, to be compared to the statistical accuracy $\Delta \alpha_s(M_Z) \approx 0.0017$ which can be obtained from presentday global fits [13] which include both ν and charged-lepton DIS data from various experiments (the error from current neutrino experiments alone is of order $\Delta \alpha_s(M_Z) \approx 0.005$ [14]). The statistical precision of this determination of α_s value is by one order of magnitude better than the extant global error [15] $\Delta \alpha_s(M_Z) \sim 0.003$. The accuracy in the determination of α_s at a neutrino factory would thus be entirely dominated by theoretical uncertainties, and it could be the most accurate determination once next-to-next-to-leading order corrections to perturbative evolution [16] are known.

More studies of strong interaction physics could take advantage of the fact that charm is copiously produces in charged-current events and easily detected. This could be exploited not only in order to further refine our knowledge of parton distributions through the study of specific semi-inclusive channels, but also to study QCD corrections to charm production near threshold, and

finally to measure accurately absolute branching ratios and decay constants of individual charmed mesons, such as Λ_c or D_s .

4 The Structure of the Nucleon

Current information on the parton distributions of the nucleon [17] comes mostly from DIS data, the bulk of which are produced with charged lepton beams and thus are essentially NC scattering. The problem is then that (see Sect. 2) only one combination of $q_i + \bar{q}_i$ distributions is accessible. This means that different quark flavors can only be disentangled using isospin, if proton and neutron targets are available, plus in principle by exploiting perturbative evolution (i.e. subleading corrections). Hence, using NC DIS data it is hard to determine strangeness, and impossible to measure the C-odd combination $q - \bar{q}$.

This is to be contrasted with the situation in CC scattering [18], where if both proton and neutron targets and ν and $\bar{\nu}$ beams are available, then one can form eight linear combinations of the two independent structure functions (F_1 and F_3 unpolarized, g_1 and g_5 polarized), six of which are independent (NC data do not give any extra independent information). It is easy to construct leading-order combinations of parton distributions which, below charm threshold, determine all six light flavours and anti-flavours independently. The charm distribution can then be determined either comparing data below and above charm threshold, or tagging charm events, which have a distinct dimuon signature [4]. In practice, of course, parton distributions will be determined by fitting the full next-to-leading order expression of structure functions, however the fact that individual partons can already be disentangled at a leading-order guarantees the accuracy of the NLO determination.

4.1 Unpolarized DIS: the flavor content of the nucleon

Unpolarized parton distributions are a necessary ingredient in the computation of any collider process. However, only the up, down and gluon distributions can be determined in a reasonably accurate way from DIS data. Some information on strangeness can be extracted [19] from neutrino data, while some less-inclusive observables (such as W production, or Drell-Yan) provide some constraints on the relative size of the q and \bar{q} distributions, but the results are at best semi-quantitative (see Fig. 2a).

A quantitative estimate of the accuracy at a neutrino factory can be obtained by generating pseudo-data for structure functions with appropriate

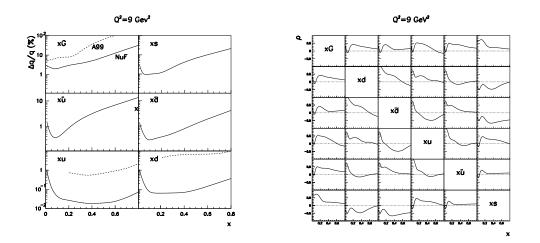


Fig. 2. (a) Percentage error on parton distributions at a neutrino factory (solid) compared with present-day [13] errors (dashed). (b) Correlation coefficients between parton distributions determined at a neutrino factory.

errors, and then producing a fit of parton distributions based on this data. In Fig. 2a the error estimates on individual partons obtained in this way are compared to the extant knowledge. Note that no current errors on strange and antiquark distributions are given, since the present results largely depend on theoretical prejudice. In Fig. 2b we further show that the point–by–point correlation of individual distributions is uniformly quite low, indicating that a model–independent flavour and antiflavour separation is possible to 10%–20% accuracy in most of the accessible kinematic range. A neutrino factory would essentially turn the determination of individual parton distributions into a precision quantitative exercise.

4.2 Polarized DIS: the spin of the nucleon

Polarized DIS has recently attracted considerable attention because the unexpected smallness of the proton's singlet axial charge a_0 suggests that the nucleon spin structure is considerably subtler than naive parton expectations might suggest [20]. In the naive parton model the singlet axial charge is the fraction of the nucleon spin which is carried by quarks; the Zweig rule would lead one to expect this to be around 60% but the experimental value is compatible with zero.

This state of affairs point to several possible scenarios for the nucleon spin structure. Beyond leading order the axial charge is given by

$$a_0 = \Delta \Sigma - \frac{n_f \alpha_s}{2\pi} \Delta G,\tag{7}$$

where $\Delta \Sigma = \sum_i (\Delta q_i + \Delta \bar{q}_i)$ is the scale-invariant quark spin fraction, and ΔG is the gluon spin fraction. The latter, due to the axial anomaly, gives an effectively leading-order contribution to a_0 7 (it depends on scale as $\Delta G \sim \frac{1}{\alpha_s}$). So a first possibility is that ΔG is large enough that the quark spin $\Delta \Sigma$ is large even though the axial charge a_0 is small ('anomaly' scenario [21]). A different option ('instanton' scenario) is that $\Delta \Sigma$ is itself small, because of a large contribution from sea quarks whose polarization is anticorrelated to that of valence quarks (possibly because of 'instanton' QCD vacuum configurations [22]). Yet another possibility ('skyrmion' scenario) is that $\Delta \Sigma$ is small because of a large contribution from 'valence' strange quarks $|\Delta s| >> |\Delta \bar{s}|$ (as suggested [23] in the Skyrme model).

At present, the quark and gluon spin fractions can be extracted from NC DIS data [24]: $\Delta G(1, 1 \,\mathrm{GeV}^2) = 0.8 \pm 0.2$, $\Delta \Sigma(1) = 0.38 \pm 0.03$, while the 'octet' combination can be determined using SU(3) from baryon β -decay constants: $a_8 \equiv \Delta u + \Delta d - 2\Delta s = 0.6 \pm 30\%$ (the large error comes from a conservative estimate of SU(3) violation). It is of course impossible to polarize the kind of targets which are required for present-day neutrino DIS experiments, so no neutrino data are available, and thus little information on strangeness and no information at all on the quark-antiquark separation is available in the polarized case. At a neutrino factory, significant rates could be achieved with small targets [18]: with a detector radius of 50 cm, 100 m length, the structure functions g_1 , g_5 could be independently measured to an accuracy which is about one order of magnitude better than that with which g_1 is determined in present charged lepton DIS experiments.

We can then assess the information that one might obtain on the nucleon spin structure by generating pseudodata within different representative scenarios [25]. Assuming an 'anomaly' scenario one would determine $\Delta g = 0.9 \pm 0.1$; $\Delta \Sigma = 0.39 \pm 0.01$; $a_8 = 0.56 \pm 0.01$, while in an 'instanton' scenario $\Delta g =$ 0.2 ± 0.1 ; $\Delta \Sigma = 0.32 \pm 0.01$; $a_8 = 0.57 \pm 0.01$. Furthermore, in an 'instanton' scenario $[\Delta s - \Delta \bar{s}] (1, 1 \text{ GeV}^2) = -0.007 \pm 0.007$; while in a 'skyrmion" scenario one would observe $[\Delta s - \Delta \bar{s}] (1, 1 \text{ GeV}^2) = -0.106 \pm 0.008$. Note that the strange contribution, and hence the octet component, would be determined from the data directly, without having to use SU(3) (which would thus be tested in the process). Clearly, the distinct scenarios could be well separated from each other: in fact full flavor separation at the level of first moments would be possible. Hence, a resolution of the nucleon spin structure would be possible at a neutrino factory.

The situation would be less favorable for the x-dependence of parton distributions, because of the difficulty of disentangling the potentially large gluon contribution. If the gluon were well determined from other experiments, however, a full point-by-point determination of the polarized parton content of the nucleon would be possible, to an accuracy comparable to that of the un-

polarized case.

5 Exotica

On top of the standard processes discussed so far, the high luminosity at a neutrino factory allows the study of several rare or exotic processes. of which we give two examples.

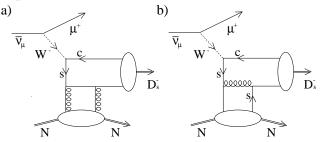


Fig. 3. Feynman diagram for hard exclusive D_s production

A first example is the extraction of off-diagonal (or skewed) parton distributions (SPD) from hard exclusive meson production. The Feynman diagrams for this process are shown in Fig. 3. If the virtuality Q^2 of the W boson is large compared to the nucleon momentum transfer t and all masses, then the cross section for the process factorizes [26] as $\frac{d\sigma}{dx_{Bj}dQ^2dt}(W^- + N \rightarrow D_s^- + N) =$ $H \otimes \Phi_D \otimes F$, where H is the cross–section for the underlying hard perturbative parton subprocess, Φ_D is the D^- fragmentation function, and $F(x, t, Q^2)$ is an SPD, which interpolates between the usual nucleon form factor G(t)(which is related to the first x-moment of F) and parton distribution F(x)(related to the $t \rightarrow 0$ limit of F). The estimated cross section for this process is $\sigma = 2.2 \times 10^{-5}$ pb, leading to 10^4 event/yr at the neutrino factory. Given good knowledge of the D_s fragmentation, the SPD can be measured. Because of relatively low backgrounds and the distinct experimental signature, this would be a favourable way of measuring SPDs, which have never been determined so far.

As another interesting 'exotic' process, consider neutrino–electron annihilation into hadrons through radiation of an intermediate virtual W [3]. One can then define the analogue of R-ratio of e^+e^- annihilation:

$$R_A \equiv \frac{\sigma(\bar{\nu}_e e^- \to \text{hadrons})}{\sigma(\bar{\nu}_e e^- \to \bar{\nu}_\mu \mu^-)}.$$
(8)

 $R_A(s)$ is the spectral function for annihilation into axial vector final states: at large \sqrt{s} , $R_A(s)$ can be computed in perturbative QCD from the underlying parton processes, while at low $\sqrt{s} \approx m_{\pi}$, $R_A(s)$ can be determined using PCAC from the relevant axial current matrix element. The threshold energy for the inverse muon decay process ($\bar{\nu}_{\mu}\mu^{-}$ final state) is $E_{\nu} = 11$ GeV, while the threshold for the lowest hadronic final state $\gamma\pi^{-}$ is $E_{\nu} = 19$ GeV, so at a neutrino factory one could perform some interesting tests of PCAC and chiral symmetry.

6 New Physics

All the standard physics items which we discussed so far can also be viewed as tests for new physics, or tools in searches for new physics. Specifically, different determinations of the weak mixing angle lead to tests of the electroweak sector through the comparison of the corresponding radiative corrections (Sect. 3.1). Determinations of the strong coupling (Sect. 3.2) and especially its running test the strongly interacting sector. Precision determinations of parton distributions (Sect. 4) are a necessary input in searches for new physics: in fact some recent possible indications of new physics could also be explained by invoking lack of accurate knowledge of parton distributions [27].

However, high-intensity neutrino beams can also be used to design specific searches for new physics, of which we also give two examples. First, one can exploit the copious production of charmed mesons to study specific nonstandard decay channels. An interesting possibility is the search for possible T-violation in the decays of the Λ_c [3]. Indeed, in the semileptonic decay $\Lambda_c^+ \rightarrow l^+ \nu \Lambda$ one can construct an experimentally observable T-odd correlation $C_T \equiv \langle \vec{\sigma}_{\Lambda} \cdot (\vec{p}_{\Lambda} \times \vec{p}_l) \rangle$ from the spin and momentum of the daughter hyperon and the momentum of the final-state lepton . This correlation cannot be affected by either strong or electromagnetic final state interactions, so a nonzero value for it is a measure of T-violation.

Another example is the search for lepton-flavour violating decays, such as $\mu \to e \bar{\nu}_{\tau} \nu_i$. The corresponding four-Fermi couplings could be probed at a neutrino factory down to a strength about $\sim 3 \times 10^{-4}$ weaker than ordinary weak interactions. Of course stronger bounds already exist in the charged lepton sector, but the current limits for processes involving neutrinos are only of order $\sim 10^{-1} - 10^{-2}$.

7 Outlook

The peculiar features of a neutrino beam is the availability of a probe which depends both on spin and flavor. However, the physics potential of such a beam can only be exploited given high enough intensity. Consequently, there is a whole class of measurements which is only possible at a neutrino factory. An example is charged–current polarized deep–inelastic scattering, which can only be studied accurately with a neutrino beam and a reasonably sized target: with charged lepton beams it is hard to separate charged–current and neutral– current events, and with low intensities it is impossible to polarize the target. Which of these measurements might be the most interesting at a neutrino factory will largely depend on the development of high–energy physics in the next decade. In any case, a neutrino factory has the potential of developing a broad program of short–baseline physics, which could answer many outstanding questions which are not likely to be addressed at any other experimental facility.

Acknowledgements: I thank Y. Kuno for inviting me to this very stimulating meeting, A. Donini for several discussions during the conference, and R. Ball and G. Ridolfi for a critical reading of the manuscript.

References

- [1] M. L. Mangano *et al.*, hep-ph/0105155.
- [2] C. Albright *et al.*, hep-ex/0008064.
- [3] I. I. Bigi *et al.*, hep-ph/0106177.
- [4] J. M. Conrad, M. H. Shaevitz and T. Bolton, Rev. Mod. Phys. 70 (1998) 1341.
- [5] http://muonstoragerings.web.cern.ch/muonstoragerings/; see also R. Garoby, these proceedings, CERN-PS-2001-055-RF.
- [6] P. Vilain et al. [CHARM-II Collaboration], Phys. Lett. B 335 (1994) 246.
- [7] E. A. Paschos and L. Wolfenstein, Phys. Rev. D 7 (1973) 91.
- [8] K. S. McFarland *et al.* [NuTeV Collaboration], hep-ex/9806013.
- [9] See e.g. E. Tournefier, hep-ex/0105091.
- [10] D. J. Gross and C. H. Llewellyn Smith, Nucl. Phys. **B14** (1969) 337.
- [11] J. D. Bjorken, Phys. Rev. 163 (1967) 1767.
- [12] J. H. Kim et al., Phys. Rev. Lett. 81 (1998) 3595.
- [13] S. I. Alekhin, Phys. Rev. D 63 (2001) 094022.
- [14] S. I. Alekhin and A. L. Kataev, Phys. Lett. B **452** (1999) 402.
- [15] S. Bethke, J. Phys. G **G26** (2000) R27.
- [16] S. Moch, J. A. Vermaseren and M. Zhou, hep-ph/0108033.

- [17] H. L. Lai *et al.* [CTEQ Collaboration], Eur. Phys. J. C12, 375 (2000).
 A. D. Martin, R. G. Roberts, W. J. Stirling and R. S. Thorne, Eur. Phys.
 J. C 4 (1998) 463; for a review see *e.g.* S. Forte, Nucl. Phys. A 666 (2000) 113.
- [18] R. D. Ball, D. A. Harris and K. S. McFarland, hep-ph/0009223.
- [19] V. Barone, C. Pascaud and F. Zomer, Eur. Phys. J. C12, 243 (2000).
- [20] See e.g. S. Forte, hep-ph/9409416; R. D. Ball and H. A. Tallini, J. Phys. G G25 (1999) 1327; G. M. Shore, hep-ph/9812355.
- [21] G. Altarelli and G. G. Ross, *Phys. Lett.* B212 (1988) 391; R. D. Carlitz, J. C. Collins and A. H. Mueller, *Phys. Lett.* B214 (1988) 229.
- [22] S. Forte, Phys. Lett. B224 (1989) 189; Nucl. Phys. B331 (1990) 1; S. Forte and E. V. Shuryak, Nucl. Phys. B357 (1991) 153.
- [23] S. J. Brodsky, J. Ellis and M. Karliner, *Phys. Lett.* B206 (1988) 309; J. Ellis and M. Karliner, hep-ph/9601280.
- [24] G. Altarelli, R.D. Ball, S. Forte and G. Ridolfi, *Nucl. Phys.* B496 (1997) 337;
 G. Altarelli, R. D. Ball, S. Forte and G. Ridolfi, *Acta Phys. Pol.* B29 (1998) 1145.
- [25] S. Forte, M. L. Mangano and G. Ridolfi, Nucl. Phys. **B602** (2001) 585.
- [26] J. C. Collins, L. Frankfurt and M. Strikman, Phys. Rev. D 56 (1997) 2982.
- [27] S. Kuhlmann, H. L. Lai and W. K. Tung, Phys. Lett. B 409 (1997) 271.