

Fundamental Parameters from Precision Tests¹

JENS ERLER

*Department of Physics and Astronomy, University of Pennsylvania,
Philadelphia, PA 19104-6396
E-mail: erler@langacker.hep.upenn.edu*

Abstract

I review how electroweak precision observables can be used to constrain the Higgs boson mass and the strong coupling constant. Implications for physics beyond the Standard Model are also addressed.

1 Introduction

Unlike most speakers before me, I never collaborated with Alberto Sirlin directly. However, my work and the way I look at precision tests of electroweak physics are heavily influenced by his work. In fact, it was the clarity of his papers (I have listed my all time favorites in Ref. [1]), which finally encouraged me to accept the task to write an independent FORTRAN package, to be used for the *Global Analysis of Particle Properties* (GAPP) [2]. It is a pleasure to be part of this Symposium in his honor and to meet many of his collaborators, some of them for the first time.

My talk should be understood as a continuation of Paul Langacker's contribution [3], in which he reviewed the history of electroweak physics until today. Using the latest set of data he presented, I want to discuss the determination of various parameters within and beyond the Standard Model (SM). I will spend some time talking about the extraction of the strong coupling constant, α_s , from electroweak processes, and I will give some details regarding the current constraints on the Higgs boson mass, M_H . Finally, I will briefly discuss oblique parameters, which are relevant to a specific class of new physics.

Paul showed a long list of observables (his Table 1) of current Z -pole experiments. In view on these results, one feels an obligation to stress the impressive agreement between the individual experiments and the SM predictions. In fact, there are only two Z pole results which deviate by more than 1.5σ from the SM, namely the hadronic peak cross section (1.7σ), and the forward-backward cross section asymmetry for bottom quark final states, $A_{FB}(b)$ (2.5σ).

Paul also showed a Table (his Table 2) of non Z pole experiments. Unlike a few months ago when the largest SM deviation occurred in the effective weak charge of Cs, $Q_W(\text{Cs})$, a new

¹Talk presented at the Symposium in Honor of Alberto Sirlin, NYU, NY, October 2000.

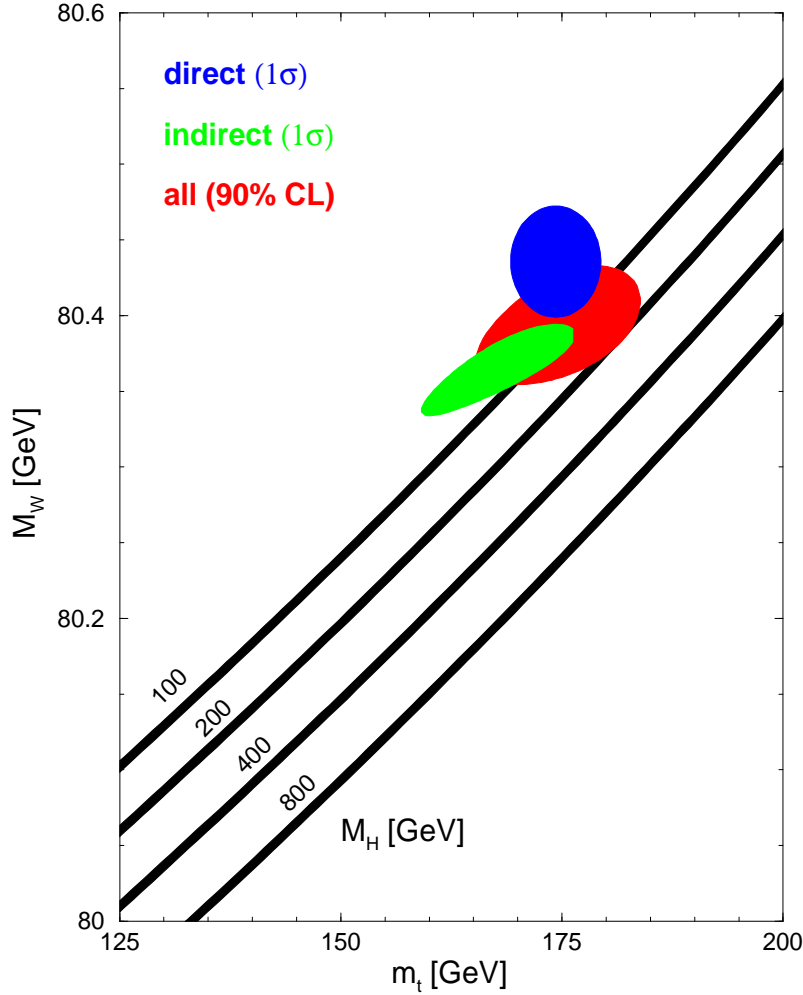


Figure 1: Direct and indirect determinations of M_W and m_t . The bands are the SM predictions for various values of M_H , their widths indicating the uncertainties from other inputs.

atomic structure theory calculation [4] now implies virtual agreement (1σ). Note, that a large deviation in Q_W could indicate the presence of an extra neutral gauge boson [5].

One way of summarizing the current situation is in the M_W – m_t plane. In Fig. 1 the direct measurements of the W boson and top quark masses are compared with their indirect determinations from precision tests and with the predictions of the SM for various values of M_H . One can see from the figure that the determinations are in perfect agreement with each other, and also with the SM provided the Higgs mass is strictly of order 100 GeV. The latter statement will be made more precise in the next Section. As for other SM parameters, for example the electromagnetic coupling constant at the Z scale, $\Delta\alpha(M_Z)$, the weak mixing angle, \hat{s} , *etc.*, see Paul Langacker’s talk [3].

2 M_H

From the precision data I obtain the result,

$$M_H = 86^{+48}_{-32} \text{ GeV}, \quad (1)$$

i.e., a 58% determination. The central value is 27 GeV or 0.6σ below the direct lower limit from LEP 2, $M_H > 113.2 \text{ GeV}$ (95% CL) [6] The 90% *central* confidence interval is

$$38 \text{ GeV} < M_H < 173 \text{ GeV}. \quad (2)$$

However, for a proper upper bound one should also take into account the direct search results at LEP 2, *i.e.* the exclusion of a Higgs boson with mass below 110 GeV or so, and the observation of several candidate events consistent with M_H around 115 GeV. Making use of Bayes' theorem [7],

$$p(M_H|\text{data}) = \frac{p(\text{data}|M_H)p(M_H)}{p(\text{data})}, \quad (3)$$

one can compute the entire probability distribution function of M_H conditional on the data and the validity of the SM. While the numerator, $p(\text{data})$, is easily obtained by properly normalizing the *posterior* probability density on the left-hand side, the *prior* probability, $p(M_H)$, demands some extra thought:

Depending on the case at hand, the prior can (i) contain additional information not included in the likelihood model, (ii) contain likelihood information obtained from previous measurements, or (iii) be chosen *non-informative*. As for the present case, I choose the *informative* prior, $p(M_H) = Q_{\text{LEP 2}} p^{\text{non-inf}}(M_H)$, where the non-informative part of the prior is,

$$p^{\text{non-inf}}(M_H) = M_H^{-1}. \quad (4)$$

The quantity,

$$Q_{\text{LEP 2}} = \frac{\mathcal{L}(\text{data}|\text{signal} + \text{background})}{\mathcal{L}(\text{data}|\text{background})}, \quad (5)$$

is an M_H dependent summary statistic of the Higgs searches at LEP 2. If the signal hypothesis gives a better (worse) description of the data than the background only hypothesis one finds a negative (positive) contribution to the total χ^2 . Note, that this is a consistent treatment also in the case of a large downward fluctuation of the background or even if no events are observed at all. See the talk by Giuseppe Degrassi for more details and a somewhat different perspective [8].

The choice (4) corresponds to a flat prior in the variable $\ln M_H$, and there are various ways to justify it. One rationale is that a flat distribution is most natural for a variable defined over all the real numbers. This is the case for $\ln M_H$ but not M_H^2 . Also, it seems that *a priori* it is equally likely that M_H lies, say, between 30 and 40 GeV, or between 300 and 400 GeV. In any case, the sensitivity of the posterior to the (non-informative) prior diminishes rapidly with the inclusion of more data. Both, $p(M_H)$ and $p^{\text{non-inf}}(M_H)$, are improper (not integrable) distributions, but the likelihood, $p(\text{data}|M_H)$, constructed from the precision measurements assures a proper posterior.

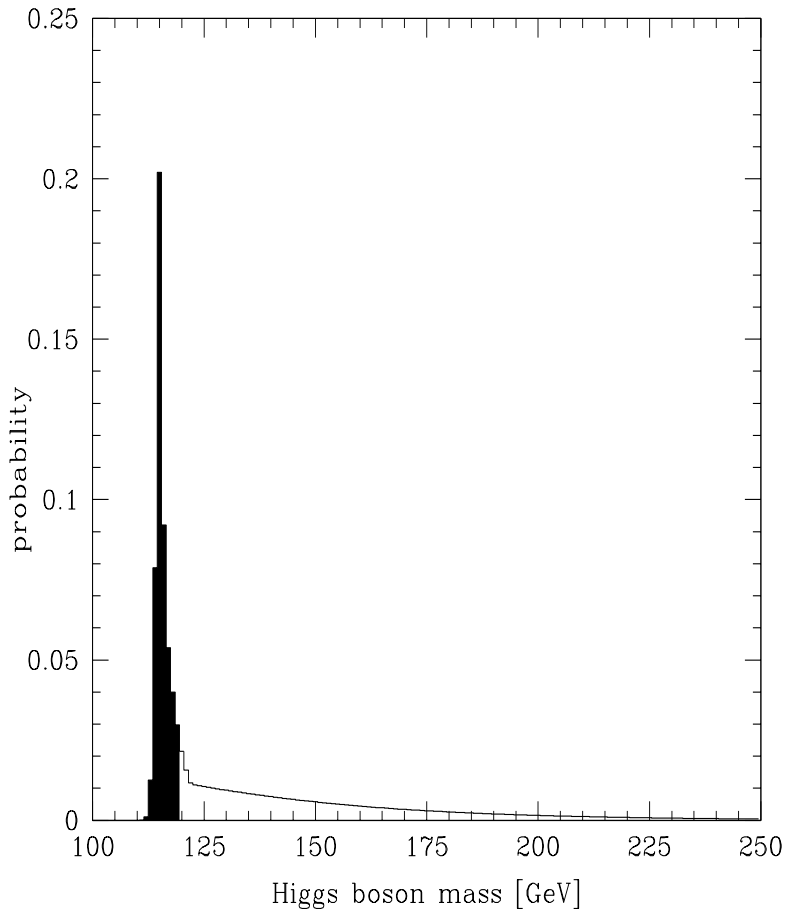


Figure 2: Probability distribution function [9] for the Higgs boson mass. The probability is shown for bin sizes of 1 GeV. Included are all available direct and indirect data. The shaded and unshaded regions each mark 50% probability.

Occasionally, the Bayesian method is criticized for the need of a prior, which would introduce unnecessary subjectivity into the analysis. Indeed, care and good judgement is needed, but the same is true for the likelihood model, which has to be specified in any statistical model. Moreover, it is appreciated among Bayesian practitioners, that the explicit presence of the prior can be advantageous: it manifests model assumptions and allows for sensitivity checks. From the theorem (3) it is also clear that any other method must correspond, mathematically, to specific choices for the prior. Thus, Bayesian methods are more general and differ rather in attitude: by their strong emphasis on the entire posterior distribution and by their first principles setup.

Including $Q_{\text{LEP } 2}$ in this way, one obtains the 95% CL upper limit $M_H \leq 201$ GeV, *i.e.* notwithstanding the observed excess events, the information provided by the Higgs searches at LEP 2 *increases* the upper limit by 28 GeV.

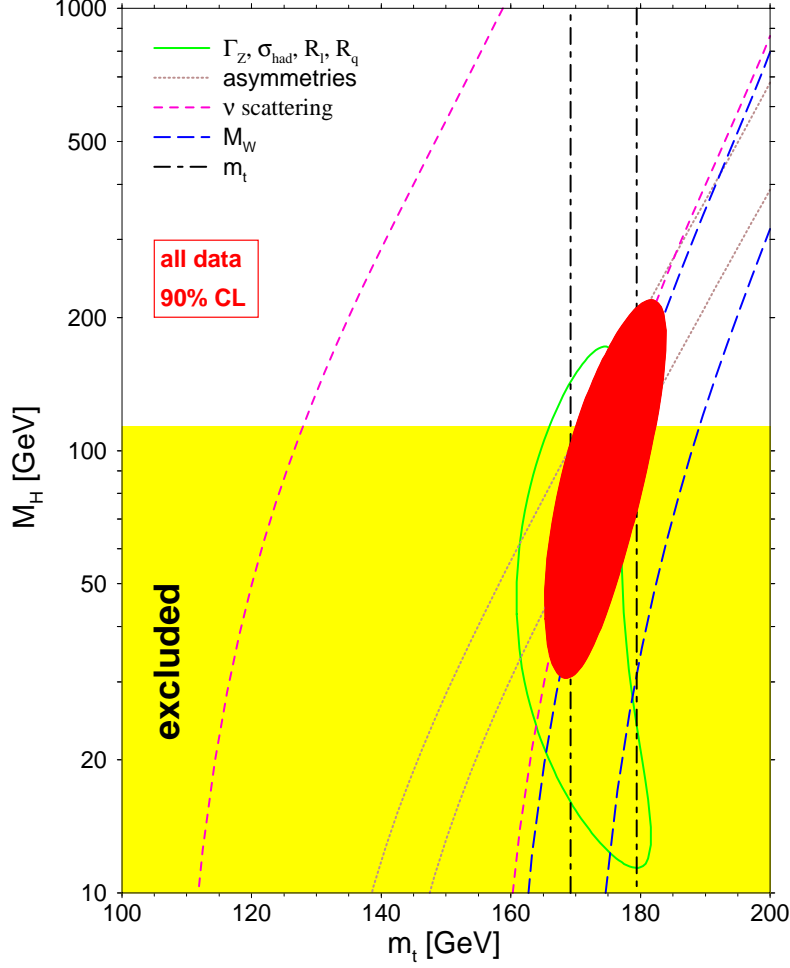


Figure 3: Current 1σ constraints on M_H and m_t from various precision observables. Their combination results in the red (solid) ellipse which contains 90% probability. The direct limit from LEP 2 is also indicated.

Given extra parameters, ξ^i , the distribution function of M_H is defined as the marginal distribution, $p(M_H|\text{data}) = \int p(M_H, \xi^i|\text{data}) \prod_i p(\xi^i) d\xi^i$. If the likelihood factorizes, $p(M_H, \xi^i) = p(M_H)p(\xi^i)$, the ξ^i dependence can be ignored. If not, but $p(\xi^i|M_H)$ is (approximately) multi-variate normal, then

$$\chi^2(M_H, \xi^i) = \chi_{\min}^2(M_H) + \frac{1}{2} \frac{\partial^2 \chi^2(M_H)}{\partial \xi_i \partial \xi_j} (\xi^i - \xi_{\min}^i(M_H)) (\xi^j - \xi_{\min}^j(M_H)). \quad (6)$$

The latter applies to our case, where $\xi^i = (m_t, \alpha_s, \alpha(M_Z))$. Integration yields,

$$p(M_H|\text{data}) \sim \sqrt{\det E} e^{-\chi_{\min}^2(M_H)/2}, \quad (7)$$

where the ξ^i error matrix, $E = (\frac{\partial^2 \chi^2(M_H)}{\partial \xi_i \partial \xi_j})^{-1}$, introduces a correction factor with a mild M_H

dependence. It corresponds to a shift relative to the standard likelihood model given by

$$\Delta\chi^2(M_H) \equiv \ln \frac{\det E(M_H)}{\det E(M_Z)}. \quad (8)$$

This effect *tightens* the M_H upper limit by 1 GeV. I also include theory uncertainties from uncalculated higher orders. This increases the upper limit by 5 GeV and finally yields

$$M_H \leq 205 \text{ GeV (95\% CL)}. \quad (9)$$

The entire probability distribution is shown in Fig. 2. Taking the data at face value, there is (as expected) a significant peak around $M_H = 115$ GeV, but more than half of the probability is for Higgs boson masses above the kinematic reach of LEP 2 (the median is at $M_H = 119$ GeV). However, if one would double the integrated luminosity and assume that the results would be similar to the present ones, one would find most of the probability concentrated around the peak. A similar statement will apply to Run II of the Tevatron at a time when about 3 to 5 fb⁻¹ of data have been collected.

The current status of Higgs mass constraints can also be summarized graphically in the M_H – m_t plane. Fig 3 shows the contours arising from the Z lineshape measurements; from Z pole asymmetries; from neutrino-hadron and neutrino-electron scattering; and from M_W . The direct measurement of m_t from the Tevatron, and the direct lower limit on M_H from LEP 2 are also shown. Notice, that all groups of measurements are consistent with each other and the SM, provided M_H is not much larger than its current lower limit.

3 α_s

Another fundamental SM parameter is the strong coupling constant, α_s . Remarkably, within the SM the cleanest determination of the QCD coupling comes from electroweak physics. Table 3 shows the constraints on α_s provided by various electroweak observables. A few comments:

- The quoted errors include the uncertainty from M_H which is allowed as a free parameter.
- The results are virtually unchanged if M_H is fixed to 115 GeV instead, corresponding to the most likely value according to Fig. 2.
- The results are *insensitive* to types of new physics which couple preferentially to vector boson self-energies (“oblique corrections”; see Section 4). $\alpha_s = 0.1201 \pm 0.0031$ allowing the oblique STU parameters introduced in Ref. [10].
- The extracted α_s is *very sensitive* to non-universal new physics (to the $Zb\bar{b}$ -vertex, etc.).
- It is amusing that the electroweak fit provides a more precise value than the QCD average, $\alpha_s = 0.1184 \pm 0.0031$ [11]. Authors addressing the combination of intrinsic QCD determinations of α_s feel uncomfortable with standard statistical procedures to combine information from various sources. This is mainly because (i) most uncertainties are

Γ_Z	$\alpha_s = 0.1182 \pm 0.0054$
σ_{had}	$\alpha_s = 0.1074 \pm 0.0073$
R_e	$\alpha_s = 0.1299 \pm 0.0083$
R_μ	$\alpha_s = 0.1267 \pm 0.0054$
R_τ	$\alpha_s = 0.1160 \pm 0.0072$
global fit	$\alpha_s = 0.1195 \pm 0.0028$

Table 1: α_s from electroweak physics. Γ_Z is the total Z width, σ_{had} is the hadronic cross section on the Z peak, while the R_ℓ are the three ratios of hadronic to leptonic Z decay widths.

strongly dominated by theory errors which oftentimes are no more than “best guesses”; (ii) there may be unknown correlations and common sources of uncertainties hampering straightforward averaging procedures. As a reasonable but subjective countermeasure, one chooses a very conservative attitude and inflates the error bars in a more or less *ad hoc* manner.

- The global fit result in Table 3 *cannot* be obtained by averaging the individual values due to both, experimental and theoretical (mainly from common inputs) correlations. While these represent major complications, they can be addressed effectively and unambiguously in a global fit (unlike in the QCD world average discussed before).

4 S and T

The so called oblique parameters, such as the S , T , and U parameters of Peskin and Takeuchi [10], are defined for types of new physics which (i) have no or negligible direct couplings to the standard fermions, and (ii) which have an associated mass scale much larger than M_Z . One example are non-standard contributions to the ρ parameter, which measures the difference in the radiative corrections to the W propagator relative to the Z propagator. In fact, the ρ_0 parameter is trivially related to the Peskin-Takeuchi parameter, T , through

$$\rho_0 = \frac{1}{1 - \alpha T}, \quad (10)$$

where by definition, $\rho_0 = 1$ in the SM. The S parameter, measures essentially the difference of the contributions to the Z propagator at $q^2 = M_Z^2$ relative to $q^2 = 0$. For example, a degenerate chiral fermion doublet gives a positive definite contribution to S given by,

$$S = \sum_i \frac{[t_{3L}(i) - t_{3R}(i)]^2}{3\pi} = \frac{4\hat{s}\hat{c}}{\hat{\alpha}} \frac{\Pi_{ZZ}^{\text{new}}(M_Z^2) - \Pi_{ZZ}^{\text{new}}(0)}{M_Z^2}, \quad (11)$$

where $t_{3L,R}$ denote the third component of isospin for the left and right-handed helicities, respectively, and $\hat{s}\hat{c}/\hat{\alpha}$ is a combination of gauge couplings. A global fit with S allowed gives,

$$S = +0.10_{-0.23}^{+0.13}, \quad (12)$$

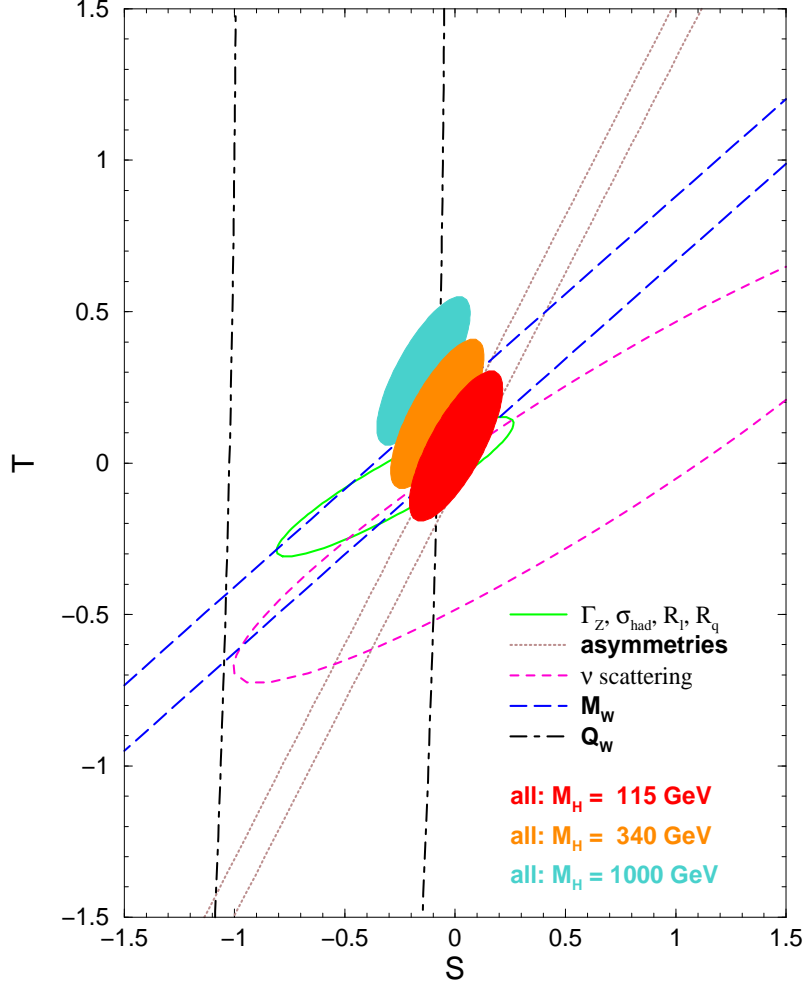


Figure 4: Current 1σ constraints on S and T from various precision observables.

and simultaneously $M_H = 42^{+166}_{-26}$ GeV. Notice, the much larger error on M_H compared to the SM fit. This is because S and M_H are almost perfectly anticorrelated with a correlation of -94% . Thus, in the presence of the S parameter, the M_H constraints are significantly weakened and we find the upper bound $M_H < 397$ GeV at the 95% CL.

If M_H is fixed at 115 GeV, we find $S = -0.033 \pm 0.064$. We can use this result to find constraints on extra degenerate fermion doublets. For example, a sequential or mirror family of fermions contributes $\Delta S = +\frac{2}{3\pi}$. From the expression

$$\frac{e^{-\chi^2(N_g=3)/2}}{e^{-\chi^2(N_g=3)/2} + e^{-\chi^2(N_g=4)/2}}, \quad (13)$$

we can therefore conclude that a degenerate 4th family is excluded at the 99.92% CL. Or we can turn things around and compute the number of extra families from the S parameter, $N_g = 2.84 \pm 0.30$. This is complementary to $N_\nu = 2.986 \pm 0.008$ arrived at from neutrino

counting at LEP 1, which now shows a deviation of 1.7σ from the SM prediction of $N_\nu = 3$. In essence, this is a consequence of the measured σ_{had} which deviates by the same amount.

The results on the S and T parameters (with $U = 0$) are summarized in Fig. 4, again broken down into various subsets of observables: the Z lineshape measurements; Z pole asymmetries; neutrino scattering; M_W ; and Q_W . It is seen that the precision data is consistent with the SM prediction, $S = T = 0$, in particular if M_H is relatively light.

One also sees that the S parameter is strongly correlated with T . Repeating the fit with T allowed yields $N_g = 3.02 \pm 0.46$ and $T = 0.06 \pm 0.12$. Thus, the constraints are weaker for a *non-degenerate* 4th family.

Acknowledgement:

It is a pleasure to thank the organizers for the invitation to a very memorable Symposium and Paul Langacker for collaboration.

References

- [1] W. J. Marciano and A. Sirlin, Phys. Rev. **D 22**, 2695 (1980).
 U. Amaldi *et al.*, Phys. Rev. **D 36**, 1385 (1987).
 G. Degrossi, S. Fanchiotti and A. Sirlin, Nucl. Phys. **B351**, 49 (1991).
 G. Degrossi and A. Sirlin, Nucl. Phys. **B352**, 342 (1991).
 S. Fanchiotti, B. Kniehl and A. Sirlin, Phys. Rev. **D 48**, 307 (1993) [hep-ph/9212285].
 P. Gambino and A. Sirlin, Phys. Rev. **D 49**, 1160 (1994) [hep-ph/9309326].
- [2] J. Erler, hep-ph/0005084.
<http://www.physics.upenn.edu/~erler/electroweak/GAPP.html>.
- [3] P. Langacker, these proceedings.
- [4] A. Derevianko, Phys. Rev. Lett. **85**, 1618 (2000) [hep-ph/0005274].
- [5] J. Erler and P. Langacker, Phys. Rev. Lett. **84**, 212 (2000) [hep-ph/9910315].
- [6] T. Junk, *Combined LEP Higgs Searches*, Talk presented at the *LEP Fest 2000*, CERN, October 2000.
- [7] T. Bayes, *Philos. Trans. R. Soc.* **53**, 370 (1763), reprinted in *Biometrika* **45**, 293 (1958).
- [8] G. Degrossi, these proceedings.
- [9] J. Erler, hep-ph/0010153.
- [10] M. E. Peskin and T. Takeuchi, Phys. Rev. Lett. **65**, 964 (1990).
- [11] S. Bethke, J. Phys. **G26**, R27 (2000) [hep-ex/0004021].