

Visualization of chiral condensate at finite temperature on the lattice *

Markus Feurstein, Harald Markum and Stefan Thurner

Institut für Kernphysik, TU Wien, Wiedner Hauptstraße 8-10, A-1040 Vienna, Austria

We perform an analysis of the topological and chiral vacuum structure of four-dimensional QCD on the lattice at finite temperature. From correlation functions we show the existence of local correlations between the topological charge density and the quark condensate on gauge average. We comment on sizes of clusters of nontrivial chiral condensate and of instantons in full QCD. By analysis of individual gauge configurations, we demonstrate that at the places in Euclidian space-time, where instantons are present, amplified production of quark condensate occurs.

It is believed that the instantons as carriers of the topological charge might play a crucial role in understanding the confinement mechanism of four-dimensional QCD, if one assumes that they form a so-called instanton liquid [1]. Instantons have topological charge Q being related to the zero eigenvalues of the fermionic matrix of a gauge field configuration via the Atiyah-Singer index theorem [2]. Recently, it was demonstrated that monopole currents which constitute a different topological excitation of compact SU(3) gauge theory, appear preferably in the regions of non-vanishing topological charge density [3,4]. It has been conjectured that both instantons and monopoles are related to chiral symmetry breaking [1,5,6]. In this contribution we further support this idea by the following results of a direct investigation of the local correlations of the quark condensate and the topological charge density on realistic gauge field configurations.

For the implementation of the topological charge on a Euclidian lattice we restrict ourselves to the so-called field theoretic definitions which approximate the topological charge density in the continuum, $q(x) = \frac{g^2}{32\pi^2} \epsilon^{\mu\nu\rho\sigma} \text{Tr} \left(F_{\mu\nu}(x) F_{\rho\sigma}(x) \right)$. We used the plaquette and the hypercube prescription. To get rid of quantum fluctuations and renormalization constants, we employed the Cabbibo-Marinari cooling method. Mathematically and numerically the local chiral condensate $\bar{\psi}\psi(x)$ is a diagonal ele-

ment of the inverse of the fermionic matrix of the QCD action. We compute correlation functions between two observables $\mathcal{O}_1(x)$ and $\mathcal{O}_2(y)$

$$g(y-x) = \langle \mathcal{O}_1(x) \mathcal{O}_2(y) \rangle - \langle \mathcal{O}_1 \rangle \langle \mathcal{O}_2 \rangle \quad (1)$$

and normalize them to the smallest lattice separation d_{\min} , $c(y-x) = g(y-x)/g(d_{\min})$. Since topological objects with opposite sign are equally distributed, we correlate the quark-antiquark density with the square of the topological charge density. Our simulations were performed for full SU(3) QCD on an $8^3 \times 4$ lattice with periodic boundary conditions. Applying a standard Metropolis algorithm has the advantage that tunneling between sectors of different topological charges occurs at reasonable rates. Dynamical quarks in Kogut-Susskind discretization with $n_f = 3$ flavors of degenerate mass $m = 0.1$ were taken into account using the pseudofermionic method. We performed runs in the confinement phase at $\beta = 5.2$. Measurements were taken on 1000 configurations separated by 50 sweeps.

Figure 1 shows results for the correlation functions of Eq. (1) with $\mathcal{O}_1 = \bar{\psi}\psi(x)$ and $\mathcal{O}_2 = q^2(y)$ (plaquette definition). The $\bar{\psi}\psi q^2$ -correlation function exhibits an extension of more than two lattice spacings, indicating nontrivial correlations. To gain information about the correlation lengths exponential fits to the tails of the correlation functions were performed. They show that an increasing number of cooling steps yields shorter correlation lengths. The corresponding screening masses are $\zeta = 0.59$ and $\zeta = 1.56$ in

*Supported in part by FWF under Contract No. P11456

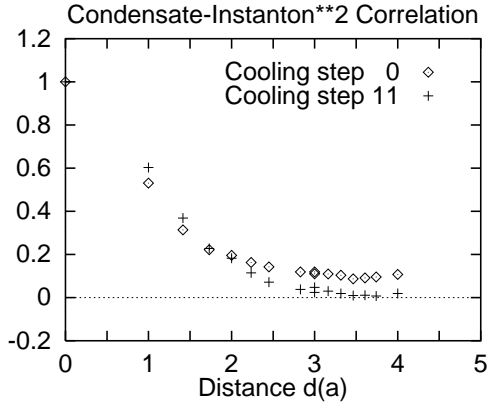


Figure 1. Correlation function of the quark-antiquark density and the topological charge density for 0 and 11 cooling steps. The correlations extend over two lattice spacings and indicate local coexistence of the quark condensate and topological objects.

inverse lattice units for 0 and 11 cooling steps, respectively. They have to be interpreted as effective masses and reflect the effective gluon exchange and the vacuum structure of QCD. It is assumed that the size ρ of a t'Hooft instanton $q_\rho(x) \sim \rho^4 (x^2 + \rho^2)^{-4}$ centered around the origin enters also into the associated distribution of the chiral condensate $\bar{\psi}\psi_\rho(x) \sim \rho^2 (x^2 + \rho^2)^{-3}$ [7]. To estimate ρ we fitted a convolution of the functional form $f(x) = \int \bar{\psi}\psi_\rho(t) q_\rho^2(x-t) dt$ to the data points. This was evaluated after 11 cooling steps where the configurations are reasonably dilute. Our fit yields $\rho(\bar{\psi}\psi q^2) = 1.8$ in lattice spacings. To check consistency we extracted from the qq -correlation a value of $\rho(qq) = 2.05$ which is in good agreement.

One may choose to directly visualize densities of the quark condensate and topological quantities on individual gauge fields rather than performing gauge averages. We pursue this in the following to get first insight into the local interplay of topology with chirally nontrivial regions. In a series of papers we found that at the local regions of clusters of topological charge density, which are identified with instantons, there are monopole trajectories looping around in almost all cases for both pure SU(2) and SU(3) gauge theories [3]. In Fig. 2 three typical topologically nontrivial configurations from SU(3) theory with

dynamical quarks on the $8^3 \times 4$ lattice in the confinement phase are shown for fixed time slices. We display the topological charge density (hypercube definition) by dark dots if the absolute value $|q(x)| > 0.003$. The quark-antiquark density is indicated by light dots whenever a threshold for $\bar{\psi}\psi(x) > 0.066$ is exceeded. Monopole currents are defined in the maximum Abelian projection and only one type is shown by lines. By analyzing dozens of gluon and quark field configurations we found the following results. The topological charge is hidden in quantum fluctuations and becomes visible by cooling of the gauge fields. For 0 cooling steps no structure can be seen in $q(x)$, $\bar{\psi}\psi(x)$ or the monopole currents, which does not mean the absence of correlations between them. After about 5 cooling steps clusters of nonzero topological charge density and quark condensate are resolved. These particular configurations contain a single instanton, a pair of antiinstantons and an instanton-antiinstanton pair. For more than 10 cooling steps both topological charge and chiral condensate begin to die out and eventually vanish. Combining the above finding of Fig. 1 showing that the correlation functions between $\bar{\psi}\psi(x)$ and $q^2(y)$ are not very sensitive to cooling together with the cooling history of the 3D images in Fig. 2, we conclude that instantons go hand in hand with clusters of $\bar{\psi}\psi(x) \neq 0$ also in the uncooled QCD vacuum [8].

Figure 2 has demonstrated that the quark-antiquark density attains its maximum values at the same positions where the extreme values of the topological charge density are situated. This behavior is further substantiated in Fig. 3 where the $\bar{\psi}\psi(x)$ -values are plotted against $q(x)$ for all points x . The nine selected configurations at 10 cooling steps have different topological content. At first sight a linear relationship between the absolute value of the topological charge density and the virtual quark density is suggested.

We comment on the behavior of the topological structure and the quark condensate when crossing the phase transition. The normalized correlation functions do not change qualitatively [3]. The strength of the correlations becomes, however, 2-3 orders of magnitude smaller. This means that the topological activity becomes much weaker in

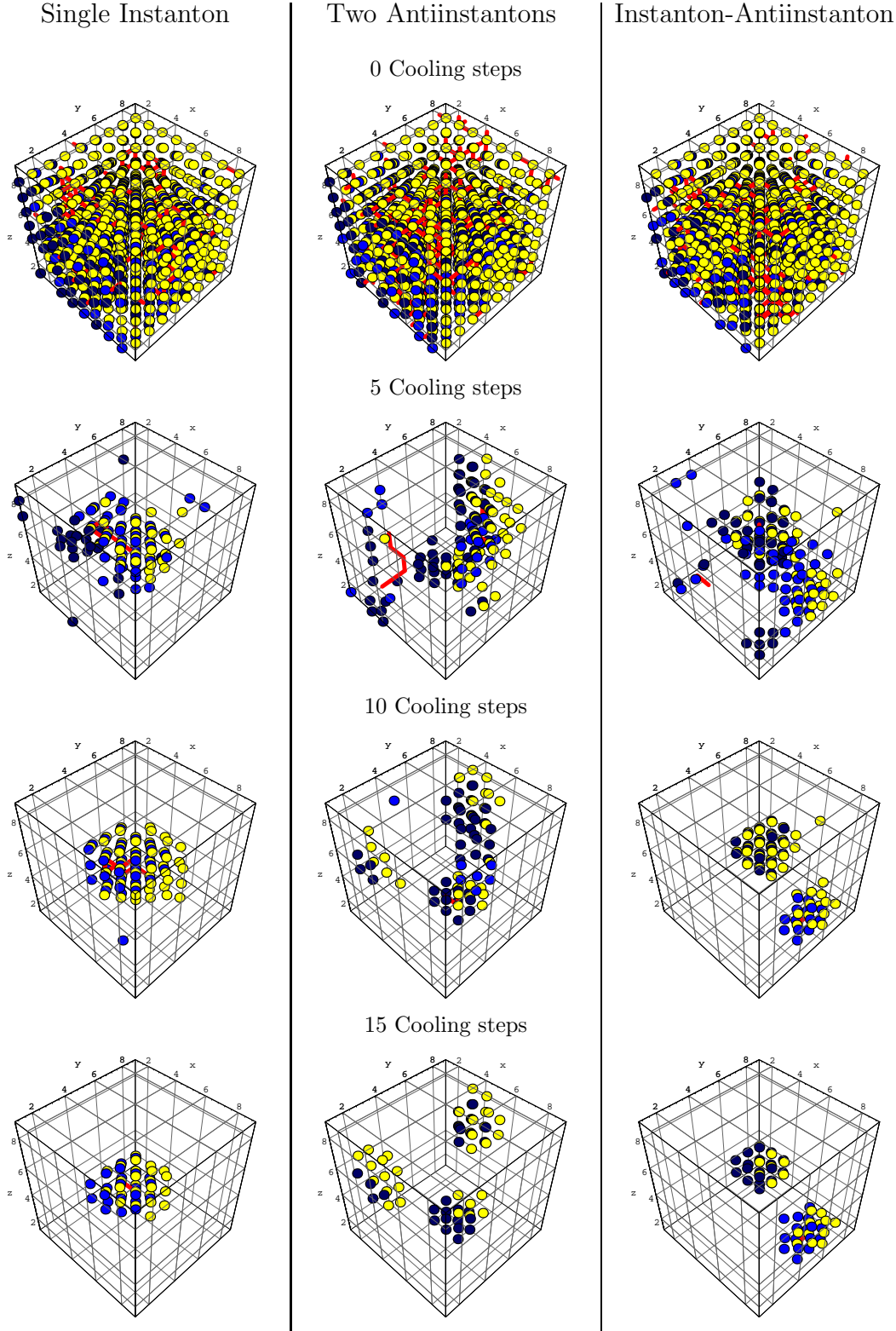


Figure 2. Cooling history for time slices of three gauge field configurations of $SU(3)$ theory with dynamical quarks. The columns represent a single instanton, a pair of antiinstantons and an instanton-antiinstanton pair as the configuration gets cooled. The dark dots represent the positive and negative topological charge density; the light dots the density of the quark condensate. It turns out that the quark condensate takes a non-vanishing value at the positions of instantons.

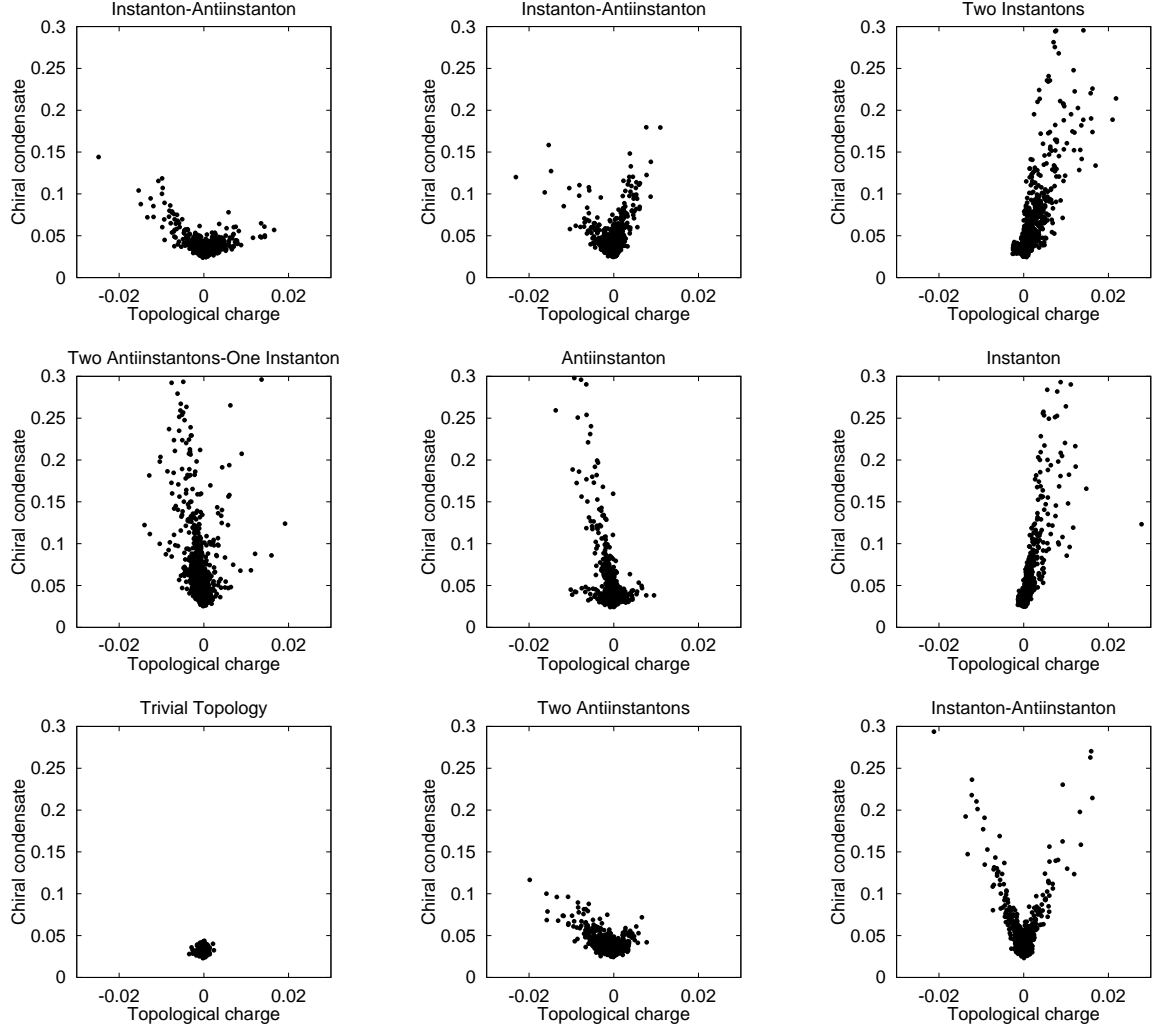


Figure 3. Scatter plots of the local chiral condensate $\psi\bar{\psi}(x)$ and the topological charge density $q(x)$ for nine configurations after 10 cooling steps. A linear relationship is suggested.

the deconfinement phase as expected. Most of the configurations have trivial net topological charge. This does not exclude the existence of instanton-antiinstanton pairs which become more difficult to be resolved at the smaller physical volume at $\beta = 5.4$ which we also considered. In less than one percent of the gauge field configurations instantons could be identified. The configurations we scanned did not show pronounced pictures of instantons and quark condensate. The quark-antiquark density is considerably lower and does not have the tendency to cluster anymore, $\bar{\psi}\psi(x)$ becomes uniformly distributed over the lattice sites. The maximum values of $\bar{\psi}\psi(x)$ in configurations in the deconfinement after 10 cooling steps are one order of magnitude smaller.

In summary, our calculations of correlation functions between topological charge and the quark condensate yield an extension of about two lattice spacings. The correlations suggest that the local chiral condensate takes a non-vanishing value predominantly in the regions of instantons and monopole loops. It was well known before that the chiral condensate is related to the topological charge and topological susceptibility. The visualization exhibited that the distribution of the “chiral condensate” concentrates around areas with enhanced topological activity (instantons, monopoles). We demonstrated that exactly at those places in Euclidian space-time, where tunneling between the vacua occurs, amplified production of quark condensate takes place. It must be emphasized that this represents the situation on a finite lattice with finite quark mass without the extrapolation to the thermodynamic and chiral limit. We found for full SU(3) QCD with dynamical quarks that the clusters of non-vanishing quark condensate have a size of about 0.4 fm, which corresponds to the instanton sizes observed in the same configurations. Visualization of quark and gluon fields might be especially useful to decide if the instanton-liquid model is realized in nature and if instanton-antiinstanton pairs appear in the deconfined phase. It might also help to clarify the question of the existence of a disoriented chiral condensate with consequences for heavy-ion experiments.

REFERENCES

1. E.V. Shuryak, Nucl. Phys. B302 (1988) 559.
2. M. Atiyah and I. Singer, Ann. Math. 87 (1968) 484.
3. S. Thurner, H. Markum, and W. Sakuler, in *Confinement 95*, Proceedings of the International Workshop, Osaka, Japan, 1995, edited by H. Toki *et al.* (World Scientific, 1996) 77; hep-th/9506123; S. Thurner, M. Feurstein, H. Markum, and W. Sakuler, Phys. Rev. D 54 (1996) 3457; M. Feurstein, H. Markum, and S. Thurner, Phys. Lett. B 396 (1997) 203; hep-lat/9702004.
4. M.N. Chernodub and F.V. Gubarev, JETP Lett. 62 (1995) 100; M. Fukushima, S. Sasaki, H. Suganuma, A. Tanaka, H. Toki, and D. Diakonov, hep-lat/9608084.
5. O. Miyamura, Nucl. Phys. B (Proc. Suppl.) 42 (1995) 538.
6. S. Thurner, M. Feurstein, and H. Markum, Phys. Rev. D (in print).
7. T. Schäfer and E.V. Shuryak, hep-ph/9610451.
8. S.J. Hands and M. Teper, Nucl. Phys. B347 (1990) 819.

DISCUSSIONS

Heinz J. Rothe, Univ. Heidelberg

1. *Your results suggest that the dynamical mechanism for the deconfinement phase transition and chiral symmetry restoration is the same. Is this also your opinion?*
2. *How does the cooling procedure affect the number of monopoles you see?*

Harald Markum

1. *It was shown by lattice simulations that the temperature and chiral phase transition coincide. My opinion is that there is a common driving force, maybe the gluon field itself.*
2. *Cooling smooths quantum fluctuations and uncovers topological charges. One of the caveats is that monopoles are gradually lost. This is a reason why one tries to develop alternative methods.*