A fast minimal residual solver for overlap fermions

Artan Boriçi

Physics Department, University of Tirana Blvd. King Zog I, Tirana-Albania borici@fshn.edu.al

and

Alban Allkoçi

Computer Science Section, Polytechnic University of Tirana Mother Theresa Square, Tirana-Albania alban@fie.upt.al

Abstract

Computing quark propagators with overlap fermions requires the solution of a shifted unitary linear system. Jagels and Reichel have shown that for such systems it is possible to construct a minimal residual algorithm by short recurrences. The Jülich-Wuppertal group have found this algorithm to be the fastest among overlap solvers. In this paper we present a three-term recurrence for the Arnoldi unitary process. Using the new recurrence we construct a minimal residual solver which is the fastest among all Krylov subspace algorithms considered so far for the overlap inversion.

1 Introduction

Lattice theories with chiral quarks provide an accurate tool for studying the physics of strong interactions. The physical information of these theories is contained in quark propagators, which are then combined to construct meson, nucleon and even more complicated elementary particle propagators. Quark propagator computations amount to solving large linear systems of the type:

$$Dx = b \tag{1.1}$$

where $D \in \mathbb{C}^{N \times N}$ is a dense matrix operator representing the chiral Dirac operator on a regular four dimensional space-time lattice, $x, b \in \mathbb{C}^N$ are the quark propagator and its source.

More than a decade ago two formulations of chiral fermion theories were discovered: the domain wall fermions [1, 2] and overlap fermions [3]. These apparently different formulations are closely related to each other [4]. In particular, the truncated overlap variant of domain wall fermions [5] can be shown to be equivalent to overlap fermions in four dimensions at any lattice spacing [6]. Therefore, for computational purposes it is sufficient to consider the Neuberger Dirac operator, which is a shifted unitary matrix of the form [7]:

$$D = c_1 \mathbf{1} + c_2 V \tag{1.2}$$

where

$$V = D_W (D_W^* D_W)^{-1/2}$$
(1.3)

$$c_1 = (1+m)/2 \tag{1.4}$$

$$c_2 = (1-m)/2 \tag{1.5}$$

Here D_W is the Wilson-Dirac operator, which is a non-Hermitian sparse matrix. It is easy to see why V is a unitary matrix: starting from the singular value decomposition of $D_W = X\Sigma Y^*$, one gets $V = XY^*$.

Another way to look into the Neuberger operator is to use operators $\Gamma_5 = \text{diag}(I_{N/2}, -I_{N/2})^{-1}$ and $\hat{\Gamma}_5 = \text{sign}(H_W)$, where $H_W = \Gamma_5 D_W$ is the Hermitian Wilson-Dirac operator. In this case

¹We assume a Dirac spinor ordering compatible with the definition of Γ_5 .

it is easy to see that the overlap operator takes the form:

$$D = c_1 \mathbf{1} + c_2 \Gamma_5 \Gamma_5 \tag{1.6}$$

This representation can be used to show that D^*D commutes with Γ_5 . As a result, D^*D is block diagonal in the chiral basis of Γ_5 . This observation has important applications: if we would like to solve linear systems with coefficient matrix D^*D we can use Conjugate Gradients (CG) algorithm, which we know is optimal. Indeed, CG is very well suited for the molecular dynamics algorithm which generates the ensemble of gauge fields in lattice QCD with overlap fermions.

However, another important task is the computation of quark propagators which we consider here. This requires the solution of the linear systems of the type 1.1. One can still use CG on normal equations (CGNE) but this method may not be optimal in this case. In this paper we seek optimal solutions of the above system in the Krylov subspace:

$$x \in \mathcal{K}_k = span\{b, Db, \dots, D^{k-1}b\}$$
(1.7)

It is well known that the generalized minimal residual method (GMRES) is the optimal method that can be constructed in this subspace. However, it is well known as well that the underlying Arnoldi process produces long recurrences, a feature which limits the benefits of the GMRES algorithm for large problems. Nonetheless, Jagels and Reichel [8] found that for shifted unitary systems it is possible to construct an Arnoldi process with short recurrences. The method, the shifted unitary minimal residual algorithm (SUMR) was shown by Jülich-Wuppertal group [9] to be the fastest linear solver for quark propagator computations.

Here we propose an approach, which is based on a three-term recurrence of the unitary Arnoldi process. This process is used to construct two optimal Krylov subspace methods: the shifted unitary orthogonal method (SUOM) and its geometric optimal counterpart SHUMR. We show that this algorithm converges faster then SUMR for all lattices and quark masses considered in this paper.

The paper is organised as follows: section 2 describes the new recurrence of the unitary Arnoldi process. Section 3 deals with the construction of the SUOM and SHUMR algorithms.

In section 4 we compare directly these algorithms to SUMR and other Krylov subspace methods. Conclusions are drawn in section 5.

2 A three-term recurrence for the Arnoldi unitary process

Our aim in this section is to construct an orthogonal basis of the Krylov subspace 1.7 with as few operations as possible which will then be useful for the solution of the linear system 1.1. As a starting point we use the well-known Arnoldi process [10], which is essentially a modified Gram-Schmidt process, given in Algorithm 1. After k steps of this algorithm, the next

Algorithm 1Arnoldi process $q_1 = b/||b||^2$ for k = 1, ... do $w = Vq_k$ for j = 1, ..., k do $h_{kj} = q_j^* w$ $w := w - q_j h_{jk}$ end for $h_{k+1,k} = ||w||_2$ if $h_{k+1,k} = 0$ thenstopend if $q_{k+1} = w/h_{k+1,k}$ end for

unnormalized Arnoldi vector is given by:

$$\tilde{q}_{k+1} = Vq_k - \sum_{j=1}^k q_j h_{jk}$$
(2.1)

The right hand side contains a linear combination over all computed Arnoldi vectors. This makes the overall complexity of the algorithm to grow quadratically with k. Moreover, the

computer memory grows linearly with k, a requirement which is often prohibitive and thus undesirable for large problems like ours.

Fortunately, for unitary matrices one can do better. After k steps of Algorithm 1 we can write:

$$VQ_{k} = Q_{k}H_{k} + h_{k+1,k}q_{k+1}e_{k}^{T} \equiv Q_{k+1}\tilde{H}_{k}$$
(2.2)

where $Q_k = [q_1, \ldots, q_k]$ is the matrix of orthonormal Arnoldi vectors, H_k is an $k \times k$ upper Hessenberg matrix and \tilde{H}_k is a $k + 1 \times k$ matrix obtained by appending the row $h_{k+1,k}e_k^T$ to the matrix H_k .

Proposition 2.1 \tilde{H}_k has orthonormal columns.

Proof. Multiplying both sides of 2.2 from left by Q_k^* we get:

$$Q_k^* V Q_k = H_k \tag{2.3}$$

Multiplying both sides of 2.2 from left again but now by $(VQ_k)^*$ we get:

$$I_k = Q_k^* V^* Q_k H_k + h_{k+1,k} (q_{k+1}^* V Q_k)^* e_k^T$$
(2.4)

From 2.3 and 2.2 one gets $Q_k^* V^* Q_k = H_k^*$ and $q_{k+1}^* V Q_k = h_{k+1} e_k^T$. Thus, we find that:

$$I_{k} = H_{k}^{*}H_{k} + h_{k+1,k}^{2}e_{k}e_{k}^{T} = \tilde{H}_{k}^{*}\tilde{H}_{k}$$
(2.5)

which proves the proposition.

Corollary 2.2 From 2.5 it is clear that H_k is a unitary matrix if its last column is normalised.

This property was used be Jagels and Reichel to write H_k as a product of k elementary Givens rotations, which are then exploited to construct a coupled two-term recurrence Arnoldi algorithm (see Algorithm 3.1 of [8]). They note that solving the coupled recurrences would still lead to an algorithm where all vectors are required.

In contrast to their work, we give an algorithm which is defined by short recurrences. We start by noting that the LU-decomposition of the upper Hessenberg matrix H_k can be written in the form:

$$H_k = L_k U_k^{-1} \tag{2.6}$$

where L_k is a lower bidiagonal matrix and U_k is upper triangular. For our convenience, we take the diagonal elements of U_k to be one. Substituting this decomposition into 2.5, multiplying the result from the right by U_k and from the left by U_k^* we get:

$$U_k^* U_k = L_k^* L_k + h_{k+1,k}^2 e_k e_k^T$$
(2.7)

Since the right hand side is a tridiagonal Hermitian matrix so must be the left hand side. Hence, U_k should be upper bidiagonal. This decomposition, eq. 2.6 was used for the first time by Rutishauser to compute the eigenvalues of orthogonal Hessenberg matrices [11]. We can easily extend this decomposition for the matrix \tilde{H}_k :

$$\tilde{H}_k = \hat{L}_k U_k^{-1}, \quad \hat{L}_k = L_k + l_{k+1,k} e_k^T$$
(2.8)

which gives $h_{k+1,k} = l_{k+1,k}$.

Multiplying both sides of 2.2 by U_k we get:

$$VQ_k U_k = Q_k L_k + l_{k+1,k} q_{k+1} e_k^T.$$
(2.9)

This way, the next Arnoldi vector can be computed using:

$$l_{k+1,k} q_{k+1} = (V - l_{kk}I)q_k + Vq_{k-1}u_{k-1,k}$$
(2.10)

where

$$u_{k-1,k} = -\frac{q_{k-1}^* V q_k}{q_{k-1}^* V q_{k-1}}$$
(2.11)

and

$$l_{kk} = q_k^* V q_k + q_k^* V q_{k-1} u_{k-1,k}$$
(2.12)

These expressions allow us to construct the three-term recurrence Arnoldi unitary process as given in Algorithm 2.

Note that the algorithm needs an additional inner product than the usual (eg. Lanczos) threeterm recurrence algorithms. The reason is the appearance of the matrix V both in the diagonal and subdiagonal terms of 2.10. The algorithm is equivalent to the normal Arnoldi algorithm in exact arithmetic as the following proposition shows: Algorithm 2 Arnoldi unitary process

 $u_{01} = 0, q_1 = b/||b||^2$ for k = 1, ... n do $w_k = Vq_k$ $u_{k-1,k} = -(q_{k-1}^*w_k)/(q_{k-1}^*w_{k-1})$ (for k > 1) $l_{kk} = q_k^*w_k + q_k^*w_{k-1}u_{k-1,k}$ $w_{k+1} = w_k - l_{kk}q_k + u_{k-1,k}w_{k-1}$ $l_{k+1,k} = ||w_{k+1}||_2$ if $l_{k+1,k} = 0$ then stop end if $q_{k+1} = w_{k+1}/l_{k+1,k}$ end for

Proposition 2.3 Given q_1 and V unitary the unitary Arnoldi process, Algorithm 2 generates the orthonormal vectors Q_k , the lower and upper bidiagonal matrices L_k , U_k such that $\hat{L}_{k+1}U_k^{-1}$ is a matrix with orthonormal columns.

Proof. The algorithm produces orthonormal vectors Q_k and matrices L_k and U_k such that equations 2.9 is satisfied. Multiplying both sides of these equations by U_k^{-1} we get new equations where $L_k U_k^{-1}$ is upper Hessenberg. From Proposition 2.1 follows that \tilde{H}_k and thus $\hat{L}_{k+1} U_k^{-1}$ is a matrix with orthonormal columns.

Remark 2.4 Both Arnoldi processes produce the same basis for the Krylov subspace but Algorithm 2 is more efficient: its complexity is linear in k and its computer memory requirement is constant at each step k.

3 Optimal Krylov subspace methods for the overlap inversion

The overlap operator is a non-Hermitian matrix operator. For such matrices GMRES is known to be the optimal algorithm. We call this class of algorithms geometrically optimal. Another algorithm which can be used for such problems is the full orthogonalisation method (FOM). In this case the k^{th} residual vector,

$$r_k = b - Dx_k \tag{3.1}$$

lies orthogonal to the Krylov subspace \mathcal{K}_k . Because of this algebraic property we call this class of algorithms algebraically optimal. It can be shown that when the norm-minimising process of GMRES is converging rapidly, the residual norms in the corresponding Galerkin process of FOM exhibit similar behaviour [12].

Both methods GMRES and FOM use the Arnoldi process to generate the iterates. In this section we will use the Arnoldi unitary process to construct two algorithms: the first one is the specialisation of FOM to shifted unitary systems, whereas the second is the specialisation of GMRES to these systems.

3.1 A full orthogonalisation strategy

We seek the solution in the Krylov subspace spanned by the Arnoldi vectors, i.e.

$$x_k = Q_k y_k, \quad y_k \in \mathbb{C}^k \tag{3.2}$$

Assuming for simplicity that ||b|| = 1, and using eq. 3.1 the residual vector will be,

$$r_k = Q_k e_1 - DQ_k y_k \tag{3.3}$$

Using the definition of D, eq. 1.2 and the relation 2.9 we get:

$$r_k = Q_k e_1 - Q_{k+1} (c_1 \tilde{\mathbf{1}}_k + c_2 \hat{L}_k U_k^{-1}) y_k$$
(3.4)

where $\tilde{1}_k$ is obtained by appending a row of k zeros to the unit matrix 1. Projecting this equation onto the Krylov subspace \mathcal{K}_k one has:

$$o = e_1 - (c_1 \mathbf{1}_k + c_2 L_k U_k^{-1}) y_k \tag{3.5}$$

or equivalently:

$$(c_1U_k + c_2L_k)z_k = e_1, \quad z_k = U_k^{-1}y_k$$
 (3.6)

Note that the matrix on the left hand side is tridiagonal and we can write:

$$T_k z_k = e_1, \quad T_k = c_1 U_k + c_2 L_k$$
 (3.7)

The LU decomposition of the matrix T_k is denoted by $T_k = \tilde{L}_k \tilde{U}_k$. Hence the solution can be written as:

$$z_{k} = \tilde{U}_{k}^{-1} \tilde{L}_{k}^{-1} e_{1} = \tilde{U}_{k}^{-1} \begin{pmatrix} \tilde{L}_{k-1}^{-1} e_{1} \\ \alpha_{k} \end{pmatrix} = \begin{pmatrix} z_{k-1} \\ 0 \end{pmatrix} + \alpha_{k} \tilde{U}_{k}^{-1} e_{k}$$
(3.8)

where

$$\alpha_k = e_k^T T_k^{-1} e_1 = e_k^T \tilde{L}_k^{-1} e_1$$
(3.9)

Then from $x_k = Q_k U_k z_k$ with $Q_k U_k = [Q_{k-1}U_{k-1}, q_k + q_{k-1}u_{k-1,k}]$ and from the recurrence for z_k , eq. 3.8 we get:

$$x_k = Q_{k-1}U_{k-1}z_{k-1} + \alpha_k \ Q_k U_k \tilde{U}_k^{-1} e_k$$
(3.10)

Finally, denoting,

$$w_k = Q_k U_k \tilde{U}_k^{-1} e_k \tag{3.11}$$

we have:

$$x_k = x_{k-1} + \alpha_k w_k \tag{3.12}$$

Using this result and the definition of the residual vector, eq. 3.1 we get:

$$r_k = r_{k-1} - \alpha_k D w_k \tag{3.13}$$

Using matrices \tilde{L}_k, \tilde{U}_k it is easy to show (see Appendix A) that the following recurrences hold:

$$w_k = q_k + q_{k-1}u_{k-1,k} + \frac{\gamma_{k-1}}{\tilde{l}_{k-1,k-1}}w_{k-1}$$
(3.14)

$$\alpha_k = \frac{\beta_{k-1}}{\tilde{l}_{kk}} \alpha_{k-1} \tag{3.15}$$

$$\tilde{l}_{kk} = c_1 + c_2 l_{kk} - \frac{\beta_{k-1} \gamma_{k-1}}{\tilde{l}_{k-1,k-1}}$$
(3.16)

where $\beta_k = -c_2 l_{k+1,k}$ and $\gamma_k = -c_1 u_{k,k+1}$.

In this way we have specified the iterations for this linear solver, which is called the shifted unitary orthogonal method or SUOM. Below we give the MATLAB function SUOM.m. ² The input is the right hand side vector b, the exact solution x_0 , the unitary matrix V, the real constants c_1 and c_2 , the tolerance *tol* and the maximum number of iterations *imax*. The output is the error norm history rr and the solution x.

```
function [rr,x] = SUOM(b,x0,V,c1,c2,tol,imax);
b=b(:);
N=max(size(b));
vzero=zeros(N,1);
x=vzero;
r=b;
rho = norm(r);
rnorm=rho;
rr=norm(x0);
alpha = rho;
u12=0;
beta=1;
L11_tilde=1;
q=r/rho;
```

²An e-copy of the function can be downloaded form the hep-lat posting of the paper: MATLAB codes are left intact when included in the body of the LaTeX source.

```
q_old=vzero; v_old=vzero; w_old=vzero; s_old=vzero;
counter = 1;
while ((rnorm > tol) \& (counter <= imax));
 v = V * q;
  if (counter > 1),
    u12 = -(q_old '*v)/(q_old '*v_old);
  end
 gamma = -c1 * u12;
 L11 = (q' * v) + u12 * (q' * v_old);
  q_tilde = v - L11 * q + u12 * v_old;
  L21=norm(q_tilde);
  if (L21 \le tol), break, end;
 w=q+q_old*u12+w_old*gamma/L11_tilde;
  s=c1*(q+q_old*u12)+c2*(v+v_old*u12)+s_old*gamma/L11_tilde;
  L11\_tilde=c1+c2*L11\_beta*gamma/L11\_tilde;
  alpha=alpha*beta/L11_tilde;
  x=x+w*alpha;
  r=r-s*alpha;
  q_old=q; v_old=v; w_old=w; s_old=s;
  q = q_tilde / L21;
  beta=-c2*L21;
  rnorm = norm(r);
```

```
rr = [rr; norm(x0-x)];
```

```
counter++;
```

```
end
```

Note that the code can be trivially changed in order to get the residual error norm instead of the error norm, or to use x_0 as a starting guess by defining the starting residual error as

 $r = b - Dx_0.$

Another advantage of our MATLAB code is its easy inclusion into a C++ code which uses uBLAS libraries for inner products and Euclidean norms ³. We have used these libraries to construct such a C++ function for use with overlap fermions. In this case, the matrix-vector multiplication is an external routine which applies the inverse square root of $D_W^*D_W$ to the current Arnoldi vector q followed by a D_W multiplication.

3.2 A minimal residual strategy

As in the previous case our starting point is the Krylov subspace \mathcal{K}_k . But instead of projecting the residual vector we seek the minimum of its 2-norm on this subspace. The solution in this case is denoted by \tilde{x}_k and is written formally as a solution of a Least Squares Problem (LSP):

$$\tilde{x}_k = \arg\min_{x \in \mathcal{K}_k} \|b - Dx\|_2 \tag{3.17}$$

Requiring $x = Q_k y$ and using eq. 3.4 we get:

$$\tilde{y}_{k} = \arg\min_{y \in \mathbb{C}^{k}} \left\| Q_{k+1} \left[e_{1} - (c_{1} \tilde{1}_{k} + c_{2} \hat{L}_{k} U_{k}^{-1}) y \right] \right\|_{2}$$
(3.18)

Since Arnoldi vectors are orthonormal, the matrix Q_{k+1} can be ignored and we end up with a much smaller LSP. Note that the matrix $\tilde{H}_k = \hat{L}_k U_k^{-1}$ has orthonormal columns (see Proposition 2.1), a property which can be used to get a short recurrence algorithm as in the case of the SUMR algorithm [8]. However, as in the case of SUOM, we follow a strategy that involves a tridiagonal matrix in the LSP. This way the solution of the smaller problem is given by:

$$\tilde{z}_k = \arg\min_{z \in \mathbb{C}^k} \left\| e_1 - (c_1 U_k + c_2 \hat{L}_k) z \right\|_2, \quad \tilde{y}_k = U_k \tilde{z}_k$$
(3.19)

where

$$c_1 U_k + c_2 \hat{L}_k = \begin{pmatrix} T_k \\ \nu e_k^T \end{pmatrix} \equiv \tilde{T}_k, \quad \nu = c_2 \ l_{k+1,k}$$
(3.20)

In order to compute the iterates from those of the SUOM algorithm we split the solution vector as follows:

$$\tilde{z}_k = z_k + \xi_k \tag{3.21}$$

³http://www.boost.org/libs/numeric/ublas/doc/overview.htm

Using equations 3.7-3.9 we get:

$$\xi_k = \arg\min_{\xi \in \mathbb{C}^k} \left\| \nu \alpha_k e_{k+1} + \tilde{T}_k \xi \right\|_2$$
(3.22)

We solve this LSP by QR factorization of the matrix \tilde{T}_k :

$$\tilde{T}_k = O_k^* \tilde{R}_k, \quad \tilde{R}_k = \begin{pmatrix} R_k \\ 0 \end{pmatrix}$$
(3.23)

with O_k being a $k + 1 \times k + 1$ unitary matrix and R_k an upper tridiagonal matrix. Therefore we have:

$$\xi_k = \arg\min_{\xi \in \mathbb{C}^k} \left\| \nu \alpha_k O_k e_{k+1} + \tilde{R}_k \xi \right\|_2$$
(3.24)

As it is usual in this case, the unitary matrix can be constructed using Givens rotations. At step k one can express it in the form:

$$O_{k} = G_{k} \begin{pmatrix} O_{k-1} & 0 \\ 0 & 1 \end{pmatrix}, \quad G_{k} = \begin{pmatrix} I_{k-1} & & \\ & c_{k} & s_{k} \\ & -\bar{s}_{k} & c_{k} \end{pmatrix}, \quad c_{k}^{2} + |s_{k}|^{2} = 1$$
(3.25)

From this it is clear that:

$$O_k e_{k+1} = s_k e_k + c_k e_{k+1} aga{3.26}$$

which gives:

$$\min_{\xi \in \mathbb{C}^k} \left\| \nu \alpha_k O_k e_{k+1} + \tilde{R}_k \xi \right\|_2 = \min_{\xi \in \mathbb{C}^k} \left\| \nu \alpha_k s_k e_k + R_k \xi \right\|_2 + \left| \nu \alpha_k c_k \right|$$
(3.27)

The right hand side is minimal if its first term is minimal. If we assume that R_k has full rank then this term must vanish. In this case the solution is given by:

$$\xi_k = -R_k^{-1} e_k \nu \alpha_k s_k \tag{3.28}$$

Using 3.18-3.21, the solution to the original problem can be written as:

$$\tilde{x}_k = Q_k U_k z_k + Q_k U_k \xi_k = x_k + Q_k U_k \xi_k \equiv x_k + \hat{x}_k$$
(3.29)

where

$$\hat{x}_k = -Q_k U_k R_k^{-1} e_k \nu \alpha_k s_k \tag{3.30}$$

In order to simplify the expression we define the matrix P_k :

$$P_k = [p_1, \dots, p_k] = Q_k U_k R_k^{-1}$$
(3.31)

and denote $\omega_k = \nu \alpha_k s_k$. This way we have:

$$\hat{x}_k = -\omega_k p_k \tag{3.32}$$

To complete the algorithm one should write the recurrence on p_k . Multiplying both sides of 3.31 by R_k from the right we get $P_k R_k = Q_k U_k$, which gives:

$$p_k \mu_k + p_{k-1} \varepsilon_k + p_{k-2} \theta_k = q_k + q_{k-1} u_{k-1,k}$$
(3.33)

where by μ_k , ε_k and θ_k we denote the only non-zero entries of the last column of R_k . From this equation we get:

$$p_{k} = (q_{k} + q_{k-1}u_{k-1,k} - p_{k-1}\varepsilon_{k} - p_{k-2}\theta_{k})/\mu_{k}$$
(3.34)

This completes the description of the method, which we call SHUMR in order to distinguish it from the SUMR algorithm. The details of the QR decomposition are given in Appendix B. The MATLAB code of the algorithm is listed below. It differs from the SUOM code with lines between "*start added lines*" and "*end added lines*". One can make here the same remarks as made in the case of the SUOM.m function. In particular, the code can be easily modified into a C++ code using uBLAS libraries.

```
function [rr,x] = SHUMR(b,x0,V,c1,c2,tol,imax);
b=b(:);
N=max(size(b));
vzero=zeros(N,1);
x=vzero;
r=b;
rho = norm(r);
```

rnorm=rho;

```
rr = norm(x0);
alpha = rho;
u12=0;
beta = 1;
L11\_tilde = 1;
q=r/rho;
q_old=vzero; v_old=vzero; w_old=vzero; s_old=vzero;
% start added lines
c_{km1}=1; s_{km1}=0; c_{km2}=0; s_{km2}=0;
p1=vzero; p2=vzero; Dp1=vzero; Dp2=vzero;
% end added lines
counter = 1;
while ( (rnorm > tol) & (counter <= imax) );</pre>
  v = V * q;
  if (counter > 1),
    u12 = -(q_old '*v)/(q_old '*v_old);
  end
  gamma = -c1 * u12;
  L11 = (q' * v) + u12 * (q' * v_old);
  q_tilde = v - L11 * q + u12 * v_old;
  L21=norm(q_tilde);
  if (L21 \le tol), break, end;
  w=q+q_old*u12+w_old*gamma/L11_tilde;
  s=c1*(q+q_old*u12)+c2*(v+v_old*u12)+s_old*gamma/L11_tilde;
  L11\_tilde=c1+c2*L11-beta*gamma/L11\_tilde;
```

alpha=alpha***beta** / L11_tilde;

x=x+w*alpha;

```
r=r-s*alpha;
```

```
q_old=q; v_old=v; w_old=w; s_old=s;
q=q_tilde/L21;
beta=-c2*L21;
rnorm=norm(r);
```

```
% start added lines
```

```
t11 = c1 + c2 * L11;
```

```
mu=t11*c_km1+gamma*conj(s_km1)*c_km2;
```

nu = c2 * L21;

if (mu != 0),

```
c_k = abs(mu) / sqrt(abs(mu) * abs(mu) + abs(nu) * abs(nu));
```

 $s_k = conj(c_k * nu/mu);$

else

 $c_k = 0;$

 $s_k = 1;$

end

```
omega=nu*alpha*s_k;
mu_k=c_k*mu+s_k*nu;
eps=t11*s_km1-gamma*c_km1*c_km2;
theta=-gamma*s_km2;
p=(q+q_old*u12-p1*eps-p2*theta)/mu_k;
Dp=(c1*(q+q_old*u12)+c2*(v+v_old*u12)-Dp1*eps-Dp2*theta)/mu_k;
```

```
rnorm_p=norm(r+omega*Dp);
```

```
xp=x-omega*p;
```

```
c_km2=c_km1; s_km2=s_km1; p2=p1; Dp2=Dp1;
c_km1=c_k; s_km1=s_k; p1=p; Dp1=Dp;
```

```
% end added lines

rr=[rr;norm(x0-xp)];

counter++;

end
```

3.3 A numerical example

We note that SUMR and SHUMR algorithms differ in the underlying Arnoldi process: the SUMR algorithm uses two coupled two-term recurrences which, when are solved, yield the usual long recurrence of the Arnoldi algorithm; the SHUMR algorithm uses a three-term recurrence. In principle, it is possible to compare theoretically the effect of such a difference, but this goes beyond the purpose of this paper. We have chosen instead a direct numerical comparison in case of overlap fermions, since this is of great importance for practical lattice computations. Before we do so we give a first example in the case of a small, i.e. 200×200 unitary matrix.

The example is similar to Example 2 of the paper of Jagels and Reichel [8]. Let W unitary matrix of the order 200 resulting from the QR decomposition of a matrix with random elements in the interval (0, 1). Let Λ be a diagonal unitary matrix with elements $\lambda_k = e^{i\theta_k}$ where

$$\theta_k = \pi(k-1)/6, \quad 1 \le k \le 6$$

and the rest is randomly distributed in the interval $(-\pi/4, \pi/4)$. Then, the unitary matrix V is defined by:

$$V = W\Lambda W^*$$

We have tested SHUMR,SUOM,SUMR algorithms for solving the linear system Ax = bwhere $A = c_1 \mathbf{1} + c_2 V$ with $c_1 = 1.05$ and $c_2 = 1$ and random right hand side b. The results are shown in Figure 1. We observe that SHUMR and SUOM lie on top of each other (in this scale) and converge linearly until they stagnate below 10^{-14} . On the other hand the convergence rate of the SUMR algorithm slows down when the value of the error norm is around 10^{-10} . It is not clear why SUMR differs in this way from SHUMR and SUOM in this particular example.

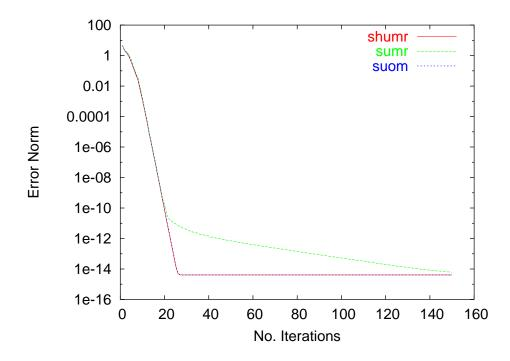


Figure 1: Comparison of SHUMR, SUOM, SUMR algorithms for solving a small shifted unitary linear system as described in the text.

4 Comparison of algorithms for the overlap inversion

In this section we compare the convergence of SUMR, SUOM and SHUMR algorithms in the case of overlap fermions. SUMR and SHUMR are geometrically optimal algorithms for shifted linear systems, whereas SUOM is algebraically optimal in the sense defined above. For completeness we display the convergence of Conjugate Residuals (CR), Conjugate Gradients on Normal Equations (CGNE) and a special variation of CGNE which we call CG-CHI. The latter exploits the fact that D^*D is block diagonal and solves simultaneously the two decoupled chiral systems.

Note that the computation of D as applied to a vector is a numerical problem, which is by now well researched. A good review of these methods can be found in [13]. We use the Lanczos method [14, 15], in the double pass version and without H_W -eigenvalue projection.

In the figures below we show the convergence of algorithms as a function of Wilson matrixvector multiplication number on $8^{3}16$ quenched lattices at various couplings and quark masses. Figure 2 compares all above mentioned algorithms for quark mass m = 0.05 at $\beta = 6$ and $\beta = 5.7$. The first observation is that SHUMR, SUMR, SUOM and CR are more efficient than CGNE and CG-CHI algorithms. This is observed by the other groups as well [9]. Hence, we decided not run these algorithms further for smaller quark masses. The second observation is that SUMR, SUOM and CR converge neck-to-neck with CR being slightly worse at $\beta = 6$. The third observation is that SHUMR converges 10 - 15% faster than SUMR and SUOM.

Figure 3 compares the algorithms remaining in race for the quark mass m = 0.01 at $\beta = 6$ and $\beta = 5.7$. At this lighter mass we observe a superlinear convergence rate of SHUMR, SUMR and SUOM: the rate increases around residual norm 10^{-3} at $\beta = 6$ and around 10^{-5} at $\beta = 5.7$. This is to be contrasted to the linear convergence of CR. A second observation at this mass is the emergence of the pattern that SHUMR converges faster than SUMR and the latter converges faster than SUOM. This pattern is confirmed in Figure 4 where the quark mass is lowered to m = 0.005.

Hence, the best algorithms are the optimal algorithms SHUMR and SUMR with SHUMR converging 10 - 15% faster in all cases. Although both algorithms minimise the residual vector norm they differ in the underlying Arnoldi process. The nature of short recurrences employed by SHUMR may impact numerical properties of the algorithm. Hence, generated Krylov subspaces are different and we may conclude that SHUMR explores it more efficiently. However, at present we have no theoretical tool to characterise the difference.

5 Conclusions

In this paper we have presented two iterative solvers which are based on a new Arnoldi type algorithm for shifted unitary systems. The SUOM solver constructs residual vectors which are orthogonal to the Krylov subspace. The SHUMR solver minimises the residual vector over the generated Krylov subspace. Both algorithms are short recurrence specialisations of FOM and GMRES for shifted unitary systems. Taking into account the SUMR algorithm of Jagels and Reichel [8], the short recurrence algorithms for such systems are hardly a new result. But, it is somewhat surprising that the SHUMR algorithm performs better than SUMR on the examples

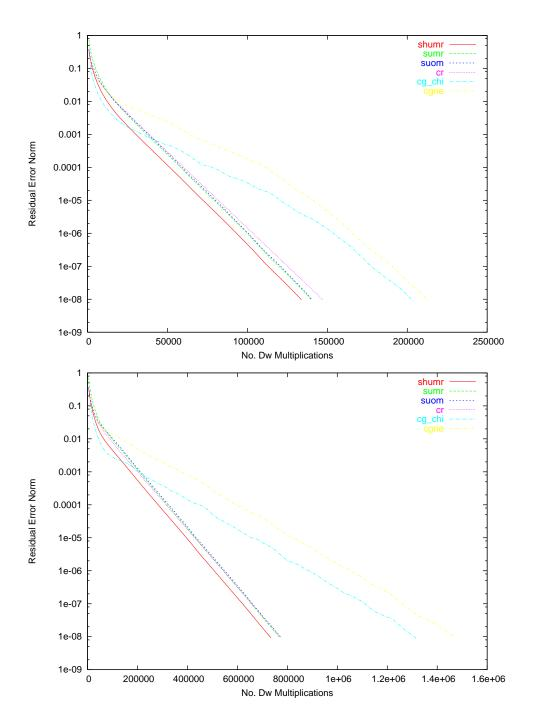


Figure 2: Convergence history of various solvers on background gauge fields at $\beta = 6$ (upper part) and $\beta = 5.7$ (lower part) and quark mass m = 0.05

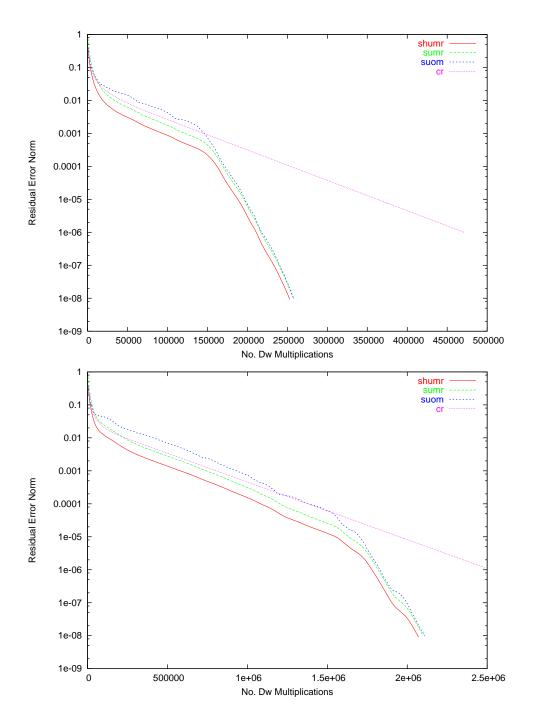


Figure 3: Convergence history of SUMR, SUOM, SHUMR and CR on background gauge fields at $\beta = 6$ (upper part) and $\beta = 5.7$ (lower part) and quark mass m = 0.01

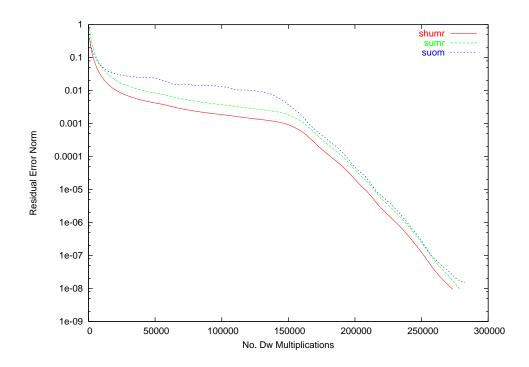


Figure 4: Convergence history of SUMR, SUOM and SHUMR on background gauge fields at $\beta = 6$ and quark mass m = 0.005

shown in this paper. In particular, we presented a new Arnoldi unitary process, Algorithm 2, which is intrinsically a short recurrence process, a result which appears for the first time.

On the application level we conclude that SHUMR algorithm outperforms all other knwon iterative solvers for quark propagator computations with overlap fermions. The MATLAB codes of SUOM and SHUMR algorithms given here allow an easy conversion to other object oriented code like C++ which uses uBLAS libraries.

References

- D.B. Kaplan, A Method for Simulating Chiral Fermions on the Lattice Phys. Lett. B 228 (1992) 342.
- [2] V. Furman, Y. Shamir, Axial symmetries in lattice QCD with Kaplan fermions, Nucl. Phys. B439 (1995) 54-78

- [3] R. Narayanan, H. Neuberger, *Infinitely many regulator fields for chiral fermions*, Phys. Lett.
 B 302 (1993) 62, A construction of lattice chiral gauge theories, Nucl. Phys. B 443 (1995) 305.
- [4] A. Boriçi, Computational methods for the fermion determinant and the link between overlap and domain wall fermions, in QCD and Numerical Analysis III, ed. Boriçi et al, Springer 2005.
- [5] A. Boriçi, Truncated Overlap Fermions, Nucl. Phys. Proc. Suppl. 83 (2000) 771-773
- [6] A. Boriçi, Truncated Overlap Fermions: the link between Overlap and Domain Wall Fermions, in V. Mitrjushkin and G. Schierholz (edts.), Lattice Fermions and Structure of the Vacuum, Kluwer Academic Publishers, 2000.
- [7] H. Neuberger, Exactly massless quarks on the lattice, Phys. Lett. B 417 (1998) 141
- [8] C. F. Jagels und L. Reichel, A Fast Minimal Residual Algorithm For Shifted Unitary Matrices, Num. Lin. Algeb. Appl., Vol. 1(6), 555-570 (1994)
- [9] G. Arnold *et al*, *Numerical Methods for the QCD Overlap Operator: II. Optimal Krylov Subspace Methods*, in QCD and Numerical Analysis III, ed. Boriçi *et al*, Springer 2005.
- [10] W. E. Arnoldi, *The principle of minimized iterations in the solution of the matrix eigenvalue problem*, Quart. Appl. Math. 9 (1951) 17-29
- [11] H. Rutishauser, Bestimmung der Eigenwerte orthogonaler Matrizen, Numer. Math. 9 (1966) 104
- [12] J. Cullum and A. Greenbaum, *Relations between Galerkin and norm-minimizing iterative methods for solving linear systems*, SIAM J. Matrix Anal. Appl., V17, 2, pp. 223-247 (1996)
- [13] J. van den Eshof et al, Numerical Methods for the QCD Overlap Operator: I. Sign-Function and Error Bounds, Comput.Phys.Commun. 146 (2002) 203-224

- [14] A. Boriçi, On the Neuberger overlap operator, Phys. Lett. B453 (1999) 46-53
- [15] A. Boriçi, A Lanczos approach to the Inverse Square Root of a Large and Sparse Matrix,
 J. Comput. Phys. 162 (2000) 123-131 and A. Boriçi, Fast methods for computing the Neuberger Operator, in A. Frommer et al (edts.), Numerical Challenges in Lattice Quantum Chromodynamics, Springer Verlag, Heidelberg, 2000.

Appendix A

In order to derive the recursions 3.14-3.16 we partition the tridiagonal matrix T_k in the form:

$$T_{k} = \begin{pmatrix} \tilde{L}_{k-1}\tilde{U}_{k-1} & -\gamma_{k-1}e_{k-1} \\ -\beta_{k-1}e_{k-1}^{T} & c_{1} + c_{2}l_{kk} \end{pmatrix}$$

from where the LU factors are found to be:

$$\tilde{L} = \begin{pmatrix} \tilde{L}_{k-1} & 0\\ -\beta_{k-1}e_{k-1}^T \tilde{U}_{k-1}^{-1} & \tilde{l}_{kk} \end{pmatrix}, \quad \tilde{U}_k = \begin{pmatrix} \tilde{U}_{k-1} & -\gamma_{k-1}\tilde{L}_{k-1}^{-1}e_{k-1}\\ 0 & 1 \end{pmatrix}$$

with

$$\tilde{l}_{kk} = c_1 + c_2 l_{kk} - \beta_{k-1} \gamma_{k-1} e_{k-1}^T T_{k-1}^{-1} e_{k-1}$$
(5.1)

Their inversion gives:

$$\tilde{L}_{k}^{-1} = \begin{pmatrix} \tilde{L}_{k-1}^{-1} & 0\\ \frac{\beta_{k-1}}{\tilde{l}_{kk}} e_{k-1}^{T} \tilde{L}_{k-1}^{-1} & \frac{1}{\tilde{l}_{kk}} \end{pmatrix}, \quad \tilde{U}_{k}^{-1} = \begin{pmatrix} \tilde{U}_{k-1}^{-1} & \frac{\gamma_{k-1}}{\tilde{l}_{k-1},k-1} \tilde{U}_{k-1}^{-1} e_{k-1}\\ 0 & 1 \end{pmatrix}$$

i) From 3.11 and applying e_k to the right of \tilde{U}_k^{-1} one gets the first recursion of 3.14:

$$w_k = q_k + q_{k-1}u_{k-1,k} + \frac{\gamma_{k-1}}{\tilde{l}_{k-1,k-1}}w_{k-1}$$

where the initial vector is set to $w_1 = q_1$.

ii) Using 3.9, applying e_k^T to the left and e_1 to the right of \tilde{L}_k^{-1} one gets the second recursion of 3.15:

$$\alpha_k = \frac{\beta_{k-1}}{\tilde{l}_{kk}} \alpha_{k-1}$$

and with $\alpha_1 = \|b\|_2 / \tilde{l}_{11}$.

iii) Finally, observing that:

$$\frac{1}{\tilde{l}_{kk}} = e_k^T T_k^{-1} e_k$$

and and using 5.1 gives the third recursion of 3.16:

$$\tilde{l}_{kk} = c_1 + c_2 l_{kk} - \frac{\beta_{k-1} \gamma_{k-1}}{\tilde{l}_{k-1,k-1}}$$

with $\tilde{l}_{11} = c_1 + c_2 l_{11}$.

Appendix B

In order to complete the derivation of the SHUMR algorithm one has to specify the Givens matrix G_k and the last column of R_k . Let \tilde{t}_k be the last column of \tilde{T}_k and $\tilde{\mu}_k$ be the last column of \tilde{R}_k . Then, we have:

$$\tilde{\mu}_k = O_k \tilde{t}_k, \qquad \tilde{t}_k = \nu e_{k+1} + t_{kk} e_k - \gamma_{k-1} e_{k-1}$$

where $t_{kk} = c_1 + c_2 l_{kk}$. From the definition of O_k , eq. 3.25 it is clear that:

$$\tilde{\mu}_k = G_k \begin{pmatrix} t_{kk} O_{k-1} e_k - \gamma_{k-1} O_{k-1} e_{k-1} \\ \nu \end{pmatrix}$$
(5.2)

and from eq. 3.26:

$$O_{k-1}e_k = s_{k-1}e_{k-1} + c_{k-1}e_k \tag{5.3}$$

Using 3.25 again and applying the above result for $O_{k-2}e_{k-1}$ one finds:

$$O_{k-1}e_{k-1} = G_{k-1} \begin{pmatrix} O_{k-2}e_{k-1} \\ 0 \end{pmatrix} = s_{k-2}G_{k-1}e_{k-2} + c_{k-2}G_{k-1}e_{k-1}$$

Since $G_{k-1}e_{k-2} = e_{k-2}$ and $G_{k-1}e_{k-1} = c_{k-1}e_{k-1} - \bar{s}_{k-1}e_k$ one gets:

$$O_{k-1}e_{k-1} = s_{k-2}e_{k-2} + c_{k-2}c_{k-1}e_{k-1} - c_{k-2}\bar{s}_{k-1}e_k$$
(5.4)

Substituting 5.3 and 5.4 to 5.2 one obtains:

$$\tilde{\mu}_{k} = G_{k} \begin{pmatrix} \varepsilon_{k} e_{k-1} + \theta_{k} e_{k-2} \\ \mu \\ \nu \end{pmatrix}$$

where

$$\mu = t_{kk}c_{k-1} + \gamma_{k-1}c_{k-2}c_{k-1}$$
$$\varepsilon_k = t_{kk}s_{k-1} - \gamma_{k-1}c_{k-2}c_{k-1}$$
$$\theta_k = -\gamma_{k-1}s_{k-2}$$

with $c_0 = 1$, $s_0 = c_{-1} = s_{-1} = \gamma_0 = 0$.

The values of μ_k and s_k, c_k are determined by the condition:

$$G_k \begin{pmatrix} \varepsilon_k e_{k-1} + \theta_k e_{k-2} \\ \mu \\ \nu \end{pmatrix} = \begin{pmatrix} \varepsilon_k e_{k-1} + \theta_k e_{k-2} \\ \mu_k \\ 0 \end{pmatrix}$$

or equivalently by:

$$\begin{pmatrix} c_k & s_k \\ -\bar{s}_k & c_k \end{pmatrix} \begin{pmatrix} \mu \\ \nu \end{pmatrix} = \begin{pmatrix} \mu_k \\ 0 \end{pmatrix}$$

It is easy to see that $\mu_k = c_k \mu + s_k \nu$ and $\bar{s}_k = c_k \nu / \mu$. Using $c_k^2 + |s_k|^2 = 1$ one has:

$$c_k = \frac{|\mu|}{\sqrt{|\mu|^2 + |\nu|^2}}$$

For $\mu = 0$ one has $c_k = 0$ and $s_k = 1$.