ECOLE

POLYTECHNIQUE

IN2P3-CNRS

X-LPNHE/98-08

Single W Production at LEP2

R. Tanaka

LPNHE, Ecole Polytechnique, F-91128 Palaiseau CEDEX, FRANCE

Talk given at the XXIX International Conference on High Energy Physics, July 23-29, 1998, Vancouver, CANADA.

SINGLE W PRODUCTION AT LEP2

R. TANAKA

LPNHE, Ecole Polytechnique, Route de Saclay, F-91128 Palaiseau CEDEX, FRANCE E-mail: Reisaburo.Tanaka@in2p3.fr

Single W and single gamma productions which are sensitive to the trilinear gauge coupling WW γ have been studied at LEP. It is shown that single W production has particular sensitivity to the 'anomalous' magnetic moment κ_{γ} of the W boson, complementary to WW production at LEP and W γ production at hadron colliders. The invisible decay of W boson has been searched and the limit on the invisible decay width of 27 MeV at 95 % C.L. has been obtained.

1 Introduction

The existence of the trilinear gauge couplings (TGC) is the direct consequence of the non-Abelian SU(2) × U(1) gauge theory which has not been studied in detail. Precise measurements of these couplings make it possible to test the standard model. Any deviation from the standard model would indicate the new physics. There are 2×7 parameters of couplings in the effective Lagrangian¹. By requiring C- and P-invariance, also $g_1^{\gamma}=1$ by electromagnetic gauge invariance, the number of parameters reduces to 5: $\Delta g_1^{\rm Z}\equiv g_1^{\rm Z}-1$, $\Delta\kappa_{\gamma}\equiv\kappa_{\gamma}-1$, $\Delta\kappa_{\rm Z}\equiv\kappa_{\rm Z}-1$, λ_{γ} and $\lambda_{\rm Z}$ where all these parameters are vanishing in the standard model. For W⁺ boson, these parameters can be related to the electromagnetic charge: $e_{\rm W}=eg_1^{\gamma}$, and the static moments ² as, magnetic dipole moment: $\mu_{\rm W}=\frac{e}{2m_{\rm W}}(g_1^{\gamma}+\kappa_{\gamma}+\lambda_{\gamma})$, and electric quadrupole moment: $Q_{\rm W}=-\frac{e}{m_{\rm W}^2}(\kappa_{\gamma}-\lambda_{\gamma})$, and also those associated with the weak boson Z.

At LEP2, it became, for the first time in the e⁺e⁻ collider, to perform the direct measurement of TGC. W pair production plays a principal role to study WW γ and WWZ couplings ³. However, these two couplings cannot be separated each other. Single W production, e⁺e⁻ $\rightarrow \nu\nu\gamma^6$, or single gamma production, e⁺e⁻ $\rightarrow \nu\nu\gamma^6$, can be used to test the WW γ coupling. At hadron colliders, W γ production has been studied to probe the WW γ vertex ^{7,8,9} where the form factor Λ is introduced to assure the unitarity ¹⁰. The TGC limits derived at LEP are insensitive to the form factor scale and power. To relate WWZ and WWg couplings, SU(2)×U(1) constraints, $\Delta g_1^Z = \Delta\kappa_Z + \Delta\kappa_\gamma \tan^2\theta_W$ and $\lambda_Z = \lambda_\gamma$, are imposed.

In the search for supersymmetric particles, chargino pair production (e⁺e⁻ $\rightarrow \chi^+ \chi^-$) where charginos decay predominantly into sneutrinos and leptons, it is experimentally difficult if the mass difference between chargino and sneutrino is small. This is due to the huge backgrounds from two photon process. Therefore the search for single W events in e⁺e⁻ \rightarrow W⁺W⁻ process where one W boson decays to undetected chargino and neu-

tralino and the other W to the standard model particles has been proposed ¹¹. A search for this scenario has been performed by ALEPH.

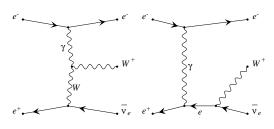
All results presented in this paper are preliminary except L3 results.

2 $e\nu W$ Production

2.1 Sensitivity to $TGC(WW\gamma)$

The single W production, $e^+e^- \to e\nu W$, is the standard model process ¹² as shown in Fig.1. The total cross section is $\sigma_{e\nu W}=0.6$ pb at the centre-of-mass energy of 183 GeV which is much smaller than WW production $\sigma_{WW}=15.7$ pb. Contributions from Z boson exchange diagrams are negligible at LEP energies. Thus this process offers almost pure sensitivity to the WW γ coupling ⁵.

The sensitivity for TGC parameters for the four fermion process of $e^+e^- \to e^- \overline{\nu}_e u \bar{d}$ is shown in Fig. 2. The total cross section has been calculated with the SU(2)xU(1) constraints. While WW production cross section is minimum at $\Delta g_1^Z = \Delta \kappa_\gamma = \lambda_\gamma = 0$, $e\nu W$ production cross section is minimum at $\Delta \kappa_\gamma = -1$ and $\lambda_\gamma = 0$. It can be seen that single W production is sensitive to κ_γ , while it has the modest sensitivity to λ_γ . This should be compared to the W γ production at hadron colliders 7,8,9 which is sensitive to λ_γ or to $b \to s\gamma^{13,14}$ which is sensitive to κ_γ in the WW γ vertex.



produced by GRACEFIG

Figure 1: Feynman diagrams for $e^+e^- \rightarrow e^- \overline{\nu}_e W^+$.

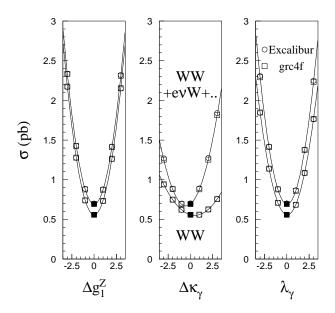


Figure 2: The total cross section for $e^+e^- \rightarrow e^- \overline{\nu}_e u \bar{d}$ as functions of 3 coupling parameters. The lower curves show the cross sections for W pair production alone, and the upper curves are for all four fermion diagrams. For one plot, the other two parameters are fixed to the standard model values. Closed points indicate the standard model prediction.

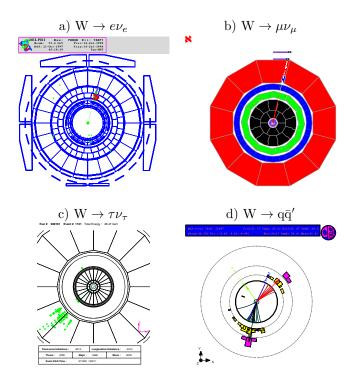


Figure 3: Candidate events for $e^+e^- \rightarrow e\nu W$ observed by a) DEL-PHI, b) ALEPH, c) L3 and d) OPAL experiments.

2.2 Single W signal

Event characteristics of the single W production are as follows. Due to its small momentum transfer, the outgoing electron escapes in the beam direction. In the analysis, it is required that the electron to be un-tagged. This is important to suppress the contribution from W pair production. The associated neutrino may carry a large transverse momentum, thus the signature of single W production is characterized by the large missing momentum. For leptonic decay channel of W boson $(W \rightarrow l\nu)$, an isolated high P_t lepton with energy at about 40 GeV is the signal. The dominant backgrounds are from $ll\nu\nu$ (eeZ) processes. For hadronic W decay channel (W $\rightarrow q\bar{q}'$), the signature is the acoplanar two jets whose invariant mass is equal to W mass. The main background is W pair production (WW $\rightarrow \tau \nu_{\tau} q\bar{q}'$). If ν_{τ} carries away large fraction of energy, τ becomes invisible. It is practically impossible to distinguish this case from the single W production, thus becoming irreducible backgrounds.

The definitions of the single W signal are different among LEP experiments. The ALEPH collaboration, for example, defines the signal as ¹⁹:

$$\begin{cases} \theta_{\rm e} < 34 \text{ mrad,} \\ E_{\ell} > 20 \text{ GeV and } |\cos \theta_{\ell}| < 0.95 \text{ for } W \rightarrow l\nu, \\ M_{\rm qq'} > 60 \text{ GeV}/c^2 \text{ for } W \rightarrow q\bar{q}', \end{cases}$$

where $\theta_{\rm e}$ is the polar angle of the scattered electron, E_{ℓ} and θ_{ℓ} are the energy and polar angle of leptons from the W decay, respectively. $M_{\rm qq'}$ is the invariant mass of the quark pair. These cuts on W decay final states are necessary to remove the non-resonant four fermion backgrounds. The selected evens are displayed in Fig. 3 for four W decay modes.

Monte Carlo generators of GRC4F $^{15},$ EXCALIBUR 16 and DELTGC 17 have been used to simulate the $\rm e\nu W$ production.

2.3 Total cross section

The summary of analyzed data and observed number of events is given in Table 1. In addition to W decay to electron or muon, ALEPH and L3 collaborations have also analyzed the tau decay channel. ALEPH 19 has measured the total cross section of e ν W production at $183\,\mathrm{GeV}$ as $\sigma_{\mathrm{e}\nu\mathrm{W}}=0.40\pm0.17(\mathrm{stat.})\pm0.04(\mathrm{syst.})$ pb where the standard model predicts $0.41\,\mathrm{pb.}$ L3 21 has also measured the cross section at $183\,\mathrm{GeV}$ as $\sigma_{\mathrm{e}\nu\mathrm{W}}=0.62^{+0.19}_{-0.18}(\mathrm{stat.})\pm0.04(\mathrm{syst.})$ pb where $0.50\,\mathrm{pb}$ is expected from the standard model. All these results are consistent with the standard model expectation. In Fig. 4, the cross section as a function of the centre-of-mass energy is shown as measured by L3 experiment.

Table 1: Summary of single W measurement for leptonic and hadronic channels. N_{obs} is the number of selected data events. N_{SM} and $N_{e\nu W}$ are the expected number of total events (signal plus backgrounds) and $e\nu W$ signal events, respectively.

	E_{CMS}	Lumi.	$\mathrm{W} ightarrow l u$			$W \to q\bar q'$		
	(GeV)	(pb^{-1})	N_{obs}	N_{SM}	$(N_{e\nu W})$	N_{obs}	N_{SM}	$(N_{e\nu W})$
ALEPH 19	161-183	78.9	11	11.1	(7.3)	21	21.5	(8.8)
DELPHI ²⁰	161-183	73.0	9	5.4	(5.2)	44	52.6	(19.9)
L3 ²¹	130-183	88.5	12	10.2	(6.0)	109	103.3	(14.7)
OPAL ²²	161-172	20.3	2	2.0	(0.8)	4	2.5	(1.3)

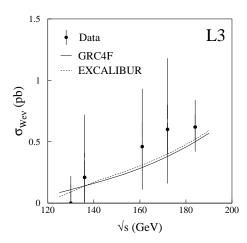


Figure 4: The measured cross section of $e\nu$ W production as a function of the centre-of-mass energy by L3.

2.4 Limits on TGC

Since WW backgrounds in hadronic W decay channel are irreducible (S/N=1/1 at best) and the 2/3 of W's decay hadronically, the pure sensitivity to WW γ vertex of e ν W production is lost. This is because W pair production contains both WWZ and WW γ vertices that cannot be separated. One is therefore obliged to either a) fix the irreducible WW backgrounds in hadronic W decay as the standard model (ALEPH, OPAL), or b) vary the WW backgrounds simultaneously according to TGC values assuming SU(2)×U(1) constraints (DELPHI, L3). The former takes the conservative approach, and the latter benefits the information contained in WW backgrounds.

The sensitivity to κ_{γ} of single W production which is superior to WW production is demonstrated in Fig. 5. However there are two minima at $\Delta \kappa_{\gamma} = 0$ (the standard model) and at -2 for single W alone due to the fact that total cross section has the same value at these points. This double minima structure can be solved by combining it with the results from single gamma and/or WW

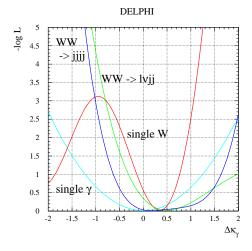


Figure 5: The log-likelihood functions on $\Delta \kappa_{\gamma}$ parameter measured by DELPHI. The results from W pair production (hadronic, semi-leptonic), single W and single gamma are shown separately.

productions.

In Table 2, the limits on TGC parameters are summarized. The event yields have been analyzed by Bayesian approach (ALEPH) or by maximum likelihood fits to event rate (OPAL) and to kinematical distributions (DELPHI, L3). One should note that the results on λ_{γ} obtained by DELPHI and L3 experiments benefit information contained in W pair production. The intrin-

Table 2: The 95% C.L. limits on TGC couplings. Note that L3 gives 95% C.L. limits with 2 parameter fit, and the other experiments give 1 parameter fit result fixing the rest as the standard model values.

ALEPH	$-2.6 < \Delta \kappa_{\gamma} < 0.5$	$-1.6 < \lambda_{\gamma} < 1.6$
DELPHI	$-0.4 < \Delta \kappa_{\gamma} < 0.9$	$-1.5 < \lambda_{\gamma} < 1.5$
L3	$-0.46 < \Delta \kappa_{\gamma} < 0.57$	$-0.86 < \lambda_{\gamma} < 0.75$
OPAL	$-3.6 < \Delta \kappa_{\gamma} < 1.6$	$-3.1 < \lambda_{\gamma} < 3.1$

sic sensitivity of single W production alone at the current statistics of LEP is $|\Delta \kappa_{\gamma}| < 0.5$ ($\lambda_{\gamma} = 0$) and $|\lambda_{\gamma}| < 1.6$ ($\Delta \kappa_{\gamma} = 0$) at 95% C.L. provided that the double minima structure for $\Delta \kappa_{\gamma}$ is resolved.

3 $\nu \bar{\nu} \gamma$ Production

Amongst various physics opportunities such as counting the number of light neutrino species, the process $e^+e^-\to\nu\bar\nu\gamma$ is also sensitive to $WW\gamma$ coupling 6 . There are three types of diagrams which contribute to the $\nu\bar\nu\gamma$ final state as shown in Fig. 6. The first diagram is the radiative return to Z by emitting hard photon, the second one is t-ch W boson exchange, and the last one is W boson fusion type which contains a $WW\gamma$ vertex. The photon in the radiative return process has energy peaked at $x_\gamma=E_\gamma/E_{\rm beam}=0.74$ at 183 GeV. Monte Carlo programs based on KORALZ 18 and DELTGC 17 are used.

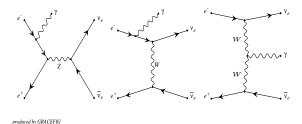


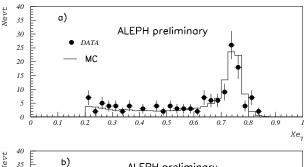
Figure 6: Feynman diagrams for $e^+e^- \to \nu_e\bar{\nu}_e\gamma$.

Isolated photons have been searched in the analysis. It is found that the data are in good agreement with the standard model expectation. When extracting coupling parameters with the maximum likelihood method, the total yield of observed events, the energy and angular distributions are used as shown in Fig. 7. The photon energy region of $x_{\gamma} \in [0.67, 0.76]$ is not used in ALEPH's analysis. ALEPH ²³ has obtained the fitted results of $\Delta \kappa_{\gamma} = 0.05^{+1.2}_{-1.1} \pm 0.3$ ($\lambda_{\gamma} = 0$) and $\lambda_{\gamma} = -0.05^{+1.6}_{-1.5} \pm 0.3$ ($\Delta \kappa_{\gamma} = 0$), where the first error is statistical and the second is systematic. DELPHI ²⁰ performs the binned likelihood fit to the whole photon energy spectrum, and gets $\Delta \kappa_{\gamma} = 0.00^{+1.01}_{-1.01} \pm 0.36$ ($\lambda_{\gamma} = 0$) and $\lambda_{\gamma} = 0.72^{+1.12}_{-1.12} \pm 0.36$ ($\Delta \kappa_{\gamma} = 0$). Both results are consistent with the coupling parameters equal to zero.

The sensitivity of $\nu\bar{\nu}\gamma$ to TGC parameters is 2 \sim 3 times weaker than that of $e\nu$ W, but nevertheless, it contributes to solve the double minima structure for $\Delta\kappa_{\gamma}$ in $e\nu$ W production as discussed above.

4 Invisible W Decay

The ALEPH collaboration ¹⁹ has performed the search for the invisible W decay in $e^+e^- \rightarrow W^+W^-$. The mixed



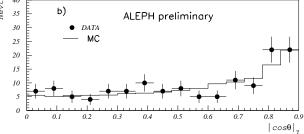


Figure 7: ALEPH measurements on a) photon energy (normalized to the beam energy) and b) angular distribution of photons for $\nu\bar{\nu}\gamma$ production at 183 GeV.

supersymmetric/standard model decay has been studied. One W boson decays to chargino and neutralino, followed by the chargino decay to sneutrino and lepton. The other W boson decays to the standard model particles. The whole decay cascade can be illustrated as,

$$\begin{array}{cccc} e^+ & e^- \to W & W \\ & \hookrightarrow SM \hookrightarrow \chi^{\pm} & \chi \\ & \hookrightarrow \ell & \widetilde{\nu} \\ & \hookrightarrow \nu & \chi \end{array}$$

The supersymmetric decay of W boson becomes practically invisible if the mass difference between the chargino and the sneutrino ($\Delta M \equiv m_{\chi^\pm} - m_{\widetilde{\nu}}$) is less than about $3 \, {\rm GeV}/c^2$. However this process still can be tagged by the W decay to the standard model particles. Three event topologies of the final state, single lepton (e/μ) , acoplanar lepton pair (one is soft) and hadrons (missing mass equal to W mass) have been studied.

No excess of the signal has been observed and the results are consistent with the standard model expectation. The limits at 95% C.L. on the W boson supersymmetric branching ratio have been obtained as:

$$\mathcal{B}_{susy}$$
 ($\Delta M \approx 0 \, \mathrm{GeV}/c^2$) < 1.3%,
 \mathcal{B}_{susy} ($\Delta M = 3 \, \mathrm{GeV}/c^2$) < 1.9%,

assuming $\mathcal{B}(\chi^{\pm} \to \ell \tilde{\nu}) = 100\%$ and $m_{\chi^{\pm}} = 45\,\mathrm{GeV}/c^2$. Degenerate $(\Delta\mathrm{M} \approx 0\,\mathrm{GeV}/c^2)$ case gives the quasi model-independent limit on the invisible W decay width via direct search. The result translates as $\Gamma(\mathrm{W} \to \mathrm{inv}) < 27\,\mathrm{MeV}$ at 95% C.L..

5 Conclusion

Single W production has been studied at LEP. The production cross section is consistent with the standard model expectation. It has been shown that $e\nu$ W production is sensitive to the WW γ coupling, in particular to κ_{γ} . However, the irreducible WW background in hadronic decay channel of $e\nu$ W does not allow the clear separation of WW γ and WWZ couplings. Single gamma production has also been studied. No deviation from the standard model is found.

Search for invisible W decay has been performed by ALEPH and the stringent limit on invisible W decay width of $27\,\mathrm{MeV}$ has been obtained at $95\,\%$ C.L..

The current status and the future perspective on the WW γ coupling measurement are summarized in Table 3. One sees that the W γ production at Tevatron and e ν W production at LEP provide complementary information on TGC. It is anticipated that e ν W production at LEP has the sensitivity of $|\Delta\kappa_{\gamma}| \sim 0.1$ with 500 pb⁻¹ data at higher energies. In future, one may combine leptonic decay channel of e ν W and $\nu\bar{\nu}\gamma$ alone that are purely sensitive to the WW γ coupling. It is expected that the use of kinematical information and the spin analysis will further improve the limits.

Table 3: The current and future TGC limits at $95\%\,\mathrm{C.L.}$ par single experiment.

Tevatron ⁹	$\mathrm{W}\gamma$	$93\mathrm{pb}^{-1}$	$ \Delta \kappa_{\gamma} < 0.9$	$ \lambda_{\gamma} < 0.3$
LEP	$e\nu W$	$80\mathrm{pb}^{-1}$	$ \Delta \kappa_{\gamma} < 0.5$	$ \lambda_{\gamma} < 1.6$
LEP2000	$e\nu W$	$500\mathrm{pb}^{-1}$	$ \Delta \kappa_{\gamma} < 0.1$	$ \lambda_{\gamma} < 0.6$

Acknowledgements

The author would like to thank following single W'ers and single γ 'ers at LEP for discussions and correspondences, J. Boucrot, J.B. Hansen, A. Jacholkowska and D. Zerwas (ALEPH), C. Matteuzzi, R.L. Sekulin and O. Yushchenko (DELPHI), P. de Jong and A. Kounine (L3), G. Bella and M. Verzocchi (OPAL).

References

- K. Hagiwara, K. Hikasa, R.D. Peccei and D. Zeppenfeld, *Nucl. Phys.* B **282**, 253 (1987), K. Gaemers and G. Gounaris, *Z. Phys.* C **1**, 259 (1979).
- H. Aronson, Phys. Rev. 186, 1434 (1969),
 K.J. Kim and Y.-S. Tsai, Phys. Rev. D 7, 3710 (1973).
- 3. Physics at LEP2, eds. G. Altarelli, T. Sjöstrand and F. Zwirner, CERN 96-01 (1996) vol.1, p.525.
- F.A. Berends and G.B. West, *Phys. Rev.* D
 1, 122 (1970), F.M. Renard, *Z. Phys.* C 14,

- 209 (1982), H. Neufeld, Z. Phys. C 17. 145 (1983), I.F. Ginzburg, G.L. Kotkin, S.L. Panfil and V.G. Serbo, Nucl. Phys. B 228, 285 (1983), K.O. Mikaelian, *Phys. Rev.* D **30**, 1115 (1984), O. Chevette, Phys. Lett. B 137, 431 (1984). J.A. Robinson and T.G. Rizzo, Phys. Rev. D 33, 2608 (1986), G. Couture and J.N. Ng, Z. Phys. C **32**, 579 (1986), J.C. Romão and P.Nogueira, Z. Phys. C 42, 263 (1989), G. Couture, S. Godfrey and P. Kalyniak, Phys. Lett. B 218, 361 (1989), Phys. Rev. D 39, 3239 (1989), E. Yehudai, Phys. Rev. D 41, 33 (1990), ibid. D 44, 3434 (1991), E.N. Argyres and C.G. Papadopoulos, *Phys. Lett.* B 263, 298 (1991), H. Iwasaki, Int. Journal of Mod. Phys. A 7, 3291 (1992), C.G. Papadopoulos, Phys. Lett. B **333**, 202 (1994).
- T. Tsukamoto and Y. Kurihara, *Phys. Lett.* B 389, 162 (1996).
- G.V. Borisov, V.N. Larin and F.F. Tikhonin, Z. Phys. C 41, 287 (1988), G. Couture, S. Godfrey, Phys. Rev. D 50, 5607 (1994), K.J. Abraham, J. Kalinowski and P. Ściepko, Phys. Lett. B 339, 136 (1994).
- 7. UA2 Collaboration, *Phys. Lett.* B **277**, 194 (1992).
- 8. CDF Collaboration, *Phys. Rev. Lett.* **74**, 1936 (1995).
- D0 Collaboration, Phys. Rev. Lett. 75, 1034 (1995), ibid. 78, 3634 (1997), Phys. Rev. D 58, 031102 (1998), T. Diehl, these proceedings.
- U. Baur, in Proceedings of Int. Europhysics Conf. on High Energy Physics, Brussels, July 1995, p.197.
- J. Kalinowski and P.M. Zerwas, *Phys. Lett. B* 400, 112 (1997).
- 12. K. Hagiwara et al., Nucl. Phys. B **365**, 544 (1991).
- 13. CLEO Collaboration, *Phys. Rev. Lett.* **74**, 2885 (1995), T. Skwarnicki, these proceedings.
- 14. ALEPH Collaboration, *Phys. Lett.* B **429**, 169 (1998), A. Litke, these proceedings.
- 15. J. Fujimoto *et al. Comp. Phys. Comm.* **100**, 128 (1997).
- F.A. Berends, R. Pittau and R. Kleiss, Comp. Phys. Comm. 85, 437 (1995), F.A. Berends and A.I. van Sighem, Nucl. Phys. B 454, 467 (1995).
- 17. V.V. Kostyukhin, V.F. Obraztsov and O.P. Yushchenko, DELPHI internal note.
- S. Jadach, B.F.L. Ward and Z. Wąs, Comp. Phys. Comm. 79, 503 (1994), A. Jacholkowska, J. Kalinowski and Z. Wąs, CERN-TH/98-55.
- 19. ALEPH Collaboration, contributed paper #904.
- 20. DELPHI Collaboration, contributed paper #330.
- 21. L3 Collaboration, contributed paper #505, CERN-EP/98-99, submitted to Phys. Lett. B.
- 22. OPAL Collaboration, contributed paper #390.
- 23. ALEPH Collaboration, contributed paper #912.