SEARCH FOR THE θ_{13} NEUTRINO MIXING ANGLE USING REACTOR ANTI-NEUTRINOS

D. MOTTA

CEA/Saclay, DSM/DAPNIA/SPP, 91191 Gif-sur-Yvette, France

Abstract

The measurement of the last undetermined neutrino mixing angle θ_{13} is the main goal of the future experimental research on neutrino oscillations. At present, θ_{13} is only known to be much smaller than the two other mixing angles, θ_{12} and θ_{23} . The present bound, which is dominated by the result of the CHOOZ reactor experiment, is $\sin^2 2\theta_{13} < 0.08$ (at 90% confidence level). However, it is widely recognized that the potential of reactor antineutrino disappearance experiments has not been fully exploited yet. A rich experimental program is underway, which aims at exploring in the near future up to $\sin^2 2\theta_{13} \leq 0.01$. The targeted sensitivity requires a clear-cut strategy to reduce significantly both statistical and systematical errors with respect to past reactor experiments. A key feature for the success of all projects is the installation of one or more near identical detectors. The experimental concept and the status of the upcoming or proposed reactor experiments, and as well the prospects of the reactor-based search for θ_{13} are reviewed.

1 Introduction

In the last decade our understanding of the fundamental properties of neutrinos has made formidable progress. A variety of experiments measuring solar, atmospheric, reactor and accelerator neutrinos have indisputably shown that neutrinos produced in a specific flavor *eigenstate* oscillate to other flavors. This is proof that neutrinos have mass and that the weak interaction mixes the mass eigenstates. Experiments with sensitivities spanning several orders of magnitudes in the oscillation parameter space have pinned down the values of two mass-squared differences and two mixing angles (θ_{12} and θ_{23}). For a review of the current status of the field, see [1]. On the third mixing angle θ_{13} , experiments have only set an upper bound. This parameter translates the admixtures of ν_3 in ν_e and hence drives the amplitude of the still unobserved $\nu_x \rightarrow \nu_y$ oscillations (where x or y is e) at the oscillation length determined by Δm_{13}^2 . At present, θ_{13} is only known to be much smaller than the two other mixing angles. The negative result of the Chooz reactor experiment [2] has provided the most stringent upper-bound ¹:

$$\sin^2 2\theta_{13} \lesssim 0.12 - 0.20 \ (90 \% \text{ C.L.})$$
 (1)

where the interval corresponds to the "atmospheric" mass splitting allowed by the combined results of Super-Kamiokande, K2K and the first results of MINOS: $\Delta m_{13}^2 = 2.1 - 3.0 \cdot 10^{-3} \text{ eV}^2$ (2σ interval) [2, 4]. A global 1-degree-of-freedom analysis including all available oscillation data, where Δm_{13}^2 and all other oscillation parameters are marginalized away, gives [4]:

$$\sin^2 2\theta_{13} < 0.08 \ (90 \% \text{ C.L.}) \tag{2}$$

 $^{^{1}}$ A less stringent bound has been given by the other $\sim 1 \, \mathrm{km}$ baseline reactor experiment, Palo Verde [3]

The θ_{13} mixing angle - of fundamental theoretical interest per se - turns out to be the key parameter to access experimentally CP violation in the leptonic sector, which in turn could explain the matter/anti-matter asymmetry in the universe. Several upcoming experiments aim at exploring with two different techniques and complementary approaches a large part of the region currently allowed by CHOOZ. Superbeam experiments will exploit the appearance channel $\nu_{\mu} \rightarrow \nu_{e}$ by using $\lesssim 1 \text{ GeV}$ neutrinos and long baselines $(10^2 - 10^3 \text{ km})$. The next generation of reactor experiments aim at measuring the disappearance of $\overline{\nu}_{e}$ of a few MeV on a $\sim 1 - 2 \text{ km}$ baseline, with improved sensitivity with respect to CHOOZ. These two experimental approaches are nicely complementary [5], as illustrated below.

In the $\nu_{\mu} \rightarrow \nu_{e}$ search, the contribution of θ_{13} to the appearance signal is entangled with unknown parameters, *i.e.* the CP-violating phase and the mass hierarchy (the sign of Δm_{13}^2). As a consequence, the sensitivity to θ_{13} is limited by the correlations between these parameters in the appearance probability, and by the degeneracies of the solutions. This would notably degrade the sensitivity in case no oscillation is observed. On the other hand, for a favorable combination of the nuance parameters, superbeam experiments have a chance to observe a signal even for $\sin^2 2\theta_{13} < 0.01$ [6], which is out of reach for the upcoming reactor experiments.

Reactor experiments are sensitive to the disappearance $1 - P(\overline{\nu}_e \to \overline{\nu}_e)$, where $P(\overline{\nu}_e \to \overline{\nu}_e)$ is the $\overline{\nu}_e$ survival probability after oscillation. It is shown [6] that to a very good approximation the sought signal is given by:

$$1 - P\left(\overline{\nu}_e \to \overline{\nu}_e\right) \simeq \sin^2 2\theta_{13} \sin^2 \frac{\Delta m_{13}^2 L}{4E}$$
(3)

where L is the oscillation baseline and E the anti-neutrino energy. Eq. 3 shows that for reactor experiments the only unknown parameter controlling the signal is θ_{13} . This means that for a source-detector distance tuned to have the oscillatory term near the maximum (L ~ 1 -2 km), the disappearance provides the most clean measurement of θ_{13} . For a small mixing angle, however, the disappearance of a tiny fraction of anti-neutrinos can be easily hidden by statistical fluctuations and especially by the systematic uncertainties on the number of expected events without oscillation. The reduction of the latter systematics is therefore the crucial challenge of all future reactor experiments.

2 Reactor-based search for θ_{13}

2.1 The past benchmark: CHOOZ

CHOOZ [2] has been the last of a long series of short-to-middle baseline oscillation experiments run in the vicinity of a reactor power plant. The Chooz power station is located in the Ardennes region, northeast of France, very close to the Belgian border. The power plant consists of the two most powerful pressurized water reactors in the world, capable of yielding up to a total 8.5 GW of thermal power². A single detector with a ~ 5 t liquid scintillator target was located at an average distance from the two cores of 1.05 km. The experiment was stopped after a few months of data-taking, resulting in a total statistics of ~ 2700 ν events. The measurement was fully consistent with the expectations for the case of no oscillation (Fig. 1). The result can be summarized by the integrated rate normalized to the MC prediction:

$$R = 1.01 \pm 2.8 \% \text{ (stat)} \pm 2.7 \% \text{ (sys)}$$
(4)

In addition, Fig. 1 shows no evidence of a spectral deformation, which would be another strong signature of the oscillation (see Eq. 3). This result translates to the limit of Eq. 1 when combined

²The experiment took data during the start-up phase of the nuclear plant, hence a reduced power was available.

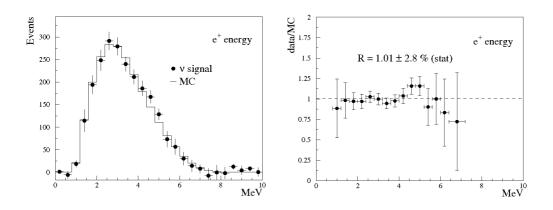


Figure 1: Left: Signal measured in CHOOZ [2], after background subtraction (markers with error bars), superimposed on the expected spectrum for the case of no oscillation. Right: ratio of data to predictions.

with the present knowledge of Δm_{13}^2 , and provides the dominant information for the best limit obtained with a global 2-d.o.f. fit, Eq. 2.

2.2 The strategy for the next generation reactor experiments

The sensitivity achieved by CHOOZ on a possible suppression of the integrated $\overline{\nu}_e$ flux is of the order of ~ 5%, as shown by Eq. 4. In the past years a large consensus has grown on the idea that the potential of a reactor-based search for θ_{13} is far from fully exploited [7, 8]. The present limit suffers from the large statistical and systematical uncertainties in CHOOZ, which was an experiment conceived for probing large mixing.

First of all, the next generation experiments need to improve statistics. This requires an optimal combination of high reactor thermal power, large target mass, good efficiency and long run-time. Though trivial in principle, the latter requirements are not "painless": projects envisaging very large target masses are expensive; a long data-taking ($\sim 3y$) demands an extremely stable and well monitored detector.

However, most challenging is the reduction of the systematic uncertainties: while it seems realistic to reduce the statistical error to < 0.5%, the control of systematics to this level is not possible with an approach "à la CHOOZ". Most importantly, because the ultimate knowledge of the neutrino source (the reactors) is limited to $\sim 2\%$. Secondly, because several detector parameters influencing the neutrino-rate can be determined with a poor accuracy even after calibrations, like the number of target protons, efficiency of the analysis cuts, capture on Gd versus H, ν -produced neutrons spilling outside or inside the target volume, etc. A more detailed discussion about these and other systematics follows in Sec. 2.5.

For the above reasons, all of the next generation projects propose to deploy one or several near detectors, strictly identical to the detector that searches for the oscillation. These near detectors will monitor the nearly-unoscillated flux and spectrum with "identical" response to that of the far detector. Most of the reactor-related uncertainties are correlated between detectors and hence perfectly cancel, and many the detector systematics are reduced as well, provided that the response of near and far detectors are identical (after calibration). An additional, challenging option proposed, for example, for the Daya Bay experiment, consists in building several movable detectors, which would be periodically swapped between near and far sites. Provided that this operation can be done reliably and without affecting the detector response, some of the remaining systematics would cancel in this way. The sensitivity of the next generation experiments will ultimately depend on the accuracy within which two detectors can be made identical, or to which

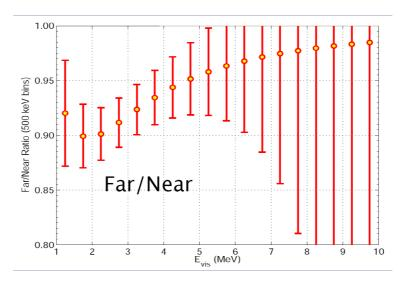


Figure 2: Far/Near rate ratio in Double Chooz after 3y data-taking, for $\sin^2 2\theta_{13} = 0.1$, $\Delta m_{13}^2 = 2.5 \cdot 10^{-3} \text{ eV}^2$. Error bars are statistical.

extent their relative response can be known.

2.3 Experimental concept

As in past reactor experiments, $\overline{\nu}_e$ are detected via the reaction:

$$\overline{\nu}_e + p \to e^+ + n \tag{5}$$

Eq. 5 has a threshold of 1.8 MeV. The neutron carries a very little kinetic energy, hence the positron energy deposition, boosted by the 1.024 MeV from its annihilation, measures the $\overline{\nu}_e$ energy. An H-rich organic liquid scintillator is used as target and detection medium. The neutron issued from the interaction thermalizes in the scintillator and is then captured. The resulting delayed gamma emission provides a powerful signature to reject the background.

In order to enhance the background rejection, Gd is dissolved in the scintillator at a concentration of ~ 1 g/l. Captures on ¹⁵⁵Gd and ¹⁵⁷Gd, which have huge cross sections for thermal neutrons, are followed by the emission of a ~ 8 MeV gamma cascade, well beyond the background due to the natural radioactivity. A typical $\overline{\nu}_e$ event is then given by the coincidence of the prompt e^+ and a delayed ~ 8 MeV energy deposition, within a time window of ~ 100 μs (the characteristic n capture time for ~ 1 g/l Gd concentration is ~ 30 μs).

A non vanishing value of θ_{13} would show up in the data as an energy-dependent suppression of the rate in the far detector with respect to the near detector. It can be convenient to separate the experimental information giving sensitivity to θ_{13} in two contributions: an integrated spectrumaveraged suppression and a spectral deformation. It will be later shown that the relative weight of the two can vary, depending on the characteristics of the experiment. As an example, Fig. 2 shows the kind of oscillation signal that would be seen in Double Chooz [10] (described in Sec. 3.1) for a relatively large θ_{13} (sin² $2\theta_{13} = 0.1$) and $\Delta m_{13} = 2.5 \cdot 10^{-3} \text{ eV}^2$.

The detector design is an evolution of CHOOZ. Owing to what has been learned in the past, the main improvements concern the minimization of the information losses, (dead volumes, non-fully-contained events, badly reconstructed events) and the reduction of the backgrounds (overburden, μ -veto-systems, shielding, material radio-purity). As an example, Fig. 3 illustrates the design of the Double Chooz detector (all other projects propose very similar concepts). From the center, the following sub-systems are typically found:

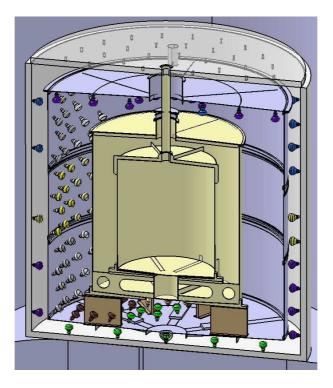


Figure 3: Sketch of the Double Chooz detector. Other projects propose very similar designs.

- 1. A central cylindrical transparent vessel containing several tons of liquid scintillator doped with Gd at $\sim 1 \text{ g/l}$. This is the target for the $\overline{\nu}_e$ interactions.
- 2. A volume concentric with the target and containing undoped scintillator. This region, called " γ -catcher", acts as a calorimeter: its purpose is to assure the full collection of the positron energy, and a good containment of the gamma cascade following n-capture on Gd.
- 3. A non-scintillating, highly transparent liquid buffer (mineral oil) contained in a stainless steel tank, on which low-background photomultiplier tubes (PMT) are mounted to detect the scintillation photons. The buffer volume is one of the main improvements with respect to CHOOZ. It attenuates the gammas emitted by the PMTs, and thus reduces the rate of accidentals.
- 4. An instrumented volume, called μ -veto, to tag and reject events induced by cosmic muons.
- 5. An external shielding to protect the innermost volumes from the gammas of the natural radioactivity in the surrounding rocks.

A system of concentric chimneys will allow the introduction of the filling tubes and non-permanent calibration devices.

Near and far detector both need to be deployed underground to insure adequate protection against the cosmic rays, which would produce an overwhelming background at surface. A discussion about backgrounds will follow in Sec. 2.6.

2.4 Sensitivity

In this section some general remarks about the sensitivity of the reactor-based search for θ_{13} are presented. The discussion is based on the work published in [5] and earlier by the same group.

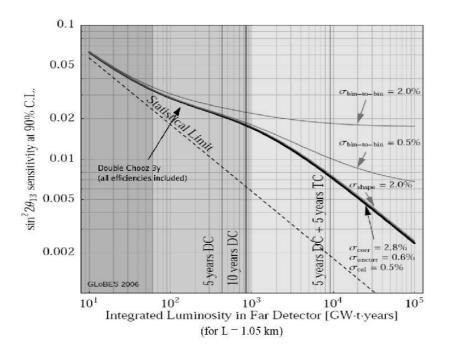


Figure 4: Sensitivity of a reactor experiment to $\sin^2 2\theta_{13}$, as a function of the total cumulative statistics. The original plot is from [5]. Here the three regimes discussed in the text are highlighted with different levels of gray. For reference, the statistics of Double Chooz realistically achievable after 3 years of datataking is indicated.

The sensitivity, here defined as the largest value of $\sin^2 2\theta_{13}$ that would be consistent with data at a certain confidence level (typically 90 %) if no oscillation is observed, depends on both the statistical and systematical errors. The latter can be separated in three terms: an error completely correlated between near and far detector(s) (σ_{corr}), the relative global normalization uncertainty between the two detectors (σ_{norm}), and a bin-to-bin error non-correlated between energy bins and between detectors ($\sigma_{bin-to-bin}$). Fig. 4 shows the evolution of the sensitivity with the total statistics in the far detector. With all systematic effects switched off, the sensitivity would follow a trivial $\propto \sqrt{N}$ statistical law. An experiment of the size of Double Chooz (8.2 t) would then be sensitive to $\sin^2 2\theta_{13} \sim 0.015$. When the systematics are turned on, three "regimes" appear: a "low statistics regime", where the sensitivity is dominated by the rate ratio and is statistics-limited; an "intermediate statistics regime", where both rate ratio and spectral deformation contribute to the sensitivity, the former limited by σ_{norm} , the latter by the statistics per energy bin; and a "high statistics regime", where most of the sensitivity comes from the spectral deformation and is hence limited by $\sigma_{bin-to-bin}$. The transition between these regimes depends on the size of the systematics. However, several general conclusions can be drawn.

The sensitivity on any experiment will first rapidly roll along the curve of Fig. 4 (note the log-log scale), and will eventually reach a plateau, which is ultimately set by statistics or systematics. For a small, "first generation" detector (~ 10 t), the "roll-down" will stop at the second regime. In this case the final sensitivity critically depends on σ_{norm} and the major experimental efforts need to be dedicated to the reduction of this systematics. Fig. 4 shows that, for a constant σ_{norm} , a significant improvement of the sensitivity requires fully entering the third regime, corresponding to a ≥ 200 t target mass. A "second generation" experiment of intermediate size (~ 50 - 100 t) will therefore need also an improvement of σ_{norm} and simply rely

Table 1: Summary of the systematic uncertainties. The "realistic now" column is based on assessments in the Double Chooz proposal [10] and on the "baseline" uncertainties estimated in Daya Bay [11]. The "wished for the future" column reflects the Daya Bay R&D goals (without detector swapping).

		CHOOZ	realistic now	wished for future	
	Power	$\sim 2\%$	negligible	negligible	
	$\mathrm{E}/\mathrm{fission}$	0.6~%	negligible	negligible	
Reactor	$\overline{ u}_e/\mathrm{fission}$	0.2~%	negligible	negligible	
	σ	0.1~%	negligible	$\operatorname{negligible}$	
	$\operatorname{Distances}$	negligible	0.1~%	$0.1 \ \%$	
	Tot Reactor	$\sim 2.1\%$	0.1~%	0.1~%	
# target p		0.8~%	0.2~%	0.1~%	
		(absolute)	(relative)	(relative)	
	e ⁺ energy cut	0.8~%	0.1~%	0.05~%	
	${ m Gd/H}$ captures	1.0~%	0.2~%	0.1~%	
	n energy cut	0.4~%	0.2~%	0.1~%	
Efficiency	e^+ - n distance	0.3~%	not used	not used	
	e ⁺ - n delay	0.4~%	0.1~%	0.03~%	
	n multiplicity	0.5~%	negligible	negligible	
	dead-time	negligible	negligible	$\operatorname{negligible}$	
	Tot efficiency	$1.5 \ \%$	0.3%	0.15~%	
	Grand Total	2.7~%	0.4~%	0.2~%	

on the analysis of the spectral distortion. In this case the systematic to keep under control is $\sigma_{bin-to-bin}$, hence any possible energy-dependent difference between the signals at the near and far sites (e.g. due to the background subtraction at different sites, or biased analysis cuts).

2.5 Systematics

The previous section has outlined how critically the systematical errors affect the ultimate sensitivity of the reactor-based search for θ_{13} . Table 1 presents a summary of all identified systematics, as they were measured in CHOOZ, as they are estimated after the R&D carried out in Double Chooz, and as they are foreseen in Daya Bay (Sec. 3.2).

The use of identical near detectors suppresses the source-related systematics from 2.1 % to 0.1%. This remaining 0.1% comes from the error of the reactors-to-near detector(s) distance, including the the finite size of reactors and detectors, and the fluctuations of the $\overline{\nu}_e$ production barycenter. Experiments installed in a multi-core (> 2) site, like Daya Bay and RENO (Sec. 3.3), suffer also from the additional uncertainty due to the different repartition of the signal from each single reactor in the near detector(s), compared to the far detector.

As regards the number of target protons, in CHOOZ this error was quite large (0.8 %). An important improvement is guaranteed by the use of the same batch of liquid scintillator in the near and far detectors. This assures that the uncertainty due to the chemical composition (H mass fraction) is canceled out. The only contribution left comes from the relative error between mass or volume measurements. Furthermore, the use of identical near and far detectors cancels the "spill-in, spill-out" error (imperfect compensation between ν -events in the γ -catcher with a n spilling into the target volume, and ν -events in the target with the n spilling out to the γ -catcher), which is equivalent to an additional uncertainty on the target proton number.

A strong reduction is also envisaged for the detector-related systematics, i.e. the detection

efficiency. In this case as well, the multi-detector concept transforms uncertain absolute efficiency determinations to better constrained relative comparison. The use of the same scintillator and calibration devices in detectors of identical geometry will be crucial. Moreover, a significant reduction is assured by the improvement of the detector design, which will allow to limit the number of analysis cuts. In fact, several "quality" cuts were needed in CHOOZ to suppress the accidentals (Sec. 2.6). A simplified event selection will be possible thanks to a reduction of the rate of singles (better shielding) and with an improved containment of the e^+ events and Gd cascades.

In conclusion, the reduction of the total systematic error from 2.7 % to < 0.6 % (the Double Chooz conservative goal) seems realistic nowadays. The goal of < 0.2 %, required for a significant boost of the sensitivity in next-generation projects, is not yet validated by a specific R&D. At this regard, the upcoming first generation experiments will set important benchmarks and pave the ground for a possible further step in sensitivity.

2.6 Backgrounds

Background subtraction is another source of systematics, as it can both affect the global normalization between near and far detectors and as well the spectral shape. CHOOZ had the chance to measure the background *in situ* with both reactors off, as it started data-taking just before the power plant commissioning. The chance for a "signal-free" background measurement depends on the characteristics of the site. In a 2-core plant, like in Double Chooz, a long simultaneous stop of both reactors is extremely rare, but not impossible on a 3y time scale. For a multi-core site, this event is nearly impossible and one can simply expect a modulation of the total power ³.

Three different classes of background can be identified: accidentals, due to the random coincidence of an environmental gamma and a n-like event within the ν time window; fast neutrons, which can produce proton-recoils in the target (misidentified as e⁺), and then be captured; and long-lived cosmogenic radio-isotopes with significant branching for β -decay followed by neutron emission (⁹Li, ⁸He).

Accidentals can be measured *in situ* even with reactors on, through the rates and spectra of the singles. In order to reduce the subtraction error, the rate of gammas penetrating the target must be reduced with an accurate material selection (low radioactive contaminants) and an adequate shielding.

Fast neutrons produce a background with very similar signature as the ν -events, however with a nearly flat spectrum. Hence the rate can be extrapolated from the part of the spectrum at higher energy than the signal. Since fast neutrons are secondary particles produced by cosmic muons, a large and effective μ -veto is very helpful.

Stopping and showering μ can originate spallation reactions on ¹²C that produce ⁹Li and ⁸He. These isotopes can decay with a β -n sequence that is indistinguishable from a ν event. Lifetimes are of the order of $\sim 10^2$ ms, which makes it hard to impose a long enough veto to all crossing muons. A possibility would be developing a more sophisticated μ detector, capable of tagging muons as "showering" or "stopping". A longer veto could be applied to these events only, without increasing the dead-time too much.

Generally speaking, all the discussed backgrounds rapidly attenuate with the laboratory overburden. A compromise must be reached between costs and allowed background rate, bearing in mind that the better the knowledge of the background, the higher the rate that can be tolerated. As a rule of thumb, a first generation experiment needs to keep the background uncertainty per energy bin below $\sim 1\%$ of the signal. A second generation experiment should make roughly two times better.

³It must be noted that single reactors are periodically off once a year during ~ 2 weeks for refueling.

Reactors	Detectors $(M = 8.2 t)$	Sites	Civil works	$\begin{array}{c} \text{Stat} \\ (d^{-1}) \\ (\text{incl. } \epsilon) \end{array}$	B/S (%)	Start	$\frac{\text{Sensitivity}}{(\sin^2 2\theta_{13})}$
$\begin{array}{l} 1 \ {\rm site} \\ 2 \ {\rm cores} \\ 8.5 \ {\rm GW}_{th} \end{array}$	1 Far	$\mathrm{D} = 1.05\mathrm{km}$ $(300\mathrm{mwe})$	refurbishing	50	$\lesssim 1$	2008	$0.06 \ (1.5 \ y)$
	1 Near	$\begin{array}{c} \mathrm{D}\sim280\mathrm{m}\\ (\sim80\mathrm{mwe}) \end{array}$	$ m \sim 40m$ shaft + lab	550	$\lesssim 0.5$	2010	$< 0.03 \ (3 y)$

Table 2: Double Chooz synopsis. The sensitivity in the first row refers to the first experimental phase, in which the far detector will run alone.

3 Upcoming and proposed experiments

By the time these proceedings are written, only three experiments have survived the decisions of their funding agencies: Double Chooz, Daya Bay and RENO. After Braidwood was turned down by the negative decision of the DOE in April 2006, another project, the Japanese KASKA, has been stopped upon rejection of its funding requests. The KASKA collaboration has since then joined Double Chooz.

3.1 Double Chooz

Double Chooz [9, 10] is the most advanced among these projects. The R&D is essentially completed, the detector design finalized and the project is now fully entering the construction phase. Double Chooz will be installed nearby the same nuclear power plant of the CHOOZ experiment. Table 2 shows a synopsis of the experiment.

One of the main advantages of Double Chooz is the availability of the CHOOZ laboratory for the integration of the far detector, which allows the experiment to be faster and cheaper than any other project. As regards the near site, the present baseline in the discussions with EDF assumes the construction of a laboratory at ~ 280 m from the cores, with an overburden of ~ 80 mwe.

The Double Chooz collaboration is composed of several institutions from Europe (France, Germany, England, Russia and Spain), US and Japan. The project is fully approved and funded in Europe, awaits approval in US and Japan in 2007. A close collaboration with the power plant management has been established, both for the refurbishing and recommissioning of the far laboratory, and the construction of the near laboratory. The current planning considers material procurement to be completed by 2007, with the start of the integration of the far detector in the fall of 2007 and commissioning at the beginning of 2008. Parallel to this phase, the construction of the near laboratory will proceed. The site is expected to be available for detector integration in 2009. Double Chooz will then be operative with both detectors by 2010.

The intense R&D work carried out by the Double Chooz collaboration has validated the robustness of the detector concept and the feasibility of the sensitivity goals. In the first phase with the far detector alone, Double Chooz will attain a sensitivity to $\sin^2 2\theta_{13}$ of 0.06, and then will reach its goal sensitivity of better than 0.03 by 2013.

3.2 Daya Bay

Daya Bay is a project aiming at a final sensitivity of ~ 0.01 . It is based on a strong US-Chinese collaboration that also includes Russian, Taiwanese and Czech institutions. It is approved in

Table 3: Daya Bay synopsis. Statistics given with the 3 sites and 6 reactors on, for near and far sites, 2/4 for the mid site $(11.6 \,\mathrm{GW}_{th})$. Note that a similar sensitivity as Double Chooz is claimed for the Mid detector, even though the contribution of the Ling Ao I reactors, which will account for more than half of the signal, will not be monitored by the corresponding near detector.

Reactors	$\begin{array}{c} Detectors \\ (M=20t) \end{array}$	Sites	Civil works	${\rm Stat} \ ({\rm d}^{-1})$	B/S (%)	Start	Sensitivity $(\sin^2 2\theta_{13})$
3 sites 6 cores	4 Far (1 site)	$\begin{array}{l} D\sim 1.8\mathrm{km}\\ (\sim 1000\mathrm{mwe}) \end{array}$	${ m \sim 1km} \ { m tunnel} + 1 \ { m cavity}$	200	$\lesssim 0.5$	2010	0.01 (3 y)
	2 Mid (1 site)	$\mathrm{D} \sim 1 \mathrm{km}$ (~ 550 mwe)	${ m \sim 1km} \ { m tunnel} + 1 \ { m cavity}$	200		2009	0.035 (1 y)
$17.4\mathrm{GW}_{th}$	4 Near (2 sites)	$\begin{array}{l} D\sim 400\mathrm{m}\\ (\sim 300\mathrm{mwe}) \end{array}$	${ m \sim 1km} \ { m tunnels} + 2 \ { m cavities}$	2000	$\lesssim 0.5$		

China and strongly supported by the DOE in US. The experiment will be installed nearby the Daya Bay / Ling Ao nuclear power plants, about 55 km away from Hong Kong.

In order to achieve the desired sensitivity, Daya Bay relies on a number of ambitious design options and merit factors of its site. The mass scale of the experiment will be of one order of magnitude higher than Double Chooz, with a total target mass of 160 t of Gd-loaded scintillator distributed among one far and two near sites. The Daya Bay site has ideal geology, with nearby mountains for very deep underground laboratories. The experiment will benefit from an intense total $\overline{\nu}_e$ flux, however at the cost of a non trivial reactor arrangement. Four reactors are distributed on 2 separate sites 1 km away from each other, and a third 2-reactor site will be added by 2011.

The proposed design envisions splitting the total target mass in 8×20 t modules (each weighting ~ 90 t with γ -catcher and buffer) placed side-by-side in big water pools measuring $16 \times 16 \times 10$ m³, used as both shielding and water-Cherenkov veto; 4 modules in the far laboratory, and 2 in each of the two near detectors. An option the collaboration bets on is the possibility to make all modules movable on rails between experimental sites. The synopsis of the Daya Bay project is shown in Table 3.

Daya Bay is now at a R&D and preparation stage. This phase will have to finalize the detector design and answer several questions concerning a realistic estimation of the systematical errors and the feasibility of the swapping option. For its ambitious goals and mass scale, Daya Bay should be considered a "second generation" project. The collaboration, however, is trying hard to be competitive as a first generation experiment as well, by deploying two additional modules at an intermediate site at $\sim 1 \,\mathrm{km}$ distance with only one near site on. The mid experiment is supposed to be running while the rest of the civil works and installations are under completion. Whether this "fast Daya Bay" option is worth the effort will be answered by ongoing studies.

3.3 RENO

RENO[12] is a 20 t scale experiment proposed by a South-Korean collaboration, to be installed at the Yonggwang nuclear power plant. The site has favorable geology with nearby hills potentially providing adequate overburden for near and far detector. The total $\overline{\nu}_e$ flux is 3 times higher than in Chooz, however this flux is produced by 6 reactors lined up over 1.5 km. As a consequence,

	R1	R2	R3	R4	R5	R6
Near	3.0	7.8	39.2	39.2	7.8	3.0
Far	14.8	16.9	18.3	18.3	16.9	14.8

Table 4: Relative contribution (%) of the 6 reactors in the proposed RENO experiment.

a large part of the reactor-related systematics cannot be canceled by the near detector (see Table 4). The RENO collaboration proposes therefore to install smaller "very near" detectors to monitor the neutrino flux of each reactor. The claimed sensitivity would then be ~ 0.02 .

RENO is still at a very early stage of the R&D, however the Korean funding agencies seem very supportive.

3.4 Ideas for the future

Recalling the discussion in Sec. 2.4, the sensitivity of the upcoming experiments Double Chooz and Daya Bay will be ultimately limited by the error of the relative normalization between near and far detector(s). Decreasing this systematics further with respect to the very challenging goal of $\sigma_{rel} < 0.2\%$ does not seem realistic for the moment. To push the sensitivity beyond the barrier of $\sin^2 2\theta_{13} < 0.01$ it is necessary to increase the statistics so much to enter the third regime of Fig. 4, where the spectral shape distortions dominate the sensitivity. Provided that the measurement of the $\overline{\nu}_e$ spectra can be made with the required accuracy and that after Double Chooz, Daya Bay and the superbeam experiments the question about θ_{13} is still of the highest scientific priority, the only viable strategy seems installing a ≥ 200 t detector at the optimal distance from a reactor site, shielded by a very good overburden. The near detector is no longer required to be identical, provided that no energy-dependent biases are introduced in this way. The ANGRA [13] project aims at exploring this solution during the forthcoming years. The detector would be installed by the nuclear power plant of Angra dos Reis, in Brazil. At present the project is in the phase of conceptual design and sensitivity study.

4 Conclusions and prospects

Double Chooz is fully approved in Europe and has now entered the material procurement phase. It will be the first experiment to improve the present limit on $\sin^2 2\theta_{13}$ and will reach its goal sensitivity by 2013, roughly when T2K is expected to start releasing competitive results on θ_{13} . Daya Bay, supported by a very strong US-Chinese commitment, aims at surpassing the Double Chooz sensitivity with a bigger and more precise experiment. The realistically attainable systematics, the related sensitivity, the feasibility of the proposed challenging solutions, and the cost and schedule of the project are currently under investigation.

Most theoretical models are unable to explain why θ_{13} should be much smaller than the two other mixing angles. If the small (1,3) ν -mixing is merely accidental, θ_{13} is most likely not very far from the present bound and will be measured within few years from now by Double Chooz, and then confirmed with higher significance by Daya Bay. Early indications about the CP phase and mass hierarchy could then be deduced through the comparison with the results of the superbeams.

A much smaller (1,3) mixing would then be a strong hint for a new discrete flavor symmetry. The synergies between superbeams and second generation reactor experiments (class $\sin^2 2\theta_{13} < 0.01$) will then be very powerful towards the interpretation of the nature.

References

- [1] G.L. Fogli, E. Lisi, A. Marrone and A. Palazzo, Prog. Part. Nucl. Phys. 57, 742 (2006).
- [2] M. Apollonio, et al (Chooz collaboration), Eur. Phys. J., C27, 331 (2003).
- [3] F. Boehm, et al (Palo Verde collaboration), Phys. Rev. D 64, 112001(2001).
- [4] T. Schwetz, *Phys.Scripta* **T127**,1 (2006).
- [5] P. Huber, J.Kopp, M.Lindner, M.Rolinec and W.Winter, JHEP 0605, 072 (2006).
- [6] P. Huber, M. Lindner, T. Schwetz and W. Winter, Nucl. Phys. B 665, 487 (2003).
- [7] V. Martemianov, L.Mikaelyan, V.Sinev, V.Kopeikin and Yu.Kozlov, *Phys. Atom. Nucl.* 66, 1934 (2003).
- [8] K. Anderson, et al (editor: M.Goodman), hep/ex-0402041 (2004).
- [9] D. Motta, these proceedings.
- [10] F. Ardellier, et al (Double Chooz collaboration), hep/ex-0606025 (2006).
- [11] Daya Bay collaboration, hep-ex/0701029 (2007).
- [12] K.K. Joo, to appear in the proceedings of the NOW conference (2006).
- [13] J.C. Anjos, et al, Nucl. Phys. Proc. Suppl. 155, 231 (2006).