Flavor Physics and CP Violation at LHC

A. Schopper

CERN, PH-Department, 1211 Geneva 23, Switzerland

Flavor Physics at LHC will contribute significantly to the search for New Physics via precise and complementary measurements of CKM angles and the study of loop decays. Here we present the expected experimental sensitivity and physics performance of the LHC experiments that will to B-physics.

1. Introduction

The B-factories are extremely successful in constraining the Unitarity Triangles within the Standard Model and experiments at the Tevatron have demonstrated their B^0_s -physics capability. Starting from summer 2007, the Large Hadron Collider (LHC) at CERN shall contribute to further improve the CKM consistency test and look for deviations from the Standard Model rare processes. LHC will not only give access to a new high energy frontier, but will also act as a new generation b-factory with large b-quark production rates including B_s^0 . New Physics can be hidden in B-decays, since New Physics models can introduce new particles, dynamics and symmetries at higher energy scales with virtual particles that appear e.g. in loop processes, such as box and penguin diagrams. Therefore, B-physics measurements are complementary to direct searches and will allow to understand the nature and flavor structure of possible New Physics.

The B-physics program at LHC is vast. It will include a precise measurement of $B_s^0-\overline{B}_s^0$ mixing via e.g. $B_s^0 \rightarrow D_s^-\pi^+$, $B_s^0 \rightarrow J/\psi\phi$ and $B_s^0 \rightarrow J/\psi\eta$, to extract $\Delta m_{\rm s}$, $\Delta \Gamma_{\rm s}$ and the weak phase $\phi_{\rm s}$. Possible effects of New Physics appearing in suppressed and rare exclusive and inclusive B-decays will be searched for in $B^0_{(s)} \to X\gamma$, $B^0 \to K^{*0}l^+l^-$, $b \to sl^+l^-$ and $B_s^0 \to \mu^+ \mu^-$. In order to disentangle possible New Physics contributions, the CKM angle γ shall be determined precisely from tree-level only decays like $B^0_s \rightarrow D^{\mp}_s K^{\pm}, B^0 \rightarrow D^0 K^{*0}, B^{\pm} \rightarrow D^0 K^{\pm}$ and be compared with the value extracted from those decays that include loop diagrams, like $B^0 \rightarrow \pi^+\pi^-$ and $B^0_s \rightarrow K^+K^-$. Measurements of other CP phases in various channels like $B^0 \rightarrow \phi K^0_S, B^0_s \rightarrow \phi \phi, B^0 \rightarrow \rho \pi$ and $B^0 \to \rho \rho$ will further allow to over-constrain the Unitarity Triangles.

2. B-physics experiments at LHC

The LHC machine will collide protons at 14 TeV center of mass energy with a bunch crossing rate of 40 Mhz. At this energy the $b\overline{b}$ production cross section is huge and will be of the order of 500 μb , producing on average b-hadrons with about 40% of B⁰ $\&\overline{B}^{0}$,

40% of B⁺&B⁻, 10% of B⁰_s& \overline{B}^0_s and 10% of b-baryons. The ratio of bb production cross section over inelastic cross section is of the order of 0.6%, which requires top-performing triggers to select the useful B-decays.

The sensitivity of the experiments that will do Bphysics at LHC will depend on their detector acceptance for the relevant B-decays, their trigger performance including fully hadronic decays, their capability in rejecting background which requires a good mass resolution and particle identification, their decaytime resolution for reconstructing time-dependent B_s^0 decays, and their flavor tagging capability. Three experiments at LHC intend to do B-physics.

The two general-purpose experiments, ATLAS and CMS, are optimized for discovery physics and will complete most of their B physics program within the first few years [1][2], when the LHC luminosity is expected to be below $2 \times 10^{33} \,\mathrm{cm}^{-2} \,\mathrm{s}^{-1}$. In the following years of high luminosity running with order $10^{34} \,\mathrm{cm}^{-2} \,\mathrm{s}^{-1}$, several pp collisions will pile-up per bunch crossing, which will limit the B-physics studies to the search of very rare B-decays with clear signatures, like e.g. $B^0_{(s)} \rightarrow \mu\mu$. The reach in B-physics will very much depend on the trigger strategy and bandwidth allocation. B-events will mainly be selected by high $p_{\rm T}$ single muon and dimuon triggers. At low luminosity, ATLAS foresees a flexible trigger strategy in which both, a muon signal and either an electromagnetic cluster in a region of interest can be identified to select e.g. $B^0 \to K^{*0}\gamma$, or hadronic b-decay products in a jet region of interest can be identified to select e.g. $B_s^0 \to D_s^- \pi^+$. CMS exploits the possibility of online tracking with a reduced number of hits per track at the High Level Trigger to select exclusive B-events like e.g. $B_s^0 \rightarrow D_s^- \pi^+$.

LHCb is the experiment dedicated to B-physics at the LHC [3]. The detector is a single arm forward spectrometer covering a pseudo-rapidity range of $1.9 \le \eta \le 4.9$, which maximizes the acceptance for B-events, since at LHC bb events are produced correlated in space and are forward peaked. In order to minimize pile-up of pp collisions per bunch crossing, LHCb will be running at a nominal luminosity of 2×10^{32} cm⁻² s⁻¹, which can be tuned locally at the LHCb interaction point by adjusting the beam focus. Since this luminosity is expected to be available at LHC very soon after the start-up, LHCb shall be fully efficient staring with the first physics run. In a nominal year with $10^7 \, \text{s/year}$ of data taking an integrated luminosity of 2 fb⁻¹/year is expected, translating into 10^{12} bb events/year. The LHCb trigger is optimized for selecting efficiently many different B-decays and operates in two stages. A fully synchronized hardware trigger based on custom electronics boards reduces the 10 MHz visible bunch crossing rate to 1 MHz, requiring the presence of high $p_{\rm T}$ leptons or photons or hadrons with a typical $p_{\rm T}$ cut of e.g. $1.3 \,{\rm GeV}/c$ for muons. A software trigger running on a computer farm of about 2000 CPU's is then reducing the output rate further to 2 kHz using the full detector information. First it selects events with high impact parameter and high $p_{\rm T}$ tracks on which it then provides full event reconstruction. The final data stream will consist of typically 200 Hz exclusive B-events and 1.8 kHz of inclusive channels that will also be used for calibration purposes and systematic studies.

3. Prospects for $B_s^0 - \overline{B}_s^0$ mixing

3.1. Determination of $\Delta m_{\rm s}$ from ${\rm B}^0_{\rm s} ightarrow {\rm D}^-_{\rm s} \pi^+$

A first measurement of the $B_s^0 \overline{B}_s^0$ oscillation frequency $\Delta m_s = 17.33^{+0.42}_{-0.21}(stat.) \pm 0.07(syst.) \text{ ps}^{-1}$ has been reported in this conference by CDF, following the upper and lower bound that was announced previously by D0.

At LHC, the determination of $\Delta m_{\rm s}$ from ${\rm B}_{\rm s}^0 \rightarrow {\rm D}_{\rm s}^-\pi^+$ with better than five sigma significance is one of the first goals of LHCb. This requires very good proper-time resolution, flavor tagging and background discrimination. LHCb expects an annual event yield of 80'000 events with a signal over background ratio of about 3. With its very good proper time resolution of $\sigma_{\tau} \sim 40$ fs and a tagging power for ${\rm B}_{\rm s}^0$ of $\sim 7\%$, a five sigma significance can be reached with the statistics of one month of data taking. The expected proper-time distribution for simulated ${\rm B}_{\rm s}^0 \rightarrow {\rm D}_{\rm s}^-\pi^+$ events is shown in Fig. 1.

ATLAS will have a 5σ observation of oscillations after 3 years of low luminosity running, whilst the expectations for CMS are somewhat lower due to limitations in the allocated trigger bandwidth for $B_s^0 \rightarrow D_s^- \pi^+$.

3.2. Determination of ϕ_s and $\Delta \Gamma_s$ from $B^0_s \rightarrow J/\psi \phi$

The channel $B_s^0 \rightarrow J/\psi \phi$ is the SU(3) analogue of $B^0 \rightarrow J/\psi K_s^0$ and can as such be used to determine the phase ϕ_s due to $B_s^0 - \overline{B}_s^0$ oscillations. In the Standard Model, the CKM picture predicts that this phase difference should be small, $\phi_s = -2\chi = -2\eta\lambda^2$, of the

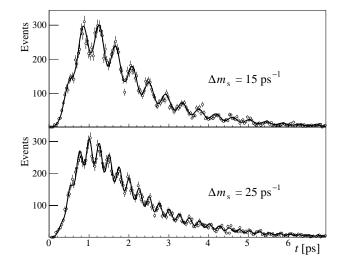


Figure 1: Proper-time distribution of simulated $B_s^0 \rightarrow D_s^- \pi^+$ candidates in LHCb that have been flavour-tagged as having not oscillated, for two different values of Δm_s . The data points represent one year of data, while the curves correspond to the maximized likelihood.

order of -0.04. The observation of a large CP asymmetry in this channel would therefore be a striking signal for physics beyond the Standard Model. Due to the fact that both J/ ψ and ϕ are vector mesons, there are three distinct amplitudes contributing to this decay: two CP even, and one CP odd. Fortunately, the two CP components can be disentangled on a statistical basis by taking into account the distribution of the so-called transversity angle, $\theta_{\rm tr}$, defined as the angle between the positive lepton and the ϕ decay plane in the J/ ψ rest frame (see Fig. 2). The CP-even and CP-odd components are expected to have a non-negligible relative decay-width difference $\Delta\Gamma_{\rm s}/\Gamma_{\rm s}$ of the order of 10%.

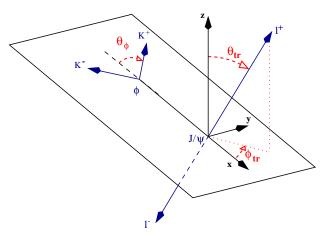


Figure 2: Definition of the transversity angle $\theta_{\rm tr}$ in the $B^0_s \to J\!/\!\psi(\ell^+\ell^-)\phi(K^+K^-)$ decay.

LHCb expects in one year of data taking to collect

125'000 $B_s^0 \rightarrow J/\psi \phi$ decays and to obtain (for $\Delta m_s = 20 \text{ ps}^{-1}$) a precision on $\sin(\phi_s)$ of 0.031 and on $\Delta \Gamma_s/\Gamma_s$ of about 0.011. By adding pure CP modes like $B_s^0 \rightarrow J/\psi \eta$ and $B_s^0 \rightarrow J/\psi \eta'$, which are expected to contribute with about 7000 events/year, this sensitivity can be somewhat improved. ATLAS expects a similar event rate as LHCb per year of low luminosity running, but has a reduced sensitivity of about 0.08 on $\sin(\phi_s)$.

4. Prospects for the measurement of suppressed and rare decays

4.1. Measurement of exclusive $b \rightarrow s \mu \mu$

Exclusive $b \rightarrow s\mu\mu$ decays like e.g. $B^0 \rightarrow K^{*0}\mu^+\mu^$ are suppressed decays with branching fractions of the order of 10^{-6} with a clear experimental signature. The forward-backward asymmetry is defined as

$$A_{FB}(\hat{\mathbf{s}}) = \left(\int_{0}^{1} d\cos\theta - \int_{-1}^{0} d\cos\theta\right) \frac{d\Gamma^{2}}{d\hat{\mathbf{s}}d\cos\theta}$$

where θ is the angle between the μ^+ and the K^{*0} in the di-muon rest frame, and $\hat{s}=(m_{\mu^+\mu^-}/m_B)^2$. The forward-backward asymmetry is a sensitive probe of New Physics. In the Standard Model the value of \hat{s} for which $A_{FB}(\hat{s})$ is zero can be calculated with a 5% precision. Models with non-standard values of Wilson coefficients C_7, C_9, C_{10} predict $A_{FB}(\hat{s})$ of opposite sign or without zero point.

LHCb will select 4400 decays per year with an expected S/B> 0.4, which allows a determination of the branching fractions and CP asymmetries with a precision of a few percent. Using a toy Monte Carlo to determine the sensitivity in the forward-backward asymmetry measurement, including background subtraction, an uncertainty of 0.06 on the location of \hat{s}_0 is found, in 1 year of data-taking. ATLAS will collect about 1000 $B_d^0 \rightarrow K^{*0}\mu^+\mu^-$ decays per year of low luminosity running, with an expected S/B> 1.

Other $b \rightarrow s\mu\mu$ decays like $\Lambda_b \rightarrow \Lambda\mu^+\mu^-$ are being investigated. The expected forward-backward asymmetry after 3 years of low luminosity data taking by ATLAS is shown in Fig. 3 and compared with the expected asymmetries from the Standard Model and from the Minimal Supersymmetric Standard Model.

4.2. Measurement of $B_s^0 \rightarrow \mu^+ \mu^-$

 $B_s^0 \rightarrow \mu^+ \mu^-$ is a rare decay involving flavor changing neutral currents. In the Standard Model the branching ratio is estimated to be $BR(B_s \rightarrow \mu^+ \mu^-) =$ $(3.5 \pm 0.1) \times 10^{-9}$ [4]. In various supersymmetric extensions of the Standard model it can be enhanced by one to three orders of magnitude with $BR \sim (tan\beta)^6$, for large $tan\beta$. The best upper limit on the branching

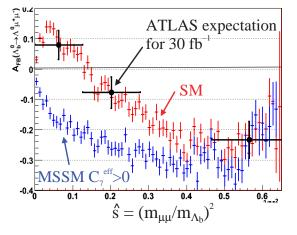


Figure 3: Expected forward-backward asymmetry for $\Lambda_{\rm b} \rightarrow \Lambda \mu^+ \mu^-$ after 3 years of low luminosity data taking by ATLAS (black data points), to be compared with the expected asymmetries from the Standard Model (SM) (red) and from the Minimal Supersymmetric Standard Model (MSSM) (blue).

ratio comes at present from CDF and is 10^{-7} at 95% CL.

Within the Standard Model context, LHCb expects to select 30 signal events per year, with a resolution on the B_s^0 mass of 18 MeV/c². The background determination requires a huge Monte Carlo statistics and is still under study. Following a full detector simulation, no background events were selected in the two samples of 10^7 bb and 10^7 b $\rightarrow \mu$, b $\rightarrow \mu$ events that have been used so far. The background estimations by CMS and ATLAS rely on simulation studies with generator cuts and assuming cut factorization. With a mass resolution of 46 MeV/c^2 CMS is expecting 7 signal events with less than 1 background event per year of low luminosity running. ATLAS will reconstruct the B_s^0 mass with a resolution of 80 MeV/c² and expects 7 signal events with less than 20 background events. Both general purpose experiments also exploit the possibility of selecting $B_s^0 \rightarrow \mu^+ \mu^-$ decays during high luminosity runs with 30 $fb^{-1}/year$ at $10^{34} \,\mathrm{cm}^{-2} \,\mathrm{s}^{-1}$.

In conclusion there are good prospects of significant measurement in this channel, even for the Standard Model value of the branching ratios.

5. Prospects for the determination of γ

5.1. γ from $B_s^0 \rightarrow D_s^{\mp} K^{\pm}$ decays

A theoretically clean way to extract γ is to mix the two tree diagrams, $\overline{b} \rightarrow \overline{u} + W^+$ and $\overline{b} \rightarrow \overline{c} + W^+$. This can be done by studying the time-dependent rates of B_s^0 decaying into $D_s^+K^-$ and $D_s^-K^+$ and their CP-conjugated processes. The measurement of two time-dependent decay asymmetries from the four decay rates $B_s^0 \rightarrow D_s^{\pm} K^{\mp}$ and $\overline{B}_s^0 \rightarrow D_s^{\mp} K^{\pm}$ allow to extract the phase $\gamma + \phi_s$ together with a strong phase. Assuming that ϕ_s has been determined from previous measurements, γ can be determined with little theoretical uncertainty and is insensitive to New Physics.

The strong particle identification capability of LHCb is essential to separate $B_s \rightarrow D_s K$ decays from the $B_s \rightarrow D_s \pi$ background that has a ~12 times larger branching fraction. Fig. 4 shows the mass resolution for the reconstructed signal events and the expected background contribution. Monte Carlo studies have shown that 5400 $D_s^{\mp}K^{\pm}$ events will be collected in one year of data taking with a S/B ratio, estimated from bb events, larger than 1. The $D_s^{\mp}K^{\pm}$ asymmetries are shown in Fig. 5. A sensitivity of $\sigma_{\gamma} = 14$ degrees is obtained for $\Delta m_s = 20 \text{ ps}^{-1}$.

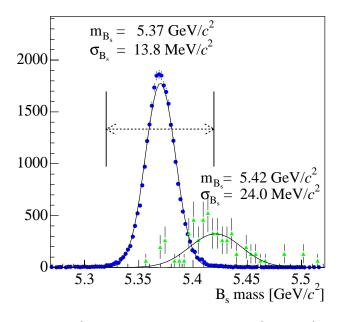


Figure 4: $B_s^0 \mod B_s^{\pm} \to D_s^{\pm} K^{\pm}$ candidates in LHCb. The Gaussian fit gives a resolution of 14 MeV/ c^2 for the signal. Also shown are the misidentified $B_s^0 \to D_s^{-} \pi^+$ background events. Their mass is shifted up due to the misidentification of the bachelor π as a K.

5.2. γ from $B^0 \rightarrow D^0 K^{*0}$ decays

The simultaneous measurement of the rates for the decays $B^0 \rightarrow \overline{D}^0(K^+\pi^-)K^{*0}$, $B^0 \rightarrow D^0_{CP}(K^+K^-)K^{*0}$, $B^0 \rightarrow D^0(\pi^+K^-)K^{*0}$ and their CP conjugates, where $K^{*0} \rightarrow K^+\pi^-$, allows the CKM angle γ to be extracted, without the need of flavor tagging or propertime determination.

The method described in [5] is based on the measurement of six time-integrated decay rates for $B^0 \rightarrow D^0 K^{*0}, \bar{D^0} K^{*0}, D_{CP} K^{*0}$ and their CP conjugates. The decays are self-tagged through $K^{*0} \rightarrow K^+ \pi^-$ while

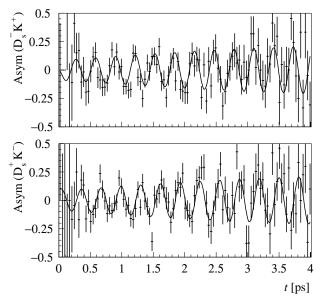


Figure 5: Time-dependent $B_s^0 \overline{B}_s^0$ asymmetries of simulated $D_s^- K^+$ (top) and $D_s^+ K^-$ (bottom) candidates in LHCb, for $\Delta m_s = 20 \text{ ps}^{-1}$. The errors correspond to 5 years of data-taking.

the CP self-conjugate states D_{CP}^0 can be reconstructed in K⁺K⁻ and $\pi^+\pi^-$ modes. This method makes use of two color-suppressed diagrams that are interfering via D⁰ mixing, with an expected amplitude ration $r = |A(B^0 \to D^0 K^{*0})| / |A(B^0 \to \overline{D}^0 K^{*0})| \sim 0.4$. LHCb expects to collect 3400 B⁰ $\to \overline{D}^0 K^{*0}$, 500

LHCb expects to collect 3400 B⁰ \rightarrow D⁰K^{*0}, 500 B⁰ \rightarrow D⁰K^{*0} and 600 B⁰ \rightarrow D⁰_{CP}K^{*0} signal events per year of data taking, which leads to a sensitivity for γ of $\sigma_{\gamma} \sim 8$ degrees.

5.3. γ from $B^{\pm} \rightarrow D^0 K^{\pm}$ decays

Another approach to measure γ , closely corresponding to the method suggested in [6], exploits the interference between favored and doubly Cabibbo suppressed decays of D mesons decaying to states such as $K\pi$ and $K\pi\pi\pi$.

A B⁻ may decay color allowed into D⁰K⁻ or color suppressed into $\overline{D}{}^{0}$ K⁻, with the weak phase γ and a possible strong phase difference δ_{B} between the two amplitudes. The ratio of magnitude r_{B} between the two amplitudes is small and expected to be of the order of 0.15. The neutral D meson decaying into K⁺ π^{-} may arise from either a favored D⁰ decay or a doubly Cabibbo suppressed $\overline{D}{}^{0}$ decay. The ratio of magnitude between the two D decay amplitudes $r_{D}^{K\pi}$ is experimentally determined to be of order 0.06 [7]. Taking into account a possible strong phase difference $\delta_{D}^{K\pi}$ between the two D decay amplitudes, one can measure the relative rates of the four B[±] \rightarrow D⁰K[±] decays, resulting in three observables that depend on four unknown parameters γ , δ_{B} , $\delta_{D}^{K\pi}$ and r_{B} , and one already known parameter $r_D^{K\pi}$. In order to constrain the problem it is necessary to further include D decays into a different final state, such as $K\pi\pi\pi$. This adds four new rates and two new parameters, $r_D^{K3\pi}$ and $\delta_D^{K3\pi}$, of which the later is again experimentally determined [7]. Thus there are now six observables and five unknowns, which allows to determine γ .

This method of extracting γ from the relevant $B^{\pm} \rightarrow D^0 K^{\pm}$ decay rate asymmetries is the candidate for LHCb's statistically most precise determination of γ , with an expected sensitivity of $\sigma_{\gamma} \sim 5$ degrees.

5.4. γ from $B^0 \! \to \pi^+\pi^-$ and $B^0_{\rm s} \! \to {\rm K^+K^-}$ decays

Extracting information on the angle γ from two body charmless decays of B mesons by making assumptions on U-spin flavor symmetry has been suggested in [8]. Both decays, $B^0 \rightarrow \pi^+\pi^-$ and $B^0_s \rightarrow$ K^+K^- have large penguin contributions and are therefore sensitive to New Physics.

Measuring for both decay modes the timedependent CP asymmetries:

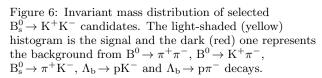
$$A_{CP}(B^{0} \to \pi^{+}\pi^{-})(t) = A_{CP}^{dir,\pi\pi}cos(\Delta m_{d}t) + A_{CP}^{mix,\pi\pi}sin(\Delta m_{d}t)$$
$$A_{CP}(B^{0}_{s} \to K^{+}K^{-})(t) = A_{CP}^{dir,KK}cos(\Delta m_{s}t) + A_{CP}^{mix,KK}sin(\Delta m_{s}t),$$
(1)

allows to fit the four CP asymmetry coefficients. These coefficients depend on the hadronic parameters d(d') and $\vartheta(\vartheta')$ that are the magnitude and phase of the penguin-to-tree amplitude ratio of the decay transitions for $B^0 \rightarrow \pi^+\pi^-$ ($B_s^0 \rightarrow K^+K^-$). In the limit of exact U-spin symmetry of the strong interactions, the relations d = d' and $\vartheta = \vartheta'$ hold, and the measurements of the four asymmetry coefficients allow the simultaneous determination of ϕ_d and γ , provided that ϕ_s is determined previously from $B_s^0 \rightarrow J/\psi\phi$. Moreover, ϕ_d will be accurately known by the $B^0 \rightarrow J/\psi K_S^0$ measurement, thus allowing a more precise determination of γ .

The reconstruction of $B^0 \rightarrow \pi^+\pi^-$ and $B^0_s \rightarrow K^+K^-$ decays requires K/π separation with very good efficiency and purity. This is achieved by the particle identification system of LHCb, as shown in Fig. 6. In one year of data taking, LHCb expects to reconstruct 26'000 $B^0 \rightarrow \pi^+\pi^-$, 37'000 $B^0_s \rightarrow K^+K^-$ and 135'000 $B^0 \rightarrow K^+\pi^-$ decays, with a sensitivity for the determination of γ of $\sigma_{\gamma} \sim 5$ degrees.

6. Conclusion

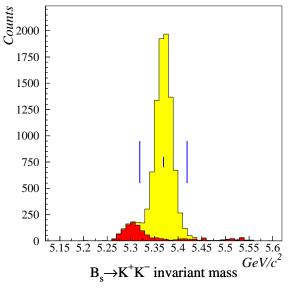
In the coming years experiments at LHC will pursue an extensive program on B-physics, complemen-



tary to the one of B-factories, with high statistics and access to B_{s}^{0} -decays. ATLAS and CMS will contribute significantly for rare decay modes including muons, in particular during the first years of low luminosity running. With its dedicated flexible and robust trigger, LHCb can fully exploit the large B-meson yields from the LHC start-up, with excellent mass and decay-time resolution and particle identification. With the statistics of five years of data taking one expects a precision in the determination of γ of ~ 2 degrees in decays involving tree only, and decays involving tree and loop diagrams. Comparing these complementary measurements will allow to disentangle possible New Physics effects. The measurement of rare decays and of the weak $B^0_s \overline{B}^0_s$ mixing phase down to a precision better or comparable with the Standard Model predictions will also contribute to the search for New Physics.

Acknowledgments

I would like to thank Olivier Schneider for the help in providing many detailed information on the LHC B-physics program in general, and to Maria Smizanska and Thomas Speer for discussion on the ATLAS and CMS performances in particular.



References

- Technical Design Report, CERN/LHCC 99-014/015, (1999).
- [2] Technical Proposal, CERN/LHCC 94-38, LHCC/P1, (1994).
- [3] Technical Design Report, CERN/LHCC 2003-030, (2003).
- [4] A. Ali, Nucl. Phys. Proc. Suppl. **59**, 86, (1997).
- [5] M. Gronau and D. Wyler, Phys. Lett. B 265, 172 (1991); I. Dunietz, Phys.Lett. B 270, 75 (1991).
- [6] D. Atwood, I. Dunietz an A. Soni, Phys. Rev. Lett. 78, 3257 (1997).
- [7] http://pdg.lbl.gov/2005/listings/contents_listings.html
- [8] R. Fleischer, Phys. Lett. B 459, 306, (1999).