# Nuclear-atomic state degeneracy in neutrinoless double-electron capture: A unique test for a Majorana-neutrino

D. Frekers <sup>a</sup>

<sup>a</sup>Institut für Kernphysik, Westfälische Wilhelms-Universität Münster, D-48149 Münster, Germany

There is a general consensus that detection of a double-beta  $(\beta\beta)$  decay without a neutrino involved would mark physics beyond the Standard Model. This is because lepton number conservation would be violated and the neutrino would reveal itself as being its own antiparticle, thereby of Majorana type. So far, the experimental focus has mostly been on the  $\beta^-\beta^-$  decay variant, where one attempts to measure the spectrum of the two emitted electrons. A discrete line at the endpoint energy marks the signature for a Majorana neutrino. Little attention has been given to alternative decay modes in  $\beta\beta$  decay. In this note we show that there is at least one case in the periodic table, where the parent in the neutrinoless double-electron capture process ( $0\nu\varepsilon\varepsilon$  decay) is nearly degenerate with an excited state in the daughter, leading to a possible enhancement of the decay rate by several orders of magnitude. It is the nucleus <sup>74</sup>Se, which has this remarkable property. Furthermore, there is an easy to detect  $2\gamma$  ray decay cascade in <sup>74</sup>Ge, which follows the  $0\nu\varepsilon\varepsilon$ , and which by its mere detection provides unique signature of the Majorana neutrino.

### 1. Introduction

Measuring any properties of the neutrino is a formidable experimental challenge. It took e.g. more than 40 years after its discovery to prove that the neutrino is massive [1], though it has still not been possible to assign an absolute value to the mass. To prove, whether the neutrino is a Dirac or a Majorana particle is another challenge that still lies ahead, and rather significant experimental effort is presently being mounted in different laboratories to prove its Majorana character. Here it is the lepton number violating neutrinoless  $\beta\beta$  decay, which is at the center of attention. So far, the experiments to measure the  $\beta\beta$  decay properties have exclusively been focussing on the  $\beta^{-}\beta^{-}$  variant. In these cases one attempts to measure the spectrum of the two emitted electrons, where a discrete line at the endpoint energy carries the signature of a  $0\nu\beta^-\beta^-$  decay, and hence, of a Majorana neutrino involved. Although favored by phase space, the  $0\nu\beta^{-}\beta^{-}$  decay remains elusive because the decay rate is proportional to the square of the effective neutrino mass, which is the unknown. The decay rate further contains an unknown and rather complicated nuclear matrix element, which makes precise theoretical predictions of the decay rate rather involved. Experiments are therefore driven by what one considers the most promising cases and, at the same time, by what one considers technically most feasible. Experiments that are presently at a rather advanced stage are those concerned with <sup>76</sup>Ge, <sup>100</sup>Mo and <sup>130</sup>Te  $\beta^{-}\beta^{-}$  decays [2,3,4,5,6].

On the other hand, it is interesting to note that little attention has been given to alternative decay modes in  $\beta\beta$  decay. I will shortly review, why this is the case rather than go into any of the details of the existing or proposed experiments. Indeed, it turns out that there may be at least one viable and technically feasible alternative for measuring the  $\beta\beta$  decay in a way that one could prove unambiguously the Majorana character of the neutrino.

### 2. Summary of various $\beta\beta$ decay modes

### **2.1.** The $2\nu\beta^{-}\beta^{-}$ and $0\nu\beta^{-}\beta^{-}$ decay

It may be instructive to recall some of the leading factors that characterize the decay rate of the  $\beta\beta$  decay. In the case of the  $\beta^{-}\beta^{-}$  type, the evaluation of the  $2\nu\beta^{-}\beta^{-}$  decay rate is rather straightforward (assuming a  $0^{+} \rightarrow 0^{+}$  transition) leading to the simplified expression [7]:

$$\Gamma^{2\nu}_{(\beta^{-}\beta^{-})} = C \left[ \frac{G_f}{\sqrt{2}} \cos(\Theta) \right]^4 \mathcal{F}^{\ 2}_{(-)} |M^{(2\nu)}_{DGT}|^2 \ f(Q)$$
$$\mathcal{F}_{(-)} = \frac{2\pi\alpha Z}{1 - \exp(-2\pi\alpha Z)}$$
(1)

Here,  $G_f$  is the Fermi constant,  $\Theta$  is the Cabibbo angle,  $\mathcal{F}_{(-)}$  is the Coulomb factor for  $\beta^-$  decay,  $\alpha$  the fine structure constant and Z the final Z-value of the nucleus. The factor C is a relativistic correction term for  $\beta\beta$  decay, which enhances the decay for high-Z nuclei (C is of order unity for Z = 20 and  $\sim 5$  for Z = 50). The factor f(Q) can be expressed in terms of a polynomial of order  $Q^{11}$ , where Q is the Q-value of the reaction. This high Q-value dependence is essentially a result of the phase space. The nuclear structure dependence is given by the  $\beta\beta$  decay matrix element  $M_{DGT}^{(2\nu)}$ . For the case of  $2\nu\beta^{-}\beta^{-}$  decay this matrix element is the product of two Gamow-Teller transition operators, which one could readily measure through charge-exchange reactions in the  $\beta^+$  and  $\beta^-$  direction at intermediate energies (100-200 MeV/nucleon). There are many recent examples where these matrix elements have been determined through (p, n) and (n, p) reactions or more recently through  $({}^{3}\text{He}, t)$  and  $(d, {}^{2}\text{He})$  reactions [8,9,10,11,12,13,14].

The high Q-value dependence makes certain nuclei particularly promising, like for instance <sup>48</sup>Ca with the largest Q-value in the periodic table of 4.271 MeV or <sup>150</sup>Nd with the second largest one of 3.368 MeV, which comes with an additional advantageously large Z-value of Z=60. Both have, however, a low isotopic abundance (0.18%) and 5.6%), which, apart form other technical difficulties, makes them less attractive (though there are new initiatives like CANDLES or SNO<sup>+</sup> being put forward). One may also note that the nuclear matrix element  $M_{DGT}^{(2\nu)}$  can alter the situation sig-nificantly. In the case of <sup>48</sup>Ca it has recently been shown [8] that the Gamow-Teller transitions, which excite the intermediate  $1^+$  states in <sup>48</sup>Sc for the  $\beta^+$  direction rather strongly, do this only weakly for the  $\beta^-$  direction and vice versa. This "state-mismatch" makes <sup>48</sup>Ca particularly stable. Further, for high-Z nuclei the  $\beta^+$  direction of the Gamow-Teller (GT) operator, which connects the ground state of the daughter with the  $1^+$  states of the intermediate nucleus may be severely Pauli blocked as a consequence of the large (N-Z) value. In how far nuclear deformation at high Z enters into the matrix elements (like e.g. for  $^{150}$ Nd) is also still a matter of debate.

The structure of the formula for the  $0\nu\beta^{-}\beta^{-}$ decay is not very much different from Eq. 1, except that the square of the effective Majorana neutrino mass  $m_{\nu}^{2}$  enters into the formula. The effective neutrino mass is given as:

$$\langle m_{\nu_{\rm e}} \rangle = \left| \sum_{i} U_{\rm ei}^{\ 2} \ m_{i} \right| \tag{2}$$

with  $U_{ei}$  being the elements of the mixing matrix containing two mixing angles  $\theta_{12}$  and  $\theta_{13}$  as well as two CP phases  $\phi_{12}$  and  $\phi_{13}$ , and  $m_i$  being the three corresponding mass eigenvalues.

The Q-value dependence is less pronounced (only  $Q^5$ ), however, the nuclear matrix elements in this case are significantly more complex. Because the Majorana neutrino appears in the description as a virtual particle with a momentum transfer typically of order  $q = 0.5 f m^{-1}$ , the propagator includes a multitude of virtual transitions in the intermediate nucleus. To get experimental information about these matrix elements may be an insurmountable task, unless one could show theoretically, that low lying states of lowest multipolarity (e.g.  $1^+$ ,  $2^-$  and  $3^+$  states) would be the strongest contributors to the matrix elements [15]. In these cases, charge-exchange reactions could be employed to give stronger bounds to the theoretical evaluations of the  $0\nu\beta^{-}\beta^{-}$  decay rates.

Present experimental lower bounds of the halflives for the  $0\nu\beta^-\beta^-$  decays are in excess of  $10^{24}$ y, which would give upper bounds for the Majorana neutrino mass of significantly less then 1 eV depending on the model for the nuclear matrix elements. There is only one experiment so far, which has claimed evidence for the  $0\nu\beta^-\beta^-$  decay with a half-life of  $1.2 \cdot 10^{25}$ y [5].

# **2.2.** The $2\nu\beta^+\beta^+$ and $0\nu\beta^+\beta^+$ decays

For the  $\beta\beta$  decay in the  $\beta^+$  direction, there are three alternative processes depending on the Qvalue involved, the  $\beta^+\beta^+$ , the 1-electron capture Nuclear-atomic state degeneracy in neutrinoless double-electron capture

## Table 1

Nuclei, which can undergo a  $2\nu\beta^+\beta^+$  decay. Note that the energy penalty to be paid equals  $4m_0c^2 = 2.044$  MeV because of the creation of 2 electron-positron pairs. Of course, also the  $\beta^+\varepsilon$  and the  $\varepsilon\varepsilon$  modes are possible, where the energy penalty is either  $2m_0c^2 = 1.022$  MeV or zero. In these cases an increasing number of final states in the daughter nucleus can be reached [16].

transition	Q-value [MeV]	final states in daughter	isotopic abundance
$^{78}\mathrm{Kr} \rightarrow {}^{78}\mathrm{Se}$	$2.864\pm0.002$	many	0.35%
$\rm ^{96}Ru \rightarrow \rm ^{96}Mo$	$2.719\pm0.008$	many	5.52%
$^{106}\mathrm{Cd} \rightarrow ^{106}\mathrm{Pd}$	$2.770\pm0.007$	many	1.25%
$^{124}\mathrm{Xe} \rightarrow ^{124}\mathrm{Te}$	$2.864\pm0.002$	many	0.10%
$^{130}\mathrm{Ba} \to ^{130}\mathrm{Xe}$	$2.620\pm0.003$	many	0.11%
$^{136}\mathrm{Ce} \rightarrow ^{136}\mathrm{Ba}$	$2.419\pm0.013$	many	0.20%

version  $\beta^+ \varepsilon$  and the 2-electron capture process  $\varepsilon\varepsilon$ , each either with or without neutrinos. There are only 6 nuclei, which can undergo  $\beta^+\beta^+$  decay. These are listed in Table 1. All of these have low isotopic abundance, in most cases even below 1%. The reason that none of these are attractive candidates for an experiment is because of a rather severe energy penalty to be paid in  $\beta^+\beta^+$  decay, which amounts to  $4m_0c^2 = 2.044$ MeV due to the creation of two electron-positron pairs. This value has to be subtracted from the Q-values in Table 1 leaving little phase space for the decay. Referring to Eq. 1 the Q-value dependence has to be replaced by  $(Q - 4m_0c^2)$ , which is rather discouraging given the numbers appearing in Table 1. The Coulomb factor  $\mathcal{F}_{(+)}$  in this case is derived from Eq. 1 by replacing Z with -Z, which makes it even less favorable by another 1 to 2 orders of magnitude. The effects of the Pauli blocking in the nuclear matrix elements in the 2-neutrino decay are, however, reduced, as (N-Z) values are smaller and  $B(GT)^{\pm}$  strength values are likely more balanced. Experimentally, one would be faced with the detection of the kinetic energy of the two emitted positrons together with the detection of four 511 keV annihilation  $\gamma$ rays, which presents a rather serious experimental challenge. However, one may want to keep in mind that electron capture is an alternative decay mode, which could lead to excited states

in the daughter nucleus, thereby giving a potentially clearer signature of the decay through the accompanied de-excitation  $\gamma$ -ray, as will be discussed below.

### **2.3.** The $2\nu\beta^+\varepsilon$ and $0\nu\beta^+\varepsilon$ decays

Table 2 shows all nuclei, which can undergo a  $\beta^+\varepsilon$  decay. Here the energy penalty to be paid is  $2m_0c^2 = 1.022$  MeV, unless the decay proceeds through the 2-electron capture process  $(\varepsilon \varepsilon)$ , which does not require this extra energy. Again, most of the isotopes have low natural abundances with the exception of  ${}^{58}$ Ni,  ${}^{64}$ Zn and  ${}^{92}$ Mo. An experiment trying to measure the  $2\nu\beta^+\varepsilon$  and to identify the  $0\nu\beta^+\varepsilon$  mode have to cope with the difficulty of how to contain the total visible energy release coming from rather different sources. The electron capture leaves an excited (but neutral) atom behind, which de-excites via X-ray or Auger-electron emission. In the  $0\nu$  case the excess decay energy would have to be carried away as kinetic energy by the positron, whereas in the  $2\nu$  case this energy would be shared by all three light particles giving in both cases two 511 keV annihilation photons. Further, there usually is rather strong component from the internal Bremsstrahlung electron-capture process (IBEC) producing another extra low-energy photon, which adds to the complication.

The situation is slightly different for a double-

# Nuclei, which can undergo a $2\nu\beta^+\varepsilon$ decay. Note that the energy penalty to be paid equals $2m_0c^2 = 1.022$ MeV because of the creation of one electron-positron pair. Of course, also the $\varepsilon\varepsilon$ mode is possible, where there is no energy penalty. The interesting case here is the nucleus <sup>74</sup>Se, which has a $0\nu\varepsilon\varepsilon$ decay Q-value close to the energy of a 2<sup>nd</sup> excited state in the daughter nucleus to within 5 keV. Another potentially interesting candidate is <sup>112</sup>Sn, where the 0<sup>+</sup> level at 1.871 MeV lies $48.5 \pm 4.8$ keV below the Q-value [16]. A (1S1S) atomic hole excitation costs 54.6 keV, which makes the 1.871 MeV transition slightly out of reach given the uncertainties at face value.

transition	Q-value [MeV]	final states in daughter	isotope abund.
$^{50}\mathrm{Cr} \rightarrow {}^{50}\mathrm{Ti}$	$1.167\pm0.001$	g.s.	4.3%
$^{58}\mathrm{Ni} \rightarrow  ^{58}\mathrm{Fe}$	$1.926\pm0.001$	g.s., $0.810(2^+)$ , $1.674(2^+)$	68.08%
$^{64}\mathrm{Zn} \rightarrow  ^{64}\mathrm{Ni}$	$1.096\pm0.001$	g.s.	48.60%
$^{74}\mathrm{Se} \rightarrow {}^{74}\mathrm{Ge}$	$1.210\pm0.002$	g.s., $0.595(2^+)$ , $1.204(2^+)$	0.89%
$^{84}{\rm Sr} \rightarrow {}^{84}{\rm Kr}$	$1.787\pm0.004$	g.s., $0.881(2^+)$	0.56%
$^{92}\mathrm{Mo} \rightarrow ^{92}\mathrm{Zr}$	$1.649\pm0.005$	g.s., $0.934(2^+)$ , $1.382(0^+)$ , $1.495(4^+)$	14.84%
$^{102}\mathrm{Pd} \rightarrow {}^{102}\mathrm{Ru}$	$1.173\pm0.004$	g.s., $0.475(2^+)$ , $0.943(0^+)$ , $1.103(2^+)$ , $1.107(4^+)$	1.02%
$^{112}\mathrm{Sn} \rightarrow ^{112}\mathrm{Cd}$	$1.9195 \pm 0.005$	g.s., $0.617(2^+)$ , $1.224(0^+)$ , $1.312(2^+)$ , $1.416(4^+)$ $1.433(0^+)$ , $1.469(2^+)$ , $1.871(0^+)$	0.97%
$^{120}\mathrm{Te} \rightarrow {}^{120}\mathrm{Sn}$	$1.700\pm0.004$	g.s., $1.171(2^+)$	0.09%
$^{144}\mathrm{Sm} \rightarrow {}^{144}\mathrm{Nd}$	$1.781\pm0.004$	g.s., $0.696(3^{-})$ , $1.314(4^{+})$ , $1.510(3^{-})$ , $1.561(2^{+})$	3.10%
$^{156}$ Dy $\rightarrow$ $^{156}$ Gd (*)	$2.012\pm0.007$	many	0.06%
$^{162}\text{Er} \rightarrow ^{162}\text{Dy} (*)$	$1.844\pm0.004$	many	0.14%
$^{168}\mathrm{Yb} \rightarrow ^{168}\mathrm{Er} \ (*)$	$1.422\pm0.005$	many	0.13%
$^{174}\mathrm{Hf} \rightarrow ^{174}\mathrm{Yb} \ (*)$	$1.103\pm0.004$	many	0.16%
$^{184}\mathrm{Os} \rightarrow ^{184}\mathrm{W}$ (*)	$1.451\pm0.002$	many	0.02%
$^{190}\mathrm{Pt} \rightarrow ^{190}\mathrm{Os}~(*)$	$1.383\pm0.006$	many	0.01%

(\*) At the level of  $> 10^{20}$  years,  $\alpha$ -decay will be the dominant decay mode in these cases.

electron capture process in a case, where the daughter nucleus is left in an excited state. Here the excited state de-excitation provides a unique tag. In the two-neutrino  $2\nu\varepsilon\varepsilon$  mode, the excess energy above the nuclear excitation will be carried away by the neutrinos, thereby leaving no further signature for the decay (except for the atomic X-rays). In the  $0\nu\varepsilon\varepsilon$  mode, however, the excess energy will have to be emitted by an extra

radiative process, which, apart from the atomic shell excitations, would produce a nearly monoenergetic photon. Therefore Table 2 also shows, which excited states can be reached in the daughter nucleus, if the decay were to proceed through the  $\varepsilon\varepsilon$  mode only. However, the extra radiative coupling reduces the rate by at least 4 - 5 orders of magnitude.

Before turning to the interesting case,  $^{74}$ Se, it

Table 2

may be instructive to understand the signatures for two of the three most abundant isotopes, <sup>58</sup>Ni and <sup>64</sup>Zn in the case of a  $0\nu\varepsilon\varepsilon$  decay. The situation is depicted in Fig. 1.

In the  $0\nu\varepsilon\varepsilon$  decay of <sup>58</sup>Ni, two excited final states at 1.674 MeV and at 0.810 MeV can be reached, which in the most fortuitous situation leaves as a signature the 864 keV (branching: 57%) and 810 keV  $\gamma$ -ray cascade as the tag for <sup>58</sup>Fe together with a quasi-monoenergetic radiation of a 252 keV photon. In the less fortuitous case one would still have the 810 keV  $\gamma$ -ray deexcitation identifying <sup>58</sup>Fe together with the 1116 keV radiative photon. A similar situation exists for <sup>92</sup>Mo. Less favorable is <sup>64</sup>Zn, where a  $0\nu\varepsilon\varepsilon$ process leaves a single quasi-monoenergetic photon of 1.097 MeV. In Ref. [11] the half-life for the  $2\nu\varepsilon\varepsilon$  decay with no extra photon was estimated on the basis of experimentally determined nuclear matrix elements, which gave a value of order  $1.2 \cdot 10^{25}$ y. The  $0\nu\varepsilon\varepsilon$  variant could still be several orders of magnitude longer as a result of the extra radiative coupling bringing it into the range of  $10^{30}$ y, which is also a value estimated in Ref. [18]. Since the double-electron capture process has an  $(\alpha Z)^6$  dependence as a result of the atomic (1S1S)-electron density at the nucleus, <sup>92</sup>Mo is favored by an order of magnitude compared to the other two cases, which could offset its lower abundance. Of course, in all cases the radiative propagator has to be taken into account, which scales in first order as  $(\alpha/Q)^2$ , where Q is the energy of the photon. Further, angular momentum considerations have not been discussed at all, and we note that for a  $0\nu\varepsilon\varepsilon$   $0^+ \longrightarrow 0^+$ transition a radiative (1S1S)-capture does not balance angular momentum, unless higher order atomic shell effects are considered as discussed in Ref. [18].

### **2.4.** The $2\nu\varepsilon\varepsilon$ and $0\nu\varepsilon\varepsilon$ decays

In Table 3 are listed all nuclei, which for energy reasons can only undergo a double-electron capture ( $\varepsilon\varepsilon$ ) process. It is once again interesting to note that isotopic abundances are low with two marked exceptions, <sup>40</sup>Ca and <sup>138</sup>Ce. In cases where the Q-values do not allow an excitation of the final nucleus, the  $2\nu\varepsilon\varepsilon$  mode would

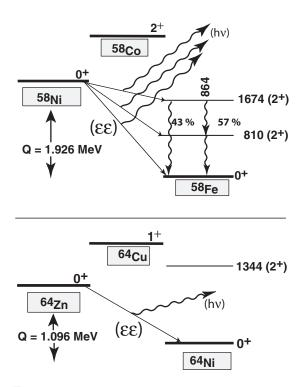


Figure 1. Sketch of the various radiative  $0\nu\varepsilon\varepsilon$  decay modes in <sup>58</sup>Ni and <sup>64</sup>Zn.

leave no further trace, except the de-excitation of the atomic shell through X-ray or Auger electron emissions. In the  $0\nu\varepsilon\varepsilon$  mode the excess energy would have to be radiated away through an extra radiative process as already discussed above. Since in the  $2\nu$  case, radiative processes may compete at the same levels, one would be left with a continuum  $\gamma$ -ray background below a possible mono-energetic photon line at the maximum decay energy. The spectrum would be reminiscent of the  $\beta^{-}\beta^{-}$  decay spectrum, but in a rather different energy regime. There is a limited number of nuclei  $(^{126}$ Xe,  $^{132}$ Ba,  $^{158}$ Dy,  $^{180}$ W and  $^{196}$ Hg) where excited states can be reached, thereby providing the necessary tag for the decay; there is only one nucleus (<sup>196</sup>Hg), where a cascade would provide two reasonably high energy  $\gamma$ -ray lines for final state identification. However, above mass  $A \sim 150$ ,  $\alpha$ -decay Q-values are of order 1-3 MeV making  $\alpha$ -decay by far the more dominant decay mode creating an almost irreducible background.

Despite the fact that one can imagine un-

# Table 3

Nuclei, which can only undergo a  $2\nu\varepsilon\varepsilon$  or a  $0\nu\varepsilon\varepsilon$  decay. The decay  $^{164}\text{Er} \rightarrow ^{164}\text{Dy}$  is in itself interesting as the Q-value coincides with atomic levels in the final daughter nucleus, thereby leaving mostly Augerelectron emission as a de-excitation process in  $\varepsilon\varepsilon$  decay [16]). However,  $^{164}\text{Er}$  has an  $\alpha$ -decay Q-value of 1.304 MeV, which makes  $\alpha$ -decay the dominant decay mode and a potential source of background.

transition	Q-value [MeV]	final states in daughter	isotopic abundance
$^{36}\mathrm{Ar} \rightarrow {}^{36}\mathrm{S}$	$0.4325 \pm 0.0002$	g.s.	0.34%
${}^{40}\mathrm{Ca} \to {}^{40}\mathrm{Ar}$	$0.1936 \pm 0.0002$	g.s.	96.94%
$^{54}\mathrm{Fe} \rightarrow {}^{54}\mathrm{Cr}$	$0.680\pm0.001$	g.s.	5.80%
$^{108}\mathrm{Cd} \rightarrow ^{108}\mathrm{Pd}$	$0.272\pm0.005$	g.s.	0.89%
$^{126}\mathrm{Xe} \rightarrow ^{126}\mathrm{Te}$	$0.896 \pm 0.006$	g.s., $0.666(2^+)$	0.09%
$^{132}\mathrm{Ba} \to ^{132}\mathrm{Xe}$	$0.846\pm0.001$	g.s., $0.668(2^+)$	0.10%
$^{138}\mathrm{Ce} \rightarrow ^{138}\mathrm{Ba}$	$0.693\pm0.010$	g.s.	71.70%
$^{152}\text{Gd} \rightarrow ^{152}\text{Sm} (*)$	$0.055 \pm 0.004$	g.s.	0.20%
$^{158}\mathrm{Dy} \rightarrow ^{158}\mathrm{Gd}$ (*)	$0.285\pm0.004$	g.s., $0.079(2^+)$ , $0.261(4^+)$	0.10%
$^{164}\mathrm{Er} \rightarrow ^{164}\mathrm{Dy}$ (*)	$0.023\pm0.004$	g.s.	1.61%
$^{180}\mathrm{W} \rightarrow ^{180}\mathrm{Hf}\;(*)$	$0.144 \pm 0.005$	g.s., $0.093(2^+)$	0.13%
$^{196}\mathrm{Hg} \rightarrow ^{196}\mathrm{Pt}$ (*)	$0.821 \pm 0.003$	g.s., $0.355(2^+)$ , $0.689(2^+)$	0.15%

(\*) At the level of  $> 10^{20}$  years,  $\alpha$ -decay is or will be the dominant decay mode.

conquerable experimental difficulties, if one ever wanted to get involved in such an experimental endeavor, it is nevertheless instructive to enter into a discussion about some of the properties of the  $\varepsilon\varepsilon$  decay.

To estimate the rate of the  $0\nu\varepsilon\varepsilon$  processes, Eq. 1 has to be modified:

$$\Gamma_{(0\nu\varepsilon\varepsilon)} = \left[\frac{G_f}{\sqrt{2}}\cos(\Theta)\right]^4 \left(M_{DGT} + \left(\frac{g_V}{g_A}\right)^2 M_{DF}\right)^2 \\ \times |\Psi(1,0)\Psi(2,0)|^2 \Gamma^{\gamma}(Q) \ m_{\nu}^2.$$
(3)

Here,  $|\Psi(1,0)\Psi(2,0)|^2$  describes the atomic electron density of the first and second electron at the nucleus. In first order this function scales with  $(\alpha Z)^6$ , thus, favoring heavy nuclei;  $\Gamma^{\gamma}(Q)$ describes radiative photon production, and  $m_{\nu}^2$  is the square of the Majorana neutrino mass. The

nuclear physics enters into  $M_{DGT}$  and  $M_{DF}$  being generalized double Gamow-Teller and Fermioperators, which already include the higher order multipoles. Note that the usual phase space factor does not appear anymore, thus, high rates are expected for the low Q-values, for which the photon propagator diverges as  $(\alpha/Q)^2$ . This is in contrast to the other non-radiative decay modes discussed above. Wycech and Sujkowski [18,19] estimated rates for the  $0\nu\varepsilon\varepsilon$  decays for several of the nuclei in Table 3 and find half-lives, which are of order  $10^{30}$  years. Their calculations do, however, not contain all effects of the atomic shell. Nevertheless, there is an interesting effect already noted by these authors. If the Q-value of the  $0\nu\varepsilon\varepsilon$ decay matches the binding energy of the atomic shell, a resonant enhancement of the decay rate by several orders of magnitude could be expected, bringing the half-life down to  $10^{25}$ y or even below (for a 1 eV mass of the neutrino). The case, which was discussed, is the  $0^+ \longrightarrow 0^+$  transition  $^{152}\text{Gd}(0\nu\varepsilon\varepsilon) \longrightarrow ^{152}\text{Sm}$ , which features the second lowest Q-value of only 56 keV. This value is close to a (1S2S) atomic two-hole excitation. It was, however, also argued that, if the degeneracy is not complete, then the release of the excess energy requires a magnetic radiative process to balance the angular momentum [18]. Atomic deexcitation would then proceed through X-ray or Auger-electron emission in the usual way. However, apart from the difficulty to capture any of the radiation, one would in this case also have to cope with the presence of an  $\alpha$ -decay, which would be by many orders of magnitude more intense  $(Q_{\alpha} = 2.22 \text{ MeV}, t_{1/2} = 1.08 \cdot 10^{14} \text{y})$ . However, the authors also briefly point to a possibility of a transition to an excited state in the final daughter nucleus. Certainly, one would assume that a Q-value in a  $\varepsilon\varepsilon$  process, which exactly matches an excited state in the final nucleus added to the atomic shell excitation would be a coincidence too much to ask for.

Some remarks on the angular momentum balancing may be in order at this stage. The term  $0\nu\varepsilon\varepsilon$  hides the fact that in all relevant cases the excess decay energy must be radiated away by an extra photon (i. e. through a  $0\nu\gamma\varepsilon\varepsilon$  process as indicated in Fig. 1). Since an electron-capture process predominantly involves an S electron with only a few percent contribution from  $P_{1/2}$  electrons due to relativistic effects, the  $0\nu\gamma\varepsilon\varepsilon$  process, which creates a double K-shell vacancy, cannot balance angular momentum in a  $0^+ \longrightarrow 0^+$ transition, unlike its  $2\nu\varepsilon\varepsilon$  counterpart. However, from the single electron-capture process it is known that it possesses a dominant inner Bremsstrahlung (IBEC) component as a result of the sudden change of charge in the atom. This process renders it a three-body decay with a continuous photon spectrum theoretically extending to an end-point defined by the Q-value [21]. The radiative capture process proceeds with a probability of about  $10^{-2} - 10^{-4}$  per captured event depending on the total available energy [22]. From the view of perturbation theory, IBEC is a second order process, in which both electromagnetic and weak transitions contribute [22]. Initial and

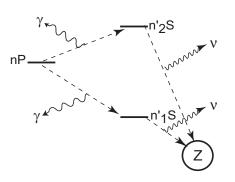


Figure 2. Schematic view of the dominant process in IBEC. A nP-electron emits an E1-photon and populates an intermediate n'S-state, from which it is subsequently captured by the nucleus. Figure adapted from Ref. [21].

final states are connected by a set of intermediate (bound) states reminiscent of the two-neutrino nuclear double-beta decay case. The IBEC process is particularly interesting for Q-values, which are close to the typical X-ray energies involved. like in the cases of near degeneracy discussed here. In these cases transitions get greatly enhanced over those that require significantly higher photon energies. The situation is depicted in Fig. 2. An nP electron emits E1 radiation and transforms into an intermediate n'S electron. From this state, which has a non-vanishing electron density at the origin, the electron weakly interacts with the nucleus and gets captured, thereby leaving a vacancy in the nP state and also making a  $0\nu\gamma\varepsilon\varepsilon$   $0^+ \longrightarrow 0^+$  an allowed transition. Pronounced resonances occur in the X-ray spectrum at various positions reflecting the difference of the binding energy of the two states involved. This process has been verified in a rather impressive experiment performed by Springer et al. [23] on <sup>163</sup>Ho, which features the lowest capture Qvalue of  $Q \simeq 2.5 \text{keV}$ . The IBEC process can, of course, directly be adapted to the case of doubleelectron capture. A rich number of possible resonant states can be reached in the regime of lowest Q-value, thereby also allowing different angular momentum couplings.

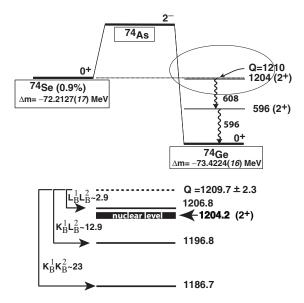


Figure 3. Energetics of the <sup>74</sup>Se  $0\nu\varepsilon\varepsilon$  decay indicating the near degeneracy of the <sup>74</sup>Se ground state and the second excited state in <sup>74</sup>Ge. The circle marks the part, which is magnified in the lower part of the figure.

# 3. The <sup>74</sup>Se( $0\nu\varepsilon\varepsilon$ )<sup>74</sup>Ge case

As already indicated, the  $0\nu\varepsilon\varepsilon$  process of <sup>74</sup>Se exhibits a situation of near degeneracy between the parent and an excited state of the daughter. The Q-value of  $1.2097 \pm 0.0023$  MeV for the  $0\nu\varepsilon\varepsilon$ process matches to within 5 keV the second excited state of the daughter at 1.204 MeV, which subsequently de-excites through a 609 keV and 595 keV cascade. Therefore, the mere feeding of this state would already indicate the Majorana nature of the neutrino, as there is no phase space left for a two-neutrino decay mode. The situation gets even more fortuitous as the  $2\nu\beta^+\varepsilon$  variant is also lacking phase space, because of the energy penalty of  $2m_0c^2 = 1.022$  MeV, which is to be subtracted from the above Q-value. Thus, there will be no 511 keV annihilation line at any significant level for this decay.

The decay deserves a closer look. In Fig. 3 the energetics of the decay is sketched in detail. First, it is noted that the Q-value is only known

to within an error of 2.3 keV (here: 1.6/1.7 keV error on each mass), a fact, which is to be kept in mind in the following discussion.

The double-electron capture process leaves the final daughter atom in an excited state with two inner-shell holes, but otherwise neutral. This inner-shell excitation has to be subtracted from the Q-value. Already for energy reasons, a capture of two electrons from the K-shell is not allowed. A double K-shell binding energy of  $K_B^1 K_B^2 \sim 23$  keV would have to be paid, which places the effective Q-value of the reaction below the 1204 keV excitation in  $^{74}$ Ge near 1186 keV. To estimate the binding energy one can assume an intermediate charge of Z = 33 (<sup>74</sup>As) for the first capture process and Z = 32 (<sup>74</sup>Ge) for the second. Similarly, a K- and an L-shell hole places the effective Q-value at 1196.8 keV, which is about 7 keV below the nuclear level. Creating a double L-shell vacancy, however, will cost an energy of about 2.9 keV, and the effective Q-value now lies 2 keV above the 1204 keV level. This 2 keV value further coincides with the present precision, with which the mass difference is known, and one may already speculate about a possible complete energy degeneracy with an atomic final state (including one created through an IBEC process). Such a degeneracy would present a singular opportunity, as the  $0\nu\varepsilon\varepsilon$  rate could now be enormously enhanced. Clearly, an effort should be undertaken to re-measure the masses of  $^{74}$ Se and <sup>74</sup>Ge to within a precision of  $\sim 10 \text{eV}$ . This ought to be an easy task using today's ion trap facilities, like e.g. the one described in Ref. [24]. Given the estimates of Wycech et al. [18,19], the half-life could well get into a measurable regime, even in a case of a non-complete degeneracy. A thorough and detailed theoretical treatment of the atomic shell is therefore urgently warranted. On the experimental side, the detection would require the measurement of the  $\gamma$ -ray de-excitation, preferentially in coincidence mode to discriminate against background. The rather low <sup>74</sup>Se isotopic abundance of 0.9% requires an enrichment of rather large quantities. However, the techniques of measuring extremely low radioactivity levels is well advanced and manageable [4].

#### 4. Conclusion

The physics of  $\beta\beta$  decay has been reviewed, however, focussing on the alternative decays  $\beta^+\beta^+$ ,  $\beta^+\varepsilon$ , and the  $\varepsilon\varepsilon$ . Although the  $\varepsilon\varepsilon$  process is generally being viewed as unattractive for an experiment, the  $0\nu\varepsilon\varepsilon$  decay of <sup>74</sup>Se offers a remarkable experimental chance to identify the Majorana nature of the neutrino. This is due to an accidental, almost complete degeneracy of the parent ground state with the second excited state in the daughter nucleus <sup>74</sup>Ge. This degeneracy can enhance the  $0\nu\varepsilon\varepsilon$  process by many orders of magnitude. Further, the de-excitation of the <sup>74</sup>Ge daughter proceeds through an easy to detect  $2\gamma$ ray cascade, which by its mere detection identifies the neutrino as a Majorana particle. A key ingredient into the rate determination is the exact knowledge of the masses of the two nuclei,  $^{74}$ Se and <sup>74</sup>Ge. A precision of order 10 eV appears possible using today's ion trap facilities. Such an experiment should be attempted. The exact rate estimate relies on a rather involved and detailed theoretical treatment of the decay process, where most of the work appears in the treatment of the atomic shell effects. A theoretical understanding of these processes may be the first important task, if one ever wanted to consider a large scale experiment.

# REFERENCES

- C.K. Jung, C. McGrew, T. Kajita, T. Mann, Ann. Rev. Nucl. Part. Sci. 51, 451 (2001).
- H. Ejiri et al., Phys. Rev. Lett. 85, 2917 (2000)
- R. Arnold et al., Nucl. Inst. Meth. A536, 79 (2005)
- H. Simgen et al. Nucl. Phys. **143B**, 567 (2005)

I. Abt et al. hep-ex/0404039, GERDA proposal submitted to Gran Sasso Scientific Committee

- H.-V. Klapdor-Kleingrothaus et al., Mod. Phys. Lett. A16, 2409 (2001)
  H.-V. Klapdor-Kleingrothaus et al., Phys. Lett. B586, 198 (2004)
- 6. M. Pedretti et al., International Journal of

Modern Physics A, 23 (2008) 3395

C. Arnaboldi et al., Phys. Lett. **B584**, 260 (2004)

- H. Primakoff, S.P. Rosen, Rep. Prog. Phys. 22, 121 (1959)
- S. Rakers et al., Phys. Rev. C70, 054302 (2004).
- S. Rakers et al., Phys. Rev. C71, 054313 (2005).
- E.-W. Grewe et al., Phys. Rev. C76, 054307 (2007)
- E.-W. Grewe, et al., Phys. Rev. C77, 064303 (2008).
- E.-W. Grewe et a., Phys. Rev. C78, 044301 (2008).
- H. Dohmann et al., Phys. Rev. C78, 041602 (2008).
- H. Ejiri, Prog. Part. Nucl. Phys. 40, 307 (1998), and references therein.
- 15. J. Suhonen, Nucl. Phys. **B752**, 53c (2005)
- All isotope mass information has been obtained from: G.Audi et al., Nucl. Phys. A729, 337 (2003).
- The atomic data have been taken from R.B. Firestone et al., Table of Isotopes (CD-ROM) 8th Edition, Vers. 1.0, 1996, who make reference to F.B. Larkins, At. Data and Nucl. Data Tables 20, 313 (1977) and K.D. Sevier, Low Energy Electron Spectrometry, Wiley-InterScience, New York 1972
- Z. Sujkowski and S. Wycech, Phys. Rev. C70 052501(R)(2004)
- S. Wycech and Z. Sujkowski, Acta Phys.Polon. B35, 1223 (2004)
  Z. Sujkowski and S. Wycech, Nucl. Instr. and Meth. in Phys. Res. Sec. B, 235, 81 (2005)
- J.Bernabeu et al., Nucl. Phys. **B223**, 15 (1983)
- 21. A. De Rujula, Nucl. Phys. B **188**, 414 (1981).
- W. Bambynek et al., Rev. Mod. Phys. 49, 77 (1977).
- P.T. Springer, C.L. Bennett and P.A. Baisden, Phys. Rev. A35, 679 (1987).
- 24. K. Blaum, Phys. Rep. 425, 1 (2006).