

EVIDENCE FOR B_s PRODUCTION AT THE $\Upsilon(5S)$ FROM CLEO AND PROPERTIES OF THE $\Upsilon(4S)$ FROM BABAR

J. C. WANG

Department of Physics, Syracuse University, Syracuse, NY 13244, USA

E-mail: jwang@physics.syr.edu

BaBar experiment scan around the $\Upsilon(4S)$ resonance and measure its mass and full width. They also measure $\mathcal{B}(\Upsilon(4S) \rightarrow B^0 \bar{B}^0) = 0.486 \pm 0.010 \pm 0.009$ from $81.7 \text{ fb}^{-1} \Upsilon(4S)$ data. CLEO collaboration took about $0.42 \text{ fb}^{-1} \Upsilon(5S)$ data. They search for B_s in both inclusive and exclusive modes and find evidence for B_s production at the $\Upsilon(5S)$ and $\mathcal{B}(\Upsilon(5S) \rightarrow B_s^{(*)} \bar{B}_s^{(*)}) = (21 \pm 3 \pm 9)\%$.

1 Introduction

The $\Upsilon(4S)$ is the lowest $b\bar{b}$ resonance above $B\bar{B}$ threshold. Its mass and total width had been measured in scans of the total e^+e^- cross-section at center of mass energy around 10.58 GeV. ^{1,2,3,4} The $\Upsilon(4S)$ decays into B^+B^- and $B^0\bar{B}^0$ modes allowing these particles to be carefully studied. Many B branching fractions had been measured from $\Upsilon(4S)$ data. Most of them, however, based on the assumption of equal production rates of the charged and neutral $B\bar{B}$ pairs. Previous measurements are consistent with this assumption. ^{5,6,7,8} More precise measurement may result in renormalization of B decay branching fractions.

The $\Upsilon(5S)$ was discovered by measuring the total hadronic cross-section above $\Upsilon(4S)$ as a function of energy at CESR. ^{1,2} It is massive enough to produce $B_s^{(*)}\bar{B}_s^{(*)}$ pairs. With limited data samples, experiments failed to clearly show the level of B_s production at the $\Upsilon(5S)$.

In this paper I summarize recent studies from BaBar and CLEO on these issues. The results on $\mathcal{B}(\Upsilon(4S) \rightarrow B^0 \bar{B}^0)$ from BaBar and B_s from CLEO are preliminary.

2 Evidence of B_s in $\Upsilon(5S)$ at CLEO

The $\Upsilon(5S)$ was discovered at CESR. ^{1,2} Its mass was measured to be $(10.865 \pm 0.008) \text{ GeV}$. It can decay into $B^{(*)}\bar{B}^{(*)}(\pi)$ modes,

more channels than the $\Upsilon(4S)$ due to its heavier mass. It is massive enough even to produce $B_s^{(*)}\bar{B}_s^{(*)}$ pairs. Potential models predict about 1/3 of $\Upsilon(5S)$ produces $B_s^{(*)}\bar{B}_s^{(*)}$ pair. ⁹ The $B_s^*\bar{B}_s^*$ mode is the largest. The experiments, however, failed to reveal if B_s mesons were produced in about 0.1 fb^{-1} data.

The CLEO III detector has recently recorded 0.42 fb^{-1} of e^+e^- annihilation data at the $\Upsilon(5S)$ resonance. Using this data sample they search for evidence of B_s in both inclusive and exclusive modes. ¹⁰

Most of D_s production in B_s decay is analogous to D 's in B decay. CLEO estimates $\mathcal{B}(\bar{B}_s \rightarrow D_s X) = (92 \pm 11)\%$, whereas the measurement of $\mathcal{B}(\bar{B} \rightarrow D_s X) = (10.5 \pm 2.6)\%$, which is the average of B^+ and B^0 . The distinct D_s production rates can be used to unfold the production rate of B_s in $\Upsilon(5S)$ decays.

CLEO reconstructs D_s in the $D_s \rightarrow \phi\pi^+, \phi \rightarrow K^+K^-$ mode from $\Upsilon(5S)$, $\Upsilon(4S)$ and continuum data. The reconstruction efficiency is about 30%. The D_s yields as a function of x equal to the D_s momentum divided by the beam energy for $\Upsilon(4S)$ and $\Upsilon(5S)$ data are shown in Fig. 1. The contribution from $e^+e^- \rightarrow q\bar{q}$ events is subtracted, the reconstruction efficiency is applied, but there is no correction for D_s branching ratios. The production of D_s from $\Upsilon(5S)$ is significantly larger than that from $\Upsilon(4S)$.

Using $\mathcal{B}(D_s \rightarrow \phi\pi^+) = (3.6 \pm 0.9)\%$,

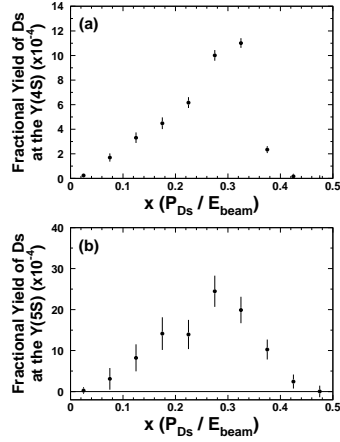


Figure 1. The D_s fractional yields vs x from (a) the $\Upsilon(4S)$ and (b) the $\Upsilon(5S)$ decays by CLEO, where the continuum contribution is subtracted.

CLEO finds

$$\begin{aligned}\mathcal{B}(\Upsilon(4S) \rightarrow D_s X) &= (22.3 \pm 0.7 \pm 5.7)\%, \\ \mathcal{B}(\Upsilon(5S) \rightarrow D_s X) &= (55.0 \pm 5.2 \pm 17.8)\%,\end{aligned}$$

where the systematic error is dominated by D_s decay branching ratio. From these numbers CLEO finds

$$\mathcal{B}(\Upsilon(5S) \rightarrow B_s^{(*)} \bar{B}_s^{(*)}) = (21 \pm 3 \pm 9)\%.$$

This is the first evidence of B_s production at $\Upsilon(5S)$. The rate agrees with theoretical expectations, which have a large range.

CLEO also looks for B_s in two groups of exclusive modes: $\bar{B}_s \rightarrow J/\psi \phi/\eta'/\eta$ and $\bar{B}_s \rightarrow D_s^{(*)} \pi^-/\rho^-$. The M_{bc} vs ΔE plots are shown in Fig. 2, where the beam energy constraint mass and energy difference are defined as

$$\begin{aligned}M_{bc} &= \sqrt{E_{beam}^2 - P_{candidate}^2}, \\ \Delta E &= E_{beam} - E_{candidate}.\end{aligned}\quad (1)$$

In the signal boxes 2 and 8 candidates for the two groups respectively are found.

The B_s from $\Upsilon(5S)$ decays can be produced via three different channels: $\Upsilon(5S) \rightarrow B_s \bar{B}_s, B_s \bar{B}_s^*, B_s^* \bar{B}_s^*$, and one expects that $\mathcal{B}(B_s^* \rightarrow B_s \gamma) \sim 100\%$. The energy of B_s candidates produced through these three

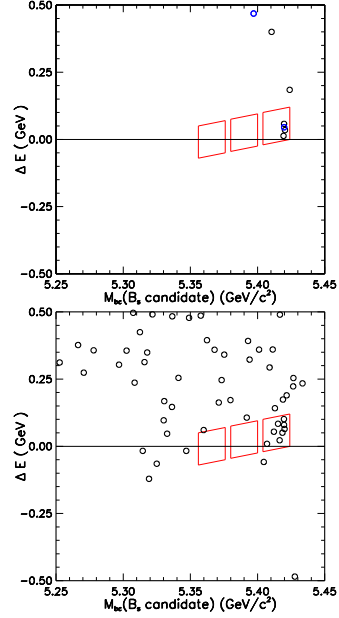


Figure 2. The M_{bc} vs ΔE distributions for (top) $\bar{B}_s \rightarrow J/\psi \phi/\eta'/\eta$ and (bottom) $\bar{B}_s \rightarrow D_s^{(*)} \pi^-/\rho^-$ modes. The three signal boxes from left to right correspond to $\Upsilon(5S) \rightarrow B_s \bar{B}_s, B_s \bar{B}_s^*, B_s^* \bar{B}_s^*$ channels.

modes are not the same due to available kinetic energy and Lorentz boost, resulting in 3 distinct signal regions as indicated in the plot. The rightmost box where the candidates are found corresponds to the $B_s^* \bar{B}_s^*$ mode. The large signal of $B_s^* \bar{B}_s^*$ with respect to the other modes is consistent with theoretical expectation.

3 Measurement of $\Upsilon(4S)$ parameters

The $\Upsilon(4S)$ is the lowest $b\bar{b}$ state above open bottom threshold. The full width of $\Upsilon(4S)$, Γ_{tot} is thus much larger than that of lower Υ states, which allows direct measurement of its value at e^+e^- collider. The mass, total width and e^+e^- partial width Γ_{ee} had been previously measured by CLEO, CUSB and ARGUS.^{1,2,3,4} The values have relatively large uncertainty. Different measurements show substantial variation. Improved mea-

measurements are necessary.

The BaBar detector is designed to operate at the SLAC PEP-II asymmetric-energy B factory. The experiment scanned the e^+e^- system at center of mass energy \sqrt{s} around the mass of $\Upsilon(4S)$, 10.58 GeV.¹¹

The $\Upsilon(4S)$ resonance parameters can be determined from the fit of visible hadronic cross-section distribution to a so called line-shape function. To the first order, BaBar uses relativistic Breit-Wigner function for the production cross section of $e^+e^- \rightarrow \Upsilon(4S) \rightarrow B\bar{B}$

$$\sigma_0(s) = 12\pi \frac{\Gamma_{ee}^0 \Gamma_{tot}(s)}{(s - M^2)^2 + M^2 \Gamma_{tot}^2(s)}. \quad (2)$$

The electric partial width Γ_{ee}^0 is taken as constant, and the total width $\Gamma_{tot}(s)$ is energy dependent. The function is further modified by radiative corrections calculable numerically, and the beam energy spread. BaBar did one scan around $\Upsilon(3S)$ to determine the energy spread as well as energy calibration. The visible hadronic cross-section also includes contributions from $e^+e^- \rightarrow q\bar{q}$ continuum events and other processes which are not totally eliminated but suppressed. This is modeled in the fit. The integrated luminosity is measured using $e^+e^- \rightarrow \mu^+\mu^-$ process.

BaBar fit three cross section distributions simultaneously. The parameters of $\Upsilon(4S)$ are measured to be:

$$\begin{aligned} \Gamma_{tot} &= (20.7 \pm 1.6 \pm 2.5) \text{ MeV}, \\ \Gamma_{ee} &= (0.321 \pm 0.017 \pm 0.029) \text{ keV}, \\ M &= (10579.3 \pm 0.4 \pm 1.2) \text{ MeV}/c^2, \end{aligned}$$

where the uncertainty of energy spread, peak cross section, long term drift of energy scale, model uncertainty and other sources are accounted for in the systematic errors.

4 Measurement of

$$\mathcal{B}(\Upsilon(4S) \rightarrow B^0 \bar{B}^0)$$

The $\Upsilon(4S)$ decays into B^+B^- and $B^0\bar{B}^0$ modes. It is the most suitable environment

to study B physics. Many B branching fractions had been measured from $\Upsilon(4S)$ data. Most of the measurements, however, based on the assumption of equal production rates of the charged and neutral $B\bar{B}$ pairs. Theoretic models predict that the ratio of the charged pair production over neutral one ranges from 1.03 to 1.25.¹² Previous measurements are consistent to 1 within error.^{5,6,7,8} A non-unit value of the ratio results in renormalization of the B decay branching fractions and contributes to our understanding of isospin violation in B decays.

With a data sample of about 80 fb⁻¹ collected at $\Upsilon(4S)$ BaBar measured $\mathcal{B}(\Upsilon(4S) \rightarrow B^0 \bar{B}^0)$.¹³ The neutral mode is tagged with $\bar{B}^0 \rightarrow D^{*+}l^-\nu$ decay. The sample of events in which at least one $\bar{B}^0 \rightarrow D^{*+}l^-\nu$ candidate is found is labeled as “single-tag sample”, N_s . The subset of “single-tag sample” where two candidates are found on both B^0 and \bar{B}^0 sides is labeled as the “double-tag sample”, N_d . We have

$$\begin{aligned} N_s &= 2N_{B\bar{B}}f_{00}\epsilon_s\mathcal{B}(\bar{B}^0 \rightarrow D^{*+}l^-\nu), \\ N_d &= N_{B\bar{B}}f_{00}\epsilon_d[\mathcal{B}(\bar{B}^0 \rightarrow D^{*+}l^-\nu)]^2, \end{aligned} \quad (3)$$

where total number of $B\bar{B}$ events $N_{B\bar{B}} = (88726 \pm 23) \times 10^3$, $f_{00} = \mathcal{B}(\Upsilon(4S) \rightarrow B^0 \bar{B}^0)$, and ϵ_s and ϵ_d are the corresponding reconstruction efficiencies. The double-tag reconstruction efficiency $\epsilon_d = \epsilon_s^2$ because the efficiencies are not correlated. The ratio f_{00} is thus given by

$$f_{00} = \frac{N_s^2}{4N_dN_{B\bar{B}}}. \quad (4)$$

The measurement uses partial reconstruction of $\bar{B}^0 \rightarrow D^{*+}l^-\nu$, where only the lepton and the slow π^+ from $D^{*+} \rightarrow D^0\pi^+$ decay are observed. This technique was first proposed by ARGUS¹⁴ and has been used in the CLEO measurement.⁷ As there is very little kinematic energy released in D^{*+} decay, momenta of D^0 and π^+ are correlated in $\Upsilon(4S)$ rest frame. Thus D^{*+} momentum can be parameterized with the π^+ momentum. The neutrino invariant mass squared is

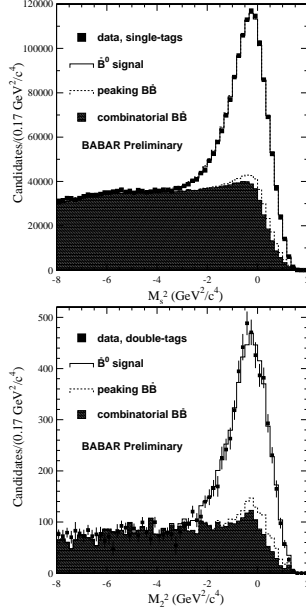


Figure 3. The M^2 distributions of single-tag (top) and double-tag (bottom) samples by BaBar. Lines, and hatched area are fit to PDFs of various sources.

calculated as:

$$M^2 \equiv (E_{beam} - E_{D^*} - E_l)^2 - (\vec{P}_{D^*} + \vec{P}_l)^2. \quad (5)$$

The M^2 distributions for single and double tag samples are shown in Fig. 3, where contribution from $e^+e^- \rightarrow q\bar{q}$ is subtracted.

To determine N_s and N_d , binned χ^2 fits are performed to the two histograms. The probability density functions (PDF) of signal and backgrounds are determined from MC simulation. The number of signals are $N_s = 786300 \pm 2000$ and $N_d = 3560 \pm 80$. The neutral branching rate, $f_{00} = 0.486 \pm 0.010 \pm 0.09$, is still consistent with equal production rates of the charged and neutral pairs.

Acknowledgments

Many BaBar and CLEO colleagues helped in preparing this paper. The author would like to thank them, especially Professors S. Stone, and I. Shipsey, Doctors R. Godang, V. Pavlunin and R. Sia for useful discussions and comments.

References

1. D. Besson *et al.* [CLEO Collaboration], Phys. Rev. Lett. **54**, 381 (1985).
2. D. M. J. Lovelock *et al.*, Phys. Rev. Lett. **54**, 377 (1985).
3. C. Bebek *et al.* [CLEO Collaboration], Phys. Rev. D **36**, 1289 (1987).
4. H. Albrecht *et al.* [ARGUS Collaboration], Z. Phys. C **65**, 619 (1995).
5. J. P. Alexander *et al.* [CLEO Collaboration], Phys. Rev. Lett. **86**, 2737 (2001).
6. B. Aubert *et al.* [BABAR Collaboration], Phys. Rev. D **65**, 032001 (2002).
7. S. B. Athar *et al.* [CLEO Collaboration], Phys. Rev. D **66**, 052003 (2002).
8. B. Aubert *et al.* [BABAR Collaboration], Phys. Rev. D **69**, 071101 (2004).
9. S. Ono, A. I. Sanda and N. A. Törnqvist, Phys. Rev. Lett. **55**, 2938 (1985); N. A. Törnqvist, Phys. Rev. Lett. **53**, 878 (1984); S. Ono and N. A. Törnqvist, Phys. Rev. D **34**, 186 (1986).
10. D. Asner *et al.* [CLEO Collaboration], [arXiv:hep-ex/0408070].
11. B. Aubert *et al.* [BABAR Collaboration], [arXiv:hep-ex/0405025].
12. R. Kaiser, A. V. Manohar, and T. Mehen, Phys. Rev. Lett. **90**, 142001 (2003); M. B. Voloshin, Mod. Phys. Lett. A **18**, 1783 (2003); N. Byers and E. Eichten, Phys. Rev. D **42**, 3885 (1990); G. P. Lepage, Phys. Rev. D **42**, 3251 (1990); D. Atwood and W. J. Marciano, Phys. Rev. D **41**, 1736 (1990); E. Eichten, K. Gottfried, T. Kinoshita, and K. D. Lane, Phys. Rev. D **21**, 203 (1980).
13. B. Aubert *et al.* [BABAR Collaboration], [arXiv:hep-ex/0408022].
14. H. Albrecht *et al.* [ARGUS Collaboration], Phys. Lett. B **324**, 249 (1994).