

Pluggable AOP — Designing Aspect Mechanisms for Third-party Composition*

Sergei Kojarski David H. Lorenz
Northeastern University
Boston, Massachusetts 02115 USA
{kojarski,lorenz}@ccs.neu.edu

ABSTRACT

Studies of Aspect-Oriented Programming (AOP) usually focus on a language in which a specific aspect extension is integrated with a base language. Languages specified in this manner have a fixed, non-extensible AOP functionality. In this paper we consider the more general case of integrating a base language with a set of domain specific third-party aspect extensions for that language. We present a general mixin-based method for implementing aspect extensions in such a way that multiple, independently developed, dynamic aspect extensions can be subject to third-party composition and work collaboratively.

1. INTRODUCTION

A current trend in Aspect-Oriented Programming (AOP [26]) is the usage of general-purpose AOP languages (AOPLs). However, a general-purpose AOPL lacks the expressiveness to tackle all cases of crosscutting. A solution to unanticipated crosscutting concerns is to create and combine different domain-specific aspect extensions to form new AOP functionality [42]. As of yet, there is no methodology to facilitate this process.

Studies of AOP typically consider the semantics for an AOPL that integrates a certain aspect extension, Ext_1 , with a base language, Base . For example, Ext_1 might be (a simplified version of) AspectJ [25] and Base (a simplified version of) Java [3]. The semantics for the integration $\text{Base} \times \text{Ext}_1$ is achieved by amending the semantics for the base language. Given a pair of programs $\langle \text{base}, \text{aspect}_1 \rangle \in \text{Base} \times \text{Ext}_1$, the amended semantics explain the meaning of base in the presence of aspect_1 .

Unfortunately, the semantics for the aspect extension and that for the base language become tangled in the process of integration. Consequently, it is difficult to reuse or combine aspect extensions. For each newly introduced aspect extension, say Ext_2 , the semantics for $\text{Base} \times \text{Ext}_2$ needs to be reworked. Moreover, given the

semantics for $\text{Base} \times \text{Ext}_1$ and the semantics for $\text{Base} \times \text{Ext}_2$, the semantics for $\text{Base} \times \text{Ext}_1 \times \text{Ext}_2$ is undefined even though Ext_1 and Ext_2 are both aspect extensions to the same base language.

In this paper we resolve this difficulty by considering a more general question:

THE ASPECT EXTENSION COMPOSITION QUESTION: *Given a base language, Base , and a set $\{\text{Ext}_1, \dots, \text{Ext}_n\}$ of independent aspect extensions to Base , what is the meaning of a program $\text{base} \in \text{Base}$ in the base language in the presence of n aspect programs $\langle \text{aspect}_1, \dots, \text{aspect}_n \rangle \in \text{Ext}_1 \times \dots \times \text{Ext}_n$ written in the n different aspect extensions?*

Ability to compose distinct aspect extensions is of great practical importance (Section 2). Addressing the general composition question also provides in the special case where $n = 1$ a better encapsulation of the semantics for a single aspect extension.

1.1 Combining Two Aspect Extensions

Answering the aspect extension composition question is difficult even for $n = 2$. Let MyBase be a procedural language, and consider two independent, third-party aspect extensions to MyBase . The first, HisExt_1 , capable of intercepting procedure calls and similar in flavor to AspectJ. The other, HerExt_2 , an aspect extension to MyBase capable of intercepting calls to the primitive division operator for catching a division by zero before it even happens (as opposed to catching a division by zero exception after it occurs), a capability that AspectJ lacks.¹ Both call interception (e.g., [27]) and checking if a divisor is zero (e.g., [5, 28, 18]) are benchmarks often used in connection with aspects.

W.l.o.g., assume HisExt_1 is created before HerExt_2 is even conceived. If HisExt_1 is to eventually work collaboratively with another aspect extension, e.g., HerExt_2 , the implementation of HisExt_1 must take special care to expose its AOP effect, *and only* its effect, in terms of MyBase . This is because an aspect_2 program written in HerExt_2 would need to intercept divisions by zero not only in the base program base but also in advice introduced by an aspect_1 program written in HisExt_1 .

Failing to reify a division by zero in aspect_1 might cause a false-negative effect in HerExt_2 . Meanwhile, aspect_2 must not intercept divisions by zero, if any, in the implementation mechanism of either HisExt_1 or HerExt_2 . Reifying a division by zero in the implementation mechanism might cause a false-positive effect in HerExt_2 .

*This research was supported in part by the National Science Foundation (NSF) Science of Design program under Grant Number CCF-0438971, and by the Institute for Complex Scientific Software at Northeastern University (<http://www.icss.neu.edu>).

¹AspectJ can neither advise primitives nor arguments.

Similarly, $aspect_1$ must intercept not only procedure calls in *base* but also any matching procedure call introduced by $aspect_2$. $aspect_1$ must not, however, intercept internal procedure calls that are a part of the implementation mechanism of either $HisExt_1$ or $HerExt_2$.

Note that generally aspect extensions present incompatible levels of AOP granularity [30]. In our example, $aspect_1$ is not expressible in $HerExt_2$, and $aspect_2$ is not expressible in $HisExt_1$. Therefore the problem of integrating the two cannot be reduced to translating $aspect_1$ to $HerExt_2$ or translating $aspect_2$ to $HisExt_1$ and using just one aspect extension. This distinguishes our objective from the purpose of frameworks (like XAspects [38]) that rely on the use of a general purpose AOPL (like AspectJ).

In the sequel, a *base mechanism* denotes an implementation of a base language semantics, an *aspect mechanism* denotes an implementation of an aspect extension semantics, and a *multi mechanism* denotes an implementation of a multi-extension AOPL.

1.2 Objective and Contribution

We describe a general method for implementing the base mechanism and the aspect mechanisms in such a way that multiple, independent aspect mechanisms can be subject to third-party composition and work collaboratively. By third-party composition of aspect mechanisms we mean a semantical framework in which distinct aspect mechanisms can be assembled with the base mechanism into a meaningful multi mechanism without modifying the individual mechanisms. The mechanisms are said to be collaborative units of composition if the semantics of the composed multi mechanism can be derived from the semantics of the mechanisms that comprise it.

More precisely, let \mathcal{B} denote the base mechanism for *Base*. Let $\mathcal{M}_1, \dots, \mathcal{M}_n$ denote the aspect mechanisms for Ext_1, \dots, Ext_n , respectively. The *aspect mechanism composition problem* is to enable the third-party composition of $\mathcal{M}_1, \dots, \mathcal{M}_n$ with \mathcal{B} into a multi mechanism \mathcal{A} , in a manner similar to the assembly of software components:²

- **Units of independent production.** The aspect mechanisms $\mathcal{M}_1, \dots, \mathcal{M}_n$ are independently defined. The base mechanism \mathcal{B} is defined independently from $\mathcal{M}_1, \dots, \mathcal{M}_n$. To enable the composition, $\mathcal{M}_1, \dots, \mathcal{M}_n$ rely only on \mathcal{B} and have an explicit context dependency only on \mathcal{A} .
- **Units of composition.** The mechanisms are subject to third-party composition. The multi mechanism \mathcal{A} for the combined AOP language is constructed (denoted by a \boxplus combinator) by composing the base mechanism with the aspect mechanisms without altering them: $\mathcal{A} = \boxplus(\mathcal{B}, \mathcal{M}_1, \dots, \mathcal{M}_n)$
- **Units of collaboration.** The semantics for the composed multi mechanism \mathcal{A} is the “sum” of the semantics provided by all the mechanisms.

Independence enables third-party development of aspect mechanisms; composability enables third-party composition of aspect mechanisms; and collaboration enables the desired behavior in the constructed AOP language.

²A software component is a unit of composition with contractually specified interfaces and explicit context dependencies only. A software component can be deployed independently and is subject to third-party composition [40].

Specifically, our approach enables third-party composition of dynamic aspect mechanisms. We illustrate our solution for expression evaluation semantics. We model each aspect mechanism as a transformation function that revises the evaluation semantics for expressions.

1.3 Outline

In the rest of this paper, we demonstrate our solution to the aspect mechanism composition problem concretely through the implementation of interpreters. The next section motivates the need for composing multiple aspect extensions and demonstrates the lack of integration support in current aspect mechanisms. Section 3 presents a concrete instance of the problem: a base language *MyBase* with two aspect extensions, $HisExt_1$ and $HerExt_2$. We present their syntax and analyze a runnable programming example implemented in our framework. In Section 4 we present our approach for the general case of integrating n aspect mechanisms. In Section 5 we revisit the example shown in Section 3 and formally demonstrate our approach by constructing the semantics for *MyBase*, $HisExt_1$, and $HerExt_2$.

2. MOTIVATION

There is a growing need for the simultaneous use of multiple domain-specific aspect extensions. The need stems mainly from the favorable trade-offs that a domain-specific aspect extension can offer over a general purpose AOPL:

- **Abstraction.** A general purpose AOPL offers low-level abstractions for covering a wide range of crosscutting concerns. Domain specific aspect extensions, in contrast, can offer abstractions more appropriate for the crosscutting cases in the domain at hand, letting the programmer concentrate on the problem, rather than on low-level details.
- **Granularity.** The granularity of an aspect extension dictates all possible concern effect points within an application. Combining domain-specific aspect extensions allows to overcome the fixed granularity limitation of general purpose AOPLs [30].
- **Expressiveness versus Complexity.** The granularity of a general-purpose AOPL exposes a non-linear relationship between the language expressiveness and complexity. An increase in the language granularity would significantly increase the language complexity while achieving a relatively small increase in expressiveness. Domain specific aspect extensions, in contrast, can offer independent diverse ontologies [48].

The need also arises from the sheer abundance of available aspect extensions (and their evolving aspect libraries). For the Java programming language alone there are numerous aspect extensions that are being used in a variety of commercial and research projects. These include: AspectJ (ajc [12] and abc [4]), AspectWerkz [6], COOL [29], JBoss-AOP [2], JAsCo [43], Object Teams [21], ComposeJ [50], to name just a few.³ Ability to use these aspect extensions together will allow to reuse exiting (and future) aspect libraries written for the different aspect extensions.

Unfortunately, little support is provided for the integration of distinct aspect mechanisms. Each aspect mechanism creates its own

³For a complete list of commercial and research aspect extensions see <http://www.aosd.net/technology/>

Listing 1: A non-synchronized bounded buffer

```

1 public class BoundedBuffer {
2
3     private Object[] buffer;
4     private int usedSlots = 0;
5     private int writePos = 0;
6     private int readPos = 0;
7     private static BoundedBuffer singltn = null;
8
9     public static BoundedBuffer getInstance() {
10         return singltn;
11     }
12
13     public BoundedBuffer (int capacity) {
14         this.buffer = new Object[capacity];
15         singltn = this;
16     }
17
18     public Object remove() {
19         if (usedSlots == 0) {return null;}
20         Object result = buffer[readPos];
21         buffer[readPos] = null;
22         usedSlots--; readPos++;
23         if (readPos==buffer.length) readPos=0;
24         return result;
25     }
26
27     public void add(Object obj) throws Exception {
28         if (usedSlots==buffer.length)
29             throw new Exception("buffer is full");
30         buffer[writePos] = obj;
31         usedSlots++;
32         writePos++;
33         if (writePos==buffer.length) writePos=0;
34     }
35 }

```

unique program representation which often excludes foreign aspects. Consequently, interaction between multiple aspect mechanisms operating on a single program can produce unexpected or incoherent results.

2.1 Example

Consider a bounded buffer example implemented in Java (Listing 1). Suppose you have three aspect extensions to Java at your disposal:

- COOL [29]—a domain-specific aspect extension for expressing coordination of threads;
- AspectWerkz [6]—a general purpose lightweight AOP framework for Java;
- AspectJ—a general purpose aspect extension for Java;

and two concerns to address, namely, a synchronization concern and a tracing concern.

2.1.1 COOL versus AspectJ

The synchronization concern can be expressed as a coordinator aspect in COOL (e.g., Listing 2) or alternatively as an aspect in AspectJ (e.g., Listing 3).

The COOL aspect (Listing 2) provides an elegant declarative description of the desired synchronization. The **mutex** exclusion set

Listing 2: Synchronization aspect in COOL

```

1 coordinator BoundedBuffer {
2     selfex {add, remove},
3     mutex {add, remove};
4 }

```

Listing 3: Synchronization aspect in AspectJ

```

1 public aspect BufferSyncAspect {
2     private Object remove_thread=null;
3     private Object add_thread=null;
4
5     Object around():
6     execution(Object BoundedBuffer.remove()) {
7         Object this_thread = Thread.currentThread();
8         synchronized(this) {
9             while ((remove_thread!=null &&
10                 remove_thread!=this_thread) ||
11                 (add_thread!=null &&
12                 add_thread!=this_thread))
13                 try {wait();}
14                 catch (InterruptedException e) {}
15             remove_thread = this_thread;
16         }
17         Object result = proceed();
18         synchronized(this) {
19             remove_thread = null;
20             notifyAll();
21         }
22         return result;
23     }
24
25     void around() throws Exception:
26     execution(void BoundedBuffer.add(Object)) {
27         Object this_thread = Thread.currentThread();
28         synchronized(this) {
29             while ((remove_thread!=null &&
30                 remove_thread!=this_thread) ||
31                 (add_thread!=null &&
32                 add_thread!=this_thread))
33                 try {wait();}
34                 catch (InterruptedException e) {}
35             add_thread = this_thread;
36         }
37         try{proceed();}
38         finally {
39             synchronized(this) {
40                 add_thread = null;
41                 notifyAll();
42             }
43         }
44     }
45 }

```

{add, remove} specifies that add may not be executed by a thread while remove is being executed by a different thread, and vice versa. In addition, the **selfex** exclusion set prohibits different threads from simultaneously executing either add or remove.⁴

The COOL code is expressive, concise, readable, and easy to understand. It provides the right abstractions. Studies [33, 46, 32, 47] have shown that “participants could look at COOL code and understand its effect without having to analyze vast parts of the rest of the code”, and that “COOL as a synchronization aspect language eased the debugging of multi-threaded programs, compared to the

⁴However, the same thread is not prohibited from entering both add and remove.

Listing 4: Logger aspect in AspectWerkz

```

1 /** @Aspect("perJVM") */
2 public class AWLogger {
3     /**@Before call(* *.*(..)) && !cflow(within(AWLogger))*/
4     public void log(JoinPoint jp) {
5         System.out.println("AW: "+jp.getSignature());
6     }
7 }

```

Listing 5: Buffer Logger

```

1 public aspect BufferLogger {
2
3     pointcut toLog():
4         call(* *.*(..)) && !cflow(within(BufferLogger)
5             );
6
7     before(): toLog() {
8         log("ENTER", thisJoinPoint);
9     }
10    after() returning: toLog() {
11        log("EXIT", thisJoinPoint);
12    }
13    after() throwing: toLog() {
14        log("THROW", thisJoinPoint);
15    }
16
17    protected void log(String aType, JoinPoint jp) {
18        BoundedBuffer buf=BoundedBuffer.getInstance();
19        if (buf==null) return;
20        try(buf.add(jp)); catch (Exception e) {
21            System.out.println(e.getMessage());
22        }
23    }
24 }

```

ability to debug the same program written in Java” [45].

While it is possible to express the same concern in AspectJ, the code will be much longer. In comparison to the COOL code, the AspectJ implementation (Listing 3) requires 10 times more lines of code. It is also harder to explain. The aspect implements a monitor using two condition variables `remove_thread` and `add_thread`. Using two pieces of **around execution** advice, the aspect obtains locks (`remove_thread` and `add_thread`) for the duration of executing **proceed** (execution of `remove` and `add`, respectively). This guarantees that no more than one thread operates on the buffer at a time. If `remove_thread` or `add_thread` are locked by some other thread, the advice waits. When the thread has a lock, it runs **proceed** and afterwards releases the lock by signaling `notifyAll()`, which in turn wakes up other waiting threads.

2.1.2 AspectWerkz + AspectJ

Semantically, the underlying mechanisms of AspectWerkz and AspectJ are essentially equivalent. Yet, their syntactical differences present programmers with a desired choice of alternatives. Recently it was announced that AspectWerkz has joined the AspectJ project to bring the key features of AspectWerkz to the AspectJ 5 platform [7]. This merger will allow aspects like those in Listing 4 and Listing 5 to run side by side.

Listing 4 is a simple tracing aspect in AspectWerkz. The code is plain Java. The annotation `@Aspect("perJVM")` specifies that the `AWLogger` class is actually a singleton aspect. The annotation

`@Before call(* *.*(..)) && !cflow(within(AWLogger))` specifies that the `log` method is to be called for every method call not in the dynamic control flow of methods in `AWLogger`.

Listing 5 is an auditing aspect in AspectJ. The `toLog()` pointcut specifies that every method call should be logged. The **before**, **after() returning**, and **after() throwing** advice add log messages to the buffer.

Arguably, if AspectWerkz and AspectJ were designed to be composable third-party aspect mechanisms, building AspectJ 5 would have been much easier. Moreover, third-party composition of aspect mechanisms would have made other domain specific combinations possible, like combining COOL with AspectWerkz and Java.

2.2 Lack of Integration Support

Unfortunately, current aspect mechanisms fail to compose correctly. We demonstrate this failure on the bounded buffer example for two commonly used approaches:

- *Translation.* Aspect programs in different aspect extensions can be translated to a common target aspect extension.
- *Instrumentation.* Aspect mechanisms can be implemented by means of program instrumentation. Such multiple independent aspect mechanisms can be trivially composed by passing the output of one aspect mechanism as the input to another aspect mechanism.

2.2.1 No Behavior-Preserving Translation

The translation approach requires the expressiveness of the target aspect extension to support arbitrary granularity. Even when granularity does not pose a problem, a translation from one aspect language to another will not generally preserve the behavior of the source aspect program in the presence of other aspects. Consider the synchronization concern implementation in COOL (Listing 2). Translating it to AspectJ (Listing 3) results in an aspect that seems to be a correct substitution for the COOL coordination aspect, but in the presence of the Logger aspect (Listing 5) is actually not.

A property of the COOL synchronization concern is transparency with respect to the AspectJ logging concerns. There should not be any interference between the two. The COOL aspect does not contain any join points that should be visible to the AspectJ mechanism. This property is not preserved in the translation. Calls to `wait` (Listing 3, lines 13 and 33) and `notifyAll` (Listing 3, lines 20 and 41), which do not exist in the COOL code, will nonetheless be unexpectedly reflected by the logger.⁵

Worse yet, the unexpected join points in the target program may break existing invariants, resulting in our case in a deadlock. An implicit invariant of the COOL aspect is that if both `add` and `remove` are not currently executing by some other thread, then the thread can enter and execute them. The AspectJ synchronization aspect, however, violates this invariant. Assume that two threads concurrently access the buffer. The first thread acquires the lock, while the second invokes `wait` on the `BufferSyncAspect` object. However, before `wait` is invoked, the `BufferLogger` aspect calls `BoundedBuffer.add` (Listing 5, line 19). The latter call causes the second thread to enter the guarded code *again* and trigger a *second* call to `wait`.⁶ Since

⁵Note that calls to `wait` and `notifyAll` cannot be avoided.

⁶Assuming that the first thread still owns the lock.

the second `wait` call is in the `cflow` of the logger, it is not advised, and the thread finally suspends. When the first thread releases the lock, the second thread wakes up after the *second* wait. It acquires the lock, completes the advice execution, releases the lock, and proceeds to the *first* wait invocation. At this point, the buffer is not locked; the second thread waits on the `BufferSyncAspect` object monitor; and if no other thread ever accesses the buffer, the second thread waits for ever—deadlock!

2.2.2 No Correct Order for Sequential Processing

One would expect the two aspects written in AspectWerkz (Listing 4) and AspectJ (Listing 5) to interact as if they were two aspects written in a single aspect extension (e.g., the future AspectJ 5 platform). On the one hand, the AspectJ logger should log all method calls within the `AWLogger` aspect. On the other hand, the AspectWerkz logger should log all method calls within `BufferLogger`. (And both should log all method calls in the base program as well.)

However, applying the AspectJ and AspectWerkz instrumentation mechanisms sequentially, in any order, produces an unexpected result. The mechanism that is run first may not be able to interpret the second extension’s aspect program. Specifically, the AspectWerkz mechanism does not understand AspectJ’s syntax. It can be applied to the bounded buffer code but not to the `BufferLogger` aspect. Thus, when AspectWerkz is run first, some expected log messages will be missing.

The mechanism that is run last logs method calls that are not supposed to be logged. For example, when AspectWerkz is run second, the following unexpected log message is generated by the `AWLogger` aspect:

```
AW:public void BufferLogger.  
    ajc$afterReturning$BufferLogger$2$ba1fbd8a(  
        org.aspectj.lang.JoinPoint)
```

3. PROBLEM INSTANCE

We now return to MyBase, `HisExt1`, and `HerExt2` in order to analyze the problem and illustrate our approach concretely. After a brief introduction to the syntax, we informally explain MyBase, `HisExt1`, and `HerExt2` through a programming example. The code fragments are actual running code in our implementation, and their semantics is formally presented in Section 5.

3.1 Syntax

3.1.1 MyBase Syntax

The syntax of MyBase is given in Figure 1. MyBase is a procedural language. Procedures are mutually-recursive with call-by-value semantics. The set of procedures is immutable at run-time. Expressed values are either booleans or numbers (but not procedures). The execution of a program starts by evaluating the body of a procedure named `main`.

3.1.2 HisExt₁ Syntax

The syntax for `HisExt1` is given in Figure 2. `HisExt1` is a simple AspectJ-like aspect extension to MyBase. `HisExt1` allows one to impose advice around procedure calls and procedure executions. Advice code is declared in a manner similar to procedures. Like in AspectJ, the set of advice is immutable at run-time. Each advice has two parts: a pointcut designator and an advice body expression. Atomic pointcuts are `pcall-pcd`, `pexecution-pcd`,

`cflow-pcd`, and `args-pcd`. The `and-pcd` and `or-pcd` allows one to combine several pointcuts under conjunction and disjunction, respectively. Unlike AspectJ, `around` is the only advice kind in `HisExt1`. There is no support for patterns in pointcut designators. `HisExt1` introduces a new `proceed-exp` expression, which is valid only within an `HisExt1` advice body expression.

3.1.3 HerExt₂ Syntax

`HerExt2` allows one to declare a set of exception handlers in MyBase for catching and handling division by zero before an exception occurs. Advice code in `HerExt2` specifies an exception handler expression. A guard clause allows one to specify a dynamic scope for the handler. `HerExt2` introduces a new expression, namely `raise-exp`, which is allowed within a handler. It passes the exception handling to the next handler (in a manner, similar to `proceed-exp` of `HisExt1`). The syntax of the language is given in Figure 3.

The semantics for `HerExt2` is straightforward. Whenever the second argument to the division primitive evaluates to zero, the advice handler (if one exists) is invoked. The handler is evaluated and the result value substitutes the offending zero in the second argument to the division primitive, and the program execution resumes.

Listing 8 shows an aspect we can write in `HerExt2`. This aspect resumes the execution with the value of `Precision(1)` whenever the second argument of a division primitive evaluates to 0 within the control flow of the `SQRT` procedure.

3.2 A Programming Example

The semantics for the base procedural language MyBase and the aspect extensions `HisExt1` and `HerExt2` are implemented as interpreters [19]. The example presented here is a simple executable arithmetic program in MyBase for computing the square root of a given number. While simple, the example is representative in terms of illustrating the complexity of achieving collaboration among aspect extensions, and its semantics serves as a proof of concept.

The procedure `SQRT` in Listing 6 implements in MyBase a simple approximation algorithm using a sequence generated by a recurrence relation:

$$a_0 = \text{approximation} ; \text{repeat } a_n = f(a_{n-1}) \text{ until } \text{precise}$$

By default, it sets $a_0 = 0$, and calls `SqrtIter` to generate the recurrence sequence:

$$a_n = a_{n-1} + \epsilon$$

until $(a_n)^2 > x$. The procedure `Improve` generates the next element in the sequence; `IsPreciseEnough?` checks the termination condition; and the value $\epsilon = \epsilon(x)$ is computed as a function of x by the procedure `Precision`.

The resulted computation of \sqrt{x} is inaccurate and extremely inefficient. However, it serves our purpose well. We will non-intrusively improve its efficiency using an aspect in `HisExt1`. We will correct its behavior for the singular point $x = 0$ using `HerExt2`.

The code in Listing 7, written in `HisExt1`, advises the base code for drastically improving its efficiency and accuracy. Four pieces of advice are used. The first around advice (lines 202–204) intercepts executions of the procedure `Improve` and instead applies

Program	::=	Declaration	Program
Declaration	::=	"program" "{" Procedure* "}"	Declaration
Procedure	::=	"procedure" PName "(" Id* ")" Exps	Procedure
Exps	::=	lit-exp true-exp false-exp var-exp app-exp begin-exp if-exp assign-exp let-exp primapp-exp	Expressions
lit-exp	::=	Number	Numbers
true-exp	::=	"true"	True
false-exp	::=	"false"	False
var-exp	::=	Id	Id meaning
app-exp	::=	"call" PName "(" Exps* ")"	Procedure call
begin-exp	::=	"{" Exps (";" Exps)* "}"	Block
if-exp	::=	"if" Exps "then" Exps "else" Exps	Conditional
assign-exp	::=	"set" Id "=" Exps	Assignment
let-exp	::=	"let" (Id "=" Exps)* "in" Exps	Let
primapp-exp	::=	Prim "(" Exps* ")"	Primitive application
Prim	::=	"+" "-" "*" "/"	Primitives
Id			Identifier
PName			Procedure name
Number			Numbers

Figure 1: MyBase syntax

AOP1-Program	::=	AOP1-Declaration	HisExt ₁ program
AOP1-Declaration	::=	"aop1" "{" Advice* "}"	HisExt ₁ declaration
Advice	::=	"around" ":" Pointcut Exps ₁	Advice
Pointcut	::=	call-pcd exec-pcd cflow-pcd args-pcd and-pcd or-pcd	Pointcut designators
call-pcd	::=	"pcall" "(" PName ")"	Procedure call pcd
exec-pcd	::=	"pexecution" "(" PName ")"	Procedure execution pcd
cflow-pcd	::=	"cflow" "(" PName ")"	Control flow pcd
args-pcd	::=	"args" "(" Id* ")"	Argument pcd
and-pcd	::=	"and" "(" Pointcut* ")"	Conjunction pcd
or-pcd	::=	"or" "(" Pointcut* ")"	Disjunction pcd
Exps ₁	::=	Exps proceed-exp	Advice expressions
proceed-exp	::=	"proceed"	Proceed exp

Figure 2: HisExt₁ syntax

AOP2-Program	::=	AOP2-Declaration	HerExt ₂ program
AOP2-Declaration	::=	"aop2" "{" Handler* "}"	HerExt ₂ declaration
Handler	::=	"guard_cflow" PName "resume_with" Exps ₂	Handlers
Exps ₂	::=	Exps raise-exp	Handler expressions
raise-exp	::=	"raise"	Raise expressions

Figure 3: HerExt₂ syntax

Listing 6: A naive program in MyBase for computing \sqrt{x}

```

101 program {
102   procedure Sqrt(radicand) {
103     call SqrtIter(0, radicand, call Precision(radicand))
104   }
105   procedure SqrtIter(approximation, radicand,
106     precision) {
107     let
108       bid = call Improve(approximation, radicand,
109         precision)
110     in
111       if call IsPreciseEnough?(bid, radicand)
112       then bid
113       else call SqrtIter(bid, radicand, precision)
114     }
115   procedure Improve(approximation, radicand,
116     precision) {
117     + (approximation, precision)
118   }
119   procedure Precision(x) {1}
120   procedure IsPreciseEnough?(root, square) {
121     lt?(square, call Square(root))
122   }
123   procedure Square(x) {*(x, x)}
124   procedure Abs(x) {if lt?(x, 0) then -(0, x) else x}
125   procedure main() {call Sqrt(5)}
126 }

```

Listing 7: Advice in HisExt₁ for using Newton's method

```

201 aop1 {
202   around: and (pexecution (Improve) args (an, x, epsilon)) {
203     / (+ (an, / (x, an)), 2)
204   }
205   around: and (pexecution (IsPreciseEnough?) args (root, x))
206     {
207     lt? (call Abs(-(x, call Square(root))), call
208       Precision(x))
209   }
210   around : pcall (Precision) {
211     / (proceed, 1000)
212   }
213 }

```

Listing 8: Advice in HerExt₂ for preventing an exception

```

301 aop2 { guard_cflow Sqrt resume_with call Precision(1) }

```

Newton's method:

$$a_{n+1} = \frac{1}{2} \left(a_n + \frac{x}{a_n} \right)$$

The second around advice (lines 205–207) intercepts `IsPreciseEnough?` executions and checks instead whether or not $|(a_n)^2 - x| < \epsilon$ where $\epsilon = \frac{1}{1000}$ is set in the third around advice (lines 208–211). The successive approximations now converge quadratically.

Running main and calling

```
call Sqrt(5)
```

returns ⁷

⁷The result shown is the actual value returned by the Scheme [36] implementation.

```
(num-val 161/72)
```

meaning $\frac{161}{72} = 2.2361111 = \sqrt{5.0001929} \doteq \sqrt{5}$.

The improved program works well for all non-negative inputs to `Sqrt`, except for when the radicand is 0. In this case, `Improve` is called with the first argument a_n set to 0. The execution of `Improve` triggers the advice around `Improve` execution which divides x by a_n . Since the value of a_n is 0 an exception occurs.

3.3 Third-party Composition

The main point of this example is that `HisExt1` and `HerExt2` are subject to third-part composition with `MyBase` and work collaboratively:

- **Units of independent production.** `HisExt1` and `HerExt2` are independently constructed.
- **Units of composition.** `MyBase`, `HisExt1`, and `HerExt2` are units of composition. `MyBase` can be used by itself (running only Listing 6). `MyBase` can be used with `HisExt1` alone (omitting Listing 8). `MyBase` can be used with `HerExt2` alone (omitting Listing 7). `MyBase` can be used with both `HisExt1` and `HerExt2`.
- **Units of collaboration.** When `HisExt1` and `HerExt2` are both used they collaborate. In the absence of `HerExt2`, calling

```
call Sqrt(0)
```

results in

Error in /: undefined for 0.

However, when `HerExt2` with the advice code in Listing 8 are present, the correct value 0 is returned. The violating primitive division application is introduced by the advice of `HisExt1`, yet intercepted by the advice of `HerExt2`. This desired behavior is non-trivial because `HisExt1` was constructed without any prior knowledge of `HerExt2`.

3.4 Analysis

In order to achieve a correct collaboration:

- The aspectual effect of all extension programs needs to be exposed to all the collaborating aspect mechanisms.
- Each individual aspect mechanism must hide its implementation from other aspect mechanisms.

3.4.1 Exposure of Aspectual Effect

In the context of multiple distinct aspect mechanisms, certain elements of the aspect program should be exposed to all collaborating aspect mechanisms. We call these elements the *aspectual effect*. The aspectual effect of an aspect program generally specifies the implementation of a crosscutting concern. We assume that the aspectual effect is expressed in the base language.

In our example, the aspectual effect of an $aspect_1 \in \text{HisExt}_1$ is specified by advice-body expressions; the aspectual effect of an $aspect_2 \in \text{HerExt}_2$ is specified by handler expressions. When `HisExt1` and `HerExt2` are composed together, their mechanisms must

reflect each other's effect. Specifically, HisExt_1 aspects must be able to advise procedure calls made from the HerExt_2 handler expressions; and HerExt_2 handlers must be able to intercept exceptions introduced by the HisExt_1 pieces of advice.

3.4.2 Hiding of Mechanism Implementation

An aspect extension extends the base language with new functionality. For example, HisExt_1 adds advice binding, and HerExt_2 adds exception handling to the base language. An aspect mechanism that implements the new functionality must hide its internal operations from the other aspect mechanisms. In our example, pointcut matching and advice selection operations of the HisExt_1 mechanism must be hidden from the HerExt_2 mechanism. Conversely, testing whether the second division primitive argument evaluates to zero and the exception handler selection of HerExt_2 should be invisible to the HisExt_1 mechanism.

4. OUR APPROACH

Now that we have illustrated a desired behavior, we explain our solution to the aspect mechanism composition problem in general.

4.1 Aspect Mechanisms as Mixins

The primary idea is to view an aspect mechanism that extends a base mechanism as a *mixin* [13] that is applied to the base mechanism description. A description of a mechanism is an encoding of its implementation (e.g., a configuration of an abstract machine or its semantics). An *aspect mixin mechanism* transforms some of the base mechanism description and introduces some additional description.⁸

By keeping a clean separation between the descriptions of the base and aspect mechanisms, the aspect mixin mechanism may be composed with other mechanisms that extend the same base language. The particular composition strategy may differ. In the next section we show a concrete instance of this general approach.

4.2 Solution Instance

We illustrate the approach specifically for expression evaluation semantics. To build a multi mechanism, the composed aspect mechanisms are organized in a chain-of-responsibility [20], pipe-and-filter architecture [37] (Figure 4). Each aspect mechanism performs some part of the evaluation and forwards other parts of the evaluation to the next mechanism using delegation semantics [8] (“super”-like calls). If an expression is delegated by all mechanisms then it is eventually evaluated in \mathcal{B} . All the mechanisms defer to \mathcal{A} for the evaluation of recursive and other “self”-calls.

A subtlety in designing a collaborative aspect mechanism is deciding what to hide, what to delegate, and what to expose. A mechanism may hide its effect by directly reducing an expression. A mechanism may refine the next mechanism's semantics by delegating the evaluation. A mechanism may expose its effect by evaluating expressions in \mathcal{A} . The latter allows what is known as “weaving”. The exposed expressions are then evaluated collaboratively by all the mechanisms. As a result, an effect of an aspect mechanism is made visible to all the other mechanisms. Hence, the mechanisms reflect one another's effect. Overall, a mechanism is con-

⁸We generally assume that granularity requirements of an aspect mechanism can always be satisfied by either taking the most fine-grained description form (e.g., small-step operational semantics), or refining (e.g., annotating) the current description.

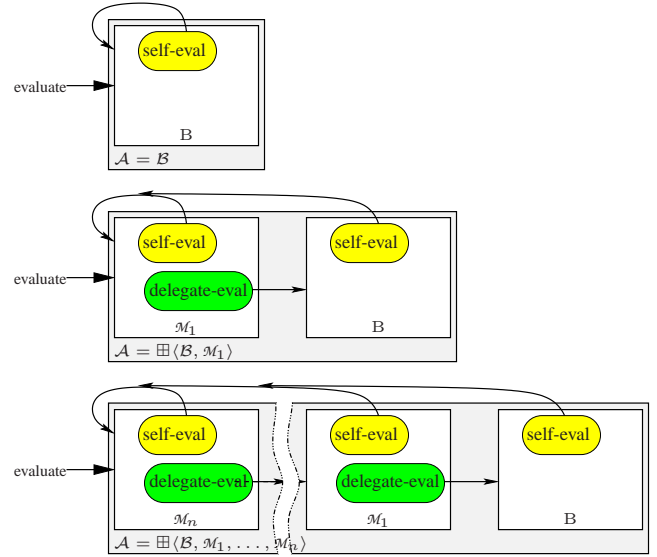


Figure 4: Mixing-like composition of aspect mechanisms

sidered a collaborative unit provided it properly hides, delegates, or exposes the evaluation.

Notation.

The following notations are pertinent. We express functions in Curried form. The Curried function definition

$$\text{fn } pat_1 \text{ } pat_2 \dots pat_n \Rightarrow exp$$

is the same as the lambda expression $\lambda pat_1. \lambda pat_2. \dots \lambda pat_n. exp$. Correspondingly, we write a list of function arguments with no parentheses or commas to express a function application that takes the first argument as its single parameter, which could be a tuple, constructs and returns a new function, which then takes the next argument as its single parameter, and so on. In function types, ‘ \rightarrow ’ associates to the right.

We use the form $(id \text{ as } pat)$ in a formal argument to bind an identifier id to a value and match the value with a pattern pat . Variables in the pattern bind to their corresponding values. We use $\text{val } pat = val$ to split apart a value. The symbol ‘ $_$ ’ stands for an anonymous variable (don’t care). The symbol \diamond denotes an empty mapping and $[]$ denotes an empty list.

4.2.1 Overall Semantics

Let $\mathcal{A}[\![exp]\!]$ denote the meaning of an AOP expression exp . Our goal is to be able to build the multi mechanism \mathcal{A} by composing the base mechanism \mathcal{B} and the mutually independent aspect mechanisms $\mathcal{M}_1, \dots, \mathcal{M}_n$.

Base introduces a domain Exp_0 of base expressions. In addition, each of the extensions $\text{Ext}_1, \text{Ext}_2, \dots, \text{Ext}_n$ may introduce its own respective domain of additional expressions $\text{Exp}_1, \text{Exp}_2, \dots, \text{Exp}_n$.⁹ The domain of AOP expressions Exp_A is hence a union of pairwise disjoint expression domains defined by:

$$\text{Exp}_A = \text{Exp}_0 + \text{Exp}_1 + \text{Exp}_2 + \dots + \text{Exp}_n$$

⁹We assume that $\text{Exp}_i \cap \text{Exp}_j = \phi$ for all $0 \leq i < j \leq n$.

The additional expressions are concern *integration* instructions for the respective aspect mechanism. A concern *implementation*, on the other hand, is expressed using base language expressions in \mathbf{Exp}_0 only.

EXAMPLE 1. HisExt_1 introduces a *proceed-exp* and HerExt_2 a *raise-exp* to specify nesting of advice and handler executions, respectively. An $\text{aspect}_1 \in \text{HisExt}_1$ is implemented in $\mathbf{Exp}_0 + \{\text{proceed-exp}\}$ and an $\text{aspect}_2 \in \text{HerExt}_2$ in $\mathbf{Exp}_0 + \{\text{raise-exp}\}$.

We use the term *AOP configuration* to denote the state of a multi mechanism \mathcal{A} . An AOP configuration $\text{cfg} \in \mathbf{Cfg}_A$ is a vector of configurations of the composed mechanisms:

$$\mathbf{Cfg}_A = \mathbf{Cfg}_0 \times \mathbf{Cfg}_1 \times \mathbf{Cfg}_2 \times \dots \times \mathbf{Cfg}_n$$

where \mathbf{Cfg}_0 denotes a domain of the base mechanism states, and $\mathbf{Cfg}_i, 1 \leq i \leq n$, denotes a domain of the aspect mechanism \mathcal{M}_i states.

EXAMPLE 2. Informally, a *MyBase* mechanism configuration comprises a *procedure environment*, a *variable environment*, and a *store*. A HisExt_1 mechanism configuration comprises a list of *advice*, a “current” *join point*, and a “current” *proceed* computation.

The effect of evaluating an expression $\text{exp} \in \mathbf{Exp}_A$ is to change the AOP configuration. The meaning of an expression $\text{exp} \in \mathbf{Exp}_A$, denoted $\mathcal{A}[\text{exp}]$, is defined to be a partial function on configurations:

$$\mathcal{A} : \mathbf{Exp}_A \rightarrow \left(\overbrace{\mathbf{Cfg}_A}^{\mathbf{Cont}_A} \hookrightarrow \mathbf{Cfg}_A \right)$$

We denote by \mathbf{Cont}_A the set of partial functions on \mathbf{Cfg}_A .

4.2.2 Design Guidelines for the Base Mechanism

\mathcal{B} provides semantics for expressions in **Base**. The meaning of an expression $\text{exp} \in \mathbf{Exp}_0$ in **Base**, denoted $\mathcal{B}[\text{exp}]$, is expected to be defined as:

$$\mathcal{B} : \mathbf{Exp}_0 \rightarrow \mathbf{Cont}_A$$

The semantical function \mathcal{B} should adhere to the following design principles:

- All sub-reductions within a \mathcal{B} -reduction are reduced by calling \mathcal{A} instead of \mathcal{B} .
- \mathcal{B} only accesses and updates the head \mathbf{Cfg}_0 -element of the $\text{cfg} \in \mathbf{Cfg}_A$ configuration, and carries the tail through the computation.

Note that the fact that \mathcal{B} is defined in terms of \mathbf{Cfg}_A does not mean that \mathcal{A} or n are known at the time of writing \mathcal{B} . At the time of writing the base mechanism, \mathcal{A} is assumed to be:

$$\mathcal{A}[\text{exp}] = \begin{cases} \mathcal{B}[\text{exp}] & \text{exp} \in \mathbf{Exp}_0 \\ \perp & \text{otherwise} \end{cases}$$

where \perp stands for “undefined”. Let $\hat{\mathcal{B}} : \mathbf{Exp}_0 \rightarrow \mathbf{Cfg}_0 \rightarrow \mathbf{Cfg}_0$ denote the evaluation semantics for **Base** with its standard signature. $\hat{\mathcal{B}}$ is extended to have the signature of \mathcal{B} (without knowing n) as follows: $\forall \text{exp} \in \mathbf{Exp}_0, \forall \text{cfg} = \text{cfg}_0 :: \text{cfg}^* \in \mathbf{Cfg}_A$:

$$\mathcal{B}[\text{exp}] \text{ cfg} = \begin{cases} \text{cfg}_0' :: \text{cfg}^* & \hat{\mathcal{B}}[\text{exp}] \text{ cfg}_0 = \text{cfg}_0' \\ \perp & \hat{\mathcal{B}}[\text{exp}] \text{ cfg}_0 = \perp \end{cases}$$

4.2.3 Design Guidelines for an Aspect Mechanism

We construct the aspect mechanism \mathcal{M}_i for an aspect extension Ext_i as the override combination¹⁰ of a semantics transformer \mathcal{T}_i and a semantical function \mathcal{E}_i :

$$\mathbf{val} \mathcal{M}_i = \mathbf{fn} \text{eval} \Rightarrow (\mathcal{T}_i \text{ eval}) \oplus \mathcal{E}_i$$

Semantics for the Ext_i ’s newly introduced expression domain \mathbf{Exp}_i is defined by:

$$\mathcal{E}_i : \mathbf{Exp}_i \rightarrow \mathbf{Cont}_A$$

The introduction of Ext_i into the base language also requires a change to the evaluation semantics for a non-empty¹¹ subset of the existing base language expressions $\mathbf{Exp}_0^i \subseteq \mathbf{Exp}_0$. We define this part of the semantics for Ext_i as a language semantics transformer:

$$\mathcal{T}_i : \left(\overbrace{\mathbf{Exp}_0 \rightarrow \mathbf{Cont}_A}^{\text{Eval}_0} \right) \rightarrow \left(\overbrace{\mathbf{Exp}_0^i \rightarrow \mathbf{Cont}_A}^{\text{Eval}_0^i} \right)$$

The semantics transformer \mathcal{T}_i should adhere to the following design principles:

- \mathcal{T}_i defines the semantics for Ext_i and nothing more. Let \mathcal{B}' denote a semantical function with the same signature as \mathcal{B} or an extended signature.¹² $\mathcal{T}_i(\mathcal{B}')$ delegates the evaluation to \mathcal{B}' whenever the base language semantics is required.
- $\mathcal{T}_i(\mathcal{B}')$ accesses only the \mathbf{Cfg}_0 - and \mathbf{Cfg}_i -elements in a $\text{cfg} \in \mathbf{Cfg}_A$ configuration, while the rest are carried through the computation.

Note that allowing the aspect mechanism access to the \mathbf{Cfg}_0 element is needed for modeling interesting cases of aspect mechanism interactions.

4.2.4 Third-party Construction of an AOP Language

Let \mathcal{B} denote the **Base** mechanism, and let $\{k_i\}_{i=1}^n$ be an ordered index set. Let $\mathcal{M}_{k_1}, \dots, \mathcal{M}_{k_n}$ denote the aspect mechanisms for the aspect extensions $\text{Ext}_{k_1}, \dots, \text{Ext}_{k_n}$, respectively.

We construct the multi mechanism \mathcal{A} as the composition:

$$\mathcal{A} = \boxplus \langle \mathcal{B}, \mathcal{M}_{k_1}, \dots, \mathcal{M}_{k_n} \rangle$$

where the composition semantics for \boxplus is defined as following. The meaning of $\text{exp} \in \mathbf{Exp}_A$, denoted $\mathcal{A}_n[\text{exp}] \text{ cfg}$, is given by the recurrence relation:

$$\begin{aligned} \mathcal{A}_0 &= \mathcal{B} \\ \mathcal{A}_n &= \mathcal{A}_{n-1} \oplus (\mathcal{M}_{k_n} \mathcal{A}_{n-1}) \end{aligned}$$

By construction,

$$\mathcal{A}_n : (\mathbf{Exp}_0 + \mathbf{Exp}_{k_1} + \dots + \mathbf{Exp}_{k_n}) \rightarrow \mathbf{Cont}_A$$

is of the right signature and obeys the composition principle. To illustrate the construction, we conclude by elaborating the first three instances:

¹⁰For two partial functions g and h , their override combination $g \oplus h$ (h overrides g), is defined by:

$$(g \oplus h)(x) =_{\text{def}} \begin{cases} h(x) & x \in \text{dom } h \\ g(x) & \text{otherwise} \end{cases}$$

¹¹W.l.o.g., assume $\mathbf{Exp}_0^i \neq \emptyset$.

¹²An extended \mathcal{B} may have a signature $\mathcal{B}' : \mathbf{Exp}_0' \rightarrow \mathbf{Cfg}_A$, where $\mathbf{Exp}_0' \supseteq \mathbf{Exp}_0$.

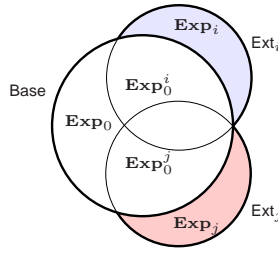


Figure 5: Expression Domains for $l = 2$

- For $l = 0$, we have that $\mathbf{Exp}_A = \mathbf{Exp}_0$, and the meaning of $exp \in \mathbf{Exp}_A$ is the same as the meaning of exp in **Base**:

$$\mathcal{A}^\phi : \mathbf{Exp}_0 \rightarrow \mathbf{Cont}_A$$

$$\mathcal{A}^\phi \llbracket exp \rrbracket \text{cfg} = \mathcal{B} \llbracket exp \rrbracket \text{cfg}$$

- For $l = 1$ and the singleton index set $\{i\}$ for some $1 \leq i \leq n$, we have that $\mathbf{Exp}_A = \mathbf{Exp}_0 + \mathbf{Exp}_i$. The meaning of $exp \in \mathbf{Exp}_A$ is

$$\mathcal{A}^{\{i\}} : (\mathbf{Exp}_0 + \mathbf{Exp}_i) \rightarrow \mathbf{Cont}_A$$

We construct:

$$\mathcal{A}^{\{i\}} = \mathcal{B} \oplus \overbrace{(\mathcal{T}_i \mathcal{B})}^{\mathcal{M}_i \mathcal{B}} \oplus \mathcal{E}_i$$

$$\mathcal{A}^{\{i\}} \llbracket exp \rrbracket \text{cfg} = \begin{cases} \mathcal{E}_i \llbracket exp \rrbracket \text{cfg} & exp \in \mathbf{Exp}_i \\ (\mathcal{T}_i \mathcal{B}) \llbracket exp \rrbracket \text{cfg} & exp \in \mathbf{Exp}_0^i \\ \mathcal{B} \llbracket exp \rrbracket \text{cfg} & \text{otherwise} \end{cases}$$

- For $l = 2$ and the ordered index set $\{i, j\}$ for some $1 \leq i, j \leq n$, we have that $\mathbf{Exp}_A = \mathbf{Exp}_0 + \mathbf{Exp}_i + \mathbf{Exp}_j$ (Figure 5). The meaning of $exp \in \mathbf{Exp}_A$ is

$$\mathcal{A}^{\{i, j\}} : (\mathbf{Exp}_0 + \mathbf{Exp}_i + \mathbf{Exp}_j) \rightarrow \mathbf{Cont}_A$$

We construct:

$$\mathcal{A}^{\{i, j\}} = \mathcal{A}^{\{i\}} \oplus \overbrace{(\mathcal{T}_j \mathcal{A}^{\{i\}})}^{\mathcal{M}_j \mathcal{A}^{\{i\}}} \oplus \mathcal{E}_j$$

$$\mathcal{A}^{\{i, j\}} \llbracket exp \rrbracket = \begin{cases} \mathcal{E}_j \llbracket exp \rrbracket & exp \in \mathbf{Exp}_j \\ \mathcal{E}_i \llbracket exp \rrbracket & exp \in \mathbf{Exp}_i \\ (\mathcal{T}_j \mathcal{B}) \llbracket exp \rrbracket & exp \in \mathbf{Exp}_0^j - \mathbf{Exp}_0^i \\ (\mathcal{T}_i \mathcal{B}) \llbracket exp \rrbracket & exp \in \mathbf{Exp}_0^i - \mathbf{Exp}_0^j \\ (\mathcal{T}_j (\mathcal{B} \oplus (\mathcal{T}_i \mathcal{B}))) \llbracket exp \rrbracket & exp \in \mathbf{Exp}_0^i \cap \mathbf{Exp}_0^j \\ \mathcal{B} \llbracket exp \rrbracket & \text{otherwise} \end{cases}$$

5. IMPLEMENTATION

As a proof of concept we have implemented MyBase, HisExt₁, and HerExt₂ for the example presented in Section 3. This section provides the implementation details more formally to the so-inclined reader.

5.1 Base Mechanism Implementation

The domain \mathbf{Exp}_A of AOP expressions includes MyBase, HisExt₁, and HerExt₂ expressions. We define \mathbf{Exp}_0 by extending the expression set **Exps** with a set of annotated expressions:

$$\mathbf{Exp}_0 = \mathbf{Exps} + \text{annotated-exp}$$

<i>annotated-exp</i>	=	<i>procbdy-exp</i> <i>procarg-exp</i> <i>primarg-exp</i> <i>assignrhs-exp</i> <i>block-exp</i> <i>letbody-exp</i> <i>letrhs-exp</i> <i>if-exp</i> <i>then-exp</i> <i>else-exp</i>	
<i>procbdy-exp</i>	=	$\mathbf{Exp}_0 \times \mathbf{PNm}$	Procedure body
<i>procarg-exp</i>	=	$\mathbf{Exp}_0 \times (\mathbf{PNm} \times \mathbf{Var})$	Procedure arg
<i>primarg-exp</i>	=	$\mathbf{Exp}_0 \times (\mathbf{Prim} \times \mathbf{Int})$	Primitive arg
<i>assignrhs-exp</i>	=	$\mathbf{Exp}_0 \times \mathbf{Var}$	Assignment RHS
<i>block-exp</i>	=	$\mathbf{Exp}_0 \times \mathbf{Int}$	Block element
<i>letbody-exp</i>	=	$\mathbf{Exp}_0 \times \mathbf{Var}^*$	Let body
<i>letrhs-exp</i>	=	$\mathbf{Exp}_0 \times (\mathbf{Var} \times \mathbf{Int})$	Let env RHS
<i>if-exp</i>	=	$\mathbf{Exp}_0 \times \{\text{if}\}$	If exp
<i>then-exp</i>	=	$\mathbf{Exp}_0 \times \{\text{then}\}$	Then exp
<i>else-exp</i>	=	$\mathbf{Exp}_0 \times \{\text{else}\}$	Else exp

Figure 6: Annotated Expressions

<i>app-exp</i>	=	$\mathbf{PNm} \times \text{procarg-exp}^*$	Procedure call
<i>begin-exp</i>	=	<i>block-exp</i> *	Block
<i>cond-exp</i>	=	<i>if-exp</i> \times <i>then-exp</i> \times <i>else-exp</i>	Conditional exp
<i>assign-exp</i>	=	$\mathbf{Var} \times \text{assignrhs-exp}$	Assignment
<i>let-exp</i>	=	$\mathbf{Var}^* \times \text{letrhs-exp}^* \times \text{letbody-exp}$	Let
<i>primapp-exp</i>	=	$\mathbf{Prim} \times \text{primarg-exp}^*$	Primitive app

Figure 7: Complex Expressions

$\text{cfg}_0 \in \mathbf{Cfg}_0$	=	$\mathbf{Env}_P \times \mathbf{Env}_V \times \mathbf{Store}$	Base configuration
$\text{env}_V \in \mathbf{Env}_V$	=	$\mathbf{Var} \rightarrow \mathbf{Loc}$	Variable envs
$\text{sto} \in \mathbf{Store}$	=	$\mathbf{Loc} \rightarrow \mathbf{Val}$	Value Stores
$\text{env}_P \in \mathbf{Env}_P$	=	$\mathbf{PNm} \rightarrow \mathbf{Proc}$	Procedure envs
$\theta \in \mathbf{Proc}$	=	$\mathbf{Var}^* \times \text{procbdy-exp}$	Procedures

Figure 8: MyBase domains

Annotated expressions (Figure 6) extend the interface of the base mechanism to satisfy granularity needs of the HisExt₁ and HerExt₂ mechanisms. A complex expression (Figure 7) includes annotated expressions as subexpressions.

The base configuration domain \mathbf{Cfg}_0 consist of a procedure environment domain \mathbf{Env}_P , a variable environment domain \mathbf{Env}_V , and a value store domain \mathbf{Store} (Figure 8). A procedure is represented as a closure that contains argument names and a procedure body expression. The other definitions are omitted.

The evaluation semantics \mathcal{B} (Figure 9) for \mathbf{Exp}_0 expressions satisfies the design principles for the base mechanisms: (1) all expression evaluations in \mathcal{B} are **exposed** to \mathcal{A} (highlighted in the figure); (2) it accesses and updates only the Cfg_0 -element of the configuration; (3) the other configurations are carried through the computation.

5.2 Aspect Mechanism Implementation

The aspect mechanisms are implemented as mixins to the base mechanism (Figure 10). The semantics for Ext_i is specified using three constructor functions:

- build- \mathcal{E}_i* constructs an evaluator for \mathbf{Exp}_i expressions:

$$\text{build-}\mathcal{E}_i : \mathbf{Int} \rightarrow (\mathbf{Exp}_i \rightarrow \mathbf{Cont}_A)$$

```

val  $\mathcal{B} : \text{Exp}_0 \rightarrow \text{Cont}_A$ 
= fn (lit-exp  $\langle \text{num} \rangle$ )  $\langle \_, \_, \text{sto} \rangle :: \text{cfg}^* \Rightarrow$ 
   $\langle \diamond, \diamond, \text{sto}[0 \mapsto (\text{num-val } \text{num})] \rangle :: \text{cfg}^*$ 
| fn (true-exp  $\langle \rangle$ )  $\langle \_, \_, \text{sto} \rangle :: \text{cfg}^* \Rightarrow$ 
   $\langle \diamond, \diamond, \text{sto}[0 \mapsto (\text{bool-val } \#t)] \rangle :: \text{cfg}^*$ 
| fn (false-exp  $\langle \rangle$ )  $\langle \_, \_, \text{sto} \rangle :: \text{cfg}^* \Rightarrow$ 
   $\langle \diamond, \diamond, \text{sto}[0 \mapsto (\text{bool-val } \#f)] \rangle :: \text{cfg}^*$ 
| fn (app-exp  $\langle \text{pname}, [\text{exp}_1, \dots, \text{exp}_n] \rangle$ )  $\text{cfg}_0 :: \text{cfg}^*$ 
let
  val  $\langle \text{env}_P, \text{env}_V, \text{sto} \rangle = \text{cfg}_0$ 
  val  $\langle \_, \_, \text{sto}_1 \rangle :: \text{cfg}_1^* =$ 
     $\mathcal{A} \text{exp}_1 \langle \text{env}_P, \text{env}_V, \text{sto} \rangle :: \text{cfg}^*$ 
  ...
  val  $\langle \_, \_, \text{sto}_n \rangle :: \text{cfg}_n^* =$ 
     $\mathcal{A} \text{exp}_n \langle \text{env}_P, \text{env}_V, \text{sto}_{n-1} \rangle :: \text{cfg}_{n-1}^*$ 
  val  $\langle [\text{id}_1, \dots, \text{id}_n], \text{exp}_{\text{proc}} \rangle = \text{env}_P \text{pname}$ 
  val  $v_1 = \text{sto}_1 0$ 
  ...
  val  $v_n = \text{sto}_n 0$ 
  val  $\text{sto}_{n+1} = \text{sto}_n[l_1 \mapsto v_1], l_1 \notin \text{dom } \text{sto}_n$ 
  ...
  val  $\text{sto}_{2n} = \text{sto}_{2n-1}[l_n \mapsto v_n], l_n \notin \text{dom } \text{sto}_{2n-1}$ 
in
   $\mathcal{A} \text{exp}_{\text{proc}} \langle \text{env}_P, \diamond[\text{id}_1 \mapsto l_1, \dots, \text{id}_n \mapsto l_n], \text{sto}_{2n} \rangle :: \text{cfg}_n^*$ 
end
| ...
| fn (annotated-exp  $\langle \text{exp}, \_ \rangle$ )  $\text{cfg} \Rightarrow \mathcal{A} \text{exp } \text{cfg}$ 

```

Figure 9: MyBase semantical function

- $\text{build-}\mathcal{T}_i$ constructs the semantics transformer for the Ext_i :

$$\text{build-}\mathcal{T}_i : \text{Int} \rightarrow (\text{Exp}_0 \rightarrow \text{Cont}_A) \rightarrow (\text{Exp}_0^i \rightarrow \text{Cont}_A)$$

- $\text{build-}\mathcal{M}_i$ constructs the aspect mixin mechanism \mathcal{M}_i for Ext_i :

$$\begin{aligned} \text{val } \text{build-}\mathcal{M}_i : \text{Int} \rightarrow \text{Eval}_0 \rightarrow (\text{Exp}_0^i + \text{Exp}_i) \rightarrow \text{Cont}_A \\ = \text{fn } \text{pos } \text{eval} \Rightarrow (\text{build-}\mathcal{T}_i \text{ pos } \text{eval}) \oplus (\text{build-}\mathcal{E}_i \text{ pos}) \end{aligned}$$

The Int arguments provides the position of the extension's configuration domain Cfg_i within Cfg_A .

5.2.1 HisExt₁ Mechanism

The aspect mechanism \mathcal{M}_1 transforms the semantics for procedure calls and executions, and supplies semantics for Exp_1 's new proceed expression:

$$\begin{aligned} \text{Exp}_0^1 &= \{\text{app-exp}, \text{procbdy-exp}\} \\ \text{Exp}_1 &= \{\text{proceed-exp}\} \end{aligned}$$

A configuration $\text{cfg}_1 \in \text{Cfg}_1$ for HisExt₁ (Figure 11) comprises a set of advice, a “current” join point, and a “current” proceed continuation. An advice $\text{adv} \in \text{Adv}$ is derived directly from HisExt₁'s syntax. A join point $\text{jp} \in \text{JP}$ is an abstraction of the procedure call stack. It stores the name, formal and actual arguments of a corresponding procedure. The third element provides a meaning for proceed expressions. The effect and binding domains are internal to the mechanism. An effect carries a set of bindings and an advice

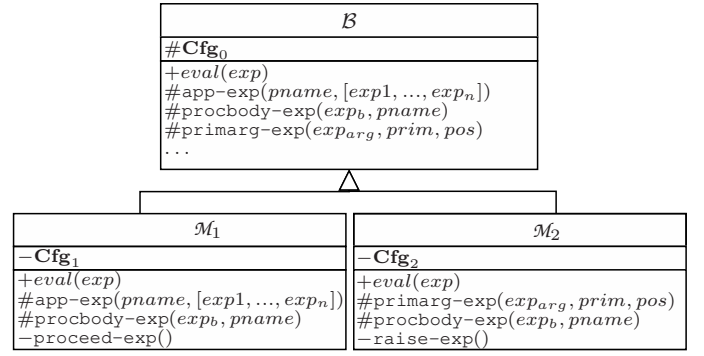


Figure 10: Aspect mechanisms as mixins

$\text{exp} \in \text{Exp}_{adv}$	$= \text{Exp}_0 + \text{Exp}_1$	Advice exps
$\text{cfg}_1 \in \text{Cfg}_1$	$= \text{Adv}^* \times \text{JP} \times \text{Cont}_A$	Configuration
$\text{adv} \in \text{Adv}$	$= \text{PCD} \times \text{Exp}_{adv}$	Advice
$\text{jp} \in \text{JP}$	$= \{\text{call}, \text{exec}\} \times \text{PNm} \times \text{Var}^* \times \text{Val}^* \times \text{JP} + \text{Unit}$	Join points
$\text{pcd} \in \text{PCD}$		Pointcuts
$\text{effect} \in \text{Effect}$	$= \text{Bnd}^* \times \text{Exp}_{adv}$	Effects
$\text{bnd} \in \text{Bnd}$	$= \text{Var} \times \text{Val}$	Binding

Figure 11: HisExt₁ Domains

```

local
val  $\text{app-eff} : \text{Int} \rightarrow \text{Effect}^* \rightarrow \text{Eval}_0 \rightarrow \text{Eval}_0$ 
= fn  $\_ \square \text{eval } \text{exp } \text{cfg} \Rightarrow \text{eval } \text{exp } \text{cfg}$ 
| fn  $i \langle \text{bnd}_{adv}^*, \text{exp}_{adv} \rangle :: \text{effect}^* \text{eval} \Rightarrow$ 
  fn  $\text{exp } \langle \text{env}_P, \text{env}_V, \text{sto} \rangle :: \text{cfg}^* \Rightarrow$ 
    let
      val  $\langle \text{adv}^*, \text{jp}, \text{procd} \rangle = \pi_i(\text{cfg}^*)$ 
      val  $\text{procd}' : \text{Cont}_A$ 
      = fn  $\langle \_, \_, \text{sto}' \rangle :: \text{cfg}^* \Rightarrow$ 
         $\text{app-eff } i \text{ effect}^* \text{eval } \text{exp } \langle \text{env}_P, \text{env}_V, \text{sto}' \rangle :: \text{cfg}^*$ 
      val  $\langle \text{env}_V', \text{sto}' \rangle = \text{build-adv-env } \text{bnd}_{adv}^* \text{sto}$ 
      val  $\text{cfg}^* = \text{cfg}^*[i \mapsto \langle \text{adv}^*, \text{jp}, \text{procd}' \rangle]$ 
      val  $\text{cfg}_0' :: \text{cfg}^{**} = \mathcal{A} \text{exp}_{adv} \langle \text{env}_P, \text{env}_V', \text{sto}' \rangle :: \text{cfg}^{**}$ 
    in
       $\text{cfg}_0' :: \text{cfg}^{**}[i \mapsto \langle \text{adv}^*, \text{jp}, \text{procd} \rangle]$ 
    end
  ...
in
val  $\text{build-}\mathcal{T}_1 : \text{Int} \rightarrow \text{Eval}_0 \rightarrow \text{Eval}_0^1$ 
= fn  $i \text{eval } \text{exp } \text{cfg}_0 :: \text{cfg}^* \Rightarrow$ 
  let
    val  $\langle \text{adv}^*, \text{jp}_{enc}, \text{procd} \rangle = \pi_i(\text{cfg}^*)$ 
    val  $\text{jp} = \text{build-jp } \text{exp } \text{jp}_{enc} \text{cfg}_0$ 
    val  $\text{effect}^* = \text{match-jp } \text{jp } \text{adv}^*$ 
    val  $\text{cfg}^* = \text{cfg}^*[i \mapsto \langle \text{adv}^*, \text{jp}, \text{procd} \rangle]$ 
    val  $\text{cfg}_0' :: \text{cfg}^{**} = \text{app-eff } i \text{ effect}^* \text{eval } \text{exp } \text{cfg}_0 :: \text{cfg}^{**}$ 
  in
     $\text{cfg}_0' :: \text{cfg}^{**}[i \mapsto \langle \text{adv}^*, \text{jp}_{enc}, \text{procd} \rangle]$ 
  end
end

```

Figure 12: $\text{build-}\mathcal{T}_1$ semantics

```

val build- $\mathcal{E}_1 : \text{Int} \rightarrow \text{Exp}_1 \rightarrow \text{Cont}_A$ 
= fn  $i$  (proceed-exp  $\langle \rangle$ ) ( $\text{cfg}$  as  $\_ :: \text{cfg}^*$ )  $\Rightarrow$ 
let
  val  $\langle \_, \_, \text{procd} \rangle = \pi_i(\text{cfg}^*)$ 
in
   $\text{procd}$   $\text{cfg}$ 
end

```

Figure 13: $\text{build-}\mathcal{E}_1$ semantics

body expression. The bindings provide an appropriate variable environment for evaluating the advice body expression.

The interesting part of the aspect mechanism \mathcal{M}_1 implementation is given by $\text{build-}\mathcal{T}_1$ (Figure 12). $\text{build-}\mathcal{T}_1$ defines a transformer of the semantics for procedure calls and procedure executions. The new semantics creates a join point, matches it against an advice list, and applies selected advice effects in app-eff . The function ensures that the mechanism's configuration properly reflects a "current" join point by setting it before and after an effect application.

app-eff has two general behaviors. If the effect list is empty then the expression evaluation is **delegated**. Otherwise, the function **exposes** the effect by evaluating the advice expression exp_{adv} in \mathcal{A} . exp_{adv} is evaluated in a properly constructed variable environment $\text{env}_{V_{adv}}$ and a proceed continuation procd' .

app-eff ensures that the mechanism configuration always stores a proper proceed continuation in the same manner as $\text{build-}\mathcal{T}_1$ reflects a "current" join point. This makes $\text{build-}\mathcal{E}_1$ straightforward (Figure 13). The meaning of a `proceed-exp` expression is given by the proceed continuation obtained from the configuration. The continuation then runs app-eff on the rest of the effect list. In other words, a `proceed-exp` expression either evaluates the next advice in \mathcal{A} or delegates the evaluation to eval if there is no advice left.

Due to space considerations, we omit the HerExt_1 functions match-jp , build-jp and build-adv-env , which do not affect the mechanism composition semantics.

5.2.2 HerExt₂ Mechanism

The \mathcal{M}_2 mechanism for HerExt_2 transforms the semantics for a primitive argument and procedure execution expressions, and supplies semantics for Exp_2 's new raise expression:

$$\begin{aligned} \text{Exp}_0^2 &= \{\text{primarg-exp}, \text{procbdy-exp}\} \\ \text{Exp}_2 &= \{\text{raise-exp}\} \end{aligned}$$

A configuration $\text{cfg}_2 \in \text{Cfg}_2$ (Figure 14) stores a list of handlers, a stack of currently executing procedures (a list of procedure names),

$\text{exp} \in \text{Exp}_{hnd}$	=	$\text{Exp}_0 + \text{Exp}_2$	Handler exps
$\text{cfg}_2 \in \text{Cfg}_2$	=	$\text{Handler}^* \times \text{PNm}^* \times \text{Cont}_A$	Configuration
$\text{hnd} \in \text{Handler}$	=	$\text{PNm} \times \text{Exp}_{hnd}$	Handlers

Figure 14: HerExt_2 Domains

```

local
val app-handler :  $\text{Int} \rightarrow \text{Exp}_{hnd}^* \rightarrow \text{Cont}_A$ 
= fn  $\_ \square \text{cfg} \Rightarrow \text{cfg}$ 
| fn  $i \text{exp} :: \text{exp}^* \langle \text{env}_P, \_, \text{sto} \rangle :: \text{cfg}^* \Rightarrow$ 
  let
    val  $\langle \text{hnd}^*, \text{stack}, \text{raise} \rangle = \pi_i(\text{cfg}^*)$ 
    val  $v = \text{sto } 0$ 
    val  $\text{raise}' : \text{Cont}_A$ 
    = fn  $\langle \text{env}_P, \text{env}_V, \text{sto} \rangle :: \text{cfg}^* \Rightarrow$ 
      app-handler  $\text{exp}^* \langle \text{env}_P, \text{env}_V, \text{sto}[0 \mapsto v] \rangle :: \text{cfg}^*$ 
    val  $\text{cfg}' = \text{cfg}^*[i \mapsto \langle \text{hnd}^*, \text{stack}, \text{raise}' \rangle]$ 
    val  $\text{cfg}_0' :: \text{cfg}^{*''} = \mathcal{A} \text{exp} \langle \text{env}_P, \diamond, \text{sto} \rangle :: \text{cfg}^{*'}$ 
  in
     $\text{cfg}_0' :: \text{cfg}^{*''}[i \mapsto \langle \text{hnd}^*, \text{stack}, \text{raise} \rangle]$ 
  end
...
in
val build- $\mathcal{T}_2 : \text{Int} \rightarrow \text{Eval}_0 \rightarrow \text{Eval}_0^2$ 
= fn  $i \text{eval}$  (primarg-exp  $\langle \text{exp}_{arg}, \text{prim}, \text{pos} \rangle$  as  $\text{exp}$ )  $\text{cfg} \Rightarrow$ 
  let
    val  $\langle \text{env}_P, \text{env}_V, \_ \rangle :: \_ = \text{cfg}$ 
    val ( $\text{cfg}'$  as  $\langle \_, \_, \text{sto} \rangle :: \text{cfg}^*$ ) = eval exp cfg
  in
    if ( $\text{sto } 0 = (\text{num-val } 0) \wedge \text{prim} = \text{"'"} \wedge \text{pos} = 2$ )
    then
      let
        val  $\langle \text{hnd}^*, \text{stack}, \_ \rangle = \pi_i(\text{cfg}^*)$ 
        val  $\text{exp}_{hnd}^* = \text{match-handler } \text{hnd}^* \text{stack}$ 
      in
        app-handler  $i \text{exp}_{hnd}^* \langle \text{env}_P, \text{env}_V, \text{sto} \rangle :: \text{cfg}^*$ 
      end
    else  $\text{cfg}'$ 
  end
| fn  $i \text{eval}$  (procbdy-exp  $\langle \text{exp}_b, \text{pname} \rangle$  as  $\text{exp}$ )  $\text{cfg}_0 :: \text{cfg}^* \Rightarrow$ 
  let
    val  $\langle \text{hnd}^*, \text{stack}, \text{raise} \rangle = \pi_i(\text{cfg}^*)$ 
    val  $\text{cfg}' = \text{cfg}^*[i \mapsto \langle \text{hnd}^*, \text{pname} :: \text{stack}, \text{raise} \rangle]$ 
    val  $\text{cfg}_0' :: \text{cfg}^{*''} = \text{eval exp } \text{cfg}_0 :: \text{cfg}^{*'}$ 
  in
     $\text{cfg}_0' :: \text{cfg}^{*''}[i \mapsto \langle \text{hnd}^*, \text{stack}, \text{raise} \rangle]$ 
  end
end

```

Figure 15: $\text{build-}\mathcal{T}_2$ semantics

and a "current" raise continuation. A handler $\text{hnd} \in \text{Handler}$ is derived from the syntax of HerExt_2 . It contains a name of a guarded procedure and a handler expression. A handler expression may contain a `raise-exp` expression.

The new semantics for `primarg-exp` enables the invocation of a handler in an exceptional situation when the second argument of a division primitive evaluates to zero. In this case, $\text{build-}\mathcal{T}_2$ (Figure 15) selects a list of handler expressions using match-handler and invokes them using app-handler . If no exception occurs, the original semantics is used.

The mechanism reflects the execution stack of its configuration by transforming the semantics for `procbdy-exp` expressions. The new semantics simply pushes the stack before and pops it after ap-

```

val build- $\mathcal{E}_2 : \text{Int} \rightarrow \text{Exp}_2 \rightarrow \text{Cont}_A$ 
= fn  $i$  (raise-exp  $\langle \rangle$ ) (cfg as  $\_ :: \text{cfg}^*$ )  $\Rightarrow$ 
let
  val  $\langle \_, \_, \text{raise} \rangle = \pi_i(\text{cfg}^*)$ 
in
  raise cfg
end

```

Figure 16: build- \mathcal{E}_2 semantics

plying *eval*.

app-handler produces a configuration transformer from a list of handler expressions. If the list is empty then the transformer is the identity function. Otherwise, the configuration is constructed by evaluating in \mathcal{A} the first handler expression. The function also constructs and reflects a raise continuation in the mechanism configuration. The continuation simply applies *app-handler* to the rest of the handlers.

The *build- \mathcal{E}_2* function (Figure 16) is similar to *build- \mathcal{E}_1* . The meaning of a *raise-exp* expression is provided by the raise continuation drawn from the configuration.

Due to space considerations, we omit the *match-handler* function of *HerExt₂*. This function bars no affect on the mechanism composition semantics.

5.3 Constructing an AOP language

We construct the semantical function for the composed AOP language as follows:

$$\mathcal{A} = \boxplus \langle \mathcal{B}, \mathcal{M}_1, \mathcal{M}_2 \rangle$$

where

$$\mathcal{M}_1 = \text{build-}\mathcal{M}_1\ 1$$

and

$$\mathcal{M}_2 = \text{build-}\mathcal{M}_2\ 2$$

The meaning of a program

$$p = \langle \text{base}, \text{aspect}_1, \text{aspect}_2 \rangle$$

in the composed AOP language is defined as:

$$\mathfrak{M}[p] = \mathcal{A} \exp_{\text{main}} \langle \text{cfg}_0, \text{cfg}_1, \text{cfg}_2 \rangle$$

such that

$$\begin{aligned}
\exp_{\text{main}} &= (\text{app-exp } \langle \text{main}, [] \rangle) \\
\text{cfg}_0 &= \langle \text{env}_P, \diamond, \diamond \rangle & \text{env}_P &= \mathcal{D}_0[\text{base}] \\
\text{cfg}_1 &= \langle \text{adv}^*, \langle \rangle, \diamond \rangle & \text{adv}^* &= \mathcal{D}_1[\text{aspect}_1] \\
\text{cfg}_2 &= \langle \text{hnd}^*, [], \diamond \rangle & \text{hnd}^* &= \mathcal{D}_2[\text{aspect}_2]
\end{aligned}$$

6. DISCUSSION AND FUTURE WORK

Our study of constructing an AOP language with multiple aspect extensions opens interesting research questions.

6.1 Alternative Collaboration Semantics

The co-existence of multiple aspect extensions raise a question concerning the desired policy of collaboration. The presented solution instance defines the combinator \boxplus operations to “wrap” aspect mechanisms around each other and around the original meaning. This grants the aspect mechanism with complete control over

the original meaning and the option to override it. For example, the *HisExt₁* mechanism might disable the original semantics of *app-exp* and *procbdy-exp* expressions when they are advised with no **proceed**. A mechanism can either delegate the expression evaluation to the next mechanism or evaluate the expression itself. In the latter case, the evaluated expression is “filtered” out. We call this a composition with *wrapping* semantics.

Collaboration with wrapping semantics is sensitive to the order of composition. The program example in Listing 9 illustrates a collaboration with wrapping semantics.

Listing 9: Collaboration semantics in AOP

```

1 program { procedure main() { 1 } }
2 aop1 { around() : pexecution(main) { / (1, 0) } }
3 aop2 { guard_cflow main resume_with 2 }

```

If the AOP language is constructed as

$$\mathcal{A} = \boxplus \langle \mathcal{B}, \mathcal{M}_2, \mathcal{M}_1 \rangle$$

\mathcal{M}_1 is applied first and replaces the *procbdy-exp* of **main** with the advice body expression. Consequently, \mathcal{M}_2 does not observe the execution of **main** in the execution stack and would not guard the division. The program would therefore throws a divide-by-zero exception. On the other hand, if the language is constructed as

$$\mathcal{A} = \boxplus \langle \mathcal{B}, \mathcal{M}_1, \mathcal{M}_2 \rangle$$

the exception is caught.

In wrapping semantics different mechanisms generally reflect different views of the program execution. Alternatively, one can provide a collaboration semantics where all the mechanisms share a unique program view. This can be achieved by decoupling the reification and reflection processes of a mechanism. With such semantics, every expression evaluated in \mathcal{A} is reified by all the mechanisms. The evaluation semantics is then constructed by all the mechanism collaboratively with respect to the ordering. Given this alternative semantics, the program example in Listing 9 would produce no exception independently of the ordering of \mathcal{M}_1 and \mathcal{M}_2 .

6.2 Alternative Semantical Operations

We illustrate our approach using expression evaluation semantics. However, the idea of third-party composition of aspect extensions can be realized for other kinds of semantical operations.

Consider a generalized form of a semantical function type:

$$\text{Mean} = \text{OP} \rightarrow \text{Cont}_A$$

where **OP** is a domain of operation identifiers. Given $\text{Cfg}_A = \text{Cfg}_0 \times \text{Cfg}^*$, **Mean** maps to various operations of *MyBase* semantics as shown in Table 1. For example, store lookup operation is identified by location. It takes a store and a (dummy) value, and returns a store and a result value. Our approach can be easily redefined to use **Mean** instead of expression evaluation semantics.

6.3 Other Solution Instances

The specific \boxplus wrapping semantics is only an illustration of our approach in general. In this sections we discuss how alternative solution instances can be constructed.

The wrapping semantics enables to compose arbitrary aspect mechanisms as long as the mechanisms can be defined as mixins to the

Type	OP	Cfg ₀
Expr. eval	Exp	Env _P × Env _V × Store
Store upd	Loc	Store
Store lookup	Loc	Store × Val
Env upd	Var	Env _V
Env lookup	Var	Env _V × Loc

Table 1: Semantical operations in MyBase

base mechanism description. However, wrapping does not support complex mechanism compositions. For example, a reasonable composition of AspectJ and AspectWerkz might require that, at each join point, **before** advice in both AspectJ and AspectWerkz aspects are executed before any **around** advice, and finally followed by **after** advice. However, such an AspectJ/AspectWerkz composition is difficult to construct using the wrapping composition semantics.

More complex composition semantics can be provided by imposing additional requirements on the aspect mechanism design. For example, one possible approach is to specify types of aspectual effect that a mechanism can produce. With such a semantics, the overall aspectual effect can be constructed from aspectual effects of the collaborating mechanisms with regard to the effect types.

6.4 Other Mechanism Descriptions

Our choice of the mechanism’s description style restricts access to the context data. Specifically, a mechanism can only access elements of the current or parent expression, environment, and stores. While this data can be sufficient for implementing the HisExt₁ and HerExt₂ aspect extensions for MyBase, real-world aspect extensions may generally require more information. For example, AspectJ needs access to callee and caller objects to construct a method call join point. Instantiating the approach for a description style that uses an explicit representation of the evaluation context (e.g., using a CEKS machine [15, 16]) would produce a more general solution.

In our solution we used annotated expressions to meet the granularity requirement of HisExt₁ and HerExt₂. The same result can be achieved by using small-step operational semantics for describing the mechanisms. In this case, aspect mechanisms would transform and extend operational semantics rules of the base mechanism.

6.5 Application

This work provides a foundation for composing multiple aspect mechanisms. A practical application of this work is to construct an AOP framework that:

1. supports expressiveness that generalizes over concepts and lingual mechanisms of potential source aspect extensions. This requires a generalized aspect mechanism model.
2. meets granularity requirements of any source aspect extension.
3. provides lingual mechanisms for encapsulating constructs that simulate a source aspect mechanism.
4. provides lingual mechanisms for exposing the aspectual effect of the source aspects.

7. RELATED WORK

7.1 Composing Aspect Extensions

Several authors point out the expressiveness drawback in using a single general-purpose AOP language, and emphasize the usefulness of combining modular domain-specific aspect extensions [14, 22, 48, 38, 30]. However, the problem of composition has not received a thorough study.

XAspects. Shonle et al. [38] present a framework for aspect compilation that allows to combine multiple domain-specific aspect extensions. The framework’s composition semantics is to reduce all extensions to a single general-purpose aspect extension (AspectJ). Specifically, given a set of programs written in different aspect extensions, XAspects produces a single program in AspectJ. An aspect extension program is translated to one or more AspectJ aspects. In XAspects, collaboration between the aspect extensions is realized as a collaboration between the translated AspectJ’s aspects.

The XAspects framework uses a translation-based approach. Specifically, XAspects translates programs in domain-specific aspect extensions to AspectJ. Unfortunately, in the presence of other aspects, this approach does not preserve the behavior of the domain specific aspects, and therefore the XAspects approach does not guarantee a correct result.

Moreover, extensions in XAspects must be reducible to AspectJ. Since only a subset of aspect extensions is expressible in AspectJ, XAspects doesn’t achieve composition in general. Our approach to composition and collaboration is not based on translation. In comparison to XAspects our proposed approach is more general.

Concern Manipulation Environment. IBM’s new Concern Manipulation Environment provides developers with an extensible platform for concern separation: “The CME provides a common platform in which different AOSD tools can interoperate and integrate” [1]. CME would be a natural environment for a large scale application of our approach.

7.2 AOP Semantics

Existing works in AOP semantics explain existing aspect extensions and model AOP in general. We base some of our work on these studies. Unfortunately, they do not address the problem of aspect mechanism composition directly.

Semantics for Existing AOP Languages. Wand et al.’s [49] semantic for advice and dynamic join points explains a simplified dynamic AspectJ. It provides denotational semantics to a small procedural language, similar to ours. The language embodies key features of dynamic join points, pointcuts and advice. The semantics given does not express the AOP semantics separately from the base. However, advice weaving is defined there as a procedure transformer. This is a special case of a language semantics transformer as we choose to define an aspect mechanism.

Method-Call Interception [27] is another semantical model that gives semantics of advising method calls. Similar to the previously discussed work, it highlights a very specific piece of AOP expressiveness (similar to AspectJ).

Semantical Models of AOP. Several studies on AOP semantics provide a general model of AOP functionality. Walker et al. [44] defined aspects through explicitly labeled program points and first-class dynamic advice. Jagadeesan et al. [24] use similar abstrac-

tions (pointcuts and advice). Clifton et al. [10, 11] provides parameterized aspect calculus for modeling AOP semantics. In their model, AOP functionality can be applied to any reduction step in a base language semantics. This is similar to the definition of an aspect mechanism we use.

In comparison to our semantics, these models define AOP functionality using low-level language semantics abstractions. Using these more formal approaches for describing our method is left for future work.

Modular Semantics for AOP. We define an aspect mechanism separately from the base language and require it to specify only the AOP transformation functionality. This approach leads to the construction of modular AOP semantics. Exploring the application of other approaches for modular language semantics (e.g., modular SOS [31] and monad-based denotational semantics) to describing aspect mechanism is another area for further research.

8. CONCLUSION

In this paper we address the open problem of integrating a base language **Base** with a set of third-party aspect extensions $\text{Ext}_1, \dots, \text{Ext}_n$ for that language. We present a semantical framework in which independently developed, dynamic aspect mechanisms can be subject to third-party composition and work collaboratively.

We instantiate our approach for aspect mechanisms defined as expression evaluation transformers. The mechanisms can be composed like mixin layers [39, 34, 35] in a pipe-and-filter architecture with delegation semantics. Each mechanism collaborates by *delegating* or *exposing* the evaluation of expressions. The base mechanism serves as the terminator and does not delegate the evaluation further.

We applied our approach in the implementation of a concrete base language **MyBase** and two concrete aspect extensions to that language: HisExt_1 and HerExt_2 . The implementation illustrates the constructions steps. It demonstrates the semantics for third-party composition of aspect mechanisms.

The semantics for HisExt_1 resembles that for AspectJ. Indeed, our approach can be applied to implementing the pointcut and advice mechanism of AspectJ as an aspect extensions to Java. Moreover, our approach is not limited to the pipe-and-filter composition architecture. Introduction of a generalized aspect mechanism model would enable sophisticated compositions of third-party aspect mechanisms. This would further provide a practical way to compose AspectJ with new domain-specific aspect extensions.

9. REFERENCES

- [1] Concern manipulation environment, 2004.
<http://www.research.ibm.com/cme>.
- [2] Jboss aspect oriented programming, 2005.
<http://aop.jboss.org>.
- [3] K. Arnold and J. Gosling. *The Java Programming Language*. The Java Series. Addison-Wesley Publishing Company, 1996.
- [4] P. Avgustinov, A. S. Christensen, L. Hendren, S. K. Montreal, J. Lhotak, O. Lhotak, C. O. de Moor, D. Sereni, G. Sittampalam, and J. Tibble. abc: An extensible aspectj compiler. In Tarr [41].
- [5] D. Balzarotti and M. Monga. Using program slicing to analyze aspect-oriented composition. In C. Clifton, R. Lämmel, and G. T. Leavens, editors, *AOSD 2004 Workshop on Foundations of Aspect-Oriented Languages*, pages 25–29, Lancaster, UK, Mar. 23 2004. Technical Report 04-04, Department of Computer Science, Iowa State University Ames, Iowa, USA, Iowa State University.
- [6] J. Bonér. What are the key issues for commercial AOP use: how does AspectWerkz address them? In *Proceedings of the 3rd International Conference on Aspect-Oriented Software Development*, pages 5–6, Manchester, UK, 2004. AOSD 2004, ACM Press.
<http://aspectwerkz.codehaus.org/index.html>.
- [7] J. Bonér. Invited talk: AspectWerkz 2 and the road to AspectJ 5. In *Invited Industry Talks at AOSD 2005*, Chicago, Illinois, USA, Mar. 14-18 2005. AOSD 2005.
- [8] G. Bracha and W. Cook. Mixin-based inheritance. In *Proceedings of ECOOP/Object-Oriented Programming Systems, Languages, and Applications*, pages 303–311, Ottawa, Canada, Oct. 21-25 1990. OOPSLA'90, ACM SIGPLAN Notices 25(10) Oct. 1990.
- [9] L. Cardelli, editor. *Proceedings of the 17th European Conference on Object-Oriented Programming*, number 2743 in Lecture Notes in Computer Science, Darmstadt, Germany, July21-25 2003. ECOOP 2003, Springer Verlag.
- [10] C. Clifton, G. T. Leavens, and M. Wand. Formal definition of the parameterized aspect calculus. Technical Report TR #03-12, Dept. of Computer Science, Iowa State University, Oct. 2003.
- [11] C. Clifton, G. T. Leavens, and M. Wand. Parameterized aspect calculus: A core calculus for the direct study of aspect-oriented languages. Technical Report TR #03-13, Dept. of Computer Science, Iowa State University, Nov. 2003.
- [12] A. Colyer. Aspectj. In Filman et al. [17], pages 123–143.
- [13] W. R. Cook. *A Denotational Semantics of Inheritance*. PhD thesis, Brown University, May 15 1989.
- [14] K. Czarnecki and U. Eisenecker. *Generative Programming: Methods, Tools, and Applications*. Addison-Wesley, 1st edition, 2000.
- [15] M. Felleisen and D. Friedman. Control operators, the sec machine, and the lambda-calculus. *Formal Descriptions of Programming Concepts III*, pages 193–217, 1986.
- [16] M. Felleisen and D. Friedman. A reduction semantics for imperative higher-order languages. In *Proceedings of the Parallel Architectures and Languages Europe 1987*, pages 206–223, 1987.
- [17] R. E. Filman, T. Elrad, S. Clarke, and M. Akşit, editors. *Aspect-Oriented Software Development*. Addison-Wesley, Boston, 2005.
- [18] P. Fradet and M. Südholt. AOP: towards a generic framework using program transformation and analysis. In S. Demeyer and J. Bosch, editors, *Object-Oriented Technology. ECOOP'98 Workshop Reader*, number 1543 in Lecture

- Notes in Computer Science, pages 394–397. Workshop Proceedings, Brussels, Belgium, Springer Verlag, July 20-24 1998. Extended version <http://www.irisa.fr/lande/fradet/PDFs/AOP98-long>.
- [19] D. P. Friedman, M. Wand, and C. T. Haynes. *Essentials of Programming Languages*. MIT Press, Cambridge, MA, second edition, 2001.
 - [20] E. Gamma, R. Helm, R. Johnson, and J. Vlissides. *Design Patterns: Elements of Reusable Object-Oriented Software*. Professional Computing. Addison-Wesley, 1995.
 - [21] S. Herrmann. Object teams: Improving modularity for crosscutting collaborations. In M. Akşit and M. Mezini, editors, *Proceedings of the 3rd International Conference Net.ObjectDays, NODe 2002*, Erfurt, Germany, Oct. 7-10 2002.
 - [22] J. Hugunin. The next steps for aspect-oriented programming languages (in Java). In *NSF Workshop on New Visions for Software Design & Productivity: Research & Applications*, Vanderbilt University, Nashville, TN, Dec. 13-14 2001. National Coordination Office for Information Technology Research and Development (NCO/IT R&D). White Paper.
 - [23] *Proceedings of the 7th ACM SIGPLAN International Conference on Functional Programming*, Uppsala, Sweden, Aug. 2003. ACM Press.
 - [24] R. Jagadeesan, A. Jeffrey, and J. Riely. An untyped calculus for aspect oriented programs. In Cardelli [9], pages 54–73.
 - [25] G. Kiczales, E. Hilsdale, J. Hugunin, M. Kersten, J. Palm, and W. G. Griswold. An overview of AspectJ. In J. L. Knudsen, editor, *Proceedings of the 15th European Conference on Object-Oriented Programming*, number 2072 in Lecture Notes in Computer Science, pages 327–353, Budapest, Hungary, June 18-22 2001. ECOOP 2001, Springer Verlag.
 - [26] G. Kiczales, J. Lamping, A. Mendhekar, C. Maeda, C. Lopes, J.-M. Loingtier, and J. Irwin. Aspect-oriented programming. In M. Akşit and S. Matsuoka, editors, *Proceedings of the 11th European Conference on Object-Oriented Programming*, number 1241 in Lecture Notes in Computer Science, pages 220–242, Jyväskylä, Finland, June 9-13 1997. ECOOP’97, Springer Verlag.
 - [27] R. Lämmel. A semantical approach to method-call interception. In *Proceedings of the 1st International Conference on Aspect-Oriented Software Development*, pages 41–55, Enschede, The Netherlands, Apr. 2002. AOSD 2002, ACM Press.
 - [28] R. Lämmel. Adding Superimposition To a Language Semantics (Extended Abstract). In C. Clifton and G. T. Leavens, editors, *AOSD 2003 Workshop on Foundations of Aspect-Oriented Languages*, Boston, Massachusetts, Mar. 18 2003. Technical Report, Department of Computer Science, Iowa State University Ames, Iowa, USA, Iowa State University.
 - [29] C. I. V. Lopes. *D: A Language Framework for Distributed Programming*. PhD thesis, Northeastern University, 1997.
 - [30] C. V. Lopes, P. Dourish, D. H. Lorenz, and K. Lieberherr. Beyond AOP: Toward Naturalistic Programming. *ACM SIGPLAN Notices*, 38(12):34–43, Dec. 2003. OOPSLA’03 Special Track on Onward! Seeking New Paradigms & New Thinking.
 - [31] P. D. Mosses. Foundations of modular sos. In *MFCS ’99: Proceedings of the 24th International Symposium on Mathematical Foundations of Computer Science*, pages 70–80. Springer-Verlag, 1999.
 - [32] G. C. Murphy, R. J. Walker, and E. L. A. Baniassad. Evaluating emerging software development technologies: Lessons learned from assessing aspect-oriented programming. *IEEE Transactions on Software Engineering*, 25(4):438–455, 1999.
 - [33] G. C. Murphy, R. J. Walker, E. L. A. Baniassad, M. P. Robillard, A. Lai, and M. A. Kersten. Does aspect-oriented programming work? *Comm. ACM*, 44(10):75–77, Oct. 2001.
 - [34] K. Ostermann. Implementing reusable collaborations with delegation layers. In D. H. Lorenz and V. C. Sreedhar, editors, *Proceedings of the First OOPSLA Workshop on Language Mechanisms for Programming Software Components*, pages 9–14, Tampa Bay, Florida, Oct. 15 2001. Technical Report NU-CCS-01-06, College of Computer Science, Northeastern University, Boston, MA 02115.
 - [35] K. Ostermann. Dynamically composable collaborations with delegation layers. In Cardelli [9], pages 89–110.
 - [36] J. A. Rees, W. D. Clinger, H. Abelson, N. I. A. IV, D. H. Bartley, G. Brooks, R. K. Dybvig, D. P. Friedman, R. Halstead, C. Hanson, C. T. Haynes, E. Kohlbecker, D. Oxley, K. M. Pitman, G. J. Rozas, G. J. Sussman, and M. Wand. Revised³ report on the algorithmic language Scheme. *SIGPLAN Notices*, 21(12):37–79, Dec. 1986.
 - [37] M. Shaw and D. Garlan. *Software Architecture, Perspectives on an Emerging Discipline*. Prentice-Hall, 1996.
 - [38] M. Shonle, K. Lieberherr, and A. Shah. XAspects: An extensible system for domain specific aspect languages. In *Companion to the 18th Annual Conference on Object-Oriented Programming Systems, Languages, and Applications*, pages 28–37, Anaheim, California, 2003. ACM Press.
 - [39] Y. Smaragdakis and D. Batory. Mixin layers: an object-oriented implementation technique for refinements and collaboration-based designs. *ACM Trans. Softw. Eng. Methodol.*, 11(2):215–255, 2002.
 - [40] C. Szyperski. *Component Software, Beyond Object-Oriented Programming*. Addison-Wesley, 2nd edition, 2002. With Dominik Gruntz and Stephan Murer.
 - [41] P. Tarr, editor. *Proceedings of the 4th International Conference on Aspect-Oriented Software Development*, Chicago, Illinois, USA, Mar. 14-18 2005. AOSD 2005, ACM Press.
 - [42] D. Thomas. Keynote: Transitioning AOSD from research park to main street. In Tarr [41], page 2.
 - [43] W. Vanderperren, D. Suváe, B. Verheecke, M. A. Cibrán, and V. Jonckers. Adaptive programming in JAsCo. In Tarr [41].

- [44] D. Walker, S. Zdancewic, and J. Ligatti. A theory of aspects. In ICFP 2003 [23], pages 127–139.
- [45] R. J. Walker, E. L. A. Baniassad, and G. Murphy. Assessing aspect-oriented programming and design. In C. Lopes, G. Kiczales, B. Tekinerdoğan, W. De Meuter, and M. Meijers, editors, *Workshop on Aspect Oriented Programming (ECOOP 1998)*, June 1998.
- [46] R. J. Walker, E. L. A. Baniassad, and G. C. Murphy. An initial assessment of aspect-oriented programming. In *Proc. 21st Int’l Conf. Software Engineering (ICSE ’99)*, pages 120–130, 1999.
- [47] R. J. Walker, E. L. A. Baniassad, and G. C. Murphy. An initial assessment of aspect-oriented programming. In Filman et al. [17], pages 531–556.
- [48] M. Wand. Understanding aspects (extended abstract). In ICFP 2003 [23]. Invited talk.
- [49] M. Wand, G. Kiczales, and C. Dutchyn. A semantics for advice and dynamic join points in aspect-oriented programming. *ACM Trans. Prog. Lang. Syst.*, 26(5):890–910, Sept. 2004.
- [50] J. C. Wichman. Composej: The development of a preprocessor to facilitate composition filters in the Java language. Master’s thesis, Department of Computer Science, University of Twente, Enschede, the Netherlands, Dec. 1999.