

Scalable XSLT Evaluation^{*}

Zhimao Guo, Min Li, Xiaoling Wang, and Aoying Zhou

Dept. of Computer Science and Engineering, Fudan University, China
 {zmguo, leemin, wxling, ayzhou}@fudan.edu.cn

Abstract. XSLT is an increasingly popular language for processing XML data. It is widely supported by application platform software. However, little optimization effort has been made inside the current XSLT processing engines. Evaluating a very simple XSLT program on a large XML document with a simple schema may result in extensive usage of memory. In this paper, we present a novel notion of *Streaming Processing Model (SPM)* to evaluate a subset of XSLT programs on XML documents, especially large ones. With SPM, an XSLT processor can transform an XML source document to other formats without extra memory buffers required. Therefore, our approach can not only tackle large source documents, but also produce large results. We demonstrate with a performance study the advantages of the SPM approach. Experimental results clearly confirm that SPM improves XSLT evaluation typically 2 to 10 times better than the existing approaches. Moreover, the SPM approach also features high scalability.

1 Introduction

As XML has continued to gain popularity as a standard for information representation and exchange, tools to process XML are increasingly supported by common application platforms. Many of them implement XSLT[12]. As a transformation language, XSLT has proven to be very popular with developers and is often implemented as a stand-alone tool. Unlike XQuery[11], XSLT was not designed as a full-functional query language. Nevertheless, XSLT can easily be used for query-like transformations.

When processing XML documents, most prevalent XSLT processors try to keep the entire data structure of DOM or DOM-like models in main memory. The size of DOM in the memory can be an order of magnitude larger than that of the original XML file. Therefore, when dealing with XML files, if their size is comparable to or even larger than the main memory, XSLT processors will thrash due to excessive use of virtual memory. In this case, their efficiency degrades drastically. These XSLT processing engines make little optimization effort. As observed in our experiments, even with respect to a rather simple XSLT program, the evaluation process will be incredibly slow as long as the source XML document is larger than the main memory.

^{*} This work is supported in part by the National Hi-Tech Research and Development Program of China under Grant No. 2002AA116020 and by the National Natural Science Foundation of China under Grant No. 60228006.

In this paper, we present a novel notion of *Streaming Processing Model* (SPM) to evaluate a subset of XSLT programs on XML documents, especially large ones. In the SPM model, given a DTD \mathcal{D} , an XSLT program \mathcal{L} is converted to many handlers for SAX-like events. When an XML file is read in, events will be fired. At first, the result document is empty. With the advancement of the scanning process, the output fragments generated by handlers of the events will be appended to the result document continually. Users obtained the result as soon as the scanning process was finished. With our SPM model, an XSLT engine can transform an XML source document to other formats without extra memory buffers required. Therefore, our approach can not only tackle large source documents, but also produce large results.

Contributions. In this paper, we made several contributions. First, we proposed the SPM model to evaluate a subset of XSLTs on XML data. With this model, XSLT can be evaluated without extra buffers required. The content of the result document can be delivered continuously before all the source data has been processed.

Second, we introduced *transformation trees*, which incorporate the schema information of the source document and the XSLT transformation. We also devised algorithms to build a transformation tree and then convert it into an SPM model.

Third, with a performance study, we demonstrated the advantages of the SPM approach. Experimental results clearly confirmed that it improves XSLT evaluation typically 2 to 10 times faster than the current approaches, and also features high scalability.

2 From DTD and XSLT to Transformation Tree

In this section, first we give the definition of *simple DTDs* and $XSLT_{core}$, then introduce *transformation trees*.

DTD is well-known now. For simplicity, we consider a set of simple DTDs in this paper. A *simple DTD* \mathcal{D} contains no IDs or IDREFs, and is acyclic. Further, each element type has only one parent element type. That is to say, in the DTD \mathcal{D} , if the element type C is a child of the element type A , then it cannot be a child of the element type B at the same time. Given a DTD, the last point can be easily satisfied by renaming some element names. These assumptions guarantee that \mathcal{D} can be represented as a DTD tree.

XSLT is a language for transforming XML documents into other formats. In this paper, we do not consider the complete XSLT. We define a restricted subset of XSLTs that we term $XSLT_{core}$, which is described as following.

XSLT_{core}. An $XSLT_{core}$ program \mathcal{L} is a set of template rules r_i , each of which is a pair $(pattern(r_i), template(r_i))$, where $pattern(r_i)$ is the match pattern of r_i , $template(r_i)$ is the *output template* of r_i to form part of the result. The output template is explained below.

Output Template. An output template is a sequence (o_1, o_2, \dots, o_n) of two kinds of constructs: one is constant strings, the other is apply-templates. That is

to say, o_i is either a constant string or an apply-template. We also assume that adjacent constant strings have been merged together into one longer string. For each i , o_i and o_{i+1} cannot be constant strings simultaneously.

Combined with the definition of simple DTDs, our definition of XSLT_{core} further guarantees that each template rule or apply-template can only match or select a single node or a set of sibling nodes in the source document. As said above, simple DTDs can be represented as DTD trees. In a DTD tree, each node represents an element type, while each edge indicates the parent/child relationship between two element types. Given a simple DTD \mathcal{D} and an XSLT_{core} program \mathcal{L} , \mathcal{L} is evaluated on any instance \mathcal{I} of \mathcal{D} . Each template rule in \mathcal{L} will be matched against a single node in the DTD tree of \mathcal{D} ; and each apply-template in template rules will select a single node of the DTD tree.

```
<xsl:template match="/">
  <html><head><title>Books Information</title></head>
  <body><table>
    <xsl:apply-templates select="publication/book"/>
  </table></body>
</html>
</xsl:template>
<xsl:template match="book">
  <tr><td><xsl:apply-templates select="title"/></td>
  <td><table>
    <xsl:apply-templates select="author"/>
  </table></td>
</tr>
</xsl:template>
<xsl:template match="author">
  <tr><td><xsl:apply-templates select="name"/></td></tr>
</xsl:template>
<xsl:template match="title">
  <xsl:value-of select="."/>
</xsl:template>
<xsl:template match="name">
  <xsl:value-of select="."/>
</xsl:template>
```

Fig. 1. An example of XSLT.

```
<?xml version="1.0" encoding="UTF-8"?>
<publication>
  <book><title>A Complete Guide to DB2 Universal Database</title>
  <isbn>1-55860-482-0</isbn>
  <author><name>Don Chamberlin</name></author>
</book>
</publication>
```

Fig. 2. An XML document describing books information.

Fig. 1 presents an XSLT_{core} example. Fig. 2 and 3 shows an XML document and its DTD respectively, while the DTD tree is illustrated in Fig. 4. They will be used throughout this paper as a running example. In order to integrate DTDs with XSLT_{core} programs, we introduce a new data structure, called *transformation tree*, which is an extended DTD tree. An example of transformation tree

```

<!ELEMENT publication (book*)>
<!ELEMENT book (title, isbn, author*)>
<!ELEMENT title (#PCDATA)>
<!ELEMENT isbn (#PCDATA)>
<!ELEMENT author (name)>
<!ELEMENT name (#PCDATA)>

```

Fig. 3. The DTD of the XML document in Fig. 2.

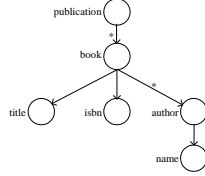


Fig. 4. A DTD tree.

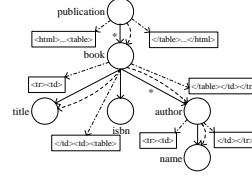


Fig. 5. An transformation tree.

is depicted in Fig. 5, which combines the information from the DTD in Fig. 3 and the XSLT in Fig. 1. In a transformation tree, a circle indicates an element type, while a rectangle indicates a constant string from the XSLT program, and a dashed line represents an invocation of certain apply-template.

Given the schema of the XML source document, denoted by its DTD in this paper, and an XSLT_{core} program, we devise algorithms to generate the corresponding transformation tree, which takes both the schema information and the XSLT_{core} into consideration. Next we define *transformation tree*, and present some notations.

Transformation Tree. Given a simple DTD \mathcal{D} and an XSLT_{core} program \mathcal{L} , the corresponding *transformation tree* \mathcal{T} is a rooted ordered tree. It consists of two kinds of nodes: element nodes and constant string nodes. Element nodes are indicated by circles, among which there is a distinguished root node, while rectangles indicate constant string nodes. There are three kinds of edges in \mathcal{T} . The first kind indicates the parent/child relationship between two element types, and is illustrated by solid lines. As illustrated by dot-dashed lines, the second kind of edges connects element nodes and constant string nodes. The third kind represents the calling/being-called relationship, and is illustrated by dashed lines in the diagram. The first kind of edges can be derived from the DTD, while the XSLT program introduces the latter two.

An XSLT program \mathcal{L} is a set of template rules r_i , which consists of two parts, match pattern $pattern(r_i)$ and output template $template(r_i)$. Under the restrictions imposed on XSLT_{core} , the $pattern(r_i)$ will be matched against a single node n_i in the DTD tree. We call n_i the *matched node* of r_i , denoted by $mnode(r_i)$. As discussed above, $template(r_i)$ is a sequence $(o_{i1}, o_{i2}, \dots, o_{it})$ of constant strings and apply-templates. If o_{ij} ($1 \leq j \leq t$) is an apply-template, then it will also select a single node n_{ij} in the DTD tree, denoted by $selnode(o_{ij})$. We call n_{ij} the *selected node* of the apply-template o_{ij} .

3 Streaming Processing of XSLT

In this section, we describe the streaming processing model of XSLT evaluation adopted in our work, and present the algorithms for converting a transformation tree to a streaming processing model.

Determining whether an XSLT program can be processed in a streaming fashion or not is not easy. There are many subtle issues in the decision. For brevity, before we give the strict definition of a *streamable XSLT*, an XSLT program is said to be streamable, if it can be evaluated without extra buffers required. In order to have a more clear understanding of this problem, we first give several positive and negative cases, shown in Fig. 6, and present an enlightening discussion on them.

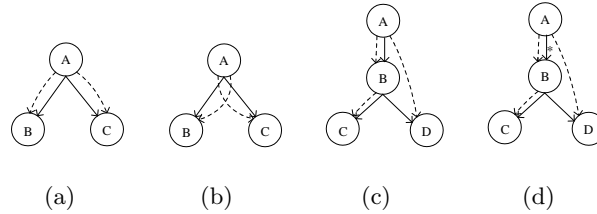


Fig. 6. Streamable vs. unstreamable XSLTs.

Let \mathcal{D}_i and \mathcal{L}_i denote the corresponding DTD and XSLT program of the transformation tree _{i} , for $1 < i < 4$. \mathcal{D}_1 is the same as \mathcal{D}_2 , as shown below.

```
<ELEMENT A (B, C)>
<ELEMENT B (#PCDATA)>
<ELEMENT C (#PCDATA)>
```

The root node of type A has two children, one being of type B , and the other of type C . \mathcal{L}_1 is rather simple. It has only one non-trivial template rule r , the matched node of which is the root node. Aside from constant strings¹, r 's output template involves two apply-templates. The first apply-template will select the child node of type B while the second will select the child node of type C . Comparing Fig. 6(b) with Fig. 6(a), we see that the order of two apply-templates is changed. When transforming an XML document conforming to \mathcal{D}_1 , \mathcal{L}_1 can be evaluated without buffers required, while \mathcal{L}_2 cannot. The latter needs extra buffers. The reason for this is that the order (B, C) in the XML streaming is opposite to the order (C, B) in the result tree of \mathcal{L}_2 . If no buffer can be used, when the B node comes, \mathcal{L}_1 will output something, while \mathcal{L}_2 will do nothing; when the C node comes, both \mathcal{L}_1 and \mathcal{L}_2 will output the `PCDATA` value of this node. After that, \mathcal{L}_1 is well done. However, \mathcal{L}_2 still has to access the node B ,

¹ They are not shown in Fig. 6.

which has flowed away long before. Therefore, \mathcal{L}_2 is not a streamable one with respect to \mathcal{D}_2 .

\mathcal{L}_3 and \mathcal{L}_4 indicated by Fig. 6(c) and 6(d) is a bit more complicated than the former pair. In fact, \mathcal{L}_3 is the same as \mathcal{L}_4 , but they are applied to XML documents conforming to different DTDs. There is only a minor difference between \mathcal{D}_3 and \mathcal{D}_4 . In \mathcal{D}_3 , A has a child B , which appears only once; while in \mathcal{D}_4 , the edge from A to B is labelled by a '*', which indicates that in the source document, the node of type A can have zero or more children of type B . In the case of Fig. 6(c), part of the result document would be something like " $\langle C \rangle \text{string}_1 \langle /C \rangle \langle D \rangle \text{string}_2 \langle /D \rangle$ ", which is the same as the internal order of the source document. However, in the case of Fig. 6(d), part of the result would be " $\langle C \rangle \text{string}_1 \langle /C \rangle \dots \langle C \rangle \text{string}_2 \langle /C \rangle \langle D \rangle \text{string}_3 \langle /D \rangle \dots \langle D \rangle \text{string}_4 \langle /D \rangle$ ". The order of these nodes appearing in the source document is " $\langle C / \rangle \langle D / \rangle \dots \langle C / \rangle \langle D / \rangle$ ", i.e., C nodes and D nodes occur alternately. We cannot obtain the sequence (C, C, \dots, D, D) from the sequence $(C, D, C, D, \dots, C, D)$, if only a single pass of the original sequence is allowed and no memory buffers can be made use of during the transformation process.

Next we present the definition of a *streamable XSLT*.

Streamable XSLT. Given a simple DTD \mathcal{D} , an $\text{XSLT}_{\text{core}}$ program \mathcal{L} is said to be streamable if it satisfies that, for any XML instance \mathcal{I} of \mathcal{D} , \mathcal{L} can always be evaluated successfully on \mathcal{I} to produce the correct result document with no memory buffers required.

Now it is the appropriate time to introduce the definition of our streaming processing model. When an XML document is scanned from its beginning to its end, a series of events will be emitted. These events can be classified into two categories, *element-start* and *element-end* events. For simplicity, we do not consider attributes of elements in this work, or assume that we have replaced them by sub-elements and modified the DTD correspondingly. Next we describe the streaming processing model, shortened as SPM.

Streaming Processing Model (SPM). For each event e , no matter being element-start or element-end one, there is an *output fragment* attached to e .

To each element-start event, a constant string $cstr_s$, which may be *empty*, is attached. For a non-leaf node, there is also a constant string $cstr_e$ attached to its element-end event. These strings constitute the output fragment of the event e .

Different from the above cases, a tri-tuple $(cstr_{e1}, pcd\text{ata}, cstr_{e2})$ is attached to the element-end event of each leaf node, here $pcd\text{ata}$ field is either *null* or the PCDATA value of the leaf node. In this case, the concatenation of $cstr_{e1}$, $pcd\text{ata}$ and $cstr_{e2}$ forms the output fragment of the corresponding event.

When an XSLT program \mathcal{L} is evaluated on a source document, a sequence of events will be fired. The concatenation of their output fragments can be proven to be the result document. With the advancement of scanning process, output fragments can be appended to the result. Hence, the result can be delivered continuously. Finally, when the scanning process finished, the result document was obtained.

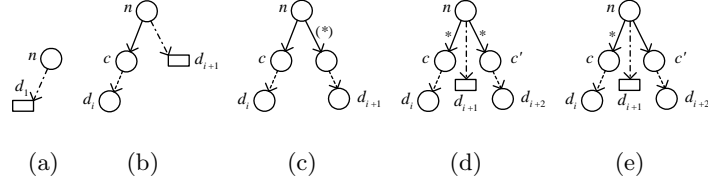


Fig. 7. Some concrete cases of the BUILDSPM algorithm.

As can be seen from Fig. 6, given a DTD \mathcal{D} , an XSLT_{core} program \mathcal{L} may be streamable or not w.r.t. \mathcal{D} . In other words, it can be converted to a streaming processing model or not. Thus, we have to consider what XSLT programs can be converted and how they can be converted.

We devise the CONVERT procedure which tries to convert an XSLT program into a streaming processing model. If it reports a failure, this means that the XSLT program cannot be successfully converted to a streaming processing model. In this paper, we will not separately present the algorithm for testing the streamability of an XSLT program, and we deem that checking by theoretical proofs is feasible. In fact, that is a major part of our future work.

The parameters of the algorithm CONVERT are an DTD \mathcal{D} and an XSLT program \mathcal{L} , and it returns a streaming processing model \mathcal{M} . It first builds a transformation tree \mathcal{T} from \mathcal{D} and \mathcal{L} , then builds the corresponding SPM model \mathcal{M} through the procedure BUILDSPM, which is illustrated in Alg. 1. Before calling the procedure BUILDSPM, it initializes output fragments of the element-start and element-end events of each node n in the transformation tree to empty strings.

The input parameter of BUILDSPM is a node n of the transformation tree. The first time the BUILDSPM procedure is called by the procedure CONVERT rather than by itself recursively, the root node of the transformation tree \mathcal{T} is passed to n . And during the entire recursive process, \mathcal{M} is a global variable. Let $start(n), end(n)$ denote the output fragments of the element-start and element-end events of the node n , respectively. $start(n)$ may be modified by $\text{BUILDSPM}(n_0)$ or $\text{BUILDSPM}(n)$, here n_0 is the parent node of n . In $\text{BUILDSPM}(n_0)$, something may be pre-appended to $start(n)$; while in $\text{BUILDSPM}(n)$, more may be post-appended to it. In the pseudo-code, the operator ‘+’ implies concatenation of strings, e.g. $end(c) \leftarrow end(c) + d_{i+1}$, or addition of integer variables. The analysis on $end(n)$ is similar, thus we do not detail it further. We do not explain the algorithm BUILDSPM line by line. Instead, we present several illustrations to facilitate understanding. Concrete cases related to lines 5–7, 11–12, 13, 17–18 and 19–20 of Alg. 1 are shown in Fig. 7(a), 7(b), 7(c), 7(d) and 7(e), respectively.

As a complete example, the transformation tree in Fig. 5 will be converted to the following SPM model.

```
start(publication)="<html>...<table>"
```

Algorithm 1 BUILDSPM

Input: node n

```
1: if ( $n$  is a leaf node) then
2:    $end(n) \leftarrow pcdat + end(n)$ ; return
3:  $\{c_j \ (1 \leq j \leq p)$  to denote children of  $n$  derived from DTD. $\}$ 
4:  $\{d_i \ (1 \leq i \leq q)$  to denote children of  $n$  introduced by XSLT. $\}$ 
5: if  $d_1$  is a constant string node
6:    $start(n) \leftarrow start(n) + d_1$ ;  $i \leftarrow 2$ 
7: else  $i \leftarrow 1$ 
8: while  $i \leq q$ 
9:    $c \leftarrow$  the child of  $n$  along the path from  $n$  to  $d_i$ 
10:  if the edge  $(n, c)$  is not labelled by ‘*’
11:    if  $d_{i+1}$  is a constant string node
12:       $end(c) \leftarrow end(c) + d_{i+1}$ ;  $i \leftarrow i + 2$ 
13:    else  $i \leftarrow i + 1$ 
14:  else
15:    if  $d_{i+1}$  is a constant string node
16:       $c' \leftarrow$  the child of  $n$  along the path from  $n$  to  $d_{i+2}$ 
17:      if  $(n, c')$  is labelled by ‘*’
18:        Err(“not streamable!”)
19:      else
20:         $start(c') \leftarrow d_{i+1} + start(c')$ ;  $i \leftarrow i + 2$ 
21:      else  $i \leftarrow i + 1$ 
22: for each  $d_i$  of element node type
23:   BuildSPM( $d_i$ )
```

```
end(publication)="/table>...</html>"
start(book)="/tr><td>"
end(book)="/table></td></tr>"
end(title)=concat(PCDATA value of title, "</td><td><table>")
begin(author)="/tr><td>"
end(name)=concat(PCDATA value of name, "</td><tr>")
```

Note that trivial output fragments are not shown here, such as $start(title) = "$, etc.

As can be understood from the above SPM model, an output fragment is attached to each element-start and element-end event. During the scanning process of the source document, many output fragments will be generated. Regarding to streamable XSLT programs, no extra memory buffer is required when evaluating them on source documents. Before all the source data has arrived, the head part of the result can be delivered. Even a large XML data instance can be processed with only a single pass.

4 Experimental Results

In this section, we report the experimental results. We examined the performance of our SPM approach on XML data of different sizes, and compared it to several publicly available XSLT processing engines. We evaluated an XSLT transformation \mathcal{L}_0 on the DBLP XML documents. Below we present the result

for \mathcal{L}_0 that transforms a DBLP XML document into another schema: for each conference paper, an HTML table row is generated, listing all authors of this paper in a nested table, followed by the title of the paper. \mathcal{L}_0 is much like a query, extracting part of data, then tagging them in a different way from the source document. Due to space constraint, \mathcal{L}_0 is not shown here.

Our experiments were carried out on a PC with an Intel *PIV* 1.8GHz processor and 256MB of RAM, running MS Windows 2000 Server. MS command line XSLT tool v1.1 was used. And Sun JDK v1.4 was used as the Java runtime environment. Xalan-j v2.5.1 and saxon v6.5.3 were also used for the experiments. Our algorithms related to the SPM model are all implemented in JDK 1.4. We used varying sizes of XML source documents from the well-known DBLP database.

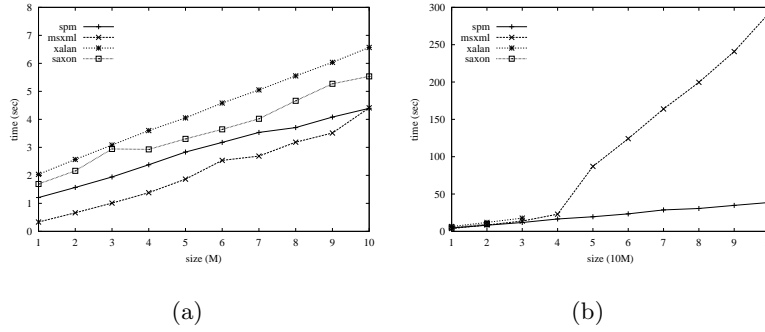


Fig. 8. Evaluation time vs. size of DBLP source documents.

We conducted two groups of experiments. The first group is a comparative study. In it, we compare the performance of Xalan-j, Saxon, MS XML and SPM on DBLP XML documents, whose sizes range from 1M to 10M. The evaluation time measures both the time to parse XSLTs (and DTDs) as well as the time to carry out the transformation. As can be seen from Fig. 8(a), in this scale of source document sizes, MS XSLT tool performs best, followed by our SPM approach, then Saxon and Xalan-j. With the increase of document sizes, the gap lying between MS XSLT tool and SPM becomes less obvious. It is expected that the SPM approach will perform better than MS XSLT tool, if the input document is larger than 10M. That is confirmed by the other group of experiments.

The second group is a scalability test, in which we investigate the scalability of the SPM approach in comparison with MS XML, Saxon and Xalan-j using large XML documents, whose sizes range from 10M to 100M. Fig. 8(b) depicts the corresponding results. When the XML document is larger than 20M, Saxon processor reports *out of the memory* exception; so does Xalan-j processor, when the document is larger than 30M. Though MS XSLT tool does not throw exceptions, it causes extensive usage of virtual memory, which goes beyond 580M

sometimes. Out of the 10 repeated runs of the same configuration, it reports *deficiency in virtual memory* once. As to the SPM approach, however, the evaluation time grows approximately linearly with the increase of the document size. Fig. 8(b) clearly demonstrates that SPM improves XSLT evaluation 2 to 10 times better than MS XML. Therefore, high scalability of our SPM approach is confirmed.

5 Related Work and Conclusion

The problem of incorporating XSLT processing into database engines is investigated in [9]. The approach in [7] generates a single SQL for an XSLT program and works for a large fragment of XSLT. [8] studies how to compose an XSLT transformation with an XML view. A major distinction of our work from [9, 7, 8] is that their work is based on databases while we focus on processing XML documents directly.

Much of the previous work is devoted to evaluating XPath queries over streaming XML [10, 3, 2, 5, 4, 1, 6]. However, to the best of our knowledge, our work is the first effort to study streaming processing in the context of XSLT evaluation.

Our approach supports scalable XSLT evaluation. The SPM model offers several novel features that make it especially attractive for transforming large XML data. Our experimental results have clearly demonstrated the benefits of our approach. They show that the SPM approach outperforms current XSLT processors by an order of magnitude when dealing with large XML documents.

References

1. xmltk: An XML Toolkit for Lightweight XML Stream Processing. <http://xmltk.sourceforge.net/>.
2. M. Altinel and M. J. Franklin. Efficient Filtering of XML Documents for Selective Dissemination of Information. In *Proc. of VLDB*, 2000.
3. C. Barton, P. Charles, D. Goyal, et al. Streaming XPath Processing with Forward and Backward Axes. In *Proc. of ICDE*, 2003.
4. C. Y. Chan, P. Felber, M. N. Garofalakis, and R. Rastogi. Efficient Filtering of XML Documents with XPath Expressions. In *Proc. of ICDE*, 2002.
5. Y. Diao, P. Fischer, M. J. Franklin, et al. YFilter: Efficient and Scalable Filtering of XML Documents. In *Proc. of ICDE*, 2002.
6. T. J. Green, G. Miklau, M. Onizuka, and D. Suciu. Processing XML Streams with Deterministic Automata. In *Proc. of ICDT*, pages 173–189, 2003.
7. S. Jain, R. Mahajan, and D. Suciu. Translating XSLT Programs to Efficient SQL Queries. In *Proc. of WWW*, pages 616–626, 2002.
8. C. Li, P. Bohannon, H. F. Korth, and P. Narayan. Composing XSL Transformations with XML Publishing Views. In *Proc. of SIGMOD*, pages 515–526, 2003.
9. G. Moerkotte. Incorporating XSL Processing into Database Engines. In *Proc. of VLDB*, pages 107–118, 2002.
10. D. Olteanu, H. Meuss, T. Furche, et al. XPath: Looking Forward. In *Proc. of the EDBT Workshop on XML Data Management (XMLDM)*, 2002.

11. W3C. XQuery 1.0: An XML Query Language. <http://www.w3.org/TR/xquery/>.
12. W3C. XSL Transformations (XSLT) Version 1.0. <http://www.w3.org/TR/xslt/>.